# Search for lepton number violating decays of $D_s^+ \rightarrow h^- h^0 e^+ e^+$

## The BESIII Collaboration

₩SI

*E-mail:* besiii-publications@ihep.ac.cn

ABSTRACT: Based on 7.33 fb<sup>-1</sup> of  $e^+e^-$  collision data collected by the BESIII detector operating at the BEPCII collider at center-of-mass energies from 4.128 to 4.226 GeV, a search for the Majorana neutrino  $\nu_m$  is conducted in the lepton-number-violating decays of  $D_s^+ \to h^- h^0 e^+ e^+$ . Here,  $h^-$  represents a  $K^-$  or  $\pi^-$ , and  $h^0$  represents a  $\pi^0$ ,  $K_S^0$  or  $\phi$ . No significant signal is observed, and the upper limits of their branching fractions at the 90% confidence level are determined to be  $\mathcal{B}(D_s^+ \to \phi \pi^- e^+ e^+) < 6.9 \times 10^{-5}$ ,  $\mathcal{B}(D_s^+ \to \phi K^- e^+ e^+) < 9.9 \times 10^{-5}$ ,  $\mathcal{B}(D_s^+ \to K_S^0 \pi^- e^+ e^+) < 1.3 \times 10^{-5}$ ,  $\mathcal{B}(D_s^+ \to K_S^0 K^- e^+ e^+) < 2.9 \times 10^{-5}$ ,  $\mathcal{B}(D_s^+ \to \pi^- \pi^0 e^+ e^+) < 2.9 \times 10^{-5}$ ,  $\mathcal{B}(D_s^+ \to \pi^- \pi^0 e^+ e^+) < 2.9 \times 10^{-5}$  and  $\mathcal{B}(D_s^+ \to K^- \pi^0 e^+ e^+) < 3.4 \times 10^{-5}$ . The Majorana neutrino is searched for with different mass assumptions within the range [0.20, 0.80] GeV/c^2 in the decay of  $D_s^+ \to \phi e^+ \nu_m$  with  $\nu_m \to \pi^- e^+$ , and the upper limits of the branching fractions at the 90% confidence level are at the level of  $10^{-5} - 10^{-2}$ , depending on the mass of the Majorana neutrino.

KEYWORDS: Charm Physics, Lepton Number Violation, Majorana Neutrino

ARXIV EPRINT: 2410.02421

# Contents

1	Introduction	2
<b>2</b>	Detector and data sets	2
3	Methodology	4
4	Event selection	5
5	Background analysis	6
6	Signal determination	8
7	Systematic uncertainty	8
8	Results	10
	8.1 Upper limits of branching fractions of $D_s^+ \to h^- h^0 e^+ e^+$ decays	10
	8.2 Search for Majorana neutrino in $D_s^+ \to \phi \pi^- e^+ e^+$ decay	10
9	Summary	11

#### 1 Introduction

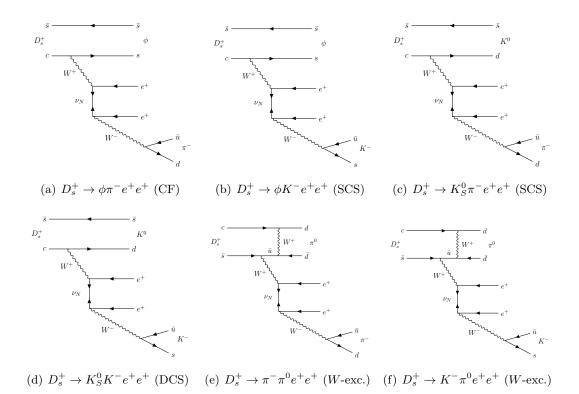
Neutrinos are expected to be massless in the Standard Model (SM). However, the discovery of neutrino oscillations [1–3] and the observation of the  $\theta_{13}$  mixing angle [4] have convincingly shown that neutrinos have mass. Nevertheless, whether neutrinos are Dirac or Majorana particles is still an open question. A popular model that naturally generates light neutrino masses is the so-called "see-saw" mechanism [5–8], in which the small value of the observed neutrino masses arises from the existence of a heavy Majorana neutrino state with a mass from a few hundred MeV to a few GeV. Assuming the see-saw mechanism underlies the neutrino mass generation, the light neutrino in the large-small-mass Majorana neutrino pair allows processes that violate lepton number by two units ( $\Delta L = 2$ ). The most promising way to identify the nature of neutrinos is searching for neutrinoless double beta ( $0\nu\beta\beta$ ) nuclear decay [9–13]. So far, only limits on its rates have been obtained, allowing bounds to be set on the effective Majorana mass at the level of  $10^{-1}$  eV [14].

Among all possible  $\Delta L = 2$  processes, interesting sources of lepton-number-violating (LNV) reactions are characterised by the exchange of a single Majorana neutrino whose mass is on the scale of heavy flavor mass [15]. This heavy Majorana neutrino can be on-shell, enhancing its contribution [15]. The BESIII experement has searched for fourbody  $\Delta L = 2$  decays of  $D \rightarrow K\pi e^+ e^+$ , with measured upper limits (ULs) of branching fractions (BFs) at 10<sup>-6</sup> level [16]. The LHCb experiment has widely studied three-body  $\Delta L = 2$  decays of  $D^+$  and  $D_s^+$  mesons, with measured ULs of BFs around 10<sup>-8</sup> - 10<sup>-6</sup> [17]. However, according to the latest experimental results of ULs at the 90% confidence level (C.L.) for  $D_s^+$  decays compiled by HFLAV [18], there is still no result for four-body  $\Delta L = 2$  decays to be up to  $\mathcal{O}(10^{-6})$ , potentially within reach of current experimental data [15, 19-21].

In this work, a search for four-body LNV decays  $D_s^+ \to h^- h^0 e^+ e^+$  is performed based on a 7.33 fb<sup>-1</sup> data sample taken at center-of-mass (c.m.) energies ( $\sqrt{s}$ ) from 4.128 to 4.226 GeV collected by the BESIII experiment. Here  $h^-$  represents a  $K^-$  or  $\pi^-$ , and  $h^0$ represents a  $\pi^0$ ,  $K_s^0$  or  $\phi$ . Figure 1 shows the Feynman diagrams for these processes. For the Cabibbo favored (CF) decay  $D_s^+ \to \phi \pi^- e^+ e^+$ , the ULs of the BF based on different mass assumptions of the Majorana neutrino are measured. In the following text, the mass of the Majorana neutrinos will be referred to as  $m_{\nu_m}$ . The other five decays are either Cabibbo-suppressed or involve W-exchange, leading to significantly reduced contributions compared to the CF decay  $D_s^+ \to \phi \pi^- e^+ e^+$ . As a result, we do not perform measurements of the ULs of the BF based on different  $m_{\nu_m}$  assumptions for these decays. Throughout this paper, the charged conjugated modes are implied.

#### 2 Detector and data sets

The BESIII detector [22] records symmetric  $e^+e^-$  collisions provided by the BEPCII storage ring [23], in c.m. energies range from 1.84 to 4.95 GeV, with a peak luminosity of  $1.1 \times 10^{33}$  cm<sup>-2</sup>s<sup>-1</sup> achieved at the c.m. energy of 3.773 GeV. BESIII has collected large data samples in this energy region [24]. The cylindrical core of the BESIII detector covers



**Figure 1**. Feynman diagrams for four-body LNV decays of  $D_s^+$ , where SCS represents singly Cabibbo suppressed, DCS represents doubly Cabibbo suppressed, and *W*-exc. represents *W*-exchange.

93% of the full solid angle and consists of a helium-based multilayer drift chamber (MDC), a plastic scintillator time-of-flight system (TOF), and a CsI(Tl) electromagnetic calorimeter (EMC), which are all enclosed in a superconducting solenoidal magnet providing a 1.0 T magnetic field [25]. The solenoid is supported by an octagonal flux-return yoke with resistive plate counter muon identification modules interleaved with steel. The charged-particle momentum resolution at 1 GeV/c is 0.5%, and the dE/dx resolution is 6% for electrons from Bhabha scattering. The EMC measures photon energies with a resolution of 2.5% (5%) at 1 GeV in the barrel (end cap) region. The time resolution in the TOF barrel region is 68 ps, while that in the end cap region is 110 ps. The end cap TOF system was upgraded in 2015 using multi-gap resistive plate chamber technology, providing a time resolution of 60 ps, which benefits 83% of the data used in this analysis [26–28].

The data samples are organized into four groups,  $\sqrt{s} = 4.128$  and 4.157 GeV, 4.178 GeV, four energies from 4.189 to 4.219 GeV (labelled as "4.189–4.219"), and 4.226 GeV, acquired during the same year under consistent running conditions. The integrated luminosities at each energy are given in Table 1. Since the production cross section of  $e^+e^- \rightarrow D_s^{*\pm}D_s^{\mp}$  in  $e^+e^-$  annihilation is about twenty times larger than the  $e^+e^- \rightarrow D_s^{*\pm}D_s^{\mp}$  process [31], the signal events discussed in this paper are selected from the  $e^+e^- \rightarrow D_s^{*\pm}D_s^{\mp}$  process.

Simulated samples produced with the GEANT4-based [32] Monte Carlo (MC) program, which includes the geometric description of the BESIII detector and the detector response,

Category	$\sqrt{s}$ (GeV)	$\mathcal{L}_{int} (pb^{-1}) [29, 30]$
4.128&4.157	4.128	401.5
	4.157	408.7
4.178	4.178	$3189.0 \pm 0.2 \pm 31.9$
	4.189	$570.0 \pm 0.1 \pm 2.2$
4.189 - 4.219	4.199	$526.0 \pm 0.1 \pm 2.1$
	4.209	$572.1 \pm 0.1 \pm 1.8$
	4.219	$569.2 \pm 0.1 \pm 1.8$
4.226	4.226	$1100.9 \pm 0.1 \pm 7.0$

Table 1. The integrated luminosities  $(\mathcal{L}_{int})$  for various c.m. energies. The first and second uncertainties are statistical and systematic, respectively. The integrated luminosities for data samples of  $\sqrt{s} = 4.128$  and 4.157 GeV are estimated using online monitoring information.

are used to determine the detection efficiency and estimate backgrounds. The samples include open charm processes, the initial-state radiation production of vector charmonium(-like) states and the continuum processes incorporated in KKMC [33, 34]. The known decay modes of charmed hadrons are modeled using EVTGEN [35, 36] with BFs quoted from the Particle Data Group (PDG) [37], otherwise estimated with LUNDCHARM [38, 39]. Final state radiation from charged final state particles is incorporated using PHOTOS [40]. The signal detection efficiencies and signal shapes are obtained with the signal MC samples. The signal processes are generated using a phase space (PHSP) model employed in EVTGEN [35, 36]. The subsequent decays of  $K_S^0 \to \pi^+\pi^-$  and  $\pi^0 \to \gamma\gamma$  are also modeled using PHSP, while the  $\phi \to K^+K^-$  decay is described by the VSS model, which parameterizes the decay of a vector meson to a pair of scalar particles. For the  $D_s^+ \to \phi e^+\nu_m(\to \pi^-e^+)$  process, signal MC samples are produced with varying assumptions for the Majorana neutrino mass,  $m_{\nu_m}$ . The modulus square of the amplitude for these processes is calculated based on previous theoretical work [20].

#### 3 Methodology

Considering the expected small BFs and low background levels, a single tag (ST) method similar to that used in Ref. [41] is applied. This method requires only one  $D_s^+$  meson to be fully reconstructed in the signal mode for each event. The BF of  $D_s^+ \to h^- h^0 e^+ e^+$  decays can be calculated by

$$\mathcal{B}(D_s^+ \to h^- h^0 e^+ e^+) = \frac{N_{\text{sig}}}{2 \cdot N_{D_s^* \pm D_s^{\mp}} \cdot \epsilon \cdot \mathcal{B}_{\text{inter}}},\tag{3.1}$$

where  $N_{\rm sig}$  is the signal yield,  $N_{D_s^{*\pm}D_s^{\mp}} = (64.72 \pm 0.28) \times 10^5$  is the total number of  $D_s^{*\pm}D_s^{\mp}$ pairs in the data samples [42] and  $\epsilon$  is the signal efficiency, obtained from the corresponding MC simulation, weighted over eight energy points given by  $\epsilon = \sum_{i=1}^{8} \epsilon^i N_{D_s^{*\pm}D_s^{\mp}}^i / N_{D_s^{*\pm}D_s^{\mp}}$ , where  $\epsilon^i$  and  $N_{D_s^{*\pm}D_s^{\mp}}^i$  are the detection efficiency and the number of  $D_s^{*\pm}D_s^{\mp}$  pairs at the *i*-th energy point, respectively. Finally,  $\mathcal{B}_{\rm inter}$  is the BF of intermediate state decay.

#### 4 Event selection

Charged tracks are reconstructed from hits in the MDC and are required to be within a polar angle ( $\theta$ ) range such that  $|\cos(\theta)| < 0.93$ , where  $\theta$  is defined with respect to the z axis, which is the symmetry axis of the cylindrical MDC. For charged tracks not originating from  $K_S^0$ decays, the distance of closest approach to the interaction point (IP) must be less than 10 cm along the z axis,  $|V_z|$ , and less than 1 cm in the transverse plane,  $|V_{xy}|$ . The momentum of charged tracks measured in the MDC must be greater than 100 MeV/c to suppress the background from slow pions from  $D^{*-}$  decays. Particle identification (PID) for charged tracks combines the measurements of the specific ionization energy loss (dE/dx) in the MDC and the flight time information in the TOF to form likelihoods  $\mathcal{L}(h)$  ( $h = K, \pi$ ) for each hadron h hypothesis, and a  $K(\pi)$  is identified by requiring  $\mathcal{L}(K) > \mathcal{L}(\pi) (\mathcal{L}(\pi) > \mathcal{L}(K))$ .

The  $e^+$  candidate is required to have deposited energy greater than 25 MeV in the EMC. Its deposited energy in the EMC is required to be greater than 0.8 c (0.7 c) times the measured momentum in the MDC for  $e^+$  with momentum larger (smaller) than 400 MeV/c. This requirement is not applied to  $D_s^+ \rightarrow \phi K^- e^+ e^+$  decay, but is mandatory for at least one  $e^+$  in the  $D_s^+ \to \phi \pi^- e^+ e^+$  decay and for both  $e^+$  in other signal modes. This differentiation is necessary because signal modes with a narrower phase space typically produce electrons with lower momenta, which, due to the detector design, leads to lower tracking efficiencies and a reduced ability of the EMC to develop showers. Consequently, this leads to a lower signal efficiency. To address this issue, different requirements are applied for  $e^+$  selections for different signal channels. PID for positrons uses the dE/dx, TOF and EMC information to construct likelihoods for positron, pion and kaon hypotheses  $(\mathcal{L}(e), \mathcal{L}(\pi))$ and  $\mathcal{L}(K)$ ). For the  $D_s^+ \to \phi K^- e^+ e^+$  decay, at least one  $e^+$  must meet the criterion  $\mathcal{L}(e)/(\mathcal{L}(e) + \mathcal{L}(\pi) + \mathcal{L}(K)) > 0.8$ , while for other signal modes, and both  $e^+$  candidates are required to satisfy this criterion. The efficiency for the  $D_s^+ \to \phi K^- e^+ e^+$  decay is found to be significantly lower than that for other signal channels, thus the PID requirement for  $e^+$  is further loosened for this channel. Furthermore, photons within a cone of 5° around the  $e^+$  direction are recovered to the  $e^+$  momentum to improve the momentum resolution.

The  $K_S^0$  candidate is reconstructed from two oppositely charged tracks that satisfy  $|V_z| < 20$  cm. The two charged tracks are assigned as  $\pi^+\pi^-$  without additional PID criteria. They are constrained to originate from a common vertex and are required to have an invariant mass  $(M_{\pi^+\pi^-})$  within [0.487, 0.511] GeV/c<sup>2</sup>.

Photon candidates are identified using showers in the EMC. The deposited energy of each shower must be greater than 25 MeV in the barrel region ( $|\cos(\theta)| < 0.80$ ) and more than 50 MeV in the end cap region ( $0.86 < |\cos(\theta)| < 0.92$ ). To exclude showers originating from charged tracks, the minimum opening angle between the momentum of the candidate shower and the extrapolated direction on the EMC of any charged track must be greater than 10°. The difference between the EMC time and the event start time is required to be within [0, 700] ns to suppress electronic noise and showers unrelated to the event.

The  $\pi^0$  candidates are reconstructed from photon pairs with invariant masses in the ranges [0.115, 0.150] GeV/c<sup>2</sup>. A kinematic fit, which constrains the  $\gamma\gamma$  invariant mass to the known  $\pi^0$  mass [37], is performed to improve the  $\pi^0$  mass resolution.

The  $\phi$  candidates are reconstructed from  $K^+K^-$  pairs with invariant masses in the ranges [1.00, 1.05] GeV/c<sup>2</sup>. For  $D_s^+ \to \phi K^- e^+ e^+$  decay, the  $K^+K^-$  pair with an invariant mass closest to the known  $\phi$  mass [37] is selected from the two possible combinations.

#### 5 Background analysis

Background contributions are studied using inclusive MC samples. A variable,  $\cos(\theta_{e^+e^-})$ , is defined to be the cosine of the minimum angle between the first signal positron tagged and the oppositely charged track identified as an electron on the signal side. To suppress backgrounds from gamma conversion,  $q\bar{q}$  and Bhabha processes,  $\cos(\theta_{e^+e^-})$  is required to be smaller than 0.95. For signal modes involving a charged pion, the cosine of the angle between  $e^+$  and  $\pi^-$  ( $\cos(\theta_{e^+\pi^-})$ ) is required to be smaller than 0.98 for both  $e^+$  to suppress the backgrounds from  $e^{\pm}/\pi^{\pm}$  misidentification. For signal modes involving a charged pion but without  $K_S^0$ , a veto is applied to  $\pi^{\pm}$  originating from  $K_S^0 \to \pi^+\pi^-$  decays rather than from direct  $D_s^{\pm}$  decays by requiring  $L_{\pi}/\sigma_{L_{\pi}} < 3$ , where  $L_{\pi}$  is the distance from the vertex of any  $\pi^+\pi^-$  combination to the IP and  $\sigma_{L_{\pi}}$  is the corresponding error. For signal modes with  $K_S^0$ , a criterion of  $L/\sigma_L > 2$  is applied to exclude fake  $K_S^0$  candidates, where L and  $\sigma_L$ are the decay length of the  $K_S^0$  candidate and its error, respectively. For signal modes with  $\pi^0$ , the energy of  $\pi^0$  candidates ( $E(\pi^0)$ ) is required to be greater than 0.17 GeV to remove soft  $\pi^0$  from  $D^*$  decays.

A simultaneous requirement on E/p and  $\chi^2_{dE/dx}$  of  $e^{\pm}$  is performed for the four signal channels without  $\phi$ , where E, p and  $\chi^2_{dE/dx}$  are the deposited energy in the EMC, the measured momentum in the MDC and  $\chi^2$  of the specific energy loss, respectively. These requirements are determined independently for each mode based on the Punzi figure-ofmerit  $\epsilon/(\frac{3}{2} + \sqrt{B})$  [43], where  $\epsilon$  is the signal efficiency and B is the number of background events. The optimized requirements on E/p and  $\chi^2_{dE/dx}$  for the four signal channels are listed in Table 2.

<b>Table 2.</b> Requirements on $E/p$ and $\lambda_{d}E/dx$ .				
E/p	$\chi^2_{\mathrm{d}E/\mathrm{d}x}$			
$>0.74\ c$	< 5.7			
$> 0.70 \ c$	< 5.6			
$>0.81\ c$	< 4.3			
$> 0.75 \ c$	< 5.0			
	E/p > 0.74 c > 0.70 c > 0.81 c			

**Table 2.** Requirements on E/p and  $\chi^2_{dE/dx}$ 

To further suppress backgrounds and identify the  $D_s^+$  candidates from  $e^+e^- \to D_s^{*\pm}D_s^{\mp}$ , the recoiling mass of  $D_s^+$  ( $M_{\rm rec}$ ) and the mass difference ( $\Delta M$ ) are defined as:

$$M_{\rm rec} = \sqrt{\left(E_{\rm cm}/c^2 - \sqrt{|\vec{p}_{D_s^+}|^2/c^2 + m_{D_s^+}^2}\right)^2 - |p_{D_s^+}|^2/c^2},$$
  

$$\Delta M = M(D_s^+\gamma) - M(D_s^+),$$
(5.1)

where  $E_{\rm cm}$ ,  $p_{D_s^+}$  and  $m_{D_s^+}$  are the energy of  $e^+e^-$  system, the three-momentum of  $D_s^+$  candidate in the  $e^+e^-$  c.m. frame, and the known mass of  $D_s^+$  [37], respectively.  $M(D_s^+\gamma)$ 

is the invariant mass of the  $D_s^+$  candidate and a photon that minimizes the difference with  $m(D_s^{*+})$ .  $M(D_s^+)$  is the invariant mass of the  $D_s^+$  candidate. Signals for the  $D_s^+$  from  $e^+e^- \rightarrow D_s^{*-}D_s^+$  form a peak structure on  $M_{\rm rec}$  spectrum near  $m(D_s^{*+})$ , and signals for the  $D_s^+$  from  $e^+e^- \rightarrow D_s^{*+}D_s^-(D_s^{*+} \rightarrow \gamma D_s^+)$  process form a peak structure on  $\Delta M$  spectrum around the mass difference  $m_{D_s^{*+}} - m_{D_s^+}$ . Here  $m_{D_s^{*+}}$  is the known  $D_s^{*+}$  mass [37]. Signal candidates must be located within the defined signal regions on the two-dimensional plane of  $M_{\rm rec}$  versus  $\Delta M$ , which are determined independently for each energy point and decay mode based on the Punzi figure-of-merit  $\epsilon/(\frac{3}{2} + \sqrt{B})$  [43]. The optimized requirements on  $M_{\rm rec}$  and  $\Delta M$  are listed in Table 3. This requirement is not applied to  $D_s^+ \rightarrow \phi K^- e^+ e^+$  decay since its background level is already low.

$E_{\rm cm} \ ({\rm GeV})$	$M_{ m rec}  { m range}  ({ m GeV}/c^2)  \Delta M  { m range}  ({ m GeV}/c^2)$				
	$D_s^+ \to K_S^0 \pi^- e^+ e^+$				
4.128&4.157	[2.1051, 2.1191]	[0.124, 0.161]			
4.178	[2.1051, 2.1201]	[0.129,  0.150]			
4.189 - 4.219	[2.1051, 2.1271]	[0.132,  0.153]			
4.226	[2.1001, 2.1251]	[0.131,  0.149]			
	$D_s^+ \to K_S^0 K^- e^+ e^-$	2+			
4.128&4.157	[2.1071, 2.1251]	[0.124, 0.168]			
4.178	[2.0871, 2.1391]	[0.138,  0.148]			
4.189 - 4.219	[2.1041, 2.1231]	[0.124,  0.151]			
4.226	[2.0821, 2.1401]	[0.128,  0.150]			
	$D_s^+ \to \pi^- \pi^0 e^+ e^-$	F			
4.128&4.157	[2.1031, 2.1261]	[0.134, 0.150]			
4.178	[2.1071, 2.1201]	[0.136,  0.148]			
4.189 - 4.219	[2.1031, 2.1261]	[0.134,  0.149]			
4.226	[2.1021, 2.1321]	[0.136,  0.150]			
	$D_s^+ \to K^- \pi^0 e^+ e^+$				
4.128&4.157	[2.1061, 2.1201]	[0.136, 0.149]			
4.178	[2.1051, 2.1211]	[0.134,  0.149]			
4.189 - 4.219	[2.1031, 2.1291]	[0.132,  0.148]			
4.226	[2.1041, 2.1321]	[0.133,  0.149]			
	$D_s^+ \to \phi \pi^- e^+ e^+$	-			
4.128&4.157	[2.1031, 2.1271]	[0.137, 0.152]			
4.178	[2.1051, 2.1201]	[0.127,  0.153]			
4.189 - 4.219	[2.0971, 2.1301]	[0.137,  0.151]			
4.226	[2.0881, 2.1401]	[0.116,  0.158]			

Table 3. Optimized requirements on  $M_{\rm rec}$  and  $\Delta M$  at various c.m. energies.

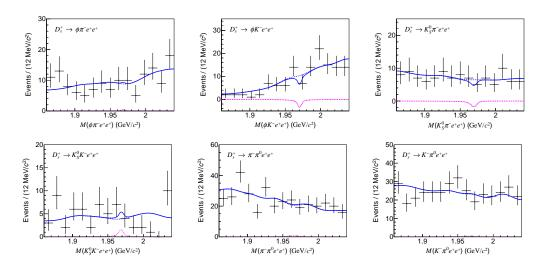


Figure 2. The fits to the invariant mass of corresponding final state of all data samples for each signal channel. The blue solid, magenta dashed and blue dashed lines represent the total fit, signal and background shapes, respectively. The downward magenta peaks denote negative signal yields.

#### 6 Signal determination

The signal yields are determined by performing an unbinned maximum likelihood fit to the invariant mass of corresponding final state  $(M(h^-h^0e^+e^+))$  within the range of [1.86, 2.04] GeV/c<sup>2</sup>. In the fit, the signal shape is modeled by the sum of a double-sided Crystal Ball function [44] and a bifurcated Gaussian function with asymmetric tails. The parameters for these functions are derived from MC samples. The background shape is modeled by inclusive MC samples using the RooKeysPdf [45]. The fit results are shown in Fig. 2.

Since no obvious signal is observed, the ULs of the BFs at the 90% C.L. for  $D_s^+ \rightarrow h^- h^0 e^+ e^+$  decays are set after accounting for systematic uncertainties.

#### 7 Systematic uncertainty

The systematic uncertainties arise from several sources, including the tracking and PID efficiencies of charged tracks, the reconstruction of neutral particles, the total number of  $D_s^{*\pm}D_s^{\mp}$  pairs, the BFs of intermediate state decays, the background suppression requirements, and the signal and background shapes used in the fit. All the systematic uncertainties are listed in Table 4 and discussed below. Assuming they are independent, the total systematic uncertainty is the quadrature sum of the individual ones.

The uncertainties from the tracking (PID) of  $K^{\pm}$  and  $\pi^{-}$  are assigned to be 0.8% (0.8%) and 0.3% (0.5%) per track, studied using samples of  $e^+e^- \to K^+K^-\pi^+\pi^- [K^+K^-K^+K^-, K^+K^-\pi^+\pi^-(\pi^0)]$  and  $\pi^+\pi^-\pi^+\pi^-(\pi^0)]$  events [46]. The uncertainties associated with the tracking and PID efficiencies of  $e^+$  are studied with a control sample of radiative Bhabha process $(e^+e^- \to \gamma e^+e^-)$  [47]. Signal MC events are weighted event-by-event with a correction factor,  $\frac{\epsilon_{Data}}{\epsilon_{MC}}$ , to account for discrepancies in tracking and PID efficiencies between data and MC simulations as a function of electron momentum and track angle. The relative

$D_s \rightarrow n \ n \ e^{-e}$						
Source	$K^0_S \pi^- e^+ e^+$	$K^0_S K^- e^+ e^+$	$\pi^-\pi^0 e^+ e^+$	$K^-\pi^0 e^+ e^+$	$\phi\pi^-e^+e^+$	$\phi K^- e^+ e^+$
$\pi^-$ tracking	0.3	-	0.3	-	0.3	-
$\pi^-$ PID	0.5	-	0.5	-	0.5	-
$K^{\pm}$ tracking	-	0.8	-	0.8	1.6	2.4
$K^{\pm}$ PID	-	0.8	-	0.8	1.6	2.4
$e^+$ tracking	1.3	1.8	1.1	1.4	1.7	1.7
$e^+$ PID	1.1	1.2	1.1	1.2	1.6	2.2
$K_S^0/\pi^0$ reco.	1.5	1.5	2.0	2.0	-	-
$\tilde{N_{D_s}^{ ext{tot}}}$	0.5	0.5	0.5	0.5	0.5	0.5
$\mathcal{B}_{ ext{inter}}$	-	-	-	-	1.0	1.0
$M_{\rm rec}\&\Delta M$	4.0	5.6	9.5	9.8	8.8	-
Total	5.4	7.4	10.2	10.9	11.5	8.8

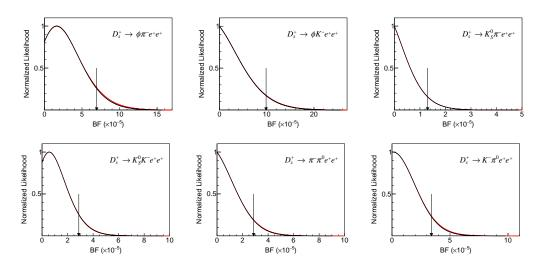
**Table 4.** Relative systematic uncertainties (in %) of the measurements of the ULs of the BFs of  $D_s^+ \rightarrow h^- h^0 e^+ e^+$  decays.

differences between tracking (PID) efficiencies before and after the weighting process are taken as the systematic uncertainties. The uncertainties from  $\pi^0$  reconstruction is assigned as 2.0% per  $\pi^0$ , based on a control sample of  $e^+e^- \to K^+K^-\pi^+\pi^-\pi^0$  [48]. The uncertainties from  $K_S^0$  reconstruction is assigned as 1.5% per  $K_S^0$ , based on control samples of  $J/\psi \to K_S^0 K^{\pm}\pi^{\mp}$  and  $J/\psi \to \phi K_S^0 K^{\pm}\pi^{\mp}$  decays [46].

The uncertainty of the total number of  $D_s^{*\pm}D_s^{\mp}$  pairs is 0.4% [42]. The possible contamination from  $e^+e^- \rightarrow D_s^+D_s^-$  is estimated to be 0.3%. Therefore, the total systematic uncertainty from the number of  $D_s^{*\pm}D_s^{\mp}$  pairs is assigned to be 0.5%. The uncertainties from the BFs of  $K_S^0 \rightarrow \pi^+\pi^-$  and  $\pi^0 \rightarrow \gamma\gamma$  decays are negligible, while the uncertainty from the BF of  $\phi \rightarrow K^+K^-$  decay is 1% according to the PDG [37].

The systematic uncertainty from the requirements on  $M_{\rm rec}$  and  $\Delta M$  is studied using the ST control samples of  $D_s^+ \to K_S^0 K^- \pi^+ \pi^+$ ,  $D_s^+ \to K^+ K^- \pi^+ \pi^0$  and  $D_s^+ \to K^+ K^- \pi^+ \pi^- \pi^+$  decays. The relative difference in efficiencies between data and MC samples with and without the requirements is treated as the systematic uncertainty. The systematic uncertainties from the requirements on  $\cos(\theta_{e^+e^-})$ ,  $\cos(\theta_{e^+\pi^-})$ ,  $L_{\pi}/\sigma_{L_{\pi}}$ ,  $E(\pi^0)$ ,  $L/\sigma_L$ , E/p and  $\chi^2_{\rm dE/dx}$ , are examined by varying individual requirement by  $\pm 0.02$ ,  $\pm 0.02$ ,  $\pm 1$ ,  $\pm 0.01$  GeV,  $\pm 0.5$ ,  $\pm 0.04c$  and  $\pm 0.3$ , respectively. Accounting for correlations in the samples, the changes in signal yields are smaller than the statistical uncertainty on the difference, so the systematic uncertainties from these requirements are negligible according to Ref. [49].

The systematic uncertainty from the signal shape used in the fit is evaluated by performing an alternative fit with the signal described by the shape from MC simulation convolved with a Gaussian function. The changes in signal yields are smaller than the statistical uncertainty on the difference, indicating that the systematic uncertainties from these requirements are negligible [49]. The systematic uncertainty from the background shape is studied by varying the background model from the shape derived from the inclusive MC



**Figure 3**. The likelihood distributions depending on the corresponding BF for each signal channel, with (red solid curves) and without (black solid curves) incorporating the systematic uncertainties. The black arrows denote the ULs of the BFs at the 90% C.L.

sample to a 2<sup>nd</sup> order polynomial function. The larger UL is adopted as the final result.

#### 8 Results

### 8.1 Upper limits of branching fractions of $D_s^+ \rightarrow h^- h^0 e^+ e^+$ decays

Using a Bayesian method [51], a likelihood scan is performed by fixing the signal yield at various values. Systematic uncertainties, excluding those associated with the background shape (as discussed in the above section), are incorporated by convolving the likelihood curve with a Gaussian function, where the standard deviation of the Gaussian function represents the total systematic uncertainty. The normalized likelihood distributions as a function of BF for each signal channel are shown in Fig. 3. Based on a background-only hypothesis, expected ULs of the BFs are determined. Both expected and observed ULs of the BFs at the 90% C.L. are summarized in Table 5. A frequentist technique is applied to measure the ULs of the BFs as a cross-check [50], and the results are consistent with those derived from the Bayesian approach.

# 8.2 Search for Majorana neutrino in $D_s^+ \rightarrow \phi \pi^- e^+ e^+$ decay

Furthermore, the Majorana neutrino is searched for in the decay of  $D_s^+ \to \phi e^+ \nu_m (\to \pi^- e^+)$  with various  $m_{\nu_m}$  assumptions, ranging from 0.20 to 0.80 GeV/c<sup>2</sup> in intervals of 0.05 GeV/c<sup>2</sup>. To search for the Majorana neutrino with a given mass,  $m_{\nu_m}$ , the candidate events are selected by further requiring the invariant mass of any  $\pi^- e^+$  combination (two  $e^+$ s per event),  $M_{\pi^- e^+}$ , to be within the range of  $[m_{\nu_m} - 5\sigma, m_{\nu_m} + 4\sigma]$ , where  $\sigma$  is the resolution of the  $M_{\pi^- e^+}$  distribution obtained by MC simulation. Given the small number of events that pass all selection criteria, the number of signal and background events are obtained by counting. The numbers of signal candidates within the  $M(\phi\pi^-e^+e^+)$  signal region,

of the detection enterencies are statistical uncertainties.				
-	Decay channel	$\epsilon~(\%)$	$\mathcal{B}_{\mathrm{UL}}~(\mathcal{B}_{\mathrm{UL}}^{\mathrm{expected}})$	
	$D_s^+ \to \phi \pi^- e^+ e^+$	$3.0\pm0.1$	$6.9~(3.5) \times 10^{-5}$	
	$D_s^+  ightarrow \phi K^- e^+ e^+$	$1.8\pm0.1$	9.9 (10.8) × $10^{-5}$	
	$D_s^+ \to K_S^0 \pi^- e^+ e^+$	$6.4\pm0.1$	$1.3~(2.4) \times 10^{-5}$	
	$D_s^+ \to K_S^0 K^- e^+ e^+$	$4.0\pm0.1$	$2.9~(2.3) \times 10^{-5}$	
	$D_s^+ \to \pi^-\pi^0 e^+ e^+$	$6.4\pm0.1$	$2.9~(2.7) \times 10^{-5}$	
	$D_s^+ \to K^- \pi^0 e^+ e^+$	$5.1\pm0.1$	$3.4~(3.9) \times 10^{-5}$	

**Table 5.** The detection efficiencies ( $\epsilon$ ), observed and expected ULs of the BFs at the 90% C.L. ( $\mathcal{B}_{\text{UL}}$  and  $\mathcal{B}_{\text{UL}}^{\text{expected}}$ ) of  $D_s^+ \to h^- h^0 e^+ e^+$  decays. No signal is assumed for the expected upper limits. The uncertainties of the detection efficiencies are statistical uncertainties.

defined as [1.940, 1.984] GeV/ $c^2$ , and the number of background events in the  $M(\phi \pi^- e^+ e^+)$ sideband regions, defined as [1.860, 1.940] GeV $c^2$  and [1.984, 2.040] GeV/ $c^2$ , are obtained by counting. The ULs of the BFs are then calculated using the profile likelihood method taking into consideration the systematic uncertainty with the TROLKE [52, 53] package in the ROOT framework. In the calculation of the ULs, the numbers of signal and background events are assumed to follow a Poisson distribution, while the detection efficiency is assumed to follow a Gaussian distribution. The ULs of the BFs at the 90% C.L., as a function of  $m_{\nu_m}$ , range from around  $10^{-5} - 10^{-2}$ , as shown in Fig. 4.

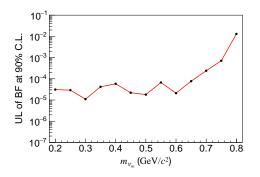


Figure 4. The ULs of the BFs at the 90% C.L. as a function of  $m_{\nu_m}$  for the  $D_s^+ \to \phi e^+ \nu_m (\to \pi^- e^+)$  decay.

#### 9 Summary

Using 7.33 fb<sup>-1</sup> of  $e^+e^-$  collision data taken at c.m. energies from 4.128 to 4.226 GeV, a search for LNV ( $\Delta L = 2$ ) decays of  $D_s^+ \to h^-h^0e^+e^+$  is performed. Additionally, the Majorana neutrino is searched for in  $D_s^+ \to \phi\pi^-e^+e^+$  with various mass assumptions. No significant signal is observed. With the Bayesian approach, the ULs of the BFs at the 90% C.L. are set to be  $\mathcal{B}(D_s^+ \to \phi\pi^-e^+e^+) < 6.9 \times 10^{-5}$ ,  $\mathcal{B}(D_s^+ \to \phi K^-e^+e^+) < 9.9 \times 10^{-5}$ ,  $\mathcal{B}(D_s^+ \to K_S^0\pi^-e^+e^+) < 1.3 \times 10^{-5}$ ,  $\mathcal{B}(D_s^+ \to K_S^0K^-e^+e^+) < 2.9 \times 10^{-5}$ ,  $\mathcal{B}(D_s^+ \to \pi^-\pi^0e^+e^+) < 2.9 \times 10^{-5}$  and  $\mathcal{B}(D_s^+ \to K^-\pi^0e^+e^+) < 3.4 \times 10^{-5}$ . Furthermore, for the decay  $D_s^+ \to \phi e^+\nu_m (\to \pi^-e^+)$ , the ULs of the BFs at the 90% C.L. with different  $m_{\nu_m}$  assumptions in the range of [0.20, 0.80] GeV/c<sup>2</sup> are also determined, which are at the level of  $10^{-5} - 10^{-2}$ .

#### Acknowledgments

The BESIII Collaboration thanks the staff of BEPCII and the IHEP computing center for their strong support. This work is supported in part by National Key R&D Program of China under Contracts Nos. 2023YFA1606000, 2020YFA0406300, 2020YFA0406400; National Natural Science Foundation of China (NSFC) under Contracts Nos. 11635010, 12361141819; the Chinese Academy of Sciences (CAS) Large-Scale Scientific Facility Program; the CAS Center for Excellence in Particle Physics (CCEPP); Joint Large-Scale Scientific Facility Funds of the NSFC and CAS under Contract No. U1832207; 100 Talents Program of CAS; The Institute of Nuclear and Particle Physics (INPAC) and Shanghai Key Laboratory for Particle Physics and Cosmology; German Research Foundation DFG under Contracts Nos. FOR5327, GRK 2149; Istituto Nazionale di Fisica Nucleare, Italy; Knut and Alice Wallenberg Foundation under Contracts Nos. 2021.0174, 2021.0299; Ministry of Development of Turkey under Contract No. DPT2006K-120470; National Research Foundation of Korea under Contract No. NRF-2022R1A2C1092335; National Science and Technology fund of Mongolia; National Science Research and Innovation Fund (NSRF) via the Program Management Unit for Human Resources & Institutional Development, Research and Innovation of Thailand under Contracts Nos. B16F640076, B50G670107; Polish National Science Centre under Contract No. 2019/35/O/ST2/02907; Swedish Research Council under Contract No. 2019.04595; The Swedish Foundation for International Cooperation in Research and Higher Education under Contract No. CH2018-7756; U. S. Department of Energy under Contract No. DE-FG02-05ER41374.

#### References

- Y. Fukuda et al. (Super-Kamiokande Collaboration), Evidence for Oscillation of Atmospheric Neutrinos, Phys. Rev. Lett. 81, 1562 (1998).
- [2] Q. R. Ahmad et al. (SNO Collaboration), Direct Evidence for Neutrino Flavor Transformation from Neutral-Current Interactions in the Sudbury Neutrino Observatory, Phys. Rev. Lett. 89, 011301 (2002).
- [3] K. Eguchi et al. (KamLAND Collaboration), First Results from KamLAND: Evidence for Reactor Antineutrino Disappearance, Phys. Rev. Lett. 90, 021802 (2003).
- [4] F. P. An et al. (DAYA-BAY Collaboration), Observation of Electron-Antineutrino Disappearance at Daya Bay, Phys. Rev. Lett. 108, 171803 (2012).
- [5] W. Konetschny and W. Kummer, Nonconservation of total lepton number with scalar bosons, Phys. Lett. B 70, 433 (1977).
- [6] T. P. Cheng and L. F. Li, Neutrino masses, mixings, and oscillations in SU(2)×U(1) models of electroweak interactions, Phys. Rev. D 22, 2860 (1980).

- [7] R. N. Mohapatra and G. Senjanovi'c, Neutrino masses and mixings in gauge models with spontaneous parity violation, Phys. Rev. D 23, 165(1981).
- [8] E. Ma, Pathways to Naturally Small Neutrino Masses, Phys. Rev. Lett. 81, 1171 (1998).
- H. V. Klapdor-Kleingrothaus et al., First Evidence for Neutrinoless Double Beta Decay, Foundations of Physics 33, 813–829 (2003).
- [10] F. T. Avignone III, S. R. Elliott, J. Engel, Double beta decay, Majorana neutrinos, and neutrino mass, Rev. Mod. Phys. 80, 481 (2008).
- [11] H. Päs and W. Rodejohann, Neutrinoless double beta decay, New J. Phys. 17, 115010 (2015);
- W. Rodejohann, Neutrino-less double beta decay and particle physics, Int. J. Mod. Phys. E 20, 1833 (2011).
- [13] J. J. Gómez-Cadenas et al., The search for neutrinoless double beta decay, Riv. Nuovo Cim. 35, 29 (2012).
- [14] Alexander Barabash (Kurchatov Inst., Moscow), Double Beta Decay Experiments: Recent Achievements and Future Prospects, Universe. 09, 290 (2023).
- [15] A. Atre, T. Han, S. Pascoli, and B. Zhang, The search for heavy Majorana neutrinos, J. High Energ. Phys. 05, 030 (2009).
- [16] M. Ablikim et al. (BESIII Collaboration), Search for heavy Majorana neutrino in lepton number violating decays of  $D \to K\pi e^+e^+$ , Phys. Rev. D 99, 112002 (2019).
- [17] R. Aaij et al. (LHCb Collaboration), Searches for 25 rare and forbidden decays of  $D^+$  and  $D_s^+$  mesons, J. High Energ. Phys. **06**, 044 (2021).
- [18] Y. Amhis et al. (HFLAV Collaboration), Averages of b-hadron, c-hadron, and τ-lepton properties as of 2021, Phys. Rev. D 107, 052008 (2023).
- [19] H. Yuan, T. Wang, G. L. Wang, W. L. Ju, and J. M. Zhang, Lepton-number violating four-body decays of heavy mesons, J. High Energ. Phys. 08, 066 (2013).
- [20] H. R. Dong, F. Feng, and H. B. Li, Lepton number violation in D meson decay, Chin. Phys. C 39, 013101 (2015).
- [21] D. Milanés and N. Quintero, Search for lepton-number-violating signals in the charm sector, Phys. Rev. D 98, 096004 (2018).
- [22] M. Ablikim et al. (BESIII Collaboration), Design and construction of the BESIII detector, Nucl. Instrum. Meth. A 614, 345 (2010).
- [23] C. Yu et al., BEPCII Performance and Beam Dynamics Studies on Luminosity, Proceedings of IPAC2016, Busan, Korea, 642, 2016.
- [24] M. Ablikim et al. (BESIII Collaboration), Future Physics Programme of BESIII, Chin. Phys. C 44, 040001 (2020).
- [25] K. X. Huang, Z. J. Li, Z. Qian, J. Zhu, H. Y. Li, Y. M. Zhang, S. S. Sun and Z. Y. You, Method for detector description transformation to Unity and application in BESIII, Nucl. Sci. Tech. 33, 142 (2022).
- [26] X. Li et al., Study of MRPC technology for BESIII endcap-TOF upgrade, Radiat Detect Technol Methods 1, 13 (2017);
- [27] Y. X. Guo et al., The study of time calibration for upgraded end cap TOF of BESIII, Radiat. Detect. Technol. Methods 1, 15 (2017);

- [28] P. Cao et al., Design and construction of the new BESIII endcap Time-of-Flight system with MRPC Technology, Nucl. Instrum. Meth. A 953, 163053 (2020).
- [29] M. Ablikim et al. (BESIII Collaboration), Precision measurement of the integrated luminosity of the data taken by BESIII at center-of-mass energies between 3.810 GeV and 4.600 GeV, Chin. Phys. C 39, 093001 (2015);
- [30] M. Ablikim et al. (BESIII Collaboration), Measurement of integrated luminosities at BESIII for data samples at center-of-mass energies between 4.0 and 4.6 GeV, 46, 113002 (2022).
- [31] D. Cronin-Hennessy et al. (CLEO Collaboration), Measurement of charm production cross sections in e<sup>+</sup>e<sup>-</sup> annihilation at energies between 3.97 and 4.26 GeV, Phys. Rev. D 80, 072001 (2009).
- [32] S. Agostinelli et al. (GEANT4 collaboration), GEANT4—a simulation toolkit, Nucl. Instrum. Meth. A 506, 250 (2003).
- [33] S. Jadach, B. F. L. Ward and Z. Was, Coherent exclusive exponentiation for precision Monte Carlo calculations, Phys. Rev. D 63, 113009 (2001).
- [34] S. Jadach, B. F. L. Ward and Z. Was, The precision Monte Carlo event generator KK for two-fermion final states in e<sup>+</sup>e<sup>-</sup> collisions, Comput. Phys. Commun. 130, 260 (2000).
- [35] D. J. Lange, The EvtGen particle decay simulation package, Nucl. Instrum. Meth. A 462, 152 (2001).
- [36] R. G. Ping, Event generators at BESIII, Chin. Phys. C 32, 599 (2008).
- [37] R. L. Workman et al. (Particle Data Group), Review of Particle Physics, PTEP 2022, 083C01 (2022).
- [38] J. C. Chen, G. S. Huang, X. R. Qi, D. H. Zhang and Y. S. Zhu, Event generator for  $J/\psi$  and  $\psi(2S)$  decay, Phys. Rev. D 62, 034003 (2000).
- [39] R. L. Yang, R. G. Ping and H. Chen, Tuning and Validation of the Lundcharm Model with  $J/\psi$  Decays, Chin. Phys. Lett. **31**, 061301 (2014).
- [40] E. Richter-Was, *QED bremsstrahlung in semileptonic B and leptonic*  $\tau$  *decays*, Phys. Lett. B **303**, 163 (1993).
- [41] M. Ablikim et al. (BESIII Collaboration), Search for Rare Decays of  $D_s^+$  to final states  $\pi^+e^+e^-$ ,  $\rho^+e^+e^-$ ,  $\pi^+\pi^0e^+e^-$ ,  $K^+\pi^0e^+e^-$ , and  $K_S^0\pi^+e^+e^-$ , arXiv:2404.05973 [hep-ex].
- [42] M. Ablikim et al. (BESIII Collaboration), Measurement of absolute branching fractions of  $D_s^+$  hadronic decays, arXiv:2403.19256 [hep-ex].
- [43] G. Punzi, Sensitivity optimization of multichannel searches for new signals, arXiv:2011.11770 [physics.data-an].
- [44] T. Skwarnicki, Ph.D. thesis, Institute of Nuclear Physics, Krakow, A study of the radiative CASCADE transitions between the Upsilon-Prime and Upsilon resonances, Report No. DESY-F31-86-02, 1986.
- [45] https://root.cern.ch/doc/master/classRooKeysPdf.html
- [46] M. Ablikim et al. (BESIII Collaboration), Amplitude analysis and branching-fraction measurement of D<sup>+</sup><sub>s</sub> → K<sup>0</sup><sub>S</sub>K<sup>-</sup>π<sup>+</sup>π<sup>+</sup>, Phys. Rev. D 103, 092006(2021).
- [47] M. Ablikim et al. (BESIII Collaboration), Measurement of the Dynamics of the Decays  $D_s^+ \to \eta^{(')} e^+ \nu_e$ , Phys. Rev. Lett. **122**, 121801 (2019).

- [48] M. Ablikim et al. (BESIII Collaboration), Observation of the W-annihilation decay  $D_s^+ \to \omega \pi^+$  and evidence for  $D_s^+ \to \omega K^+$ , Phys. Rev. D **99**, 091101 (2019).
- [49] R. Barlow, Systematic Errors: facts and fictions, arXiv:hep-ex/0207026.
- [50] S. Maity et al. (Belle Collaoration), Search for baryon and lepton number violating decays  $D \rightarrow pl$ , Phys. Rev. D 109, L031101 (2024).
- [51] Y. Zhu, Upper limit for Poisson variable incorporating systematic uncertainties by Bayesian approach, Nucl. Instrum. Meth. A **578**, 322-328 (2007).
- [52] W. A. Rolke, A. M. Lopez, and J. Conrad, *Limits and confidence intervals in the presence of nuisance parameters*, Nucl. Instrum. Meth. A 551, 493 (2005).
- [53] https://root.cern/doc/v630/classTRolke.html.

#### The BESIII Collaboration

M. Ablikim<sup>1</sup>, M. N. Achasov<sup>4,c</sup>, P. Adlarson<sup>76</sup>, O. Afedulidis<sup>3</sup>, X. C. Ai<sup>81</sup>, R. Aliberti<sup>35</sup>, A. Amoroso<sup>75A,75C</sup>, Q. An<sup>72,58,a</sup>, Y. Bai<sup>57</sup>, O. Bakina<sup>36</sup>, I. Balossino<sup>29A</sup>, Y. Ban<sup>46,h</sup>, H.-R. Bao<sup>64</sup>, V. Batozskaya<sup>1,44</sup>, K. Begzsuren<sup>32</sup>, N. Berger<sup>35</sup>, M. Berlowski<sup>44</sup>, M. Bertani<sup>28A</sup>, D. Bettoni<sup>29A</sup>, F. Bianchi<sup>75A,75C</sup>, E. Bianco<sup>75A,75C</sup>, A. Bortone<sup>75A,75C</sup>, I. Boyko<sup>36</sup>, R. A. Briere<sup>5</sup>, A. Brueggemann<sup>69</sup>, H. Cai<sup>77</sup>, X. Cai<sup>1,58</sup>, A. Calcaterra<sup>28A</sup>, G. F. Cao<sup>1,64</sup>, N. Cao<sup>1,64</sup>, S. A. Cetin<sup>62A</sup>, X. Y. Chai<sup>46,h</sup>, J. F. Chang<sup>1,58</sup>, G. R. Che<sup>43</sup>, Y. Z. Che<sup>1,58,64</sup>, G. Chelkov<sup>36,b</sup>, C. Chen<sup>43</sup>, C. H. Chen<sup>9</sup>, Chao Chen<sup>55</sup>, G. Chen<sup>1</sup>, H. S. Chen<sup>1,64</sup>, H. Y. Chen<sup>20</sup>, M. L. Chen<sup>1,58,64</sup>, S. J. Chen<sup>42</sup>, S. L. Chen<sup>45</sup>, S. M. Chen<sup>61</sup>, T. Chen<sup>1,64</sup>, X. R. Chen<sup>31,64</sup>, X. T. Chen<sup>1,64</sup>, Y. B. Chen<sup>1,58</sup>, Y. Q. Chen<sup>34</sup>, Z. J. Chen<sup>25,i</sup>, Z. Y. Chen<sup>1,64</sup>, S. K. Choi<sup>10</sup>, G. Cibinetto<sup>29A</sup>, F. Cossio<sup>75C</sup>, J. J. Cui<sup>50</sup>, H. L. Dai<sup>1,58</sup>, J. P. Dai<sup>79</sup>, A. Dbeyssi<sup>18</sup>, R. E. de Boer<sup>3</sup>, D. Dedovich<sup>36</sup>, C. Q. Deng<sup>73</sup>, Z. Y. Deng<sup>1</sup>, A. Denig<sup>35</sup>, I. Denysenko<sup>36</sup>, M. Destefanis<sup>75A,75C</sup> F. De Mori<sup>75A,75C</sup>, B. Ding<sup>67,1</sup>, X. X. Ding<sup>46,h</sup>, Y. Ding<sup>34</sup>, Y. Ding<sup>40</sup>, J. Dong<sup>1,58</sup>, L. Y. Dong<sup>1,64</sup> M. Y. Dong<sup>1,58,64</sup>, X. Dong<sup>77</sup>, M. C. Du<sup>1</sup>, S. X. Du<sup>81</sup>, Y. Y. Duan<sup>55</sup>, Z. H. Duan<sup>42</sup>, P. Egorov<sup>36,b</sup>, Y. H. Fan<sup>45</sup>, J. Fang<sup>1,58</sup>, J. Fang<sup>59</sup>, S. S. Fang<sup>1,64</sup>, W. X. Fang<sup>1</sup>, Y. Fang<sup>1</sup>, Y. Q. Fang<sup>1,58</sup>, R. Farinelli<sup>29A</sup>, L. Fava<sup>75B,75C</sup>, F. Feldbauer<sup>3</sup>, G. Felici<sup>28A</sup>, C. Q. Feng<sup>72,58</sup>, J. H. Feng<sup>59</sup>, Y. T. Feng<sup>72,58</sup>, M. Fritsch<sup>3</sup>, C. D. Fu<sup>1</sup>, J. L. Fu<sup>64</sup>, Y. W. Fu<sup>1,64</sup>, H. Gao<sup>64</sup>, X. B.  $Gao^{41}$ , Y. N.  $Gao^{46,h}$ , Yang  $Gao^{72,58}$ , S. Garbolino^{75C}, I.  $Garzia^{29A,29B}$ , L.  $Ge^{81}$ , P. T. Ge<sup>19</sup>, Z. W. Ge<sup>42</sup>, C. Geng<sup>59</sup>, E. M. Gersabeck<sup>68</sup>, A. Gilman<sup>70</sup>, K. Goetzen<sup>13</sup>, L. Gong<sup>40</sup>, W. X. Gong<sup>1,58</sup>, W. Gradl<sup>35</sup>, S. Gramigna<sup>29A,29B</sup>, M. Greco<sup>75A,75C</sup>, M. H. Gu<sup>1,58</sup>, Y. T. Gu<sup>15</sup>, C. Y. Guan<sup>1,64</sup>, A. Q. Guo<sup>31,64</sup>, L. B. Guo<sup>41</sup>, M. J. Guo<sup>50</sup>, R. P. Guo<sup>49</sup>, Y. P. Guo<sup>12,g</sup>, A. Guskov<sup>36,b</sup>, J. Gutierrez<sup>27</sup>, K. L. Han<sup>64</sup>, T. T. Han<sup>1</sup>, F. Hanisch<sup>3</sup>, X. Q. Hao<sup>19</sup>, F. A. Harris<sup>66</sup>, K. K. He<sup>55</sup>, K. L. He<sup>1,64</sup>, F. H. Heinsius<sup>3</sup>, C. H. Heinz<sup>35</sup>, Y. K. Heng<sup>1,58,64</sup>, C. Herold<sup>60</sup>, T. Holtmann<sup>3</sup>, P. C. Hong<sup>34</sup>, G. Y. Hou<sup>1,64</sup>, X. T. Hou<sup>1,64</sup>, Y. R. Hou<sup>64</sup>, Z. L. Hou<sup>1</sup>, B. Y. Hu<sup>59</sup>, H. M. Hu<sup>1,64</sup>, J. F. Hu<sup>56,j</sup>, Q. P. Hu<sup>72,58</sup>, S. L. Hu<sup>12,g</sup>, T. Hu<sup>1,58,64</sup>, Y. Hu<sup>1</sup>, G. S. Huang<sup>72,58</sup>, K. X. Huang<sup>59</sup>, L. Q. Huang<sup>31,64</sup>, X. T. Huang<sup>50</sup>, Y. P. Huang<sup>1</sup>, Y. S. Huang<sup>59</sup>, Z. Y. Huang<sup>77</sup>, T. Hussain<sup>74</sup>, F. Hölzken<sup>3</sup>, N. Hüsken<sup>35</sup>, N. in der Wiesche<sup>69</sup>, J. Jackson<sup>27</sup>, S. Janchiv<sup>32</sup>, J. H. Jeong<sup>10</sup>, Q. Ji<sup>1</sup>, Q. P. Ji<sup>19</sup>, W. Ji<sup>1,64</sup>, X. B. Ji<sup>1,64</sup>, X. L. Ji<sup>1,58</sup>, Y. Y. Ji<sup>50</sup>, X. Q. Jia<sup>50</sup>, Z. K. Jia<sup>72,58</sup>, D. Jiang<sup>1,64</sup>, H. B. Jiang<sup>77</sup>, P. C. Jiang<sup>46,h</sup>, S. S. Jiang<sup>39</sup>, T. J. Jiang<sup>16</sup>, X. S. Jiang<sup>1,58,64</sup>, Y. Jiang<sup>64</sup>, J. B. Jiao<sup>50</sup>, J. K. Jiao<sup>34</sup>, Z. Jiao<sup>23</sup>, S. Jin<sup>42</sup>, Y. Jin<sup>67</sup>, M. Q. Jing<sup>1,64</sup>, X. M. Jing<sup>64</sup>, T. Johansson<sup>76</sup>, S. Kabana<sup>33</sup>, N. Kalantar-Nayestanaki<sup>65</sup>, X. L. Kang<sup>9</sup>, X. S. Kang<sup>40</sup>, M. Kavatsyuk<sup>65</sup>, B. C. Ke<sup>81</sup>, V. Khachatryan<sup>27</sup>, A. Khoukaz<sup>69</sup>, R. Kiuchi<sup>1</sup>, O. B. Kolcu<sup>62A</sup>, B. Kopf<sup>3</sup>, M. Kuessner<sup>3</sup>, X. Kui<sup>1,64</sup>, N. Kumar<sup>26</sup>, A. Kupsc<sup>44,76</sup>, W. Kühn<sup>37</sup>, L. Lavezzi<sup>75A,75C</sup>, T. T. Lei<sup>72,58</sup>, Z. H. Lei<sup>72,58</sup>, M. Lellmann<sup>35</sup>, T. Lenz<sup>35</sup>, C. Li<sup>47</sup>, C. Li<sup>43</sup>, C. H. Li<sup>39</sup>, Cheng Li<sup>72,58</sup>, D. M. Li<sup>81</sup>, F. Li<sup>1,58</sup>, G. Li<sup>1</sup>, H. B. Li<sup>1,64</sup>, H. J. Li<sup>19</sup>, H. N. Li<sup>56,j</sup>, Hui Li<sup>43</sup>, J. R. Li<sup>61</sup>, J. S. Li<sup>59</sup>, K. Li<sup>1</sup>, K. L. Li<sup>19</sup>, L. J. Li<sup>1,64</sup>, L. K. Li<sup>1</sup>, Lei Li<sup>48</sup>, M. H. Li<sup>43</sup>, P. R. Li<sup>38,k,l</sup>, Q. M. Li<sup>1,64</sup>, Q. X. Li<sup>50</sup>, R. Li<sup>17,31</sup>, S. X. Li<sup>12</sup>, T. Li<sup>50</sup>, W. D. Li<sup>1,64</sup>, W. G. Li<sup>1,a</sup>, X. Li<sup>1,64</sup>, X. H. Li<sup>72,58</sup>, X. L. Li<sup>50</sup>, X. Y. Li<sup>1,64</sup>, X. Z. Li<sup>59</sup>, Y. G. Li<sup>46,h</sup>, Z. J. Li<sup>59</sup>, Z. Y. Li<sup>79</sup>, C. Liang<sup>42</sup>, H. Liang<sup>1,64</sup>, H. Liang<sup>72,58</sup>, Y. F. Liang<sup>54</sup>, Y. T. Liang<sup>31,64</sup>, G. R. Liao<sup>14</sup>, Y. P. Liao<sup>1,64</sup>, J. Libby<sup>26</sup>, A. Limphirat<sup>60</sup>, C. C. Lin<sup>55</sup>, D. X. Lin<sup>31,64</sup>, T. Lin<sup>1</sup>, B. J. Liu<sup>1</sup>, B. X. Liu<sup>77</sup>, C. Liu<sup>34</sup>, C. X. Liu<sup>1</sup>, F. Liu<sup>1</sup>, F. H. Liu<sup>53</sup>, Feng Liu<sup>6</sup>, G. M. Liu<sup>56,j</sup>,

H. Liu<sup>38,k,l</sup>, H. B. Liu<sup>15</sup>, H. H. Liu<sup>1</sup>, H. M. Liu<sup>1,64</sup>, Huihui Liu<sup>21</sup>, J. B. Liu<sup>72,58</sup>, J. Y. Liu<sup>1,64</sup>, K. Liu<sup>38,k,l</sup>, K. Y. Liu<sup>40</sup>, Ke Liu<sup>22</sup>, L. Liu<sup>72,58</sup>, L. C. Liu<sup>43</sup>, Lu Liu<sup>43</sup>, M. H. Liu<sup>12,g</sup>, P. L. Liu<sup>1</sup>, Q. Liu<sup>64</sup>, S. B. Liu<sup>72,58</sup>, T. Liu<sup>12,g</sup>, W. K. Liu<sup>43</sup>, W. M. Liu<sup>72,58</sup>, X. Liu<sup>39</sup>, X. Liu<sup>38,k,l</sup>, X. Y. Liu<sup>77</sup>, Y. Liu<sup>38,k,l</sup>, Y. Liu<sup>81</sup>, Y. B. Liu<sup>43</sup>, Z. A. Liu<sup>1,58,64</sup>, Z. D. Liu<sup>9</sup>, Z. Q. Liu<sup>50</sup>, X. C. Lou<sup>1,58,64</sup>, F. X. Lu<sup>59</sup>, H. J. Lu<sup>23</sup>, J. G. Lu<sup>1,58</sup>, X. L. Lu<sup>1</sup>, Y. Lu<sup>7</sup>, Y. P. Lu<sup>1,58</sup>, Z. H. Lu<sup>1,64</sup>, C. L. Luo<sup>41</sup>, J. R. Luo<sup>59</sup>, M. X. Luo<sup>80</sup>, T. Luo<sup>12,g</sup>, X. L. Luo<sup>1,58</sup>, X. R. Lyu<sup>64</sup>, Y. F. Lyu<sup>43</sup>, F. C. Ma<sup>40</sup>, H. Ma<sup>79</sup>, H. L. Ma<sup>1</sup>, J. L. Ma<sup>1,64</sup>, L. L. Ma<sup>50</sup>, L. R. Ma<sup>67</sup>, M. M. Ma<sup>1,64</sup>, Q. M. Ma<sup>1</sup>, R. Q. Ma<sup>1,64</sup>, T. Ma<sup>72,58</sup>, X. T. Ma<sup>1,64</sup>, X. Y. Ma<sup>1,58</sup>, Y. M. Ma<sup>31</sup>, F. E. Maas<sup>18</sup>, I. MacKay<sup>70</sup>, M. Maggiora<sup>75A,75C</sup>, S. Malde<sup>70</sup>, Y. J. Mao<sup>46,h</sup>, Z. P. Mao<sup>1</sup>, S. Marcello<sup>75A,75C</sup>, Z. X. Meng<sup>67</sup>, J. G. Messchendorp<sup>13,65</sup>, G. Mezzadri<sup>29A</sup>, H. Miao<sup>1,64</sup>, T. J. Min<sup>42</sup>, R. E. Mitchell<sup>27</sup>, X. H. Mo<sup>1,58,64</sup>, B. Moses<sup>27</sup>, N. Yu. Muchnoi<sup>4,c</sup>, J. Muskalla<sup>35</sup>, Y. Nefedov<sup>36</sup>, F. Nerling<sup>18,e</sup>, L. S. Nie<sup>20</sup>, I. B. Nikolaev<sup>4,c</sup>, Z. Ning<sup>1,58</sup>, S. Nisar<sup>11,m</sup>, Q. L. Niu<sup>38,k,l</sup>, W. D. Niu<sup>55</sup>, Y. Niu<sup>50</sup>, S. L. Olsen<sup>10,64</sup>, S. L. Olsen<sup>64</sup>, Q. Ouyang<sup>1,58,64</sup>, S. Pacetti<sup>28B,28C</sup>, X. Pan<sup>55</sup>, Y. Pan<sup>57</sup>, A. Pathak<sup>34</sup>, Y. P. Pei<sup>72,58</sup>, M. Pelizaeus<sup>3</sup>, H. P. Peng<sup>72,58</sup>, Y. Y. Peng<sup>38,k,l</sup>, K. Peters<sup>13,e</sup>, J. L. Ping<sup>41</sup>, R. G. Ping<sup>1,64</sup>, S. Plura<sup>35</sup>, V. Prasad<sup>33</sup>, F. Z. Qi<sup>1</sup>, H. Qi<sup>72,58</sup>, H. R. Qi<sup>61</sup>, M. Qi<sup>42</sup>, T. Y. Qi<sup>12,g</sup>, S. Qian<sup>1,58</sup>, W. B. Qian<sup>64</sup>, C. F. Qiao<sup>64</sup>, X. K. Qiao<sup>81</sup>, J. J. Qin<sup>73</sup>, L. Q. Qin<sup>14</sup>, L. Y. Qin<sup>72,58</sup>, X. P. Qin<sup>12,g</sup>, X. S. Qin<sup>50</sup>, Z. H. Qin<sup>1,58</sup>, J. F. Qiu<sup>1</sup>, Z. H. Qu<sup>73</sup>, C. F. Redmer<sup>35</sup>, K. J. Ren<sup>39</sup>, A. Rivetti<sup>75C</sup>, M. Rolo<sup>75C</sup>, G. Rong<sup>1,64</sup>, Ch. Rosner<sup>18</sup>, M. Q. Ruan<sup>1,58</sup>, S. N. Ruan<sup>43</sup>, N. Salone<sup>44</sup>, A. Sarantsev<sup>36,d</sup>, Y. Schelhaas<sup>35</sup>, K. Schoenning<sup>76</sup>, M. Scodeggio<sup>29A</sup>, K. Y. Shan<sup>12,g</sup>, W. Shan<sup>24</sup>, X. Y. Shan<sup>72,58</sup>, Z. J. Shang<sup>38,k,l</sup>, J. F. Shangguan<sup>16</sup>, L. G. Shao<sup>1,64</sup>, M. Shao<sup>72,58</sup>, C. P. Shen<sup>12,g</sup>, H. F. Shen<sup>1,8</sup>, W. H. Shen<sup>64</sup>, X. Y. Shen<sup>1,64</sup>, B. A. Shi<sup>64</sup>, H. Shi<sup>72,58</sup>, H. C. Shi<sup>72,58</sup>, J. L. Shi<sup>12,g</sup>, J. Y. Shi<sup>1</sup>, Q. Q. Shi<sup>55</sup>, S. Y. Shi<sup>73</sup>, X. Shi<sup>1,58</sup>, J. J. Song<sup>19</sup>, T. Z. Song<sup>59</sup>, W. M. Song<sup>34,1</sup>, Y. J. Song<sup>12,g</sup>, Y. X. Song<sup>46,h,n</sup>, S. Sosio<sup>75A,75C</sup>, S. Spataro<sup>75A,75C</sup>, F. Stieler<sup>35</sup>, S. S Su<sup>40</sup>, Y. J. Su<sup>64</sup>, G. B. Sun<sup>77</sup>, G. X. Sun<sup>1</sup>, H. Sun<sup>64</sup>, H. K. Sun<sup>1</sup>, J. F. Sun<sup>19</sup>, K. Sun<sup>61</sup>, L. Sun<sup>77</sup>, S. S. Sun<sup>1,64</sup>, T. Sun<sup>51,f</sup>, W. Y. Sun<sup>34</sup>, Y. Sun<sup>9</sup>, Y. J. Sun<sup>72,58</sup>, Y. Z. Sun<sup>1</sup>, Z. Q. Sun<sup>1,64</sup>, Z. T. Sun<sup>50</sup>, C. J. Tang<sup>54</sup>, G. Y. Tang<sup>1</sup>, J. Tang<sup>59</sup>, M. Tang<sup>72,58</sup>, Y. A. Tang<sup>77</sup>, L. Y. Tao<sup>73</sup>, Q. T. Tao<sup>25,i</sup>, M. Tat<sup>70</sup>, J. X. Teng<sup>72,58</sup>, V. Thoren<sup>76</sup>, W. H. Tian<sup>59</sup>, Y. Tian<sup>31,64</sup>, Z. F. Tian<sup>77</sup>, I. Uman<sup>62B</sup>, Y. Wan<sup>55</sup>, S. J. Wang<sup>50</sup>, B. Wang<sup>1</sup>, B. L. Wang<sup>64</sup>, Bo Wang<sup>72,58</sup>, D. Y. Wang<sup>46,h</sup>, F. Wang<sup>73</sup>, H. J. Wang<sup>38,k,l</sup>, J. J. Wang<sup>77</sup>, J. P. Wang  $^{50},$  K. Wang $^{1,58},$  L. L. Wang $^{1},$  M. Wang $^{50},$  N. Y. Wang $^{64},$  S. Wang $^{12,g},$  S. Wang $^{38,k,l},$  T. Wang<sup>12,g</sup>, T. J. Wang<sup>43</sup>, W. Wang<sup>73</sup>, W. Wang<sup>59</sup>, W. P. Wang<sup>35,58,72,o</sup>, X. Wang<sup>46,h</sup>, X. F. Wang<sup>38,k,l</sup>, X. J. Wang<sup>39</sup>, X. L. Wang<sup>12,g</sup>, X. N. Wang<sup>1</sup>, Y. Wang<sup>61</sup>, Y. D. Wang<sup>45</sup>, Y. F. Wang<sup>1,58,64</sup>, Y. H. Wang<sup>38,k,l</sup>, Y. L. Wang<sup>19</sup>, Y. N. Wang<sup>45</sup>, Y. Q. Wang<sup>1</sup>, Yaqian Wang<sup>17</sup>, Yi Wang<sup>61</sup>, Z. Wang<sup>1,58</sup>, Z. L. Wang<sup>73</sup>, Z. Y. Wang<sup>1,64</sup>, Ziyi Wang<sup>64</sup>, D. H. Wei<sup>14</sup>, F. Weidner<sup>69</sup>, S. P. Wen<sup>1</sup>, Y. R. Wen<sup>39</sup>, U. Wiedner<sup>3</sup>, G. Wilkinson<sup>70</sup>, M. Wolke<sup>76</sup>, L. Wollenberg<sup>3</sup>, C. Wu<sup>39</sup>, J. F. Wu<sup>1,8</sup>, L. H. Wu<sup>1</sup>, L. J. Wu<sup>1,64</sup>, X. Wu<sup>12,g</sup>, X. H. Wu<sup>34</sup>, Y. Wu<sup>72,58</sup>, Y. H. Wu<sup>55</sup>, Y. J. Wu<sup>31</sup>, Z. Wu<sup>1,58</sup>, L. Xia<sup>72,58</sup>, X. M. Xian<sup>39</sup>, B. H. Xiang<sup>1,64</sup>, T. Xiang<sup>46,h</sup>, D. Xiao<sup>38,k,l</sup>, G. Y. Xiao<sup>42</sup>, S. Y. Xiao<sup>1</sup>, Y. L. Xiao<sup>12,g</sup>, Z. J. Xiao<sup>41</sup>, C. Xie<sup>42</sup>, X. H. Xie<sup>46,h</sup>, Y. Xie<sup>50</sup>, Y. G. Xie<sup>1,58</sup>, Y. H. Xie<sup>6</sup>, Z. P. Xie<sup>72,58</sup>, T. Y. Xing<sup>1,64</sup>, C. F. Xu<sup>1,64</sup>, C. J. Xu<sup>59</sup>, G. F. Xu<sup>1</sup>, H. Y. Xu<sup>67,2</sup>, M. Xu<sup>72,58</sup>, Q. J. Xu<sup>16</sup>, Q. N. Xu<sup>30</sup>, W. Xu<sup>1</sup>, W. L. Xu<sup>67</sup>, X. P. Xu<sup>55</sup>, Y. Xu<sup>40</sup>, Y. C. Xu<sup>78</sup>, Z. S. Xu<sup>64</sup>, F. Yan<sup>12,g</sup>, L. Yan<sup>12,g</sup>, W. B. Yan<sup>72,58</sup>, W. C. Yan<sup>81</sup>, X. Q. Yan<sup>1,64</sup>, H. J. Yang<sup>51,f</sup>, H. L. Yang<sup>34</sup>, H. X. Yang<sup>1</sup>, J. H. Yang<sup>42</sup>,

T. Yang<sup>1</sup>, Y. Yang<sup>12,g</sup>, Y. F. Yang<sup>43</sup>, Y. F. Yang<sup>1,64</sup>, Y. X. Yang<sup>1,64</sup>, Z. W. Yang<sup>38,k,l</sup>, Z. P. Yao<sup>50</sup>, M. Ye<sup>1,58</sup>, M. H. Ye<sup>8</sup>, J. H. Yin<sup>1</sup>, Junhao Yin<sup>43</sup>, Z. Y. You<sup>59</sup>, B. X. Yu<sup>1,58,64</sup>, C. X. Yu<sup>43</sup>, G. Yu<sup>1,64</sup>, J. S. Yu<sup>25,i</sup>, M. C. Yu<sup>40</sup>, T. Yu<sup>73</sup>, X. D. Yu<sup>46,h</sup>, Y. C. Yu<sup>81</sup>, C. Z. Yuan<sup>1,64</sup>, J. Yuan<sup>34</sup>, J. Yuan<sup>45</sup>, L. Yuan<sup>2</sup>, S. C. Yuan<sup>1,64</sup>, Y. Yuan<sup>1,64</sup>, Z. Y. Yuan<sup>59</sup>, C. X. Yue<sup>39</sup>, A. A. Zafar<sup>74</sup>, F. R. Zeng<sup>50</sup>, S. H. Zeng<sup>63A,63B,63C,63D</sup>, X. Zeng<sup>12,g</sup>, Y. Zeng<sup>25,i</sup> Y. J. Zeng<sup>1,64</sup>, Y. J. Zeng<sup>59</sup>, X. Y. Zhai<sup>34</sup>, Y. C. Zhai<sup>50</sup>, Y. H. Zhan<sup>59</sup>, A. Q. Zhang<sup>1,64</sup> B. L. Zhang<sup>1,64</sup>, B. X. Zhang<sup>1</sup>, D. H. Zhang<sup>43</sup>, G. Y. Zhang<sup>19</sup>, H. Zhang<sup>81</sup>, H. Zhang<sup>72,58</sup>, H. C. Zhang<sup>1,58,64</sup>, H. H. Zhang<sup>34</sup>, H. H. Zhang<sup>59</sup>, H. Q. Zhang<sup>1,58,64</sup>, H. R. Zhang<sup>72,58</sup>. H. Y. Zhang<sup>1,58</sup>, J. Zhang<sup>81</sup>, J. Zhang<sup>59</sup>, J. J. Zhang<sup>52</sup>, J. L. Zhang<sup>20</sup>, J. Q. Zhang<sup>41</sup>, J. S. Zhang<sup>12,g</sup>, J. W. Zhang<sup>1,58,64</sup>, J. X. Zhang<sup>38,k,l</sup>, J. Y. Zhang<sup>1</sup>, J. Z. Zhang<sup>1,64</sup> Jianyu Zhang<sup>64</sup>, L. M. Zhang<sup>61</sup>, Lei Zhang<sup>42</sup>, P. Zhang<sup>1,64</sup>, Q. Y. Zhang<sup>34</sup>, R. Y. Zhang<sup>38,k,l</sup> S. H. Zhang<sup>1,64</sup>, Shulei Zhang<sup>25,i</sup>, X. M. Zhang<sup>1</sup>, X. Y Zhang<sup>40</sup>, X. Y. Zhang<sup>50</sup>, Y. Zhang<sup>1</sup>, Y. Zhang<sup>73</sup>, Y. T. Zhang<sup>81</sup>, Y. H. Zhang<sup>1,58</sup>, Y. M. Zhang<sup>39</sup>, Yan Zhang<sup>72,58</sup>, Z. D. Zhang<sup>1</sup>, Z. H. Zhang<sup>1</sup>, Z. L. Zhang<sup>34</sup>, Z. Y. Zhang<sup>43</sup>, Z. Y. Zhang<sup>77</sup>, Z. Z. Zhang<sup>45</sup>, G. Zhao<sup>1</sup>, J. Y. Zhao<sup>1,64</sup>, J. Z. Zhao<sup>1,58</sup>, L. Zhao<sup>1</sup>, Lei Zhao<sup>72,58</sup>, M. G. Zhao<sup>43</sup>, N. Zhao<sup>79</sup>, R. P. Zhao<sup>64</sup>, S. J. Zhao<sup>81</sup>, Y. B. Zhao<sup>1,58</sup>, Y. X. Zhao<sup>31,64</sup>, Z. G. Zhao<sup>72,58</sup>, A. Zhemchugov<sup>36,b</sup>, B. Zheng<sup>73</sup>, B. M. Zheng<sup>34</sup>, J. P. Zheng<sup>1,58</sup>, W. J. Zheng<sup>1,64</sup>, Y. H. Zheng<sup>64</sup>, B. Zhong<sup>41</sup>, X. Zhong<sup>59</sup>, H. Zhou<sup>50</sup>, J. Y. Zhou<sup>34</sup>, L. P. Zhou<sup>1,64</sup>, S. Zhou<sup>6</sup>, X. Zhou<sup>77</sup>, X. K. Zhou<sup>6</sup>, X. R. Zhou<sup>72,58</sup>, X. Y. Zhou<sup>39</sup>, Y. Z. Zhou<sup>12,g</sup>, Z. C. Zhou<sup>20</sup>, A. N. Zhu<sup>64</sup>, J. Zhu<sup>43</sup>, K. Zhu<sup>1</sup>, K. J. Zhu<sup>1,58,64</sup>, K. S. Zhu<sup>12,g</sup>, L. Zhu<sup>34</sup>, L. X. Zhu<sup>64</sup>, S. H. Zhu<sup>71</sup>, T. J. Zhu<sup>12,g</sup>, W. D. Zhu<sup>41</sup>, Y. C. Zhu<sup>72,58</sup>, Z. A. Zhu<sup>1,64</sup>, J. H. Zou<sup>1</sup>, J. Zu<sup>72,58</sup>

- <sup>2</sup> Beihang University, Beijing 100191, People's Republic of China
- <sup>3</sup> Bochum Ruhr-University, D-44780 Bochum, Germany
- <sup>4</sup> Budker Institute of Nuclear Physics SB RAS (BINP), Novosibirsk 630090, Russia
- <sup>5</sup> Carnegie Mellon University, Pittsburgh, Pennsylvania 15213, USA
- <sup>6</sup> Central China Normal University, Wuhan 430079, People's Republic of China
- <sup>7</sup> Central South University, Changsha 410083, People's Republic of China

<sup>8</sup> China Center of Advanced Science and Technology, Beijing 100190, People's Republic of China

- <sup>9</sup> China University of Geosciences, Wuhan 430074, People's Republic of China
- <sup>10</sup> Chung-Ang University, Seoul, 06974, Republic of Korea

<sup>11</sup> COMSATS University Islamabad, Lahore Campus, Defence Road, Off Raiwind Road, 54000 Lahore, Pakistan

- <sup>12</sup> Fudan University, Shanghai 200433, People's Republic of China
- <sup>13</sup> GSI Helmholtzcentre for Heavy Ion Research GmbH, D-64291 Darmstadt, Germany
- <sup>14</sup> Guangxi Normal University, Guilin 541004, People's Republic of China
- <sup>15</sup> Guangxi University, Nanning 530004, People's Republic of China
- <sup>16</sup> Hangzhou Normal University, Hangzhou 310036, People's Republic of China
- <sup>17</sup> Hebei University, Baoding 071002, People's Republic of China
- <sup>18</sup> Helmholtz Institute Mainz, Staudinger Weg 18, D-55099 Mainz, Germany

<sup>(</sup>BESIII Collaboration)

<sup>&</sup>lt;sup>1</sup> Institute of High Energy Physics, Beijing 100049, People's Republic of China

- <sup>19</sup> Henan Normal University, Xinxiang 453007, People's Republic of China
- <sup>20</sup> Henan University, Kaifeng 475004, People's Republic of China
- <sup>21</sup> Henan University of Science and Technology, Luoyang 471003, People's Republic of China
- <sup>22</sup> Henan University of Technology, Zhengzhou 450001, People's Republic of China
- <sup>23</sup> Huangshan College, Huangshan 245000, People's Republic of China
- <sup>24</sup> Hunan Normal University, Changsha 410081, People's Republic of China
- <sup>25</sup> Hunan University, Changsha 410082, People's Republic of China
- <sup>26</sup> Indian Institute of Technology Madras, Chennai 600036, India
- <sup>27</sup> Indiana University, Bloomington, Indiana 47405, USA
- <sup>28</sup> INFN Laboratori Nazionali di Frascati, (A)INFN Laboratori Nazionali di Frascati, I-
- 00044, Frascati, Italy; (B)INFN Sezione di Perugia, I-06100, Perugia, Italy; (C)University of Perugia, I-06100, Perugia, Italy
- <sup>29</sup> INFN Sezione di Ferrara, (A)INFN Sezione di Ferrara, I-44122, Ferrara, Italy; (B)University
- of Ferrara, I-44122, Ferrara, Italy
- <sup>30</sup> Inner Mongolia University, Hohhot 010021, People's Republic of China
- <sup>31</sup> Institute of Modern Physics, Lanzhou 730000, People's Republic of China
- <sup>32</sup> Institute of Physics and Technology, Peace Avenue 54B, Ulaanbaatar 13330, Mongolia
- <sup>33</sup> Instituto de Alta Investigación, Universidad de Tarapacá, Casilla 7D, Arica 1000000, Chile
- <sup>34</sup> Jilin University, Changchun 130012, People's Republic of China
- <sup>35</sup> Johannes Gutenberg University of Mainz, Johann-Joachim-Becher-Weg 45, D-55099 Mainz, Germany
- <sup>36</sup> Joint Institute for Nuclear Research, 141980 Dubna, Moscow region, Russia
- <sup>37</sup> Justus-Liebig-Universitaet Giessen, II. Physikalisches Institut, Heinrich-Buff-Ring 16,
   D-35392 Giessen, Germany
- <sup>38</sup> Lanzhou University, Lanzhou 730000, People's Republic of China
- <sup>39</sup> Liaoning Normal University, Dalian 116029, People's Republic of China
- <sup>40</sup> Liaoning University, Shenyang 110036, People's Republic of China
- <sup>41</sup> Nanjing Normal University, Nanjing 210023, People's Republic of China
- <sup>42</sup> Nanjing University, Nanjing 210093, People's Republic of China
- <sup>43</sup> Nankai University, Tianjin 300071, People's Republic of China
- <sup>44</sup> National Centre for Nuclear Research, Warsaw 02-093, Poland
- <sup>45</sup> North China Electric Power University, Beijing 102206, People's Republic of China
- <sup>46</sup> Peking University, Beijing 100871, People's Republic of China
- <sup>47</sup> Qufu Normal University, Qufu 273165, People's Republic of China
- <sup>48</sup> Renmin University of China, Beijing 100872, People's Republic of China
- <sup>49</sup> Shandong Normal University, Jinan 250014, People's Republic of China
- <sup>50</sup> Shandong University, Jinan 250100, People's Republic of China
- <sup>51</sup> Shanghai Jiao Tong University, Shanghai 200240, People's Republic of China
- <sup>52</sup> Shanxi Normal University, Linfen 041004, People's Republic of China
- <sup>53</sup> Shanxi University, Taiyuan 030006, People's Republic of China
- <sup>54</sup> Sichuan University, Chengdu 610064, People's Republic of China

- <sup>55</sup> Soochow University, Suzhou 215006, People's Republic of China
- <sup>56</sup> South China Normal University, Guangzhou 510006, People's Republic of China
- <sup>57</sup> Southeast University, Nanjing 211100, People's Republic of China
- <sup>58</sup> State Key Laboratory of Particle Detection and Electronics, Beijing 100049, Hefei 230026, People's Republic of China
- <sup>59</sup> Sun Yat-Sen University, Guangzhou 510275, People's Republic of China
- <sup>60</sup> Suranaree University of Technology, University Avenue 111, Nakhon Ratchasima 30000, Thailand
- <sup>61</sup> Tsinghua University, Beijing 100084, People's Republic of China
- <sup>62</sup> Turkish Accelerator Center Particle Factory Group, (A)Istinye University, 34010, Istan-
- bul, Turkey; (B)Near East University, Nicosia, North Cyprus, 99138, Mersin 10, Turkey
- <sup>63</sup> University of Bristol, (A)H H Wills Physics Laboratory; (B)Tyndall Avenue; (C)Bristol;
  (D)BS8 1TL
- <sup>64</sup> University of Chinese Academy of Sciences, Beijing 100049, People's Republic of China
- <sup>65</sup> University of Groningen, NL-9747 AA Groningen, The Netherlands
- <sup>66</sup> University of Hawaii, Honolulu, Hawaii 96822, USA
- <sup>67</sup> University of Jinan, Jinan 250022, People's Republic of China
- <sup>68</sup> University of Manchester, Oxford Road, Manchester, M13 9PL, United Kingdom
- <sup>69</sup> University of Muenster, Wilhelm-Klemm-Strasse 9, 48149 Muenster, Germany
- <sup>70</sup> University of Oxford, Keble Road, Oxford OX13RH, United Kingdom
- <sup>71</sup> University of Science and Technology Liaoning, Anshan 114051, People's Republic of China
- <sup>72</sup> University of Science and Technology of China, Hefei 230026, People's Republic of China
- <sup>73</sup> University of South China, Hengyang 421001, People's Republic of China
- <sup>74</sup> University of the Punjab, Lahore-54590, Pakistan
- <sup>75</sup> University of Turin and INFN, (A)University of Turin, I-10125, Turin, Italy; (B)University
- of Eastern Piedmont, I-15121, Alessandria, Italy; (C)INFN, I-10125, Turin, Italy
- <sup>76</sup> Uppsala University, Box 516, SE-75120 Uppsala, Sweden
- <sup>77</sup> Wuhan University, Wuhan 430072, People's Republic of China
- <sup>78</sup> Yantai University, Yantai 264005, People's Republic of China
- <sup>79</sup> Yunnan University, Kunming 650500, People's Republic of China
- <sup>80</sup> Zhejiang University, Hangzhou 310027, People's Republic of China
- <sup>81</sup> Zhengzhou University, Zhengzhou 450001, People's Republic of China
- $^{a}$  Deceased
- <sup>b</sup> Also at the Moscow Institute of Physics and Technology, Moscow 141700, Russia
- <sup>c</sup> Also at the Novosibirsk State University, Novosibirsk, 630090, Russia
- <sup>d</sup> Also at the NRC "Kurchatov Institute", PNPI, 188300, Gatchina, Russia
- <sup>e</sup> Also at Goethe University Frankfurt, 60323 Frankfurt am Main, Germany
- <sup>f</sup> Also at Key Laboratory for Particle Physics, Astrophysics and Cosmology, Ministry of Education; Shanghai Key Laboratory for Particle Physics and Cosmology; Institute of Nu-
- clear and Particle Physics, Shanghai 200240, People's Republic of China
- <sup>g</sup> Also at Key Laboratory of Nuclear Physics and Ion-beam Application (MOE) and Institute

of Modern Physics, Fudan University, Shanghai 200443, People's Republic of China <sup>h</sup> Also at State Key Laboratory of Nuclear Physics and Technology, Peking University, Beijing 100871, People's Republic of China

<sup>i</sup> Also at School of Physics and Electronics, Hunan University, Changsha 410082, China

<sup>j</sup> Also at Guangdong Provincial Key Laboratory of Nuclear Science, Institute of Quantum Matter, South China Normal University, Guangzhou 510006, China

<sup>k</sup> Also at MOE Frontiers Science Center for Rare Isotopes, Lanzhou University, Lanzhou 730000, People's Republic of China

<sup>1</sup> Also at Lanzhou Center for Theoretical Physics, Lanzhou University, Lanzhou 730000, People's Republic of China

<sup>m</sup> Also at the Department of Mathematical Sciences, IBA, Karachi 75270, Pakistan

 $^n$  Also at Ecole Polytechnique Federale de Lausanne (EPFL), CH-1015 Lausanne, Switzerland

<sup>o</sup> Also at Helmholtz Institute Mainz, Staudinger Weg 18, D-55099 Mainz, Germany