Time-Varying Energy Landscapes and Temperature paths: Dynamic Transition Rates in locally Ultrametric Complex Systems .

Ángel Morán Ledezma angel.ledezma@kit.edu Institute of Photogrammetry and Remote Sensing Karlsruhe Institute of Technology Englerstr. 7 76131 Karlsruhe Germany

Abstract

In this work, we study the dynamics of complex systems with time-dependent transition rates, focusing on *p*-adic analysis in modeling such systems. Starting from the master equation that governs the stochastic dynamics of a system with a large number of interacting components, we generalize it by *p*-adically parametrizing the metabasins to account for hierarchically organized states within the energy landscape. This leads to a non-homogeneous Markov process described by a time-dependent operator acting on an ultrametric space. We prove the well-posedness of the initial value problem and analyze the stochastic nature of the master equation with timedependent transition-operator. We demonstrate how ultrametricity simplifies the description of intra-metabasin dynamics without increasing computational complexity. We apply our theoretical framework to two scenarios: glass relaxation under rapid cooling and protein folding dynamics influenced by temperature variations. In the glass relaxation model, we observe anomalous relaxation behavior where the dynamics slows during cooling, with lasting effects depending on how drastic the temperature drop is. In the protein folding model, we incorporate temperature-dependent energy barriers and transition rates to simulate folding and unfolding processes across the melting temperature. Our results capture a "whiplash" effect: from an unfolded state, the system folds and then returns to an unfolded state (which may differ from the initial one) in response to temperature changes. This study aims to demonstrate the effectiveness of *p*-adic parametrization and ultrametric analysis in modeling complex systems with dynamic transition rates, providing analytical solutions to relaxation processes in material and biological systems.

Contents

| 1 | Intr | roduction | 2 | | |
|----------|--|--|----------|--|--|
| 2 | Tim | he dependent transition rates and p -adic transition net- | | | |
| | wor | ks. | 6 | | |
| | 2.1 | Preliminaries | 6 | | |
| | 2.2 | The time independent case: a review | 10 | | |
| | 2.3 | Time dependent <i>p</i> -adic operators and non-homogeneous Markov | | | |
| | | processes | 12 | | |
| | 2.4 | The effect of ultrametricity on the evolution process | 16 | | |
| 3 | A two basin model and characteristic relaxation. | | | | |
| | 3.1 | Time-dependent energy barriers and temperature | 21 | | |
| | 3.2 | Anomalous relaxation caused by fast cooling | 21 | | |
| | 3.3 | A protein protein folding example with dynamic transition rates. | 24 | | |
| | | | | | |

1 Introduction

In the physics of complex systems, the so called master equation is a fundamental tool for describing the stochastic dynamics of systems with a large number of interacting components. [5, 18, 21, 25]. These systems are constituted by a huge amount of possible configurations, each corresponding to a specific state of the system. The master equation provides a mathematical framework to model the time evolution of the probability distribution over these states, assuming the system randomly jumps from one state to another.

A central concept in this context is the energy landscape; a multidimensional surface representing the potential energy of a system as a function of its configurations. Each point on this landscape corresponds to a specific configuration, and the local minima of this surface represent stable or metastable states where the system tends to stay due to lower potential energy compared to neighboring configurations. [3, 4, 13, 15, 19, 21, 23, 25, 28] The master equation describe a stochastic process (a continuous time Markov chain (CTMC); a time homogeneous Markov process), where the local minima of the energy surface are mapped to states of this Markov chain, and the transitions between them are governed by transition rates determined by the energy barriers separating the configurations. The probabilities in this process can be interpreted as relaxation processes where systems evolve toward equilibrium. [21,24,25,30]. The transition rates often depend on factors like temperature and are modeled using Arrhenius-type expressions, reflecting the likelihood of the system overcoming energy barriers. This allow us to model the dynamics in systems ranging from protein folding to glass relaxation and chemical kinetics.

For example, in protein folding, each state represents a distinct threedimensional conformation of a protein molecule. The master equation models how the protein explores its energy landscape to find the lowest energy conformation, navigating through various metastable states [13, 14, 24]. In gralss relaxation, the master equation describes how the system explores a rugged energy landscape with many metastable states. [21, 22].

While the energy landscape approach offers valuable insights into the multiple timescales and governing physics of glass transitions and and relaxation behaviors including protein folding, it can be computationally intensive due to the huge number of local minima or states involved. As J. C. Mauro et. al. point out [23], it is crucial to develop simplified or analytically solvable models that capture the essential features of these complex processes. Moreover, recognizing the limitations and predictions of Markov state models is important in order to have a deeper understanding on complex systems. One important assumption in the modeling of such processes is the timeindependence of the transition rates. Nevertheless, the transition rates on certain glass relaxation models depend on a 'temperature path', implying that temperature is not constant overtime, making this transition rate timedependent [17, 21]. Furthermore, like all chemical reactions protein folding depends on its environment; hence, temperature and the energy landscape itself could be not constant over time. This variability may arise from artificial manipulations, where temperature changes are induced by artificial modulation (see for example [17]), or from intracellular thermal interactions that cause energy barriers and temperatures to fluctuate, moreover, due to their dynamic nature, proteins spontaneously unfold and refold many times in vivo as shown in [28], as also capture by our simulations in chapter 3. Therefore, understanding state models with variable transition rates in realistic contexts—such as in glasses and proteins—becomes important for capturing their real-world dynamics. This work aims to give some insights in this direction.

3

Dealing with a large number of transition rates poses significant challenges for the solvability of the problem, even when transitions are constant. Introducing time-dependent transitions further complicates the scenario. To address this complexity, we employ the approach proposed by W. Zuñiga, where interactions within metabasins are modeled using p-adic parametrization. This concept, introduced by Zuniga in [30], has proven to be a powerful tool, allowing for the representation of an arbitrarily large number of states within each metabasin. Moreover, in [30], W. Zuñiga was able to show how this model allow to rigorously explains how, under some non-equilibrium conditions, a complex system can reach absorbing states.

Our motivation for utilizing p-adic analysis comes not only from its computational advantages but also from its widespread use in the literature as a tool to model hierarchical complex systems, see [1-4,9,10,19,20], and the references there in. It has been proposed as a valuable tool for analyzing energy landscapes, were recent studies such as [7,8] confirming the hierarchical behavior of the energy landscape in structural glasses , and well known studies showing the ultrametric nature of protein folding energy landscapes [13] serves also as main motivation for the ultrametric methods in this work. In this article, we show how the p-adic parametrization offers a novel technique for modeling complex systems with time dependent transition rates, since the ultrametric parametrization of this states allow us to give an analytical solution to the contribution of these states to the overall the dynamics. That is, we are able to describe a large number of states without increasing computational complexity. This approach is particularly effective in describing the dynamics of a multitude of states inside a metabasin.

This article aims to explore the dynamics of a CTMC with time dependent transition rates, highlighting how *p*-adic analysis emerges as a powerful and natural tool in studying these processes. Now we proceed to describe our results.

In chapter 2 we introduce the general master equation for a discrete system space and what we understand by p-adic parametrization this leads to a generalization of the classical CTMC differential equaiton:

$$\frac{d}{dt}f_a(t) = \sum_b [w_{ab}f_b(t) - w_{ba}f_a(t)] \rightarrow \frac{d}{dt}f(x,t) = \int_{\mathbb{Z}_p} w(|x-y|)[f(y,t) - f(x,t)]dy$$

Where w_{ab} represent the transition rate probability between states a and b, $w(|\cdot|_p)$ is a radial function on \mathbb{Z}_p , the p-adic integers, which can be seen as a infinitesimal cluster of states hierarchically organized. We then consider a finite set of this clusters, given by translations of \mathbb{Z}_p these are the metabasins of the model. The transitions inside each metabasin are controlled by a radial

function, while the transitions between the metabasins $I + \mathbb{Z}_p$ are controlled by a transition rate matrix. The dynamic of such a system is studied in [30]. After this we allow time dependence on the transitions by introducing the time dependent operator

$$\mathbf{W}(t)f(x) = \int_{K_N} [w(x, y, t)f(y) - w(y, x, t)f(x)]dy.$$

where K_N is the disjoint union of the metabasins and w(x, y, t) is the transition rate function. The master equation attached to this operator studied in Chapter 2-Section 2.3, give rise to a different stochastic process (a nonhomogeneous Markov process). that is different from the one shown in [?] Theorem 1 is our first main result, here we show that the initial value problem attached to this process is well-possed. Furthermore, in Theorem 2 we prove and describe the stochastic nature of the master equation attached to the time dependent operator $\mathbf{W}(t)$. Section 2.4 is central on the following results since here we expose how ultrametricity (*p*-adic parametrization of the metabasins) leads to an easy description of its contribution on the overall dynamics, this is achieved by using the Trotter-Kato Theorem for semigroups.

In Chapter 3 we introduce a two metabasin model; where we denote by $B_u = \mathbb{Z}_p$ the higher energy metabasin (which in the case of our protein example correspond to the unfolded basin) and by B_f the lower energy one (corresponding to the folded basin in the protein example). This model can be considered as a time-dependent generalization of the one given by the minimalist energy introduced in [23] and the ultrametric toy model given in [30]. We are interested in understand the behavior of the characteristic relaxation of a sub basin of $B_U, B_{r_0} \subset B_U$. Here, the characteristic relaxation of this region, S(t), will be understood as the evolution of population (or occupation probability) in the domain of the initial distribution, in this case B_{r_0} . In order to describe the function S(t) we use Trotter Kato to describe the contribution of the transitions between meta-basins (or in the terminology of J. C. Mauro in [23] on glass-relaxation the α transition, and in the context of protein folding, the transition to the unfolded to folded metabasins), while the contribution to S(t) given by the intra-metabasin dynamic *p*-adically parametrized (which correspond to the β transitions or the dynamic between unfolded states) is directly computed by the previous analysis on chapter 2. The characteristic relaxation S(t) has the following form.

$$S(t) = \underbrace{p^{-r_0} p_1(t)}_{\text{metabasin transition contribution}} + p^{-r_0} \sum_{\substack{\text{Supp } \psi_{r,j,n} \\ \notin B_U}} |C_{r,j,n}|^2 e^{-\int_0^t \gamma_{r,U}(\tau) \, d\tau}$$

intra-metabasin (p-adic) contribution

We then apply our results to two scenarios. In the first scenario, we use the data used in [23] to modeled the transitions of a glass-relaxation phenomena, while allowing the temperature to drop in a fast way with the purpose of simulating the effect of rapid cooling at different temperatures. We can observe in section 3.2 how an anomalous relaxation take place; the dynamic is slowed down during the cooling and the effect depend on the magnitud of the temperature drop. Moreover the slowdown in the dynamics has a long lasting effect, even when the temperature ceases to drop, with the effect depending on how drastic the temperature change has been over time. In the second scenario we use the temperature dependence on the transition rates of protein folding studied in [17] modeled by the equations:

$$\ln\left(\frac{k_0}{k_f(T)}\right) = \frac{1}{RT} \left(\Delta H_f - T\Delta S_f + \Delta C_p^f \left(T - T_m + T\ln\left(\frac{T_m}{T}\right)\right)\right),$$
$$\ln\left(\frac{k_0}{k_u(T)}\right) = \frac{1}{RT} \left(\Delta H_u - T\Delta S_u + \Delta C_p^u \left(T - T_m + T\ln\left(\frac{T_m}{T}\right)\right)\right),$$

where the thermodynamical parameters associated with the in vitro case are also given in this source. In this case we observe a highly different dynamic with the two-basin model: The temperature dependence transitions allow us to describe in time the rate-transitions, which vary in a way that allow the system to go from a temperature below the melting point and above the melting point. This is reflected in the behavior of S(t), where the system go from an unfolded state with probability 1 at time zero, to a "whiplash" effect, where the system travel to the folded state with high probability, and then return (after crossing the melting temperature) to the unfolded metabasin. Moreover, even though the system return with high probability to an unfolded state, does not necessarily return to the original state B_{r_0} , this state can now be occupied with a lower probability (corresponding to the volume of the sub-region) which tell us how the system can occupy any other unfolded state in the return.

2 Time dependent transition rates and *p*-adic transition networks.

2.1 Preliminaries

The dynamics of a physical system subject to random interactions with a heat reservoir can be modeled by a master equation [ref luca book, Mauro book].

This is a central idea in stochastic thermodynamics and complex systems. This approach involves the description of a random walk on an energy landscape containing a very large number of local minima, which constitute the stable conformations (or states) of the complex system. The master equation becomes a useful technique for modeling the fluctuations and relaxations of such systems, since these phenomenona correspond in this model, to jumps between states.

A master equation is defined by the jump rates $w_{a,b} > 0$ from a discrete state b to a. The system of equations has the form

$$\frac{d}{dt}f_a(t) = \sum_b [w_{a,b}f_b(t) - w_{b,a}f_a(t),]$$

where $f_a(t)$ is the probability distribution or population in the local minimum a. We say that the jump rate $w_{a,b}$ admits a p-adic parametrization if $w_{a,b} = w(|a - b|_p)$ where $a, b \in \mathbb{Z}_p/p^n\mathbb{Z}_p$ for $n \ge 0$. If $n \to \infty$, that is, the number of states or local minima tends to infinity, we can obtain the infinitesimal p-adic system described by the equation

$$\frac{d}{dt}f(x,t) = \int_{\mathbb{Z}_p} w(|x-y|)(f(y,t) - f(x,t))dy.$$

This master equation describes the diffusion on a *p*-adic ball studied on [30]. Now, we are interested in a more general situation. Consider a collection of *p*-adic balls of radius $r = p^{-N}$

$$B_r(I) = \{x \in \mathbb{Q}_p : |x - I| \le r\}$$

such that all these balls are disjoint in \mathbb{Q}_p , where *I* belongs to a finite set *V*. Let

$$K_N = \bigsqcup_{I \in V} B_{p^{-N}}(I).$$

As described above, each ball represents a cluster of states or minima, or as described in, cf. e.g. [3], these balls represent separated basins of an energy landscape. Each state inside these basins represent a minima which is hierarchically organized. Let $w: K_N \times K_N \to (0, \infty)$ be a sufficiently well behaved function. In [30] it is proposed to study the master equation

$$\frac{d}{dt}f(x,t) = \int_{K_N} [w(x,y)f(y,t) - w(y,x)f(x,t)]dy$$

as a model of the dynamics of a complex energy landscape. Here each local minimum is inside one basin or meta basin using the terminology of Mauro [?]

cluster $B_r(I)$, and the transition rates w(x, y) describe the energy barriers of the system. Moreover, this model can explain in a mathematical rigorous way how absorption states exist inside a meta-basin as long as certain conditions (non-equilibrium condition) [30]. Like all chemical reactions, protein folding is dependent on its environment, and in the case of glass relaxation, the process may depend on a variable temperature. In the literature, including that of *p*-adic mathematical physics, the energy landscape is usually considered to be constant in time. Nonetheless, there are several situations where the transition rates are time-dependent, e.g. if the system is subjected to artificial modulation [16], or as described in [28], sometimes the transition rates on the folding process of a protein are time-dependent for natural reasons, such as the cell cycle itself. Therefore, we propose the study of the dynamic generated by a master equation of the form

$$\frac{d}{dt}f(x,t) = \int_{K_N} [w(x,y,t)f(y,t) - w(y,x,t)f(x)]dy.$$

As usual, we assume to have inside each basin a so-called "degenerate energy landscape" in the terminology of Mauro, Avetisov, Kozyrev et al. [3], Mauro reference on meta-basin approach for computing. On the other hand, the transitions between each basin are controlled by a transition rate matrix of size $|V| \times |V|$, i.e, this matrix describe the rate-transition between the |V|-basins. That is we consider the following type of transition function:

Definition 1. A time-dependent p-adic transition function $w: K_N \times K_N \rightarrow (0, \infty)$ is a function of the form

$$w(x, y, t) = \sum_{I, J \in V} w_{I, J}(x, y, t) \Omega(p^{N} | x - I |_{p}) \Omega(p^{N} | y - J |_{p})$$

where

$$w_{I,I}(x, y, t) = w(|x - y|_p, t)$$

are bounded radial functions and

$$w_{I,J}(x,y,t) = w_{I,J}(t)$$

for $I \neq J$. When w(x, y, t) = w(x, y) we call this function an autonomous *p*-adic transition function.

Remark 1. Here we are making an implicit assumption that is worth mentioning. The transition rates inside each ball are controlled at all times by a radial function. That is, the dynamic is assumed to always allow for a p-adic parameterization, or, in other words, the states inside each (meta-)basin are supposed to behave ultrametrically during the whole process. Therefore, such a transition function is described by a transition rates matrix $W(t) = [w_{I,J}(t)]$, which control the transition between the basins and it gives a classical system of transition rates, and a finite sequence of radial functions $w_{I,I}(|x|_p)$, where $I \in V$, controlling the transition inside the basins (since each basin contains a very large of sub-states).

In order to study the dynamics of such a system, we describe some important functional spaces. Let $C(K_N)$ denote the space of complex valued continuous functions on K_N . The space of absolute integrable functions on K_N is denoted by $L^1(K_N)$ and $L^2(K_N)$ denotes the usual Hilbert space of functions over the space K_N . In order to simplify the computations we assume that $B_r = \mathbb{Z}_p$ and $V \subset \mathbb{Q}_p/\mathbb{Z}_p$. An orthonormal basis of the space $L^2(\mathbb{Q}_p)$ is given by the set of functions $\{\psi_{rjn}\}$ defined as

$$\psi_{rjn}(x) = p^{\frac{r}{2}} \chi_p(p^{-1-r} j x) \Omega(|p^{-r} x - n|_p), \tag{1}$$

where $r \in \mathbb{Z}$, $j \in \{1, ..., p-1\}$, and $n \in \mathbb{Q}_p/\mathbb{Z}_p$ which are called the Kozyrev wavelet functions. In particular, it can be proved that for any $f \in L^2(\mathbb{Z}_p)$, the following expansion holds,

$$f(x) = p^{1/2} \Omega(|x|_p) f_0 + \sum_{rjn} C_{rjn} \psi_{rjn}(x),$$

where

$$f_0 = \int_{\mathbb{Z}_p} f(x) dx,$$

and $C_{rjn} \in \mathbb{C}$ and ψ_{rjn} are the Kozyrev wavelets supported on \mathbb{Z}_p . Moreover the above expansion converges uniformly to f, for any $f \in C(\mathbb{Z}_p)$. Thus these functions form a basis of the Hilbert space $L^2(\mathbb{Z}_p)$. This basis can be generalized to a basis of $L^2(K)$, for any compact set $K \subset \mathbb{Q}_p$. Let K := $\bigcup_{I \in V} I + \mathbb{Z}_p$ then the following decomposition as a direct sum of Hilbert spaces holds,

$$L^2(K) = \bigoplus_{I \in V} L^2(I + \mathbb{Z}_p),$$

then for each $f \in L^2(K)$, we have

$$f(x) = \sum_{i=1}^{N} \left(\left(\int_{a_i + \mathbb{Z}_p} f(|x|_p) dx \right) p^{1/2} \Omega(|x - a_i|) + \sum_{rjn} C_{rjn}^{(i)} \psi_{rjn}^I(x) \right), \quad (2)$$

where ψ_{rin}^{I} denotes a Kozyrev wavelet function supported on $I + \mathbb{Z}_{p}$. Since

$$\int_{I+\mathbb{Z}_p} \psi_{rjn}^I(x) dx = 0,$$

the latter implies the following decomposition,

$$L^2(K) = \mathbb{C}^{|V|} \oplus \mathcal{L}_0(K),$$

where $\mathcal{L}_0(K)$, is space of functions with mean zero on K, which coincides by the space generated by the functions $\psi_{rjn}^I(x)$ as a Hilbert space. Here we have identified the finite dimensional complex vector space $span_{\mathbb{C}}\{p^{1/2}\Omega(|x-I|_p)\}$ with $\mathbb{C}^{|V|}$.

2.2 The time independent case: a review.

For details we refer the reader to [29,30]. Assume that the p-adic transition function $w: K \times K \to (0, \infty)$ does not depend on time. For this function, we have attached the following *transition* operator

$$L^{2}(K_{N}) \ni f(x) \mapsto \mathbf{W}f(x) := \int_{K_{N}} [w(x,y)f(y) - w(y,x)f(x)]dy.$$

this is a linear bounded operator. This operator is the p-adic generalization of a jump network matrix, or transition matrix, of a finite-state continuous-time Markov chain. We now review The attached master equation in the time-independen case:

$$\begin{cases} \frac{\partial u}{\partial t}(x,t) = \mathbf{W}u(x,t)\\ u(0,x) = u_0(x) \in L^2(K_n,\mathbb{C}) \end{cases}, \tag{3}$$

The matrix representation of the operator **W** restricted to the finite dimensional space $\mathbb{C}^{|V|} = span_{\mathbb{C}}\{p^{1/2}\Omega(|x-I|_p)\}$ coincides with the Laplacian matrix of $W = [w_{I,J}]$. That is, if the initial condition $u_0 \in span_{\mathbb{C}}\{p^{1/2}\Omega(|x-I|_p)\}$, then the initial value problem is equivalent to

$$\frac{d}{dt}u_I(t) = \sum_J [w_{I,J}u_I(t) - w_{J,I}u_I(t)],$$

where $u_I(t) = u(x,t)\Omega(|x-I|_p)$, or in matrix notation

$$\frac{d}{dt}u(t) = Lu(t),$$

where the matrix L is the corresponding Laplacian matrix of W. Therefore the probability distribution u restricted to $\mathbb{C}^{|V|}$ coincides with the one attached to the transition matrix W, controlling the dynamic between the basins $B_0(I) = I + \mathbb{Z}_p$. The following Theorem allows us to apply the Fourier Method (or the separation of variables method) to solve the system (3). **Proposition 1** (Eigenvalue problem,). *The elements of the set:*

$$\operatorname{Spec}(L) \bigsqcup \{-\gamma_{I,r} : I \in V, r \le -N\},\$$

where

$$\gamma_{I,r} = \int_{p^N \mathbb{Z}_p \setminus p^{r-1} \mathbb{Z}_p} w_{II}(|x|_p) dx + p^{r-1} w(p^r) + \sum_{J \in V(\mathfrak{S})} p^{-N} w_{IJ}$$

are the eigenvalues of the operator \mathbf{W} . The corresponding eigenfunctions are given by the following infinite set

$$\left\{\frac{\varphi_{\mu}}{||\varphi_{\mu}||_{2}}: \mu \in \operatorname{Spec}(L)\right\} \bigsqcup \left\{\Psi_{j,I,r}: I \in V, j \in \{1, ..., p-1\}, r \in \mathbb{Z}, r \leq -N\right\},$$

where the functions $\varphi_{\mu}(x)$ are defined by:

$$\varphi_{\mu}(x) = \sum_{J \in V(\mathfrak{G})} \varphi_{\mu}(J) \Omega(p^{-N} | x - J |_p)$$
(4)

and the vector $(\varphi_{\mu}(J))_{J \in V(\mathfrak{S})}$ is an eigenvector of the (negative semi-definite) Laplacian matrix L associated with the transition matrix W, corresponding to $\mu \in \operatorname{Spec}(L)$, and $\Psi_{r,I,j}$ are the Kozyrev functions of the form (1). Furthermore we have the following orthogonal decomposition

$$L^{2}(K,\mathbb{C}) = \mathbb{C}^{|V|} \oplus \mathcal{L}^{2}_{0}(K_{N}).$$
(5)

Proof. [30, Thm. 10.1].

The solution of problem 3, can be computed using the Fourier method. The solution is given by the semigroup generated by \mathbf{W} denoted by $e^{t\mathbf{W}}$. Let $u_0 \in L^2(K)$ then

$$e^{t\mathbb{L}}u_{0}(x) = u(x,t) = \sum_{\mu \in \text{Spec}(L)} C_{\mu}e^{\mu t}\varphi_{\mu}(x) + \sum_{\text{supp}(\Psi_{j,I,r}) \subset K_{N}} C_{j,I,r}e^{-\gamma_{I,r}t}\psi_{j,I,r}(x).$$
(6)

with C_I and $C_{j,I,r}$ is uniquely determined by the initial conditions

$$u_0(x) = u(x,0) = \sum_{\mu \in \text{Spec}(L)} C_\mu \varphi_\mu(x) + \sum_{\text{supp}(\Psi_{j,I,r}) \subset K_N} C_{j,I,r} \psi_{j,I,r}(x), \quad (7)$$

and solution (6) is an infinite convergent sum.

2.3 Time dependent *p*-adic operators and non-homogeneous Markov processes.

Let $w: K_N \times K_N \times [0, \infty) \to (0, \infty)$ be a time-dependent *p*-adic transition function. Then we define the time-dependent operator **W** as the function $t \mapsto \mathbf{W}(t)$. Where

$$\mathbf{W}(t)f(x) = \int_{K_N} [w(x,y,t)f(y) - w(y,x,t)f(x)]dy.$$

Define the degree function as

$$\gamma(t)(x) = \sum_{I \in V(\mathfrak{G})} \gamma_I(t) \Omega_{I,N}(x)$$

with $\gamma_I(t) = \int_{B_N(I)} w_{I,I}(|x|_p, t) dx + \sum_{J \in V(\mathfrak{S})} w_{IJ}(t)$. Then, we can rewrite the operator as follows

$$\mathbf{W}(t)f(x) = \int_{K} w(x, y, t)f(y)dy - \gamma(t)(x)f(x).$$

Now we will study the Cauchy problem associated with the operator \mathbf{W} , given by:

$$\begin{cases} \frac{\partial u}{\partial t}(x,t) = \mathbf{W}(t)u(x,t)\\ u(x,s) = u_s(x) \in C(K,\mathbb{C}), \end{cases}$$
(8)

this initial value problem has attached an stochastic process which is described in Theorem []. In order to state the following results we need some definitions.

Definition 2. A continuous function $u : [s, \infty) \to C(K, \mathbb{C})$ is called a (strict) solution of (8), if $u \in C^1([s, \infty), C(K, \mathbb{C}))$, $u(t) \in D(\mathbf{W}(t))$ for all $t \ge s$, u(s) = x, and $\frac{\partial u}{\partial t} = \mathbf{W}(t)u$ for $t \ge 0$.

We say the problem 8 is *well-posed* when for any initial condition and any time $s \ge 0$ there exists a unique solution as in the above definition. If the time-dependent operator $t \to \mathbf{W}(t)$ is strongly continuous (that is, $t \mapsto A(t)u$ is continuous for each $u \in X$), then the system 8 is well-possed as stated in the next proposition.

Proposition 2. Let X a Banach space and for every t > 0 let A(t) be a bounded linear operator on X. If the function $t \mapsto A(t)$ is strongly continuous for $0 \le t < T$ then for every initial condition $x \in X$, the attached initial value problem is well-posed.

Proof. [12, Thm. 7.1.1].

Theorem 1. Let w(x, y, t) be a non-autonomous p-adic transition function if the functions $t \mapsto w_{I,J}(t)$, and $(x,t) \mapsto w_{I,I}(|x|_p,t)$ are uniformly continuous for each $I, J \in V$, then problem 8 is well-possed.

Proof. In virtue of proposition 2 its enogh to prove that the timedependent operator $t \mapsto \mathbf{W}(t)$ is strongly continuous. Let $u \in L^2(K_N, \mathbb{C})$, we want to estimate the following norm,

$$||\mathbf{W}(t)u - \mathbf{W}(s)u||_{L^2}$$

For $\varepsilon > 0$ and every $x \in K$, there is a positive real number $\delta > 0$ such that

$$|t-s| < \delta \implies |w_{IJ}(t) - w_{IJ}(s)| < \frac{\varepsilon}{n^2},$$

and

$$|t-s| < \delta \implies |w_{II}(|x|_p, t) - w_{II}(|x|_p, s)| < \frac{\varepsilon}{n^2},$$

Hence

$$|w(x, y, t) - w(x, y, s)| \le |w_{II}(|x|_p, t) - w_{II}(|x|_p, s)| + \sum_{I \ne J} |w_{IJ}(t) - w_{IJ}(t)| \le \varepsilon.$$

Therefore

$$\int_{K_N} \left(\int_{K_N} |(x, y, t) - A(x, y, s)| |u(y)| dy \right)^2 dx \le \varepsilon^2 \int_{K_N} \left(\int_{K_N} |u(y)| dy \right)^2 dx \le \varepsilon^2 \operatorname{Vol}(K_N) ||u||_{L^2}^2,$$

where the last inequality is due to Hölder's inequality. On the other hand,

.

$$\begin{aligned} |\gamma(t)(x) - \gamma(s)(x)| &= \left| \sum_{I \in V(\mathcal{I})} (\gamma_I(t) - \gamma_I(s)) \Omega_{I,N}(x) \right| \\ &\leq \sum_I \left| w_{II}(|x|_p, t) - w_{II}(|x|_p, s) + \sum_{J \neq I} w_{IJ}(t) - w_{IJ}(s) \right| \\ &\leq \varepsilon \end{aligned}$$

Hence,

$$\int_{K} |\gamma(t)(x) - \gamma(t)(x)|^{2} |u(y)|^{2} dx \leq \varepsilon^{2} ||u||_{L^{2}}^{2}$$

Finally, we have

$$|\mathbf{W}(t)u - \mathbf{W}(s)u||_{L^2} \le \varepsilon ||u||_{L^2} \left(\operatorname{Vol}(K_N)^{\frac{1}{2}} + 1 \right)$$

This ends the proof.

Remark 2. This result and the following ones generalize the results presented in [6], here the transition rates inside each ball (or each metabasin) are not zero (compare with [6]), that is, here we take in account variable rates which model the transitions between states inside each basin. Therefore, the dynamic is fundamentally different, hence the results in this work can be consider the time-dependent generalization of the Zúñiga model in [30] (i.e., an ultrametric model of an stochastic process in an energy landscape with timedepentent rate transitions), while our previous work [6], can be considered the time-dependent generalization of [29], which may be useful to study Turing patterns on time-changing graphs.

As stated before, master equation 8, has attached an stochastic process. This process is a so-called non-homogeneous Markov process (for definitions we refer the reader to [27]). The solution of the master equation 8 can be given in terms of an evolution family, $(P(t,s))_{t\geq s}$ of linear operators [26]. This family is defined by

$$P(t,s)u(x) = u(x,t) \tag{9}$$

where u(x, t) is the solution of 8 for the initial condition u(x, s) = u(x). There is a natural correspondence between Feller evolution families and transition probability functions of non-homogeneous Markov processes [27, Thm. 2.9]. For the sake of completeness we review the definition of a Feller Evolution.

Definition 3. A family $\{P(s,t) : 0 \le s \le t \le T\}$ of operators defined on $L^{\infty}(K)$ is called a **Feller Evolution** on $C_b(K)$ if it possesses the following properties:

- 1. It leaves $C_b(K)$ invariant: $P(s,t)C_b(K) \subset C_b(K)$ for $0 \le s \le t \le T$;
- 2. It is an evolution: $P(\tau, t) = P(\tau, s)P(s, \tau)$ for all τ, s, t for which $0 \le \tau \le s \le t$ and P(t, t) = I, $t \in [0, T]$;
- 3. If $0 \le f \le 1$, $f \in C_b(K)$, then $0 \le P(s,t)f \le 1$, for $0 \le s \le t \le T$.
- 4. If the function $(s,t,x) \mapsto P(s,t)f(x)$ is continuous on the space $\Lambda := \{(s,t,x) \in [0,T] \times [0,T] \times E : s \le t\}.$

As expected, the evolution family 9 is a Feller evolution. For this, we need the next result which proof can be found in [Angel and Patrick article on non-autonomous].

Proposition 3. Let $\{A(t)\}_{t\geq 0}$ be a set of bounded operators on C(X), where X is a Banach space. Suppose that $t \mapsto A(t)$ is continuous in the uniform norm topology and that each A(t) generates a strongly continuous, positive, contraction semi-group. Then the Cauchy problem

$$\begin{cases} \frac{\partial u}{\partial t}(t) = A(t)u(t)\\ u(s) = x \in X \end{cases}$$
(10)

is well-posed and its solution evolution family U(t, s), given generates a Feller Evolution.

We are now ready to state the main result of this section.

Theorem 2. Let w(x, y, t) be a time-dependent p-adic transition function such that the functions $t \mapsto w_{I,J}(t)$ and $(x, t) \mapsto w_{I,I}(|x|_p, t)$ are uniformly continuous for each $I, J \in V$. Then there exists a probability transition function $P(t, x; s, \cdot)$, where $(t, x, s) \in [0, T] \times K \times [0, T]$, and $s \leq t$, on the Borel σ -algebra of K, such that the Cauchy problem

$$\begin{cases} \frac{\partial u}{\partial t}(x,t) = \mathbf{W}(t)u(x,t)\\ u(x,s) = u_s(x) \in C(K,\mathbb{C}), \end{cases}$$

has a unique solution of the form

$$u(x,t) = \int_{K_N} u_s(x) P(t,x;s,dy)$$

In addition, $P(t, x; s, \cdot)$ is the transition function of a non-homogeneous Markov process.

Proof. The hypothesis of the Theorem implies the existence of a unique solution semigroup given by 9. In order to apply Proposition 3 we have to show that for all $t_0 \ge 0$, the operator $\mathbf{W}(t_0)$ generates a strongly continuous, positive contraction semi-group, i.e., a Feller semigroup, the proof of such statement is given in [30], where the time-independent case is studied. \Box

The number P(r, x; s, A) can be interpreted as the probability of the following event: The random system located at $x \in E$ at time r was in a state belonging to $A \subset E$ at time s.

2.4 The effect of ultrametricity on the evolution process.

So far we have studied the general properties of the stochastic process attached to time-dependent *p*-adic transition functions. We now study the effect of ultrametricity on the evolution process. In particular, we show how ultrametricity implies a simple computational description of the behavior of the dynamics, allowing us to consider a high number of states without compromising the computational complexity. In order to do that, we will express the solution family P(t, s) in terms of the semigroups attached to the operators $\mathbf{W}(t_0)$. This is achieved by the well-known Trotter-Kato Theorem presented below.

Proposition 4. Let $\mathbf{W}(t)$ be a family of strongly continuous bounded operators in C(K), and let P(t, s) be its respective evolution family. Then

$$\lim_{n \to \infty} \prod_{k=1}^{n} e^{t/n \mathbf{W}(s+kt/n)} f = P(s+t,s)f$$
(11)

for all $f \in C(K)$ and uniformly for s and t in compact intervals of \mathbb{R} and \mathbb{R}_+ , respectively.

Proof. [11, Ch. III.5.9, Prop.].

Let $t_0 \ge 0$ be a fixed positive real number. Then the operator $\mathbf{W}(t_0)$ act on the space $L^2(K)$ as a direct sum. As shown in the section 2.1 we have the decomposition

$$L^2(K) = \mathbb{C}^{|V|} \oplus \mathcal{L}_0(K),$$

where the restriction to $\mathbb{C}^{|V|}$ has the following form $\mathbf{W}(t_0)|_{\mathbb{C}^{|V|}} = L(t_0)$, where $L(t_0)$ is the Laplacian of the rate-transition matrix $W(t_0) = [w_{I,J}(t_0)]$. For any $f \in L^2(K)$ denote by \hat{f} the projection of f in the space $\mathbb{C}^{|V|}$. Then, by 2 we have

$$f(x) = \hat{f} + \sum_{\operatorname{supp}(\Psi_{j,I,r}) \subset K_N} C_{j,I,r} \psi_{j,I,r}.$$

The operator $\mathbf{W}(t_0)$ act diagonally on the Kozyrev basis $\psi_{j,I,r}$ as shown in equation 6. Therefore, as a consequence of Proposition 4, the evolution family can be expressed as

$$P(t+s,s)f(x) = \hat{P}(t+s,s)\hat{f}(x) + P(t+s,s)\left(\sum_{\operatorname{supp}(\Psi_{j,I,r})\subset K_N} C_{j,I,r}\psi_{j,I,r}(x)\right).$$

Where $\hat{P}(t,s)$ is the evolution family attached to the time-dependent Laplacian L(t). For finite systems, the computation of $\hat{P}(t,s)$ is a well know matter, for example, numerical methods like the Dyson expansion or the Trotter-Kato formula can be used to approximate $\hat{P}(t,s)$ i.e. the solution of

$$\frac{d}{dt}u(t) = L(t)u(t), \quad u(0) = u_0.$$

Solving this equation analytically could be very difficult, and the general case of two basins, that is, when the size of L(t) is two, is already not so trivial. However, when the transitions between states are ultrametric, the ultrametric part of the solution

$$P(t+s,s)\left(\sum_{\operatorname{supp}(\Psi_{j,I,r})\subset K_N}C_{j,I,r}\psi_{j,I,r}(x)\right),\,$$

has an analytic closed form.

Theorem 3. Let w(x, y, t) be a time-time dependent p-adic transition function satisfying the hypothesis of Theorem 2. Then the evolution family of the Cauchy problem (8) (with initial condition at s) is given by

$$P(t+s,s)u_0(x) = P(t+s,s)\hat{u}_0(x) + \sum_{\text{supp}(\Psi_{j,I,r}) \subset K_N} C_{r,I,j}(s)e^{-\int_s^t \gamma_{I,r}(\tau)d\tau} \Psi_{j,I,r}(x),$$

where $t \geq s$, and the coefficients $C_{r,I,j}(s)$ are uniquely determined by the initial condition.

Proof. Without loss of generality, we assume s = 0 and $\hat{u}_0 = 0$. Let $n \in \mathbb{N}$. Then, since for all t_1 and t_2 , the operator $e^{t_1 \mathbf{W}(t_2)}$ acts diagonally on the Kozyrev basis, we have:

$$e^{t_0/n\mathbb{L}(t_0)} \cdot e^{t_0/n\mathbb{L}(t_0-t_0/n)} \dots e^{t_0/n\mathbb{L}(t_0/n)} u_0(x)$$

= $\sum_{\sup p(\Psi_{j,I,r}) \subset K_N} C_{r,I,j}(t_0/n) e^{-\frac{t_0}{n}\sum_{k=1}^n \gamma_{I,r}(k\frac{t_0}{n})} \Psi_{j,I,r}(x),$

Notice that, this is a consequence of the fact that each semigroup act diagonally in a same basis over all time. The result follows by taking the limit when $n \to \infty$ in virtue of 11.

3 A two basin model and characteristic relaxation.

In this section, we will study a simple model that consists of two metabasins each of one consints on sub-basins parametrized *p*-adically. This model can be seen as a time-dependent generalization of the minimalist model of Mauro [minimalist energy landscape], and a further generalization of the Zuñiga model [30], where also a two meta-basin transition is considered with time-independent transitions. First, we develop further consequences on the Trotter-Kato formula in order to describe the dynamic between the two basin model, we then compute explicitly the relaxation process for an initial distribution on a region B_{r_0} , inside the first meta-basin, corresponding, in the case where protein folding data is used, to the unfolded basin, and in the case of glass relaxation parameters with the higher energy meta-basin.

Each of the basins contains, as has already been discussed, an infinitesimal infinity of states (which is an approximation of a continuous-time Markov chain. with a large number of discrete states). The transition functions between the states within each basin are governed by two radial functions, called w_U and w_N . The basins will be denoted by B_U and B_F , which are two p-adic balls that we will assume have a radius equal to 1. The transitions between B_U and B_F will be governed by the time dependent coefficients $W_{U\to F}(t)$ and $W_{U\to F}(t)$, respectively. Let $B_{r_0} \subset B_U$ be a small ball inside the unfolded basin. We aim to describe the characteristic relaxation of this particular region. where, a relaxation process will be understood as the evolution of population (or occupation probability) in the domain of the initial distribution; in this case B_{r_0} .

For this, define the initial condition as $u_0(x) = \frac{1}{p^{-r_0}} \mathbf{1}_{B_{r_0}}(x)$. Then, if u(x,t) is the solution of the attached master equation, we will compute $S(t) = \langle p^{-r_0} u_0(x), u(x,t) \rangle$. The initial condition $u_0(x)$ has an expansion on the corresponding eigenbasis of the form

$$u_0(x) = \hat{u}_1(x) + \sum_{Supp \ \psi_{r,j,n} \not \subset B_U} C_{r,j,n} \psi_{r,j,n}(x),$$

where $\hat{u}_1(x) = 1_{B_U}(x)$, and the sum of the right is finite. Note the projection \hat{u}_1 follows the master equation attached to the rate matrix $W(t) = [W_{I \to J}(t)]$. The solution of the initial value problem 8 has the form

$$u(x,t) = \hat{u}_1(x,t) + \hat{u}_2(x,t) + \sum_{Supp \ \psi_{r,j,n} \notin B_U} C_{r,j,n}(s) e^{-\int_s^t \gamma_{r,U}(\tau) d\tau} \Psi_{r,j,n}(x)$$

where $\hat{u}_1(x,t) = p_1(t)\mathbf{1}_{B_U}(x)$ and $\hat{u}_2(x,t) = p_2(t)\mathbf{1}_{B_F}(x)$. Since $\int_{B_U \cup B_F} u(x,t) = 1$ for all times, we have that

$$p_1 + p_2 = 1. \tag{12}$$

The evolution of \hat{u}_1 follows the master equation attached to W(t):

$$\frac{dp_1(t)}{dt} = W_{U \to F}(t) \, p_2(t) - W_{F \to U}(t) \, p_1(t)$$

By the conservation condition 12, we derive the equation

$$\frac{dp_1(t)}{dt} + \lambda(t) \, p_1(t) = W_{U \to F}(t)$$

where $\lambda(t) = W_{U \to F}(t) + W_{F \to U}(t)$. This equation can be solved in terms of its integrating factor $\mu(t) = \exp\left(\int_0^t \lambda(\tau) d\tau\right)$, and its given by

$$p_1(t) = \frac{1}{\mu(t)} \left(1 + \int_0^t \mu(s) W_{U \to F}(s) \, ds \right). \tag{13}$$

Its worth to mention this gives the solution for the time-dependent version of the classical two-state reaction model. The time-independent case is well known and highly used in transition models [reference to this] and can be solved directly; see for example, [Cite protein folding book]. On the other hand, the eigenvalues attached to the wavelets $\psi_{r,j,n}(x)$ supported in the basin B_U are given by

$$-\gamma_{r,U}(t) = -(1-p^{-1})\sum_{j=0}^{-r} p^{-j}w_U(p^{-j},t) - p^{r-1}w_U(p^r,t) - W_{U\to F}(t),$$

The solution is

$$u(x,t) = p_1(t) \mathbf{1}_{B_U}(x) + p_2(t) \mathbf{1}_{B_F}(x) + \sum_{Supp \ \psi_{r,j,n} \not \subset B_U} C_{r,j,n} e^{-\int_0^t \gamma_{r,U}(\tau) d\tau} \psi_{r,j,n}(x).$$

Therefore, the characteristic relaxation is given by

$$S(t) = p^{-r_0} p_1(t) + p^{-r_0} \sum_{Supp \ \psi_{r,j,n} \not \subset B_U} |C_{r,j,n}|^2 e^{-\int_0^t \gamma_{r,U}(\tau) d\tau}$$
(14)

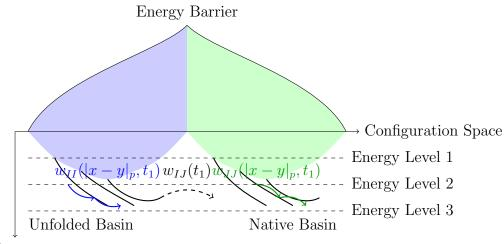
Now, the objective is to analyze the long-term behavior of our system in two possible scenarios. The first involves having constant energy barriers with variable temperature. The second involves having an approximately constant temperature with time-dependent energy barriers. For the sake of definiteness, we will use the standard Arrhenius relation, so the radial functions are defined by the relation:

$$w_I(|x|_p, t) = W_I \exp\left(-\frac{U(|x|_p, t)}{k_B T(t)}\right),$$

where $I \in \{U, F\}$, $U(|x|_p)$ is the height of the activation barrier for the transition from state y to state x, k_B is the Boltzmann constant, and T is the temperature. Similarly, the transitions between the basins B_U and B_F are determined by the relation

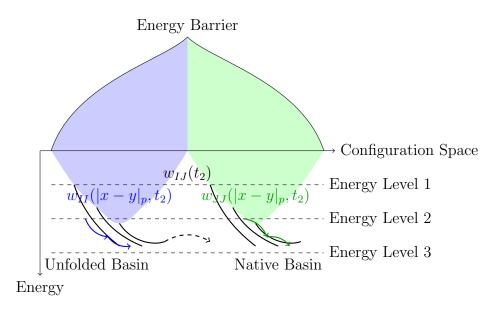
$$W_{I \to J}(t) = W_{I,J} \exp\left(-\frac{\Delta_{I \to J}U(t)}{k_B T(t)}\right).$$

The energy barriers inside each basin are parameterized by the p-adic radial function as shown in the next figure.



Energy

The heights of the energy barriers may depend on time, as, for example, inside a cell during its life cycle due to interactions with its environment [28], where the barriers between the unfolded state and the folded state increase in time during the transition of the interphese to mitosis. The increase of the energy barriers is illustrated in the next figure.



3.1 Time-dependent energy barriers and temperature

Our next goal is to describe the behavior of the probability 13 and 14 in two scenarios. First we assume a constant energy landscape while the temperature decreases simulating a cooling using the parameters used in a glass relaxation model proposed in [23]. We propose this example since it is well known that the master equation attached to glass relaxation usually depends on a temperature path T(t). On the other hand, motivated by the studies on protein folding and its dependence on temperature, we use the temperature dependent transitions given in [17], to model a protein folding dynamic assuming a linear increase in temperature.

3.2 Anomalous relaxation caused by fast cooling

Assume the energy barriers between the two basins B_U and B_F are time independent: $\Delta_{I\to J}U(t) = \Delta_{I\to J}U$. We now make some general observations of 13 based on the theory developed in this manuscript. We can rewrite $p_1(t)$ as

$$p_1(t) = \frac{1}{\mu(t)} + \int_0^t exp\left(-\int_s^t \lambda(\tau)d\tau\right) W_{U\to F}(s)ds,$$

by performing the change of variables u = t - s we obtain

$$p_1(t) = \frac{1}{\mu(t)} + \int_0^t exp\left(-\int_{t-u}^t \lambda(\tau)d\tau\right) W_{U\to F}(t-u)du.$$

For u sufficiently small (and therefore small t), we can take the first order Taylor expansion approximation of $-\int_{t-u}^{t} \lambda(\tau) d\tau$ and $W_{U\to F}(t-u)$ as functions of u. We obtain the following expression

$$p_{1}(t) = \frac{1}{\mu(t)} + \frac{W_{U \to F}(t)}{W_{U \to F}(t) + W_{F \to U}(t)} (1 - e^{-\lambda(t)t}) - \frac{W'_{U \to F}(t)}{(W_{U \to F}(t) + W_{U \to F}(t))^{2}} (1 - e^{-\lambda(t)t}) (1 + \lambda(t)t))$$

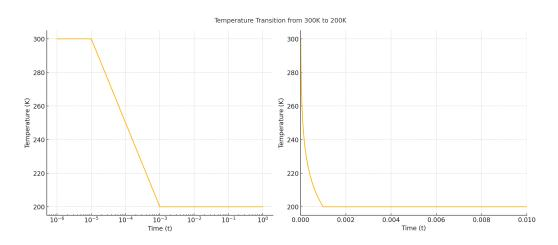


Figure 1: Temperature path for temperature drop from 300K to 200K

In particular we can make the assumption $W'_{U\to F}(t) \simeq 0$, since in this interval the function behaves almost constant, that is $W_{u\to F}(t) \simeq W_{U\to F}(t_0)$. We now use Trotter-Katto Theorem to give a further approximation to $p_1(t)$. Define a time interval of analysis $[0, t_0]$. And define the partition of this interval upto a resolution, that is chose $0 = a_0 < a_1 < \ldots < a_n = t_0$. Next evolve the system from t = 0 to $t = a_1$ according to

$$p_1(t) = \frac{1}{\mu(t_0)} + \frac{W_{U \to F}(t_0)}{W_{U \to F}(t_0) + W_{F \to U}(t_0)} (1 - e^{-\lambda(t_0)t})$$

which is a good approximation for a small intervals $t_0 \in [a_0, a_1]$. Now using the property 2 of Definition 3, and the Trotter-Kato formula 11, we can evolve the system until $t = a_1$, and then change the initial distribution of the system to be equal to $p_1(a_1)$, and evolve the system on $t \in [a_1, a_2]$ according to

$$p_1(t) = \frac{p_1(a_1)}{\mu(t)} + \frac{W_{U \to F}(t_1)}{W_{U \to F}(t_1) + W_{F \to U}(t_1)} (1 - e^{-\lambda(t_1)t})$$

for $t_1 \in [a_1, a_2]$. We then evolve the system until $t = a_2$, and repeat. This lead to a recursive expression which is good enough when $W'_{U\to F}(t) \simeq 0$ in sufficiently small intervals $[a_i, a_{i+1}]$. For the next figure, we set $W_{U\to J} =$ $W_{J\to U} = 10^{12}Hz$, $\Delta U_{U\to F} = 0.5 \ eV$, $\Delta U_{F\to U} = 0.8 \ eV$. T(t) change in different ranges, from an initial T(t) = 300K to different sub-temperatures, ranging from 290K to 200K in a short period of 10^{-5} to 10^{-3} seconds as shown in Figure 1.

Trotter-Kato approximation give us another important observation. If $\lim T(t) = T_0$, then is clear p_1 achieves a stationary distribution, this is a consequence of 11, since for sufficiently large t, the semigroup operator $\mathbf{W}(t)$ behaves approximately constant, making the factors of the form $e^{t/n\mathbf{W}(kt/n)}$ accumulate for $k > k_0$. And therefore, the system behaves as $e^{t(n-k_0)/n\mathbf{W}(k_0t/n)}$. This can be seen in the behavior of $p_1(t)$ in Figure 2. Where the relaxation is "delayed" in the same time scales as the temperature change. We see how a more drastic cooling lead to a more extended delay, but as mentioned before, the system achieve a stationary distribution since the temperature after a $t = 10^{-3}$ remains constant.

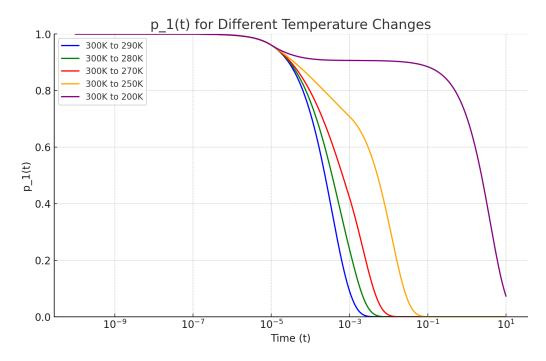


Figure 2: Anomalous relaxation caused by fast cooling.

In order to analyze the behavior of S(t) (the characteristic relaxation of the intra-basin B_{r_0} , or the survival probability) we now take $W_I = 10^{12} Hz$, and we take $r_0 = -1$, p = 3, U(1) = 0.4 eV and U(1/3) = 0.38 eV. Note

that this information is sufficient to calculate S(t) since only the wavelets with parameter $r_0 = -1$ survive in the expansion of the function 1_{B_0} with respect to the eigenbasis. Therefore, it is only necessary to explicitly express the radial function $w_U(|\cdot|_p, t)$ up to the corresponding levels $|\cdot|_p = 1, 1/p$, i.e., only specify the energy barriers up to this levels.

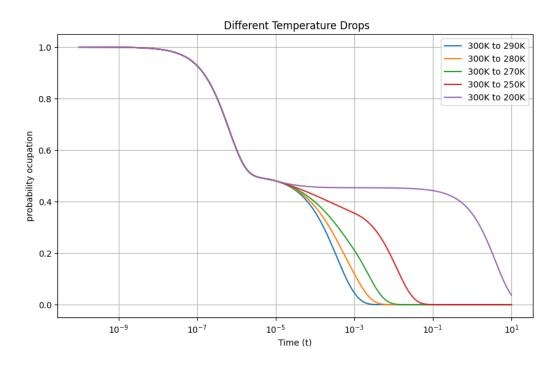


Figure 3: Occupation probability of intra-basin B_{r_0} by fast cooling.

By using the *p*-adic parametrization we are able to describe the behavior of S(t) intra-basin B_{r_0} without the need to compute an extra approximation, since as shown in Theorem 3, the solution for the non-autonomous problem can be computed directly by the expansion of the initial condition in the eigenbasis. As shown in Figure 3, once again, we see a slowing effect on the dynamics as the temperature decreases, as expected; the relaxation slows down during the cooling period, creating tails of different lengths depending on how drastic the cooling was.

3.3 A protein protein folding example with dynamic transition rates.

In order to implement our model to a protein folding scenario, we use the following expressions for temperature dependence for folding and unfolded transition rates implemented in [17] in order to study the temperature dependence on protein folding in living cells.

$$\ln\left(\frac{k_0}{k_f(T)}\right) = \frac{1}{RT} \left(\Delta H_f - T\Delta S_f + \Delta C_p^f \left(T - T_m + T\ln\left(\frac{T_m}{T}\right)\right)\right)$$
$$\ln\left(\frac{k_0}{k_u(T)}\right) = \frac{1}{RT} \left(\Delta H_u - T\Delta S_u + \Delta C_p^u \left(T - T_m + T\ln\left(\frac{T_m}{T}\right)\right)\right)$$

Where the rate prefactor k_0 is a function of the solvent viscosity and its given by:

$$k_0 = (10 \,\mu s)^{-1} \left(\frac{\eta (22^\circ C)}{\eta (T)} \right)$$

Where

$$\eta(T) = 0.226 + 1.0723e^{\frac{-(T-10^{\circ}C)}{33}}.$$

The data used in the our model is given also in [17] for invitro folding and its given in the following table.

| Parameter | Symbol | Value | Units |
|----------------------|----------------|---------------------|-------------------------------|
| Gas constant | R | 8.314 | $\mathrm{Jmol^{-1}K^{-1}}$ |
| Melting temperature | T_m | 312.9 | Κ |
| Folding: | | | |
| Enthalpy change | ΔH_f | $-333 	imes 10^3$ | $ m Jmol^{-1}$ |
| Entropy change | ΔS_f | -1.18×10^3 | $\mathrm{Jmol^{-1}K^{-1}}$ |
| Heat capacity change | ΔC_p^f | $-48 	imes 10^3$ | $\mathrm{Jmol^{-1}K^{-1}}$ |
| Unfolding: | 1 | | |
| Enthalpy change | ΔH_u | 337×10^3 | $\mathrm{J}\mathrm{mol}^{-1}$ |
| Entropy change | ΔS_u | $0.96 	imes 10^3$ | $\mathrm{Jmol^{-1}K^{-1}}$ |
| Heat capacity change | ΔC_p^u | -38×10^3 | $\mathrm{Jmol^{-1}K^{-1}}$ |

Table 1: Thermodynamic parameters used in the study

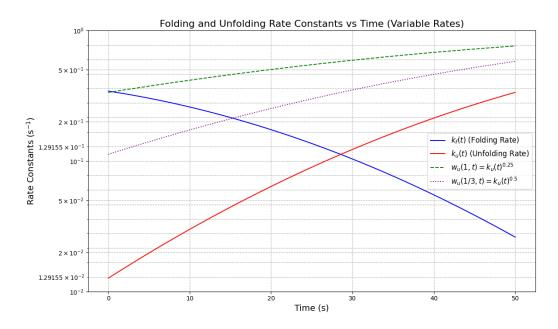


Figure 4: Rate constants k_f and k_u as a function of time. Additionally the first two values of the radial function $w_u(|\cdot|_p, t)$ are presented.

For the interbasin B_{r_0} we use the parameters $r_0 = -1$, p = 3, $w_u(1,t) = k_u^{0.25}$ and $w_u(1/3,t) = k_u^{0.5}$, and we let the temperature increase linearly from 35.85 ° C to 43 ° C in 50 seconds. The selection of these parameters for the radial function is based on the following "toy-model" assumption: throughout the entire process, the first two energy barrier heights within B_U are exactly one-half and one-quarter, respectively, of the energy barrier associated with k_u .

The corresponding functions are shown in Figure 4. We see an intersection point at the time where the temperature reaches the melting temperature. On the other hand, the values of the radial function (corresponding to the transition rates within the basin U) are most of times greater than k_f and k_u , indicating that the unfolded substates interconvert rapidly compared to the folding and unfolding rates.

To have a point of comparison, we show in the following figure the relaxations corresponding to the case when the transition rates are constant; the values of these transition rates are given by the values $k_f(t)$ at different times t.

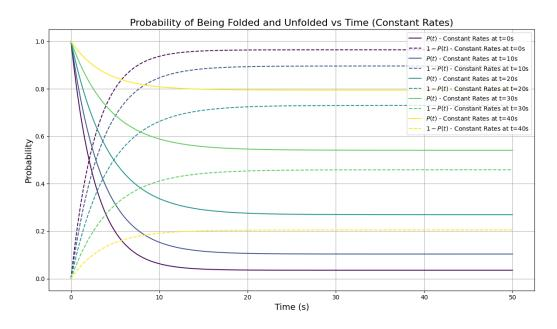


Figure 5: Probabilities in the time-independent case.

Its clear that in this case, the probabilities follow the usual behavior of the classical two-state transition model (see [24]). The time-dependent transition rate case is displayed below.

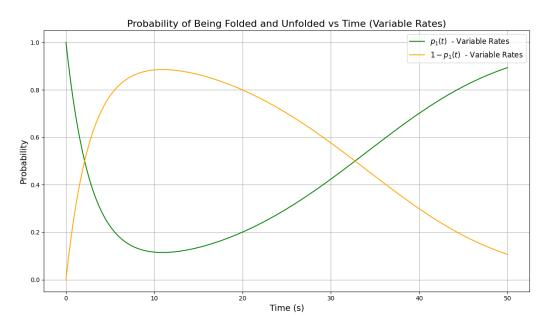


Figure 6: As before, p_1 represent the probability of being in the unfolded state, while $1 - p_1(t)$ is the probability of being in the folded state.

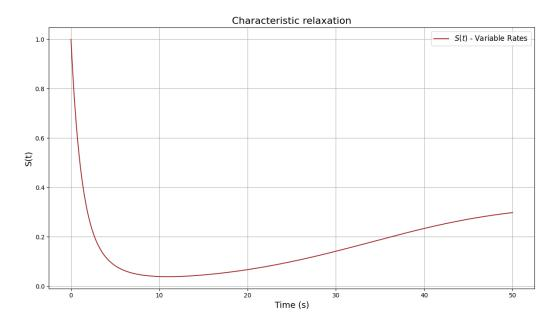


Figure 7: Characteristic relaxation of the intrabasin B_{r_0}

We now explain the results shown in Figure 6 and Figure 7. Initially, the system behaves very similarly to the constant case shown in Figure 5. However, as the temperature increases and approaches the melting temperature. the dynamics change dramatically. In particular, it is interesting to note that seconds before reaching this temperature, the system begins a whiplash effect, where the tendency toward folding reverses, reaching an intersection, as expected, very close to the melting temperature. On the other hand, the unfolded state we analyzed corresponding to the intrabasin B_{r_0} follows this trend; however, the effect is not completely reversible. As can be observed, the probability S(t) approaches an equilibrium state because the system can occupy any other unfolded state within basin U. This can be appreciated by noting that at t = 50, S(t) is approximately $\frac{1}{3}$. It is worthwhile to mention that the *p*-adic setting developed in this work allows us to describe an infinite number of relaxation corresponding to smaller balls of the form B_r . The hierarchical organization allows us to give an analytic solution of S(t)for any state inside the basin U under the hypothesis, the ultrametricity of such basin prevails during the dynamic.

Conclusions

Our approach demonstrates that p-adic parametrization and ultrametric analysis are powerful tools for modeling complex systems with dynamic transition rates. By studying complex systems with analytical solutions, we can gain deeper insights into the relaxation processes of physical and biological systems without resorting to computationally intensive simulations. The hierarchical structure inherent in ultrametric spaces allows for an efficient representation of the state space, which is particularly beneficial when dealing with systems that exhibit fractal or self-similar properties.

While our model provides new insights in this direction, it relies on certain assumptions, such as the persistence of ultrametricity throughout the dynamics and the applicability of *p*-adic analysis to physical systems. Real-world systems might exhibit deviations from these assumptions due to perturbations or interactions not accounted in the model. Therefore, it is essential to consider these limitations when interpreting the results.

The successful application of our model to both glass relaxation and protein folding suggests that this framework can be extended to other complex systems where hierarchical organization and time-dependent dynamics are prominent. For instance, it could be applied to study of epidemiological models such as in [19] where the author propose to study the spreading of the COVID-19 by assuming a hierarchic social clustering of population. Adding the role of time-variant dependence on the "social barriers" may lead to new insights.

Acknowledgements

I'm indebted to Wilson Zúñiga-Galindo for sharing valuable insights into *p*adic analysis throughout my formative years. Patrick Bradley, Leon Nietsche, and David Weisbart are warmly thanked for important discussions and advices. This work is supported by the Deutsche Forschungsgemeinschaft under project number 469999674.

References

- V. A. Avetisov, A. H. Bikulov, S. V. Kozyrev, and V. A. Osipov. *p*adic models of ultrametric diffusion constrained by hierarchical energy landscapes. *Journal of Physics A: Mathematical and General*, 35(2):177– 189, 2002.
- [2] V.A. Avetisov, A.H. Bikulov, and S.V. Kozyrev. Application of p-adic analysis to models of spontaneous breaking of replica symmetry. J. Phys. A: Math. Gen., 32:8785–8791, 1999.

- [3] V.A. Avetisov, A.H. Bikulov, S.V. Kozyrev, and V.A. Osipov. *p*-adic models of ultrametric diffusion constrained by hierarchical energy landscapes. J. Phys. A: Math. Gen., 35:177–189, 2002.
- [4] V.A. Avetisov, A.Kh. Bikulov, and A.P. Zubarev. Ultrametric random walk and dynamics of protein molecules. *Proc. Steklov Inst. Math.*, 285:3–25, 2014.
- [5] Gregory R. Bowman, Vijay S. Pande, and Frank Noé, editors. An Introduction to Markov State Models and Their Application to Long Timescale Molecular Simulation, volume 797 of Advances in Experimental Medicine and Biology. Springer New York LLC, 2014.
- [6] P. Bradley and A. Morán Ledezma. A non-autonomous p-adic diffusion equation on time changing graphs. To appear in Reports on Mathematical Physics.
- [7] Patrick Charbonneau, Jorge Kurchan, Giorgio Parisi, Pierfrancesco Urbani, and Francesco Zamponi. Fractal free energy landscapes in structural glasses. *Nature Communications*, 5:3725, 2014.
- [8] R. C. Dennis and E. I. Corwin. Jamming energy landscape is hierarchical and ultrametric. *Phys. Rev. Lett.*, 124:078002, Feb 2020.
- [9] B. Dragovich and A. Dragovich. A *p*-adic model of dna sequence and genetic code. *Comput. J*, 53:432–442, 2010.
- [10] B. Dragovich, A.Yu. Khrennikov, S.V. Kozyrev, and N.Z. Mišić. p-adic mathematics and theoretical biology. *Biosystems*, 199:104288, 2021.
- [11] K.-J. Engel and R. Nagel. One-Parameter Semigroups for Linear Evolution Equations. Graduate Textes in Mathematics 194. Springer, New York, 2000.
- [12] H.O. Fattorini. *The Cauchy Problem*. Encyclopedia of Mathematics and its Applications 18. Addison-Wesley, 1983.
- [13] H. Frauenfelder, S. S. Chan, and W. S. Chan, editors. The Physics of Proteins. Springer-Verlag, 2010.
- [14] H. Frauenfelder, B. H. McMahon, and P. W. Fenimore. Myoglobin: the hydrogen atom of biology and paradigm of complexity. *Proceedings of* the National Academy of Sciences, 100(15):8615–8617, 2003.

- [15] H. Frauenfelder, S. G. Sligar, and P. G. Wolynes. The energy landscape and motions of proteins. *Science*, 254:1598–1603, 1991.
- [16] H. Gelman, M. Platkov, and M. Gruebele. Rapid perturbation of freeenergy landscapes: From in vitro to in vivo. *Chemistry - A European Journal*, 18:6420–6427, 2012.
- [17] Minghao Guo, Yangfan Xu, and Martin Gruebele. Temperature dependence of protein folding kinetics in living cells. Proceedings of the National Academy of Sciences, 109(44):17863–17867, 2012.
- [18] Brooke E. Husic and Vijay S. Pande. Markov state models: From an art to a science. Journal of the American Chemical Society, 140(7):2386– 2396, 2018.
- [19] Andrei Khrennikov. Ultrametric diffusion equation on energy landscape to model disease spread in hierarchic socially clustered population. *Physica A: Statistical Mechanics and its Applications*, 583:126284, 2021.
- [20] A.Yu. Khrennikov and A.N. Kochubei. p-adic analogue of the porous medium equation. J. Fourier Anal. Appl., 24:1401–1424, 2018.
- [21] John C. Mauro. *Materials Kinetics*. Elsevier, 2021.
- [22] John C. Mauro, Roger J. Loucks, and Prabhat K. Gupta. Metabasin approach for computing the master equation dynamics of systems with broken ergodicity. *The Journal of Physical Chemistry A*, 111(32):7957– 7965, 2007.
- [23] John C. Mauro and Morten M. Smedskjaer. Minimalist landscape model of glass relaxation. *Physica A: Statistical Mechanics and its Applications*, 391(12):3446–3459, 2012.
- [24] Bengt Nolting. Protein Folding Kinetics: Biophysical Methods. Springer, 2nd edition, 2005.
- [25] Luca Peliti and Simone Pigolotti. Stochastic Thermodynamics: An Introduction. Princeton University Press, 2021.
- [26] R. Schnaubelt. VI.9 Semigroups for nonautonomous Cauchy problems. In One-Parameter Semigroups for Linear Evolution Equations, Graduate Textes in Mathematics 194. Springer, New York, 2000.

- [27] J.A. van Casteren. Markov Processes, Feller Semigroups and evolution equations. Series on Concrete and Applicable Mathematics – Vol.12. World Scientific, 2011.
- [28] A.J. Wirth, M. Platkov, and M. Gruebele. Temporal variation of a protein folding energy landscape in the cell. J. Am. Chem. Soc., 135:19215– 19221, 2013.
- [29] W. Zúñiga-Galindo. Reaction-diffusion equations on complex networks and Turing patterns, via p-adic analysis. Journal of Mathematical Analysis and Applications, 491(1):124239, 2020.
- [30] W.A. Zúñiga-Galindo. Ultrametric diffusion, rugged energy landscapes and transition networks. *Physica A*, 597:127221, 2022.