Exploring the Performance of Genetic Algorithm and Variable Neighborhood Search for Solving the Single Depot Multiple Set Orienteering Problem: A Comparative Study

Ravi Kant[©]* Sarthak Agarwal[†] Aakash Gupta [‡] Abhishek Mishra[©][§]

November 20, 2024

Abstract

This article discusses the single Depot multiple Set Orienteering Problem (sDmSOP), a recently suggested generalization of the Set Orienteering Problem (SOP). This problem aims to discover a path for each traveler over a subset of vertices, where each vertex is associated with only one cluster, and the total profit made from the clusters visited is maximized while still fitting within the available budget constraints. The profit can be collected only by visiting at least one cluster vertex. According to the SOP, each vertex cluster must have at least one of its visits counted towards the profit for that cluster. Like to the SOP, the sDmSOP restricts the number of clusters visited based on the budget for tour expenses. To address this problem, we employ the Genetic Algorithm (GA) and Variable Neighborhood Search (VNS) meta-heuristic. The optimal solution for small-sized problems is also suggested by solving the Integer Linear Programming (ILP) formulation using the General Algebraic Modeling System (GAMS) 37.1.0 with CPLEX for the sDmSOP. Promising computational results are presented that demonstrate the practicability of the proposed GA, VNS meta-heuristic, and ILP formulation by demonstrating substantial improvements to the solutions generated by VNS than GA while simultaneously needing much less time to compute than CPLEX.

Keywords: Set Orienteering Problem; Mathematical Formulation; Meta-heuristic; Routing Problem.

Introduction

The single Depot multiple Set Orienteering Problem (sDmSOP) proposed by Kant et al. (2023) extends the Set Orienteering Problem (SOP). It aims to identify multiple tours, with precisely one tour designated for each traveler, traversing a subset of clusters. These tours must start and end at the same depot (i.e., depot 1 in case of the sDmSOP) while maximizing the collected profit within a predefined budget B (which may vary depending on the problem, i.e., time or distance budget). Unlike the traditional SOP, which focuses on finding a single path for one traveler, the sDmSOP necessitates discovering multiple closed paths for each traveler. The sDmSOP is a generalization of the SOP in the same way as the multiple Traveling Salesman Problem (mTSP) is a generalization of the Traveling Salesman Problem (TSP).

Just as the SOP finds numerous real-life applications, the sDmSOP also proves invaluable in contexts like mass distribution products. Here, multiple carriers (travelers) opt to serve individual retailers within the supply chain (customer) clusters. Importantly, each supply chain is served only once, by the same carrier or different carriers.

The practical utility of the sDmSOP extends beyond mass distribution scenarios. For example, in the domain of sales and distribution, multiple carriers may serve individual retailers within supply chain clusters. Once again, the critical constraint remains that each supply chain is serviced only once, whether by the same carrier or different carriers. Subsequently, products are internally distributed among all the retailers within the chain.

Based on our understanding, the SOP has been exclusively investigated in the study conducted by Archetti et al. (2018), who also provided a comprehensive set of benchmark test instances containing up to 1084 vertices. In their work,

^{*}Department of Computer Science and Information Systems, Birla Institute of Technology and Science, Pilani, Pilani-333031, Rajasthan, INDIA. Email: p20190020@pilani.bits-pilani.ac.in.

[†]Department of Computer Science and Information Systems, Birla Institute of Technology and Science, Pilani, Pilani-333031, Rajasthan, INDIA. Email: asarthak2002@gmail.com.

[‡]Department of Computer Science and Information Systems, Birla Institute of Technology and Science, Pilani, Pilani-333031, Rajasthan, INDIA. Email: uchanahome80gmail.com.

[§]Department of Computer Science and Information Systems, Birla Institute of Technology and Science, Pilani, Pilani-333031, Rajasthan, INDIA. Email: abhishek.mishra@pilani.bits-pilani.ac.in.

they proposed a mathematical formulation and a MAtheuristic to solve the SOP, called the MA-SOP. This meta-heuristic integrates a Mixed Integer Linear Programming (MILP) approach into a tabu-search framework. The MILP-based move is employed when the tabu-search procedure fails to identify a new non-tabu feasible solution. This entails removing a set of visited clusters from the tour and subsequently inserting a selection of non-visited clusters by solving the MILP reallocation model. After that, Pěnička et al. (2019) introduced an innovative Integer Linear Programming (ILP) formulation for the SOP, requiring fewer decision variables compared to the mathematical formulation proposed by Archetti et al. (2018). This formulation enables optimal solutions to be achieved within shorter computational times, particularly for small benchmark instances with ($n \leq 198$) using CPLEX 12.6.1., here n is the number of nodes in the instance. However, despite its effectiveness, this model still struggles to provide optimal solutions for instances where ($n \geq 200$) within a 9-hour time limit except in a few instances. Consequently, the authors introduced a Variable Neighbourhood Search (VNS) meta-heuristic for the SOP. The VNS uses two local search operators (cluster move and cluster exchange) and two shake operators (path move and path exchange) to find the near-optimal solution of the SOP.

In recent developments, Carrabs (2021) proposed a Biased Random-Key Genetic Algorithm (BRKGA) for the SOP. This algorithm incorporates three local search procedures for offspring improvement alongside the integration of a hash table and a three-dimensional matrix to circumvent redundant computations. Additionally, Golmankhaneh and Keshtkaran (2020) devised an ant colony system meta-heuristic for the SOP, called ACS-SOP. Dontas et al. (2023) introduced a novel Adaptive Memory Meta-Heuristic named AMMH for the SOP. This local search algorithm integrates mathematical programming components to tackle various sub-problems alongside an adaptive memory structure to generate high-quality initial solutions for the SOP. Finally, Lu et al. (2024) proposed a Hybrid Evolutionary Algorithm (HEA) to address the SOP, merging an effective local refinement process with a cluster-centric crossover operator and a randomized mutation procedure. The local refinement alternates between feasible and infeasible local searches to enhance search intensification. Computational findings demonstrate a substantial superiority of this algorithm over the top-performing heuristics for the SOP. Archetti et al. (2024) proposed a new mathematical formulation for the SOP and a branch-and-cut algorithm to provide an exact solution for the problem. The branch-and-cut approach effectively solves instances with up to 200 vertices. The algorithm cannot solve the SOP instances with more than 107 nodes when the value of w is higher (i.e., larger budget).

In summary, further research on practical algorithms for the SOP remains imperative. While current mathematical models can only solve small instances, existing heuristics have struggled to perform well on larger instances consistently. For instance, while BRKGA has shown promise as the fastest heuristic for certain large SOP instances, VNS-SOP offers significantly faster computation at the cost of solution quality. MA-SOP and AMMH are time-consuming due to their combined use of mathematical programming and local search, while ACS-SOP presents even greater computational complexity.

This study presents the Genetic Algorithm (GA) and VNS meta-heuristic for addressing the sDmSOP. The effectiveness of these algorithms is evaluated using instances of the Generalized Traveling Salesman Problem (GTSP) featuring up to 1084 vertices sourced from benchmark examples. The study compares the algorithmic outcomes against optimal solutions, showcasing their performance in more minor instances. The validation of optimal solutions for these smaller instances is carried out through the General Algebraic Modeling System (GAMS) and CPLEX.

The rest of the paper is structured as follows: Section 2 presents a comprehensive problem description and mathematical formulation of the sDmSOP. Following this, Sections 3 and 4 investigate an in-depth exploration of the GA and VNS. Moving forward to Section 5, computational tests are conducted, and comparisons with the results obtained from GAMS, GA, and VNS are carefully examined. Section 6 includes the conclusions drawn from the study.

2 Problem Description and Formulation

The sDmSOP is a generalization of the SOP. Hence, the SOP must be formally defined first. The SOP can be formalized on a directed complete graph G(V, E), where $V = \{1, ..., n\}$ is the set of vertices and $E = \{(i, j) | (i, j) \in V^2\}$ is the set of edges. The edge (i, j) is defined as an edge from the vertex *i* to the vertex *j*; moreover, a cost $c_{ij} \ge 0$, is associated with the edge (i, j). The vertices are partitioned into disjoint sets $S = \{s_1, ..., s_p\}$ such that their union contains all the vertices of the graph. The objective of the problem is to gain maximum profit by visiting the possible number of sets within a distance constraint *B* with the predefined starting and ending depot. The profit from a set can be collected if only one vertex of a set is visited by a traveler.

The sDmSOP can be formalized on a weighted directed complete graph G(V, E) with weights $\{c_{ij} \mid (i, j) \in E\}$ as defined above. The vertices are partitioned into disjoint sets $S = \{s_1, \dots, s_p\}$ such that their union contains all vertices of the graph. The objective of the problem is to gain maximum profit by visiting the possible number of sets within a distance constraint (B) using $t \in \{1, \dots, m\}$ travelers associated with a predefined starting and ending depot. The profit from a set can be collected if precisely one node of a set is visited by a traveler.

Here, Figure 1 illustrates the example of the solution of the sDmSOP instance using two travelers. The set s_1 represents the depot, and from there two travelers start and end their journey. The traveler t_1 visits set s_3 and s_2 , The traveler t_2 visits s_4 , s_5 and s_6 respectively.

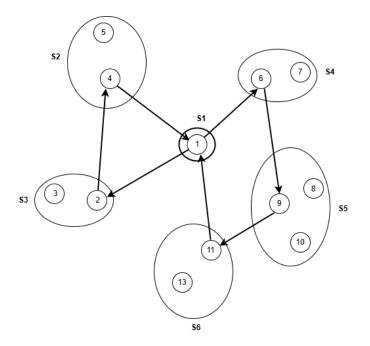


Figure 1: An example of the sDmSOP.

2.1 Mathematical Formulation for the sDmSOP

To represent an ILP formulation for the sDmSOP, we use some notations, which are given as follows:

- $t \in \{1, \ldots, m\}$ (the different salesman).
- $i, j \in \{1, \ldots, n\}$ (the list of vertices).
- The depot is at vertex 1.
- c_{ij} represents the edge weight of the edge (i, j).
- P_q represents the profit associated with a set s_q .
- *B* represents the budget.

An ILP formulation is constructed using the decision variables:

- $x_{tij} = 1$ if the traveler t uses the edge $(i, j) \in E$ and 0 otherwise.
- $y_{ti} = 1$ if the vertex *i* is visited by the traveler *t* and 0 otherwise.
- $z_{tq} = 1$ if any vertex in the set s_q is visited by the traveler t and 0 otherwise.
- u_{ij} is the flow variable for the Sub-tour Elimination Constraints (SECs).

The proposed mathematical formulation of the sDmSOP is as follows:

maximize
$$\sum_{t} \sum_{q} P_{q} z_{tq},$$
 (1)

subject to:

$$x_{tij}, y_{ti}, z_{tq} \in \{0, 1\}, \quad \forall t, \forall i, \forall j, \forall q,$$

$$(2)$$

$$\sum_{i} \sum_{j} x_{tij} c_{ij} \le B, \quad \forall t, \tag{3}$$

$$\sum_{t} \sum_{j} x_{t1j} = m = \sum_{t} \sum_{j} x_{tj1},$$
(4)

$$\sum_{i \in V - \{j\}} x_{tij} = y_{tj}, \quad \forall t, \forall j,$$
(5)

$$\sum_{i \in V - \{j\}} x_{tji} = y_{tj}, \quad \forall t, \forall j,$$
(6)

$$\sum_{i \in s_q} y_{ti} = z_{tq}, \quad \forall t, \forall q, \tag{7}$$

$$\sum_{t} z_{tq} \le 1, \quad \forall q, \tag{8}$$

$$0 \le u_{ij} \le (n-m) \sum_{t=1}^{m} x_{tij}, \quad \forall i, \forall j,$$
(9)

$$\sum_{j \in V} u_{ij} - \sum_{j \in V - \{1\}} u_{ji} = \sum_{t=1}^{m} y_{ti}, \quad \forall i, i \neq j, i \in V - \{1\}.$$
(10)

The objective function (1) maximizes collected profits from the sets visited, constraints (2) define the domain of the variables x_{tij}, y_{ti} , and z_{tq} . Constraint (3) ensures that each traveler's budget B is not exceeded. Constraint (4) ensures that exactly m travelers start and end at depot 1. Constraints (5) and (6) imply that the in-degree is equal to the out-degree of a vertex except for the depot. Constraint (7) ensures that a set s_q is visited by a traveler t if any vertex in the set is visited and at most one vertex can be visited per set. Constraint (8) implies that no set can be visited by more than one traveler while constraints (9) and (10), are used to remove the sub-tours in the path. The SECs are based on the TSP model proposed by Gavish and Graves (1978) and assessed for the Asymmetric Traveling Salesman Problem (ATSP) by Öncan et al. (2009).

In the above ILP formulation, equations (1)-(10) attempt to find out the optimal path with maximization of the profit using permutation of the sets and the vertices which are to be visited in the specific set.

The following two sections discuss implementing the GA and VNS to solve the sDmSOP.

3 Genetic Algorithm for the sDmSOP

Genetic Algorithm (GA) is a meta-heuristic optimization technique inspired by the principles of natural selection and genetics first proposed by Holland (1975). It is being used to solve many complex problems in engineering and computer science. Recently, the GA and modified version of GA have been used to solve the TSP and related variants by George and Amudha (2020), Prayudani et al. (2020), Ilin et al. (2023), Zheng et al. (2023), and Carrabs (2021).

The algorithm initiates with an initial population comprising candidate solutions, depicted as chromosomes. These chromosomes then undergo a sequence of genetic operators, including selection, crossover, and mutation, to generate a subsequent population consisting of offspring chromosomes. This process mimics natural evolution, where the fittest individuals are more likely to survive and reproduce, passing favorable traits to the next generation. The fitness of each chromosome is evaluated using an objective function, and the best-fit individuals are selected to form the next generation. The algorithm continues to iterate through the generations until a stopping criterion of reaching a maximum number of generations or achieving a satisfactory fitness level is met.

In the following section, operations used in the GA are explained thoroughly, while Algorithm 1 represents the general scheme depicted by the GA. It starts with initializing the population size P (i.e., 200). Then, it evaluates the population's fitness (i.e., profit). The loop runs until the stopping condition is met, and our algorithm stops if it cannot find a better solution in 50 iterations.

Algorithm 1: Genetic Algorithm

Result: Returns the Valid Path $P \leftarrow InitializePopulation ()$ EvaluateFitness (P)while termination_condition is false do $\eta \leftarrow Selection (P)$ $\eta \leftarrow Crossover (\eta)$ $\eta \leftarrow Mutation (\eta)$ $EvaluateFitness (\eta)$ $P \leftarrow ReplacePopulation (P, \eta)$ end

3.1 Chromosome Representation

- Each chromosome has the same length.
- Each chromosome stores the information about clusters traversed by each salesman, where the number of salesmen is specified during input.
- A chromosome also stores information about whether a cluster should be part of the final output. This means that every cluster is not selected in the problem, and the final answer can consist of a subset of clusters instead of all.

Fig. 2 illustrates the representation of a chromosome in the example explained below. A chromosome consists of two arrays: Arrangement and Membership. Both arrays have the same size of (cluster count + salesman count -1). The Arrangement Array (AA) initially stores the indices of the clusters in random order. The elements in an AA are of two categories: A cluster number and a separator. The cluster number represents the cluster we target, and the separator indicates that a new salesman is entering the picture. The number is treated as a separator if its value exceeds the cluster count. The cluster 1 is ignored as it is the starting and ending cluster for all the travelers.

For more clarity, let us take an example based on Fig. 1, where the cluster count is 6, and the number of salesmen used is 2. Here, the array length for the chromosome representation will be 7 (i.e. 6 + 2 - 1). Consider a random AA: [1,3,2,7,4,5,6]. The number used as separator is 7, as it exceeds the cluster count. Hence, the salesmen will be assigned cities [[1,3,2], [4,5,6]]. Being a depot, the cluster 1 is ignored; this means the array becomes [[3,2], [4,5,6]] where the salesman 1 is given the cluster 3 and 2, and the salesman 2 is given the clusters 4 and 5, and 6 respectively.

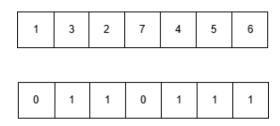


Figure 2: Arrangement and Membership array in Chromosome.

The Membership Array (MA) keeps track of which cluster to include in fitness calculation. It is a boolean array. Parameter one_rate specifies the probability of a given cluster being part of the final fitness calculation during initialization. Membership of separators and city one is ignored.

The combination of the membership array [0, 1, 1, 0, 1, 1, 1] and the arrangement array [1, 3, 2, 7, 4, 5, 6] results in the cluster sequence $[1 \rightarrow 3 \rightarrow 2 \rightarrow 1, 1 \rightarrow 4 \rightarrow 5 \rightarrow 6 \rightarrow 1]$.

3.2 The *Selection* Operation

In a genetic algorithm, the *Selection* operation is responsible for choosing individuals from the previous generation to ensure the population's quality.

The probability of being chosen is directly proportional to the chromosome's fitness value, which means that chromosomes with a better fitness score have a higher chance of being selected. Here, selection is based only on the chromosomes' fitness value (total profit). By selecting the fittest individuals, the genetic algorithm can gradually improve the population's quality and, over time, converge towards a globally optimum solution.

3.3 Fitness Calculation for a Chromosome

- The cluster sequence for each salesman is extracted from a given chromosome.
- Utilizing dynamic programming, the optimal cities to be visited for each cluster sequence are calculated. This process determines the path from the initial cluster (1) to the final cluster (1) with the minimum distance. Notably, this information is recalculated each time the function encounters a new cluster sequence and is not permanently stored.
- Fitness is defined as the sum of profits from each cluster sequence.
- If the salesman count does not match the specified count or the cost constraint is unspecified for any chromosome, the fitness is returned as 0.

3.4 The *Crossover* Operation

The *Crossover* operation is a crucial genetic algorithmic procedure used to generate a new offspring chromosome from two parent chromosomes, c_1 and c_2 , by exchanging genes between selecting a random region within the chromosomes and exchanging genes within the particular region creates a new offspring chromosome. Fig. 3 represents how the new offspring is generated by the GA using crossover. It first selects a random region within the chromosomes and identifies the genes within the region of the first chromosome c_1 . The *Crossover* operation is performed by copying the genes in c_2 not in the crossover region of c_1 to the beginning of a new chromosome c. The crossover region of c_1 is then copied to c, and the remaining genes of c_2 that were not already in c are copied to the end of c. The resulting offspring chromosome has the same length as the parent chromosomes and contains unique genes. The *Crossover* operation thus effectively generates new offspring for the genetic algorithm.

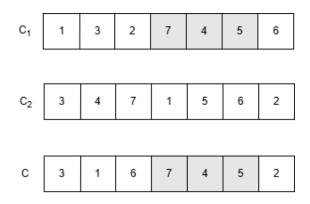


Figure 3: Crossover.

3.5 The *Mutation* Operation

In this operation, the function takes a mutation rate as input, a 5% probability value that determines the likelihood of a gene in the chromosome undergoing mutation. The function first iterates over each gene in the arrangement vector of the chromosome and randomly swaps it with another gene with a probability determined by the mutation rate. This step shuffles the order of the genes in the chromosome to generate new permutations. The *frand* function returns a random float value between 0 and 1, which is compared to the mutation rate to determine if the gene is selected for mutation. The function then iterates over each element in the membership vector of the chromosome and flips its Boolean value with a probability determined by the mutation rate. This step toggles the membership value of the corresponding gene to its opposite value. The *frand* function is used again to determine if the element is selected for mutation.

In summary, the *Mutation* operation randomly mutates the genetic material of a chromosome by shuffling the order of its genes and flipping the membership value of some of its elements. This introduces randomness and diversity in the population and helps the genetic algorithm avoid being stuck in local optima.

3.6 Procedure to Find the Cities with the Minimum Distance in the Given Sequence of Clusters

Employing 2D dynamic programming, consider the cluster sequence: $1 \rightarrow 3 \rightarrow 2 \rightarrow 1$ based on Fig. 1. In this sequence, cluster 3 includes cities 2 and 3, while cluster 2 comprises cities 4, and 5.

- Visualize this as a neural network with four layers. Layer 1 has the city 1. Layer 2 has the cities 2 and 3. Layer 3 has the cities 4, and 5. Layer 4 has the city 1. Each layer is fully connected to the next layer.
- dp[i, j] stores the minimum distance to reach the city present at the index j of the layer i. In the above example, dp[1, j] is an array of size 1, dp[2, j] is an array of size 2, dp[3, j] is an array of size 2, and dp[4, j] is an array of size 1. dp[i, j] stores the minimum costs to reach each city in layer i, and each element in this array is derived by considering all possible paths from the previous layer.
- dp[3,1] means the minimum distance to reach the city 4 (dp[3,] corresponds to the cities 4 and 5, at index 1, we have the city 4, and at index 2, the city 5), that is present in cluster indexed at 3 (which is the cluster 2) from the first layer, which consists of the only city 1.

We then apply the following formula to calculate dp[i, j]:

- dp[1,1] = 0,
- $dp[i,j] = \min_k \left(dp[i-1,k] + \operatorname{dis}(\operatorname{city}_{i-1}[k],\operatorname{city}_i[j]) \right).$

```
where:
```

- dp[i-1,k] is the minimum cost to reach the city at index k in layer i-1,
- dis(city_{i-1}[k], city_i[j]) is the distance or cost to travel from the city at index k in layer i 1 to the city at index j in layer i.

This equation ensures that dp[i, j] holds the minimum cost required to reach the city at index j in the *i*th layer from any city in the (i - 1)th layer.

4 Variable Neighborhood Search for the sDmSOP

Variable Neighborhood Search (VNS) is a robust metaheuristic extensively utilized for tackling combinatorial optimization problems, notably the Set Orienteering Problem (SOP). Introduced by Mladenović and Hansen (1997), VNS iteratively refines solutions through diverse neighborhood operators, thereby enhancing the exploration of solution spaces. The approach initiates with a greedy solution and aims to minimize the distance per additional profit from visiting new clusters. Subsequently, the VNS algorithm systematically applies predefined neighborhood operators to iteratively improve the current best solution and obtain the best approximation for the problem.

The application of VNS to the Orienteering Problem (OP) was further developed by Sevkli and Sevilgen (2006), who introduced the first algorithm solely based on VNS to solve the OP. Their work demonstrated the effectiveness of VNS in finding high-quality solutions to the OP, showcasing its potential to escape local minima and explore the solution space more thoroughly. Subsequent research, such as that by Pěnička et al. (2017a), Pěnička et al. (2017b), and Pěnička et al. (2019) has further explored the use of VNS and similar neighborhood operators for initial solutions in other variants of the OP, including the Dubins Orienteering Problem (DOP) and the Orienteering Problem with Neighborhoods (OPN).

VNS employs a dual strategy of *local_search* and *shake* to refine an initial solution systematically. The iterative process aims to optimize path profits within a local neighborhood, pushing towards a superior local maximum with minimal cost. It is the essence of the *local_search* procedure. Conversely, the *shake* operation introduces controlled randomness by adding or substituting clusters, broadening the exploration to escape potential premature local maxima.

In practice, VNS continually alternates between these procedures, generating and refining solutions immediately to improve performance. During each iteration, if a new solution is valid and surpasses the current one in profit while adhering to the constraints, the algorithm updates and signals an improvement. This careful balance of local refinement and randomized exploration distinguishes VNS, ensuring a dynamic search that efficiently navigates solution space.

Algorithm 2: Variable Neighborhood Search

```
Result: u - Returns the Optimal Solutionu \leftarrow constructInitialSolution()while true dol \leftarrow 1while l \leq l_{max} dou' \leftarrow shake(u, l)u'' \leftarrow local_search(u', l)if isValid(u'') and P(u'') > P(u) then| u \leftarrow u''l \leftarrow 1else| l \leftarrow l + 1endend
```

4.1 The constructInitialSolution Function

Generating a computationally light and viable initial solution is a crucial first step for the problem, and it is more challenging due to the multiple travelers associated with the single depot.

So, we used a construction procedure of the initial solution using a greedy approach that minimizes the additional length of the path per additional profit using the following formula: We iterate over all the sets, and for each set, we find a position for it in the sequence for each salesman. Essentially, we iterate over all the positions and choose the position pos such that:

$$pos = \arg\min_{j} \frac{L(adj_{ij}) - L(adj)}{p_i}$$

where p_i is the profit from the newly added set, without violating the maximum cost (B) condition, $L(adj_{ij})$ is the cost of the configuration after adding set *i* at position *j* (from the start) and L(adj) is the cost associated to the old arrangement. Then, a Hungarian Assignment Algorithm is used to improve the minimal-cost assignment for each traveler.

This method provided a straightforward mechanism to check the validity of the case, relying on two conditions:

- 1. The total number of travelers m should be, at most, the number of sets p.
- 2. The distance bound for each traveler should be less than the assigned budget of B.

This solution is then optimized to construct a valid solution using VNS.

It iterates over each unvisited cluster and explores potential positions in the paths to insert the unvisited cluster. At each iteration, it evaluates the validity and optimizes the solution if a better position is found. Sections 4.2 and 4.3 explain the essential optimizers used to solve the sDmSOP.

4.2 The *shake* Operation

The *shake* operation employs two procedures: *Path Move* and *Path Exchange* to introduce randomized changes to the solution vector for efficient exploration of new neighborhoods. The process dynamically modifies the solution vector to adjust the traversal order of clusters and potentially introduce new, unvisited clusters. Strict adherence to hard constraints is maintained, retaining only new values that satisfy all the constraints.

Path Move

The *Path Move* procedure introduces randomness by selecting a path, represented as a subarray and an index. The path chosen is then relocated to the new index, and the cost is evaluated. It is crucial to note that the same salesman must take the entire path.

1. Selection of Neighborhoods and Positions

- Random non-empty neighborhoods, r_{Swap} and r_{Range} , are selected from the existing solution.
- r_{Swap} represents the traveler to which the new path will be moved, and r_{Range} represents the traveler from which the path to be moved.
- A random position, id_{Swap} , within r_{Swap} is chosen to determine the index around which the swapped clusters will be inserted. A random choice (*whichSide*) determines whether the swapped clusters will be placed before or after id_{Swap} .
- A range [lo, hi] within r_{Range} is selected, where lo and hi represent indexes in the path of r_{Range} where clusters will be swapped out.

2. Performing the Swap

- If r_{Swap} equals r_{Range} , that is, the traveler to and from which the part is to be moved are the same, the algorithm ensures that the swap operation does not violate the selected range [lo, hi] within the same neighborhood.
- If r_{Swap} differs from r_{Range} , that is, if the traveler to and from the part is to be moved are different, the algorithm inserts elements in the range of indexes [lo, hi] from r_{Range} to whichSide (before or after) of id_{Swap} for traveler r_{Swap} .
- The modified neighborhoods are stored in u'.

Path Exchange

The *Path Exchange* procedure introduces randomness by selecting two paths, each represented as a subarray, originating from distinct salesmen, and exchanging them. This operation involves relocating entire paths between different salesmen.

1. Selection of Neighborhoods and Positions

• Two random non-empty neighborhoods, r_{P1} and r_{P2} , are selected from the solution.

• Random positions within each neighborhood, represented by id[0], id[1] for r_{P1} and id[2], id[3] for r_{P2} , are chosen to determine the range of clusters that will be swapped.

2. Performing the Swap

- If r_{P1} and r_{P2} are the same neighborhood, additional checks are performed to ensure that the selected positions are different.
- Clusters within the specified ranges are swapped between the two neighborhoods.
- The modified neighborhoods are stored in u'.

4.3 The local search Operation

The *local_search* operation within the VNS algorithm employs two neighborhood structures to optimize the current solution vector. The *local_search* operation consists of two procedures, *One Cluster Move* and *One Cluster Exchange* to increase randomness in the solution.

The One Cluster Move Procedure

The One Cluster Move procedure aims to refine the current solution vector u by selecting two random positions, i_1 and i_2 , and exploring two possible arrangements: placing i_1 after i_2 or placing i_2 before i_1 . The modified solution is retained only if it increases the profit (P).

1. Initialization and Cluster Selection

- Generate random indexes, i and j, from the range of visited paths.
- If either *i* or *j* exceeds the total number of available paths, or if they are equal, revert to the original configuration.
- Locate the positions of the clusters represented by i and j within the solution configuration.

2. Random Choice and Path Modification

- Generate a random binary value of 1 or 0.
- If the value is 1, relocate the cluster i after the cluster j in their respective paths, removing i from its original position.
- If the value is 0, relocate the cluster j before the cluster i in their respective paths, removing j from its original position.

The One Cluster Exchange Procedure

The One Cluster Exchange procedure refines the current solution vector u by selecting two random clusters, i and j, and exchanging them. The modified solution is obtained by swapping the positions of clusters i and j within the solution vector u.

1. Initialization and Cluster Selection

- Generate two random indexes, i and j, within the range of the visited clusters.
- Ensure that neither i nor j exceeds the total number of available paths.

2. Locate and Swap Clusters

- Locate the positions of the clusters represented by i and j within the solution configuration using the indexes.
- Swap the clusters i and j in their respective paths and check the validity of the solution.

5 Computational Tests

The mathematical model is simulated on GTSP instances using GAMS 37.1.0 with CPLEX, and the performance comparison with multiple travelers is presented. The simulation is performed on a Windows 10 platform with an i7-6400 CPU @3.4Ghz processor and 32GB of RAM. The generation of sDmSOP instances is detailed in section 5.1, and the simulation results are provided in section 5.2.

5.1 The Test Instances

The Generalized Traveling Salesman Problem (GTSP) instances of Noon (1988) are used to evaluate the comparative results of the mathematical formulation and algorithms.

To adapt the GTSP instances for the sDmSOP, the following modifications are done:

• Remove node 1 from the original cluster and move it to a new cluster (i.e., depot) that contains only node 1. This new cluster is the starting and ending point for every traveler.

The profit is generated for each of the clusters based on the following rules:

- Profit function g_1 :
 - 1. Cluster profit = number of nodes in the cluster.
 - 2. Profit of cluster 1 is 0.
- Profit function g_2 :
 - 1. Cluster profit = Sum of profits of nodes of each cluster.
 - 2. The *i*th node profit = $(1 + (7141 \times i)) \mod 100$.

5.2 Computational Results

In this section, we present the simulation results of the ILP, GA, and VNS when w = 0.25 in Table 1 as follows: The first four columns represent the GTSP instance used, number of nodes (n) in the instance, number of travelers (t) used to solve the instance, the profit rule (P_g) to calculate the profit of a cluster, the following six columns represent the solution and time (in seconds), given by the ILP, GA and VNS respectively.

Table 2 is arranged as follows: The first four columns represent the Set number (i.e., Set 1, Set 2 or Set 3), Instance name, n represents the number of nodes available in the instance, t represents the number of travelers used. The following eight columns represent the solution and time (in seconds) provided by the VNS and GA for the profit rules g_1 and g_2 . Set 1 contains the instances that have less than 200 nodes, Set 2 contains the instances in which the number of nodes is in the range of 200-500, and Set 3 has all the instances that have more than 500 nodes to 217vm1084, which is the largest instance available in the GTSP instance.

In Table 1, small GTSP instances of less than 100 nodes are taken for simulation. CPLEX is not able to solve 5 instances optimally and goes Out Of Memory (OOM); the rest of the 15 instances are solved optimally. GA and VNS take very little time to solve these instances compared to CPLEX. We observe that if the number of travelers is two, GA takes less time than VNS, but as number of travelers increases from two to three, GA takes too much time to produce the same results as VNS.

Instance	n	t	P_g	ILF)		GA	V	VNS		
			5	Opt. Solution	Time (sec.)	Solution	Time (sec.)	Solution	Time (sec.)		
11berlin52	52	2	g_1	37	114.69	37	1.82	37	3.92		
11 eil 51	51	2	g_1	24	293.22	24	2.45	24	2.95		
14st70	70	2	g_1	OOM	12777.98	27	8.42	27	3.47		
16eil76	76	2	g_1	OOM	525118.19	40	4.35	40	4.21		
11 berlin 52	52	3	g_1	37	245.73	37	274.29	37	4.39		
11eil51	51	3	g_1	28	992.53	28	153.87	28	3.78		
14st70	70	3	g_1	27	1848155.81	27	455.15	27	3.99		
16eil76	76	3	g_1	OOM	85308.55	45	164.52	45	5.19		
11 berlin 52	52	2	g_2	1729	240.17	1729	2.11	1729	4.12		
11 eil 51	51	2	g_2	1279	250.41	1279	1.39	1279	2.87		
14st70	70	2	g_2	OOM	26188.91	1271	9.08	1271	3.40		
16eil76	76	2	g_2	2192	594952.39	2192	6.48	2192	4.21		
11 berlin 52	52	3	g_2	1729	261.08	1729	286.34	1729	4.33		
11 eil 51	51	3	g_2	1466	819.53	1466	154.43	1466	3.82		
14st70	70	3	g_2	1271	2019069.03	1271	465.10	1271	4.09		
16eil76	76	3	g_2	OOM	1319603.16	2394	218.18	2394	5.15		

Table 1: Comparison of ILP, VNS, and GA on the GTSP data instances of the sDmSOP when (w = 0.25)

	Instance	n	t	$\frac{g_1}{\rm VN}$	s	$\frac{g_2}{\text{VNS}}$	3	$\frac{g}{\mathrm{G}}$	A A		2 A
				Solution	Time	Solution	Time	Solution	Time	Solution	Time
Set 1	11berlin52	52	2	37	3.92	1729	4.12	37	1.92	1729	1.83
	11eil51	51	2	24	2.95	1279	2.87	24	2.18	1279	1.84
	14st70	70	2	27	3.47	1271	3.40	27	8.30	1271	8.18
	16eil76	76	2	40	4.21	2192	4.21	40	5.02	2192	6.65
	20kroA100	100	2	39	4.43	1925	4.49	37	5.05	1755	5.14
	20kroB100	100	2	45	4.64	2251	4.59	44	4.66	2251	5.53
	$20 \mathrm{kroC100}$	100	2	34	4.25	1597	4.14	34	8.21	1597	6.39
	20kroD 100	100	2	37	4.34	1594	4.28	37	7.73	1594	6.99
	20 kro E100	100	2	49	4.88	2388	4.86	45	5.22	2267	6.48
	20rat99	99	2	30	3.91	1470	3.88	30	17.43	1470	13.62
	20 rd100	100	2	38	4.50	1886	4.41	38	11.38	1797	7.31
	21eil101	101	2	57	4.97	2969	5.16	57	3.75	2969	3.90
	21 lin 105	105	2	29	4.56	1436	4.60	29	21.94	1436	19.15
	22 pr 107	107	2	29	4.66	1453	4.66	29	15.04	1453	15.08
	25pr124	124	2	41	4.87	1977	4.85	37	9.67	1785	16.09
	26bier127	127	2	108	8.40	5196	8.49	102	3.61	4921	3.37
	26 ch 130	130	2	57	5.54	3215	5.64	55	4.51	3215	4.01
	28 pr 136	136	2	38	5.31	1817	5.30	38	12.99	1817	19.75
	29pr144	144	2	54	6.19	2724	6.29	48	9.45	2410	9.85
	30ch150	150	2	49	5.24	2361	5.17	43	8.13	2361	13.08
	30kroA150	150	2	49	5.49	2533	5.51	47	6.15	2444	10.24
	30kroB150	150	2	60	6.18	2732	6.22	53	9.70	2634	6.70
	31 pr 152	152	2	37	4.90	1804	4.89	33	23.64	1699	17.96
	32u159	159	2	55	6.51	3303	6.77	54	13.57	3228	14.75
	39rat195	195	2	53	5.84	2634	5.78	44	19.32	2425	40.38
Avg.				44.64	4.97	2229.44	4.98	42.48	9.54	2159.96	10.57
-	11 berlin 52	52	3	37	4.38	1729	4.33	37	248.75	1729	254.53
	11eil51	51	3	28	3.78	1466	3.82	28	145.59	1466	145.27
	14st70	70	3	27	3.99	1271	4.09	27	425.10	1271	423.41
	16eil76	76	3	45	5.19	2394	5.14	45	139.25	2346	106.19
	20kroA100	100	3	51	5.66	2554	5.65	48	79.28	2131	77.16
	20kroB100	100	3	50	5.40	2489	5.32	50	52.96	2489	70.30
	20kroC100	100	3	39	4.82	1974	4.89	39	154.23	1974	194.34
	20kroD100	100	3	39	4.71	1640	4.70	37	188.18	1594	151.95
			3		5.56	2554	5.59	52	160.71	2249	113.38
	$20 \mathrm{kroE100}$	100	0	50		2004					
	20kroE100 20rat99	$\frac{100}{99}$		$55 \\ 30$					458.14	1470	545.77
	20rat99	99	3	30	4.47	1470	4.57	30	$458.14 \\ 242.85$	$1470 \\ 1886$	545.77 198.37
	20rat99 20rd100	99 100	$\frac{3}{3}$	$\frac{30}{38}$	$4.47 \\ 5.02$	$\begin{array}{c} 1470 \\ 1886 \end{array}$	$4.57 \\ 4.95$	$\frac{30}{38}$	242.85	1886	198.37
	20rat99 20rd100 21eil101	99 100 101	3 3 3	30 38 69	$\begin{array}{c} 4.47 \\ 5.02 \\ 6.25 \end{array}$	$1470 \\ 1886 \\ 3415$	$4.57 \\ 4.95 \\ 6.10$	30 38 66	$242.85 \\ 32.12$	$1886 \\ 3375$	$\frac{198.37}{35.64}$
	20rat99 20rd100 21eil101 21lin105	99 100 101 105	3 3 3 3	30 38 69 29	$\begin{array}{c} 4.47 \\ 5.02 \\ 6.25 \\ 5.16 \end{array}$	$1470 \\ 1886 \\ 3415 \\ 1436$	$4.57 \\ 4.95 \\ 6.10 \\ 5.17$	30 38 66 29	242.85 32.12 984.53	$1886 \\ 3375 \\ 1436$	$198.37 \\ 35.64 \\ 1011.38$
	20rat99 20rd100 21eil101 21lin105 22pr107	$99 \\ 100 \\ 101 \\ 105 \\ 107$	3 3 3 3 3	30 38 69 29 29	$\begin{array}{c} 4.47 \\ 5.02 \\ 6.25 \\ 5.16 \\ 5.26 \end{array}$	$1470 \\1886 \\3415 \\1436 \\1453$	$\begin{array}{c} 4.57 \\ 4.95 \\ 6.10 \\ 5.17 \\ 5.22 \end{array}$	30 38 66 29 29	$242.85 \\ 32.12 \\ 984.53 \\ 542.73$	$ 1886 \\ 3375 \\ 1436 \\ 1453 $	$\begin{array}{c} 198.37\\ 35.64\\ 1011.38\\ 544.62\end{array}$
	20rat99 20rd100 21eil101 21lin105 22pr107 25pr124	99 100 101 105 107 124	3 3 3 3 3 3	$30 \\ 38 \\ 69 \\ 29 \\ 29 \\ 41$	$\begin{array}{c} 4.47 \\ 5.02 \\ 6.25 \\ 5.16 \\ 5.26 \\ 5.41 \end{array}$	$1470 \\1886 \\3415 \\1436 \\1453 \\1977$	$\begin{array}{c} 4.57 \\ 4.95 \\ 6.10 \\ 5.17 \\ 5.22 \\ 5.35 \end{array}$	$30 \\ 38 \\ 66 \\ 29 \\ 29 \\ 41$	242.85 32.12 984.53 542.73 232.38	1886 3375 1436 1453 1977	$198.37 \\ 35.64 \\ 1011.38 \\ 544.62 \\ 220.56$
	20rat99 20rd100 21eil101 21lin105 22pr107 25pr124 26bier127	99 100 101 105 107 124 127	3 3 3 3 3 3 3	$30 \\ 38 \\ 69 \\ 29 \\ 29 \\ 41 \\ 112$	$\begin{array}{c} 4.47 \\ 5.02 \\ 6.25 \\ 5.16 \\ 5.26 \\ 5.41 \\ 8.82 \end{array}$	$1470 \\ 1886 \\ 3415 \\ 1436 \\ 1453 \\ 1977 \\ 5495$	$\begin{array}{c} 4.57 \\ 4.95 \\ 6.10 \\ 5.17 \\ 5.22 \\ 5.35 \\ 8.75 \end{array}$	$30 \\ 38 \\ 66 \\ 29 \\ 29 \\ 41 \\ 108$	242.85 32.12 984.53 542.73 232.38 20.57	$1886 \\ 3375 \\ 1436 \\ 1453 \\ 1977 \\ 5142$	$198.37 \\ 35.64 \\ 1011.38 \\ 544.62 \\ 220.56 \\ 13.78$
	20rat99 20rd100 21eil101 21lin105 22pr107 25pr124 26bier127 26ch130	$99 \\ 100 \\ 101 \\ 105 \\ 107 \\ 124 \\ 127 \\ 130$	3 3 3 3 3 3 3 3 3 3	30 38 69 29 29 41 112 62	$\begin{array}{c} 4.47 \\ 5.02 \\ 6.25 \\ 5.16 \\ 5.26 \\ 5.41 \\ 8.82 \\ 6.31 \end{array}$	$1470 \\ 1886 \\ 3415 \\ 1436 \\ 1453 \\ 1977 \\ 5495 \\ 3302$	$\begin{array}{c} 4.57 \\ 4.95 \\ 6.10 \\ 5.17 \\ 5.22 \\ 5.35 \\ 8.75 \\ 6.38 \end{array}$	$30 \\ 38 \\ 66 \\ 29 \\ 29 \\ 41 \\ 108 \\ 63$	242.85 32.12 984.53 542.73 232.38 20.57 22.86	$1886 \\ 3375 \\ 1436 \\ 1453 \\ 1977 \\ 5142 \\ 3735$	$198.37 \\ 35.64 \\ 1011.38 \\ 544.62 \\ 220.56 \\ 13.78 \\ 48.99$
	20rat99 20rd100 21eil101 21lin105 22pr107 25pr124 26bier127 26ch130 28pr136	$99 \\ 100 \\ 101 \\ 105 \\ 107 \\ 124 \\ 127 \\ 130 \\ 136$	3 3 3 3 3 3 3 3 3	30 38 69 29 29 41 112 62 41	$\begin{array}{c} 4.47\\ 5.02\\ 6.25\\ 5.16\\ 5.26\\ 5.41\\ 8.82\\ 6.31\\ 5.28\end{array}$	$1470 \\1886 \\3415 \\1436 \\1453 \\1977 \\5495 \\3302 \\2003$	$\begin{array}{c} 4.57 \\ 4.95 \\ 6.10 \\ 5.17 \\ 5.22 \\ 5.35 \\ 8.75 \\ 6.38 \\ 5.30 \end{array}$	30 38 66 29 29 41 108 63 41	$\begin{array}{c} 242.85\\ 32.12\\ 984.53\\ 542.73\\ 232.38\\ 20.57\\ 22.86\\ 480.39 \end{array}$	$1886 \\ 3375 \\ 1436 \\ 1453 \\ 1977 \\ 5142 \\ 3735 \\ 1970 \\$	$198.37 \\ 35.64 \\ 1011.38 \\ 544.62 \\ 220.56 \\ 13.78 \\ 48.99 \\ 275.77$
	20rat99 20rd100 21eil101 21lin105 22pr107 25pr124 26bier127 26ch130 28pr136 29pr144	99 100 101 105 107 124 127 130 136 144	3 3 3 3 3 3 3 3 3 3	30 38 69 29 29 41 112 62 41 64	$\begin{array}{c} 4.47\\ 5.02\\ 6.25\\ 5.16\\ 5.26\\ 5.41\\ 8.82\\ 6.31\\ 5.28\\ 6.65\end{array}$	$1470 \\1886 \\3415 \\1436 \\1453 \\1977 \\5495 \\3302 \\2003 \\3189$	$\begin{array}{c} 4.57 \\ 4.95 \\ 6.10 \\ 5.17 \\ 5.22 \\ 5.35 \\ 8.75 \\ 6.38 \\ 5.30 \\ 6.66 \end{array}$	30 38 66 29 29 41 108 63 41 54	$\begin{array}{c} 242.85\\ 32.12\\ 984.53\\ 542.73\\ 232.38\\ 20.57\\ 22.86\\ 480.39\\ 121.68\end{array}$	$1886 \\ 3375 \\ 1436 \\ 1453 \\ 1977 \\ 5142 \\ 3735 \\ 1970 \\ 3189$	$198.37 \\ 35.64 \\ 1011.38 \\ 544.62 \\ 220.56 \\ 13.78 \\ 48.99 \\ 275.77 \\ 177.69 \\$
	$\begin{array}{c} 20 \mathrm{rat99} \\ 20 \mathrm{rd100} \\ 21 \mathrm{eil101} \\ 21 \mathrm{lin105} \\ 22 \mathrm{pr107} \\ 25 \mathrm{pr124} \\ 26 \mathrm{bier127} \\ 26 \mathrm{ch130} \\ 28 \mathrm{pr136} \\ 29 \mathrm{pr144} \\ 30 \mathrm{ch150} \end{array}$	$\begin{array}{c} 99\\ 100\\ 101\\ 105\\ 107\\ 124\\ 127\\ 130\\ 136\\ 144\\ 150\\ \end{array}$	3 3 3 3 3 3 3 3 3 3 3 3	$\begin{array}{c} 30 \\ 38 \\ 69 \\ 29 \\ 29 \\ 41 \\ 112 \\ 62 \\ 41 \\ 64 \\ 60 \end{array}$	$\begin{array}{c} 4.47\\ 5.02\\ 6.25\\ 5.16\\ 5.26\\ 5.41\\ 8.82\\ 6.31\\ 5.28\\ 6.65\\ 6.29\end{array}$	$1470 \\1886 \\3415 \\1436 \\1453 \\1977 \\5495 \\3302 \\2003 \\3189 \\2887$	$\begin{array}{c} 4.57 \\ 4.95 \\ 6.10 \\ 5.17 \\ 5.22 \\ 5.35 \\ 8.75 \\ 6.38 \\ 5.30 \\ 6.66 \\ 6.07 \end{array}$	30 38 66 29 29 41 108 63 41 54 56	$\begin{array}{c} 242.85\\ 32.12\\ 984.53\\ 542.73\\ 232.38\\ 20.57\\ 22.86\\ 480.39\\ 121.68\\ 124.06\end{array}$	$1886 \\ 3375 \\ 1436 \\ 1453 \\ 1977 \\ 5142 \\ 3735 \\ 1970 \\ 3189 \\ 2750$	$198.37 \\35.64 \\1011.38 \\544.62 \\220.56 \\13.78 \\48.99 \\275.77 \\177.69 \\192.00$
	$\begin{array}{c} 20 \mathrm{rat} 99 \\ 20 \mathrm{rd} 100 \\ 21 \mathrm{eil} 101 \\ 21 \mathrm{lin} 105 \\ 22 \mathrm{pr} 107 \\ 25 \mathrm{pr} 124 \\ 26 \mathrm{bier} 127 \\ 26 \mathrm{ch} 130 \\ 28 \mathrm{pr} 136 \\ 29 \mathrm{pr} 144 \\ 30 \mathrm{ch} 150 \\ 30 \mathrm{kro} \mathrm{A} 150 \end{array}$	$\begin{array}{c} 99\\ 100\\ 101\\ 105\\ 107\\ 124\\ 127\\ 130\\ 136\\ 144\\ 150\\ 150 \end{array}$	3 3 3 3 3 3 3 3 3 3 3 3 3 3	$\begin{array}{c} 30\\ 38\\ 69\\ 29\\ 29\\ 41\\ 112\\ 62\\ 41\\ 64\\ 60\\ 70\\ \end{array}$	$\begin{array}{c} 4.47\\ 5.02\\ 6.25\\ 5.16\\ 5.26\\ 5.41\\ 8.82\\ 6.31\\ 5.28\\ 6.65\\ 6.29\\ 6.67\end{array}$	$1470 \\ 1886 \\ 3415 \\ 1436 \\ 1453 \\ 1977 \\ 5495 \\ 3302 \\ 2003 \\ 3189 \\ 2887 \\ 3558 \\ $	$\begin{array}{c} 4.57\\ 4.95\\ 6.10\\ 5.17\\ 5.22\\ 5.35\\ 8.75\\ 6.38\\ 5.30\\ 6.66\\ 6.07\\ 6.69\end{array}$	30 38 66 29 29 41 108 63 41 54 56 58	$\begin{array}{c} 242.85\\ 32.12\\ 984.53\\ 542.73\\ 232.38\\ 20.57\\ 22.86\\ 480.39\\ 121.68\\ 124.06\\ 30.78 \end{array}$	$1886 \\ 3375 \\ 1436 \\ 1453 \\ 1977 \\ 5142 \\ 3735 \\ 1970 \\ 3189 \\ 2750 \\ 3017 \\$	$198.37 \\35.64 \\1011.38 \\544.62 \\220.56 \\13.78 \\48.99 \\275.77 \\177.69 \\192.00 \\33.77$
	$\begin{array}{c} 20 \mathrm{rat} 99 \\ 20 \mathrm{rd} 100 \\ 21 \mathrm{eil} 101 \\ 21 \mathrm{lin} 105 \\ 22 \mathrm{pr} 107 \\ 25 \mathrm{pr} 124 \\ 26 \mathrm{bier} 127 \\ 26 \mathrm{ch} 130 \\ 28 \mathrm{pr} 136 \\ 29 \mathrm{pr} 144 \\ 30 \mathrm{ch} 150 \\ 30 \mathrm{kro} \mathrm{A} 150 \\ 30 \mathrm{kro} \mathrm{B} 150 \end{array}$	$\begin{array}{c} 99\\ 100\\ 101\\ 105\\ 107\\ 124\\ 127\\ 130\\ 136\\ 144\\ 150\\ 150\\ 150\\ 150\\ \end{array}$		$\begin{array}{c} 30\\ 38\\ 69\\ 29\\ 29\\ 41\\ 112\\ 62\\ 41\\ 64\\ 60\\ 70\\ 74 \end{array}$	$\begin{array}{c} 4.47\\ 5.02\\ 6.25\\ 5.16\\ 5.26\\ 5.41\\ 8.82\\ 6.31\\ 5.28\\ 6.65\\ 6.29\\ 6.67\\ 7.12\end{array}$	$\begin{array}{c} 1470 \\ 1886 \\ 3415 \\ 1436 \\ 1453 \\ 1977 \\ 5495 \\ 3302 \\ 2003 \\ 3189 \\ 2887 \\ 3558 \\ 3356 \end{array}$	$\begin{array}{c} 4.57 \\ 4.95 \\ 6.10 \\ 5.17 \\ 5.22 \\ 5.35 \\ 8.75 \\ 6.38 \\ 5.30 \\ 6.66 \\ 6.07 \\ 6.69 \\ 7.02 \end{array}$	30 38 66 29 29 41 108 63 41 54 56 58 75	$\begin{array}{c} 242.85\\ 32.12\\ 984.53\\ 542.73\\ 232.38\\ 20.57\\ 22.86\\ 480.39\\ 121.68\\ 124.06\\ 30.78\\ 108.48 \end{array}$	$1886 \\ 3375 \\ 1436 \\ 1453 \\ 1977 \\ 5142 \\ 3735 \\ 1970 \\ 3189 \\ 2750 \\ 3017 \\ 3110 \\$	$198.37 \\ 35.64 \\ 1011.38 \\ 544.62 \\ 220.56 \\ 13.78 \\ 48.99 \\ 275.77 \\ 177.69 \\ 192.00 \\ 33.77 \\ 131.59 \\ 198.00 \\ 33.77 \\ 131.59 \\ 100.00 \\ 33.77 \\ 131.59 \\ 100.00$
	$\begin{array}{c} 20 \mathrm{rat} 99 \\ 20 \mathrm{rd} 100 \\ 21 \mathrm{eil} 101 \\ 21 \mathrm{lin} 105 \\ 22 \mathrm{pr} 107 \\ 25 \mathrm{pr} 124 \\ 26 \mathrm{bier} 127 \\ 26 \mathrm{ch} 130 \\ 28 \mathrm{pr} 136 \\ 29 \mathrm{pr} 144 \\ 30 \mathrm{ch} 150 \\ 30 \mathrm{kro} \mathrm{A} 150 \end{array}$	$\begin{array}{c} 99\\ 100\\ 101\\ 105\\ 107\\ 124\\ 127\\ 130\\ 136\\ 144\\ 150\\ 150 \end{array}$	3 3 3 3 3 3 3 3 3 3 3 3 3 3	$\begin{array}{c} 30 \\ 38 \\ 69 \\ 29 \\ 29 \\ 41 \\ 112 \\ 62 \\ 41 \\ 64 \\ 60 \\ 70 \end{array}$	$\begin{array}{c} 4.47\\ 5.02\\ 6.25\\ 5.16\\ 5.26\\ 5.41\\ 8.82\\ 6.31\\ 5.28\\ 6.65\\ 6.29\\ 6.67\end{array}$	$1470 \\ 1886 \\ 3415 \\ 1436 \\ 1453 \\ 1977 \\ 5495 \\ 3302 \\ 2003 \\ 3189 \\ 2887 \\ 3558 \\ $	$\begin{array}{c} 4.57\\ 4.95\\ 6.10\\ 5.17\\ 5.22\\ 5.35\\ 8.75\\ 6.38\\ 5.30\\ 6.66\\ 6.07\\ 6.69\end{array}$	30 38 66 29 29 41 108 63 41 54 56 58	$\begin{array}{c} 242.85\\ 32.12\\ 984.53\\ 542.73\\ 232.38\\ 20.57\\ 22.86\\ 480.39\\ 121.68\\ 124.06\\ 30.78 \end{array}$	$1886 \\ 3375 \\ 1436 \\ 1453 \\ 1977 \\ 5142 \\ 3735 \\ 1970 \\ 3189 \\ 2750 \\ 3017 \\$	$198.37 \\35.64 \\1011.38 \\544.62 \\220.56 \\13.78 \\48.99 \\275.77 \\177.69 \\192.00 \\33.77$

Table 2: Profit comparison of VNS and GA on the GTSP data instances of the sDmSOP when (w=0.25)

Avg.				50.32	5.62	2467.44	5.60	48.16	235.52	2385.44	240.10
Set 2	40kroa200	200	2	77	6.74	3408	6.66	77	9.50	3408	12.69
	40krob200	200	2	78	7.83	3875	7.74	69	8.29	3081	6.77
	45 ts 225	225	2	85	8.27	4228	8.48	55	14.23	3018	16.96
	45 tsp 225	225	2	51	6.42	2587	6.33	39	26.15	2105	52.55
	46pr226	226	2	71	7.74	3634	7.72	55	14.76	2448	13.43
	53gil262	262	2	67	7.71	3133	8.50	48	37.68	2219	51.45
	53pr264	264	$\overline{2}$	128	11.46	6372	12.21	85	16.26	3413	11.36
	56a280	280	2	87	9.46	4447	10.03	61	30.48	2691	26.00
	60pr299	299	2	85	8.96	4130	9.36	52	47.22	2514	51.14
	64lin318	$\frac{255}{318}$	$\frac{2}{2}$	132	12.97	6646	13.02	66	15.32	3519	20.81
	80rd400	400	$\frac{2}{2}$	132	13.14	7434	13.02 13.06	91	9.14	3853	8.45
	84fl417	$400 \\ 417$	$\frac{2}{2}$	202	$15.14 \\ 19.47$	9954	$13.00 \\ 19.75$	94	33.20	4686	46.24
		439	$\frac{2}{2}$	$202 \\ 221$	19.47 18.64	9954 10623	19.73 18.73	$\frac{94}{105}$	20.20	$4030 \\ 4539$	15.55
	88pr439										
	89pcb 442	442	2	149	15.04	7382	14.87	65	85.32	3420	57.79
Avg.	401 000	200	0	112.07	10.99	5560.93	11.17	68.71	26.27	3208.14	27.94
	40kroa200	200	3	96	8.61	4835	8.88	78	63.18	3173	33.46
	40krob200	200	3	96	8.98	4873	8.85	77	43.80	4087	37.67
	45ts225	225	3	93	9.34	4644	9.03	60	94.05	3026	132.14
	45 tsp 225	225	3	59	7.35	2751	7.20	48	314.77	2379	352.02
	46 pr 226	226	3	72	7.93	3696	7.88	64	119.47	3171	122.58
	53gil 262	262	3	76	8.93	3704	8.58	61	260.42	2462	420.26
	53 pr 264	264	3	131	12.69	6488	13.10	77	50.08	4065	75.86
	56a280	280	3	108	10.60	5515	10.52	61	126.74	3156	182.06
	60 pr 299	299	3	97	10.69	4789	10.15	61	282.72	2601	195.86
	64 lin 318	318	3	146	13.53	7423	12.97	76	68.91	4324	107.08
	80 rd400	400	3	231	19.90	11708	19.79	91	9.88	5250	16.07
	84fl417	417	3	217	21.22	10493	20.74	94	42.21	4686	55.24
	88pr439	439	3	255	22.26	12506	22.57	105	40.61	4835	35.21
	89pcb442	442	3	195	17.95	9706	17.90	72	93.38	3863	132.95
Avg.	-			133.71	12.86	6652.21	12.73	73.21	115.02	3648.43	135.60
Set 3	115rat575	575	2	194	19.30	9508	18.51	60	264.29	3279	227.01
	115u574	574	2	138	16.22	7754	16.63	66	149.41	3677	65.25
	131p654	654	$\overline{2}$	190	23.89	9187	24.51	92	1486.30	4661	2442.61
	132d657	657	$\overline{2}$	150	16.94	6834	16.47	74	5070.67	3303	10058.20
	145u724	724	$\overline{2}$	219	22.07	10830	21.37	78	340.59	3510	567.21
	157rat783	783	$\frac{2}{2}$	229	23.11	11909	23.29	61	633.32	3254	501.21 511.57
	201pr1002	1002	$\frac{2}{2}$	259	25.59	12161	25.29 25.98	87	3203.74	4463	3365.56
	201p11002 212u1060	1062	$\frac{2}{2}$	302	30.24	12101 14935	30.00	91	2121.65	5063	4919.42
	212u1000 217vm1084	1084	$\frac{2}{2}$	406	$\frac{30.24}{41.76}$	20138	41.61	122	860.20	5005 7000	1158.40
A	2177111064	1064	2								
Avg.	115ma+575	575	2	231.89	24.35	11472.89	24.26	81.22	1570.02	4245.56	2590.58
	115rat575	575 574	3	266	23.79	13014	23.85	68 60	465.45	3842	452.70
	115u574	574	3	223	20.90	11900	20.38	69 00	175.84	3953	298.49
	131p654	654	3	191	24.71	9656	24.83	98	4542.93	4613	4313.95
	132d657	657	3	202	20.29	10174	19.81	74	12546.50	3811	19328.10
	145u724	724	3	339	29.25	16398	29.14	78	406.95	4600	972.32
	157rat783	783	3	333	29.05	17023	29.01	71	521.87	4150	1191.50
	201 pr 1002	1002	3	304	28.55	15040	28.75	94	2806.94	4871	2599.29
	212u1060	1060	3	425	37.49	21621	37.16	103	1608.19	5063	1505.21
	217 vm 1084	1084	3	549	53.80	27745	54.02	145	298.21	7692	326.57
Avg.				314.67	29.76	15841.22	29.66	88.89	2596.99	4732.78	3443.13
	115 rat 575	575	4	310	26.38	15270	26.21	78	723.27	3893	745.72
	115u574	574	4	269	23.16	13491	23.70	80	518.63	4454	456.93
	131 p 654	654	4	205	23.89	10219	24.21	98	19258.90	5195	13670.80
	132d657	657	4	217	20.42	10820	20.48	74	45989.70	4096	47017.90
	145u724	724	4	419	34.72	20866	34.75	104	1247.04	4600	1379.36
	157rat783	783	4	441	37.77	22289	39.01	90	1388.36	4334	1011.20
	101141100	100	4	441	01.11	22209	03.01	50	1000.00	4004	1011.20

Table 2: Profit comparison of VNS and GA on the GTSP data instances of the sDmSOP when (w = 0.25)

Table 2: Profit comparison of VNS and GA on the GTSP data instances of the sDmSOP when (w = 0.25)

	201pr1002	1002	4	465	38.90	22246	41.91	107	1554.15	6165	1189.69
	212u1060	1060	4	515	45.00	26096	44.83	111	2003.73	5542	3053.60
	$217 \mathrm{vm} 1084$	1084	4	673	58.80	33434	59.51	157	261.48	6723	228.01
Avg.				390.44	34.34	19414.56	34.95	99.89	8105.03	5000.22	7639.24

In Table 2, we observe that the average time taken by the VNS to solve Set 1 is 4.97 seconds in the case of the rule g_1 and 4.98 seconds in the case of the rule g_2 . In the same case, GA takes 9.54 and 10.57 seconds, respectively. For Set 1, the average profit is also better when we use VNS. In the case of the rule g_1 , VNS earned 5.08% more profit than GA using two travelers, but if we use three travelers, then VNS earned 4.48% more profit than GA. In the case of the rule g_2 , VNS earned 3.21% more profit than GA using two travelers. While using three travelers, VNS earned 3.43% more profit than GA.

In the case of Set 2 of Table 2, VNS consistently outperforms GA regarding average profit. Specifically, with two travelers, VNS achieves an average profit that is 63.10% more using the rule g_1 and 73.33% more using the rule g_2 compared to GA. Similarly, VNS outperforms GA with three travelers by 82.64% using the rule g_1 and by 82.33% using the rule g_2 .

In Set 3 of Table 2, we use up to four travelers to observe the profit increment on large instances up to 1084 nodes. There, we find a similar pattern after observing the results of VNS and GA. Specifically, using the rule g_1 , VNS achieves 185.50% more profit with two travelers, 253.999% more profit with three travelers, and 290.43% more profit with four travelers compared to GA. Similarly, with the rule g_1 , VNS earned 170.23% more profit with two travelers, 360.08% more profit with three travelers, and 288.27% more profit with four travelers than GA.

In Table 2, if we observe the profit gain collected by VNS using the different number of travelers for Set 1, it collects 12.72% more profit using three travelers instead of two using the rule g_1 , and 10.67% more profit using three travelers instead of two travelers using the rule g_2 . A Similar pattern is observed in Set 2 of Table 2; VNS collects 19.31% more profit using three travelers instead of two travelers using the rule g_1 and 19.62% more profit while using rule g_2 if three travelers are used instead of two travelers. However, in the case of large instances in Set 3 using rule g_1 , it earned 35.70% more profit if three travelers are used of two travelers and 24.08% more profit using four travelers instead of two travelers. In the case of the rule g_2 , VNS collected 38.08% more profit using three travelers instead of two travelers, and 22.56% more profit using four travelers instead of three travelers.

6 Conclusion

This paper studies the single Depot multiple Set Orienteering Problem (sDmSOP), a multi-traveler variant of the Set Orienteering Problem (SOP), with a single starting and ending point. To solve this problem, we propose GA and VNS metaheuristics. The results achieved on the benchmark instances for the sDmSOP show the effectiveness of our methods. Both methods show effective results on small instances. However, as the number of nodes increases, VNS consistently outperforms the GA method in terms of average profit earned from clusters and takes less computational time to solve the sDmSOP instances. We also observe that if a small value of w is taken and the number of travelers is increased to solve the sDmSOP, it gives significantly better profit. If we take the larger value of w, the budget exceeds the solution of GTSP; in that case, only one traveler is required to visit all the clusters.

References

- Archetti, C., Carrabs, F., and Cerulli, R. (2018). The set orienteering problem. European Journal of Operational Research, 267(1):264–272. 1, 2
- Archetti, C., Carrabs, F., Cerulli, R., and Laureana, F. (2024). A new formulation and a branch-and-cut algorithm for the set orienteering problem. *European Journal of Operational Research*, 314(2):446–465.
- Carrabs, F. (2021). A biased random-key genetic algorithm for the set orienteering problem. European Journal of Operational Research, 292(3):830–854. 2, 4
- Dontas, M., Sideris, G., Manousakis, E. G., and Zachariadis, E. E. (2023). An adaptive memory matheuristic for the set orienteering problem. *European Journal of Operational Research*, 309(3):1010–1023. 2
- Gavish, B. and Graves, S. C. (1978). The travelling salesman problem and related problems. 4
- George, T. and Amudha, T. (2020). Genetic algorithm based multi-objective optimization framework to solve traveling salesman problem. In Advances in Computing and Intelligent Systems: Proceedings of ICACM 2019, pages 141–151. Springer. 4

- Golmankhaneh, M. A. and Keshtkaran, M. (2020). ACS-SOP: A new solution method to the set orienteering problem. In 2020 10th International Conference on Computer and Knowledge Engineering (ICCKE), pages 644–647. IEEE. 2
- Holland, J. (1975). Adaptation in natural and artificial systems, univ. of mich. press. Ann Arbor, 7:390-401. 4
- Ilin, V., Simić, D., Simić, S. D., Simić, S., Saulić, N., and Calvo-Rolle, J. L. (2023). A hybrid genetic algorithm, list-based simulated annealing algorithm, and different heuristic algorithms for the travelling salesman problem. Logic Journal of the IGPL, 31(4):602–617. 4
- Kant, R., Mishra, A., and Sharma, S. (2023). The single depot multiple set orienteering problem. In Proceedings of the 12th International Conference on Operations Research and Enterprise Systems (ICORES 2023), pages 175–179. 1
- Lu, Y., Benlic, U., and Wu, Q. (2024). An effective hybrid evolutionary algorithm for the set orienteering problem. Information Sciences, 654:119813. 2
- Mladenović, N. and Hansen, P. (1997). Variable neighborhood search. Computers & operations research, 24(11):1097–1100. 7
- Noon, C. E. (1988). The generalized traveling salesman problem. PhD thesis, University of Michigan. 10
- Öncan, T., Altınel, I. K., and Laporte, G. (2009). A comparative analysis of several asymmetric traveling salesman problem formulations. *Computers & Operations Research*, 36(3):637–654. 4
- Pěnička, R., Faigl, J., and Saska, M. (2019). Variable neighborhood search for the set orienteering problem and its application to other orienteering problem variants. *European Journal of Operational Research*, 276(3):816–825. 2, 7
- Pěnička, R., Faigl, J., Váňa, P., and Saska, M. (2017a). Dubins orienteering problem. IEEE Robotics and Automation Letters, 2(2):1210–1217. 7
- Pěnička, R., Faigl, J., Váňa, P., and Saska, M. (2017b). Dubins orienteering problem with neighborhoods. In 2017 International Conference on Unmanned Aircraft Systems (ICUAS), pages 1555–1562. IEEE. 7
- Prayudani, S., Hizriadi, A., Nababan, E., and Suwilo, S. (2020). Analysis effect of tournament selection on genetic algorithm performance in traveling salesman problem (TSP). In *Journal of Physics: Conference Series*, volume 1566, page 012131. IOP Publishing. 4
- Sevkli, Z. and Sevilgen, F. E. (2006). Variable neighborhood search for the orienteering problem. In International Symposium on Computer and Information Sciences, pages 134–143. Springer. 7
- Zheng, J., Zhong, J., Chen, M., and He, K. (2023). A reinforced hybrid genetic algorithm for the traveling salesman problem. Computers & Operations Research, 157:106249.