Measuring entanglement without local addressing via spiral quantum state tomography

Giacomo Marmorini, ^{1,2,*} Takeshi Fukuhara, ^{3,4,†} and Daisuke Yamamoto^{1,‡}

¹Department of Physics, College of Humanities and Sciences, Nihon University, Sakurajosui, Setagaya, Tokyo 156-8550, Japan ²Department of Physical Sciences, Aoyama Gakuin University, Sagamihara, Kanagawa 252-5258, Japan ³RIKEN Center for Quantum Computing (RQC), Wako, Saitama 351-0198, Japan ⁴Department of Applied Physics, Graduate School of Advanced Science and Engineering, Waseda University, Okubo, Sinjuku, Tokyo 169-8555, Japan

Quantum state tomography serves as a key tool for identifying quantum states generated in quantum computers and simulators, typically involving local operations on individual particles or qubits to enable measurements in various bases. However, this approach requires an exponentially larger number of measurement setups as quantum platforms grow in size, highlighting the necessity of more scalable methods to efficiently perform quantum state estimation. Here, we present a tomography scheme that scales far more efficiently and, remarkably, eliminates the need for local addressing of single constituents before measurements. Inspired by the "spin-spiral" structure in magnetic materials, our scheme combines a series of measurement setups, each with different spiraling patterns, with compressed sensing techniques. The results of the numerical simulations demonstrate a high degree of tomographic efficiency and accuracy. Additionally, we show how this method is suitable for the measurement of specific entanglement properties of interesting quantum many-body states, such as entanglement entropy, in various realistic experimental conditions. This method offers a positive outlook across a wide range of quantum platforms, including those in which precise individual operations are challenging, such as optical lattice systems.

INTRODUCTION

Accurate and efficient determination of quantum states is essential for advancing quantum technologies, including digital quantum computers [1–3] and analog quantum simulators [4, 5]. Historically, experimental physics research involved testing theoretical models by comparing their predictions with measured values of specific material properties, such as electrical conductivity, magnetic susceptibility, thermal characteristics, and more. In recent years, the evolution of quantum technologies has shifted the focus toward extracting more fundamental information about quantum states and exploring their inherent quantum entanglement. However, conventional methods for estimating quantum states, typically represented by wavefunctions or more generally by density matrices, require computational resources that grow exponentially with system size [6, 7]. This challenge has become increasingly urgent as a variety of quantum platforms—such as superconducting circuits [8, 9], photonic qubits [10], trapped ions [11, 12], Rydberg atom arrays [13, 14], and cold atoms in optical lattices [15, 16] have scaled to unprecedented levels.

Given a density matrix ρ representing a quantum state, the expectation value of any observable M can be computed by taking the trace of the product of ρ and M: $\langle M \rangle = \text{Tr}(\rho M)$. Conversely, the density matrix ρ can be experimentally reconstructed from a set of measurements on various observables that, when taken together, provide sufficient information to uniquely determine the quantum state. This process is generally known as quan-

tum state tomography (QST) [6, 7]. Given that ρ is a $d \times d$ Hermitian matrix, it has $d^2 - 1$ independent real parameters, considering the hermicity and the trace constraint $\text{Tr}(\rho) = 1$. Therefore, to uniquely reconstruct ρ , one needs a set of $d^2 - 1$ independent expectation values of observables: $\langle M_n \rangle$ with $n = 1, 2, \ldots, d^2 - 1$.

For N-qubit systems, where $d=2^N$, the Pauli matrices (X,Y,Z) along with the identity I are typically used as a local (single-qubit) basis of Hermitian operators. A "tomographically complete" set of observables can then be constructed as the set of 4^N-1 operators

$$M_n = \sigma^{i_1} \otimes \sigma^{i_2} \otimes \sigma^{i_3} \otimes \cdots \otimes \sigma^{i_N} / \sqrt{d}, \tag{1}$$

where $i_1 i_2 ... i_N$ is the base-4 representation of $n = 1, 2, ..., 4^N - 1$ and $(\sigma^0, \sigma^1, \sigma^2, \sigma^3) = (I, X, Y, Z)$. Thus, the procedure of full tomography requires 3^N orthogonal measurement settings, each producing outcomes for 2^N different observables. It then involves averaging the outcomes over many repetitions of the measurements for each setting, upon preparing the target state each time, to estimate accurate expectation values. The exponential growth of the measurement cost limits full QST to small system sizes of a few qubits; for example, more than half a million measurements were required to reconstruct an eight-particle entangled state with trapped ions, achieving a fidelity of $F \approx 0.72$ [17]. To mitigate the practical difficulties, various techniques, each specialized in a different way, have been proposed for specific target states, e.q permutationally invariant [18, 19], given by low-rank density matrices [19–23], represented by matrix product states [24, 25], or uniquely determined by their reduced density matrices [26].

Particularly in the context of quantum simulations of condensed-matter physics and field theory, there is a significant demand for techniques that can reconstruct density matrices with low rank but for a large number of qubits or particles, to study the many-body ground state of certain physically important Hamiltonians. The concept of compressed sensing for recovering a low-rank density matrix from an incomplete set of measurements offers an approach to significantly reduce the number of expectation values required for QST down to $\mathcal{O}(rd\log^2 d)$, where r denotes the rank of ρ [20]. However, in addition to the issue of the number of measurements, practical difficulties still arise in preparing an enormous number of measurement settings as the system size grows. In a standard implementation of QST, typically based on the Pauli basis (1), one usually needs to rotate local quantization axes into the X, Y, or Z directions and then read out the qubits for each measurement setting. This requires precise one-by-one operations and local implementations, which become more complex and costly as the system scales up and integrates more densely.

In this work, we propose an efficient QST protocol based on compressed sensing utilizing a "spiral" measurement set. A spiral measurement can be achieved by rotating qubits in a manner resembling a spin-spiral configuration observed in chiral magnets [27, 28], with a pitch angle q. Since this can be implemented using only the combination of global qubit rotations and the application of a longitudinal (Z) field gradient, it drastically reduces the cost of preparing the measurement settings required for QST and is especially beneficial for large-scale quantum systems that may not be completely suited for easy and clean single-qubit (-site) addressing, such as systems of ultra-cold atoms in optical lattices [15, 16].

After introducing the protocol for preparing the spiral set of measurements, we demonstrate the efficiency and accuracy of spiral compressed sensing through numerical experiments on a classical computer. As test cases, we consider random pure and low-rank mixed states, for both of which the spiral QST shows a high degree of tomographic efficiency and accuracy. Furthermore, we confirm that the method demonstrates robust performance also when applied to the ground states of several spin Hamiltonians that have a central role in condensedmatter physics, against typical experimental noise. The efficiency of the method is further enhanced by progressively including pitch angles, prioritizing those expected to contribute most significantly to the tomography of the given state. Additionally, we investigate how spiral QST captures specific entanglement properties in intriguing many-body quantum states. This demonstrates its potential to advance quantum simulation studies as a key technique for exploring fundamental quantum phenomena from the perspective of quantum information science.

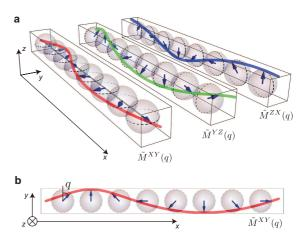


FIG. 1. **Spiral measurements. a** Illustrations of the three spiral measurement bases. The blue arrows indicate the local measurement axis at each qubit. **b** Pitch angle q in the spiral plane of $\tilde{M}^{XY}(q)$.

RESULTS

Quantum state tomography via spiral compressed sensing

We first introduce the protocol for QST via compressed sensing using a set of spiral measurement operators (Fig. 1a). Conventional compressed-sensing QST [20–23] reconstructs a pure or nearly-pure quantum state, represented by a low-rank density matrix, using $\mathcal{O}(rd\log^2 d)$ random samples from the Pauli measurements (1). The idea of the spiral compressed sensing is to use measurements based on three sets of spiral-spin operators, instead of Pauli operators:

$$\tilde{M}^{XY}(q) = Z^{(1)'} \otimes Z^{(2)'} \otimes Z^{(3)'} \otimes \cdots \otimes Z^{(N)'} / \sqrt{d},$$

$$\tilde{M}^{YZ}(q) = Z^{(1)''} \otimes Z^{(2)''} \otimes Z^{(3)''} \otimes \cdots \otimes Z^{(N)''} / \sqrt{d},$$

$$\tilde{M}^{ZX}(q) = Z^{(1)'''} \otimes Z^{(2)'''} \otimes Z^{(3)'''} \otimes \cdots \otimes Z^{(N)'''} / \sqrt{d},$$

$$(2)$$

with

$$Z^{(i)'} = \cos(q(i-i_0))X + \sin(q(i-i_0))Y,$$

$$Z^{(i)''} = \cos(q(i-i_0))Y + \sin(q(i-i_0))Z,$$

$$Z^{(i)'''} = \cos(q(i-i_0))Z + \sin(q(i-i_0))X,$$

where N qubits (or sites) are supposed to be arranged along the x-axis at equal intervals, indexed by i = 1, 2, ..., N. Here, q and i_0 represent the pitch and origin of the spiral structure of the measurement axis (see Fig. 1b). Measuring a spiral operator, say $\tilde{M}^{XY}(q)$, on a given quantum state, or equivalently measuring $Z^{(i)'}$ on each qubit, can be carried out as follows: First, Z-axis rotation gates $R_Z(\theta_i)$ are applied to every qubit with lin-

early varying angles with pitch q: $\theta_i = -q(i-i_0)$. Subsequently, the X-basis measurements are performed for all the qubits by applying the Hadamard gates to them, followed by measurements in the computational basis (Z-basis) in a standard way. The other spirals, $\tilde{M}^{YZ}(q)$ and $\tilde{M}^{ZX}(q)$, can also be measured similarly by applying additional uniform gates to change the spiral plane into the xy-plane before the $R_Z(\theta_i)$ rotations.

One of the advantages of this procedure is that it can be implemented without the need for complicated single-site addressing. For example, in systems like trapped ions or cold atoms, where the qubit states are typically defined by the magnetic sublevels of an atom or ion, the spiral rotation around the Z-axis can be achieved by applying a magnetic-field gradient whose strength varies linearly as a function of the site index i, with i_0 as the origin:

$$H_{\text{grad}} = -\frac{B}{2} \sum_{i} (i - i_0) Z_i, \qquad (3)$$

where O_i denotes the operator O acting on site i, for a short time interval of $\Delta t = q/B$. The spiral measurement setups with three different planes (shown in Fig. 1a) can then be prepared by combining this with globally uniform $\pi/2$ Rabi pulses [29–31]. This process can also be viewed as the inverse of creating a spin-spiral state, starting from the initial "all-up" state [32–36].

By tuning the pitch q through manipulating the strength B and/or application time Δt of the field gradient, different measurement setups can be prepared for each spiral plane. When denoting the number of different pitch angles by n_q , the number of independent experimental setups is $3n_q$, where the factor of 3 comes from the three spiral planes. For each setup, $2^{N}-1$ mutually independent expectation values can be obtained, as it is possible to choose whether to include the measurement of each individual qubit in the calculation of the multi-site correlation functions. In other words, from a single setup, say $\tilde{M}^{XY}(q)$ with a specific q, one can simultaneously obtain $\langle \tilde{M}^{XY}(q) \rangle$ and all the correlation functions where any of its Z_i 's are replaced with I. We denote the corresponding operators by $\tilde{M}_{\mathbf{a}}^{\alpha\beta}(q)$, where $\alpha\beta = XY, YZ, ZX$ and $\mathbf{a} \in \{0,1\}^N$ is a multi-index indicating the positions of the identity matrices (labeled by 0), e.g., $\tilde{M}^{XY}_{(1,0,\dots,0)}(q) = Z^{(1)\prime} \otimes I \cdots \otimes I$ $I/\sqrt{d}, \ \tilde{M}^{YZ}_{(1,1,0,\dots,0)}(q) = Z^{(1)''} \otimes Z^{(2)''} \otimes I \cdots \otimes I/\sqrt{d},$ $\tilde{M}^{ZX}_{(1,\dots,1)}(q) = Z^{(1)'''} \otimes \cdots \otimes Z^{(N)'''}/\sqrt{d} = \tilde{M}^{ZX}(q), \text{ etc.}$ Note that this family includes the product of only identities at all sites, which contains no information. Consequently, the number of measurements that can be obtained from the three spiral bases with n_q different pitch angles is, in total, $\sim 3n_q 2^N$, which can be made comparable to $\mathcal{O}(rN^22^N)$, the required number of Pauli measurements for successful compressed sensing [20], by choosing a sufficiently large n_a .

Here, it should be noted that the spiral operators

 $\{\tilde{M}_{\mathbf{a}}^{\alpha\beta}(q)\}$ present a fraction of non-orthogonal pairs and may contain some linear dependencies (for some choices of q's), unlike the Pauli basis (1). Additionally, the spiral basis is "structured," whereas the random choice from Pauli measurements is not. Thus, it is not trivial to establish that compressed sensing will also work effectively with spiral measurements, as will be demonstrated below. Although the examples provided here consider qubit arrays arranged in a straight line, it is straightforward to extend this approach to two or more dimensions by employing a pitch vector q.

Numerical tests

To demonstrate the efficiency and accuracy of the spiral QST, we test the reconstruction of random pure states (r=1) and rank-3 mixed states (r=3). For the pitch angle q, we employ $n_q=2N$ values with intervals of π/N , defined as

$$q = \frac{\pi}{N}l \ (l = -N + 1, -N + 2, \dots, N),$$
 (4)

and the origin (zero point) of the field gradient is set to the center of the chain:

$$i_0 = \begin{cases} N/2 & \text{for odd } N, \\ (N+1)/2 & \text{for even } N. \end{cases}$$
 (5)

The above parameters, while reasonable from a physical standpoint, are by no means the only possible choice. We utilize the singular value thresholding (SVT) method [20, 37] for compressed sensing, sampling expectation values of spiral operators in the set $\{\tilde{M}_{\mathbf{a}}^{\alpha\beta}(q)\}$ associated to randomly chosen pitch angles from Eq. (4) (see Methods). Target states ρ are generated by randomly selecting from the Haar measure on a $d \times r$ -dimensional system $(d=2^N)$ and tracing out the r-dimensional ancilla. To model typical noise during the preparation of the target state, we add depolarizing noise of strength γ after generating the target states as $\rho \to (1-\gamma)\rho + \gamma I^{\otimes N}/d$. We also account for measurement noise modeled by Gaussian fluctuations with standard deviation σ in calculating expectation values for each measurement: $\langle \tilde{M}_{\mathbf{a}}^{\alpha\beta}(q) \rangle \rightarrow$ $\mathcal{N}(\mu = \langle \tilde{M}_{\mathbf{a}}^{\alpha\beta}(q) \rangle, \sigma)$

For evaluating the accuracy of the state reconstruction, we use the fidelity

$$F(\rho_1, \rho_2) = \text{Tr}\left(\sqrt{\sqrt{\rho_1}\rho_2\sqrt{\rho_1}}\right)^2 / \text{Tr}(\rho_1)\text{Tr}(\rho_2)$$

and the trace distance

$$T(\rho_1, \rho_2) = ||\rho_1 - \rho_2||_1/2,$$

where $||A||_1 \equiv \text{Tr}(\sqrt{A^{\dagger}A})$. These metrics take values 1 and 0, respectively, if and only if the two states ρ_1 and ρ_2 are identical. In Figs. 2a and 2b, we present

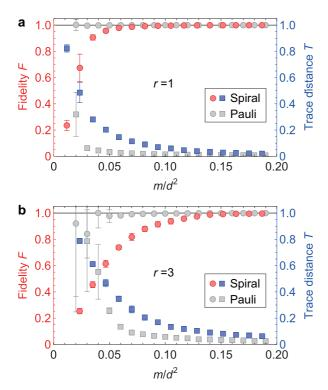


FIG. 2. Numerical tests of spiral QST. Sample-averaged fidelity and trace distance for compressed-sensing tomography of (a) random pure states (rank r=1) and (b) random mixed states (rank r=3) of 8 qubits, plotted as functions of the number of measurements m scaled by $d^2=4^8$. The sampled states include 5 percent depolarizing noise and measurement Gaussian statistical noise with a standard deviation of $\sigma=0.1/d$. Spiral and Pauli measurements are compared in each case. For r=3, the results of Pauli-based tomography were also reported in previous work [20].

 $F(\rho, \rho^{\rm rec})$ and $T(\rho, \rho^{\rm rec})$ between the target state ρ and the reconstructed state $\rho^{\rm rec}$ for pure and mixed states, respectively, of N=8 qubits, plotted as functions of the number of spiral measurements (expectation values), m, used in the SVT algorithm, expressed in units of d^2 . The results include noise levels corresponding to $\gamma=0.05$ and $\sigma=0.1/d$, matching those used in the demonstrations with Pauli-basis measurements in Ref. [20].

As seen from the results for r=1, the performance of spiral QST is comparable to (though slightly worse than) the conventional Pauli-basis compressed sensing [20]. The fidelity and trace distance indicate that the state reconstruction is very successful with only about 10 percent of a tomographically complete set of measurements. For mixed states with rank r=3, the results are also notable. Given that spiral measurements do not require precise single-site addressing nor a large number of experimental setups, this outcome highlights the practicality of our approach. Building on these results for random quantum states, we now aim to explore more realistic

scenarios reflecting actual experimental conditions in the remainder of the paper.

Simulation of typical experimental situations

Quantum state reconstruction for large-scale systems is especially critical in quantum simulations of, e.g., condensed-matter physics and quantum field theory, where understanding the behavior of the ground state as it approaches the thermodynamic or continuum limit is essential. In this subsection, we focus on simulating the spiral QST for a more specific experimental scenario. The target state will be the ground state of the prototypical spin-1/2 Heisenberg chain with open boundary conditions, described by the Hamiltonian

$$\mathcal{H} = \sum_{i=1}^{N-1} \sum_{p} J_p \left(X_i X_{i+p} + Y_i Y_{i+p} + Z_i Z_{i+p} \right), \quad (6)$$

where J_p represents the spin-exchange coupling between the p-th nearest neighbors.

The spin-1/2 Heisenberg model, a foundational model for studying quantum magnetism, has been realized in the strong interaction regime of systems consisting of two-component ultracold Fermi [30, 31, 38] or Bose [29, 35, 36, 39] atoms trapped in an optical lattice. Antiferromagnetic correlations have been observed in both one [38] and two [30, 31, 40] dimensions using spin-selective imaging with a quantum-gas microscope (QGM) [41], which enables site-resolved longitudinal (Zbasis) measurements. The correlation length of the observed antiferromagnetic correlations extends to approximately 10 sites in Ref. [30]. Transverse (X- or Y-basis) measurements are also possible by applying a global $\pi/2$ rotation before imaging [30, 31]. In these typical opticallattice systems, however, the complete reconstruction of density matrices, which conventionally requires siteresolved rotations of spin directions, has not yet been achieved, partly due to the short lattice spacing imposed by the laser wavelength used to form the optical lattice.

Below, we numerically simulate the spiral compressedsensing QST for Heisenberg spin systems, assuming that spiral measurements are implemented through the combined application of a magnetic-field gradient $H_{\rm grad}$ as in Eq.(3) [34–36] and global $\pi/2$ Rabi pulses [29–31], followed by Z-basis QGM measurements. To account for potential experimental errors beyond the abstract noise models parameterized by γ and σ in the previous subsection, we consider more concrete scenarios. In realistic experimental settings, a significant source of measurement noise could arise from fluctuations in the zero point of the magnetic field gradient, modeled as $-B(i-i_0) \rightarrow -B(i-i_0-\delta_{\rm zp})$, where $\delta_{\rm zp}$ represents the zero-point displacement in units of the lattice spacing (see Fig. 3a). This displacement leads to an unwanted

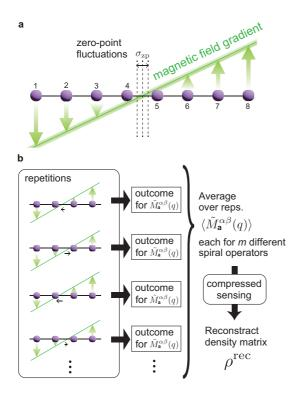


FIG. 3. Magnetic field gradient method for spiral QST. a Magnetic field gradient used to create spiral-spin settings. A typical experimental noise arises from fluctuations in the strength of the magnetic field over time. These fluctuations cause variations in the zero point of the gradient, modeled as Gaussian fluctuations with a mean of 0 and a standard deviation $\sigma_{\rm zp}$ (in units of lattice spacing). b Protocol for numerical simulations of spiral QST with magnetic field gradient. We simulate a realistic experimental process to measure observables by averaging the outcomes over many shots of repeatedly prepared target states for each experimental setting of spiral plane $\alpha\beta=XY,YZ,$ or ZX and pitch q. Each repetition is subject to fluctuations in the magnetic field gradient, introducing noise into the expectation values of the spiral operators.

phase shift in the spiral structures, causing the experimentally obtained values to correspond to spiral operators with $q(i-i_0)$ [Eq. (2)] replaced by $q(i-i_0-\delta_{\rm zp})$. We assume that $\delta_{\rm zp}$ is Gaussian distributed with a mean of 0 and a standard deviation $\sigma_{\rm zp}$. It should also be noted that accurately estimating expectation values requires a sufficiently large number of repetitions of the same measurements for each spiral setting. For each experimental setup — defined by a specific spin-spiral plane and pitch angle q — we simulate multiple QGM shots, each affected by the zero-point fluctuations of the magnetic field gradient as described above. An adequate number of repetitions is necessary to capture the quantum nature of the state, particularly the quantum fluctuations inherent in measuring each spiral operator.

First, we consider the test case of the ground state $|\Psi_0\rangle$

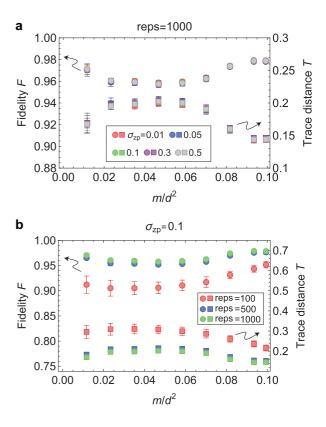


FIG. 4. Spiral QST for the ground state of the NN Heisenberg chain. Sample-averaged fidelity and trace distance for spiral compressed-sensing QST of the ground state of the 8-site Heisenberg chain with NN antiferromagnetic spin-exchange coupling, plotted as functions of the number of measurements m scaled by $d^2 = 4^8$. In (a), the results for different amplitudes of magnetic field fluctuations $(\sigma_{zp} = 0.01, 0.05, 0.1, 0.3, 0.5)$ are compared, with the number of repetitions for evaluating each expectation value fixed at reps = 1000. In (b), the results for different numbers of repetitions (reps = 100, 500, 1000) are compared, with the amplitude of magnetic field fluctuations fixed at $\sigma_{zp} = 0.1$. We adopt the strategy of progressively including expected relevant pitch angles; the data points with the fewest measurements correspond to the spiral QST with l = 0, followed by l = 0, 1, l = 0, 1, 2, and so on.

of the N=8 Heisenberg model (6) with only nearestneighbor (NN) antiferromagnetic coupling ($J_1=1$ and $J_{p\neq 1}=0$), which can easily be computed using the exact diagonalization method. For highly symmetric states, such as the ground state of typical condensed-matter Hamiltonians, the majority of the QST weight is expected to concentrate on spiral operators associated with a limited number of pitch angles. This observation suggests a natural strategy: constructing an expansion that prioritizes the most relevant pitch angles and planning the experiment based on this hierarchy. Accordingly, we perform spiral QST by progressively including pitch angles from the set defined in Eq. (4), starting with l=0, followed by l=0,1, l=0,1,2, and so on (see Methods for an analysis of relevant pitch angles).

In Fig. 4a, we present the fidelity and the trace distance between the target state $\rho = |\Psi_0\rangle\langle\Psi_0|$ and the reconstructed state ρ^{rec} obtained via the spiral QST, with the number of repetitions (denoted by "reps") fixed at reps = 1000 for evaluating each expectation value. We compare the results for different amplitudes of magnetic field fluctuations ($\sigma_{zp} = 0.01, 0.05, 0.1, 0.3, 0.5$); other sources of noise are absent. First, we observe that the dependence on $\sigma_{\rm zp}$ is quite weak within the range $\sigma_{\rm zp} = 0.01$ -0.5. The fluctuations with $\sigma_{\rm zp} = 0.01$ roughly corresponds to an experimental accuracy of 10 µGauss, which, while attainable, is challenging. The results suggest that such extremely precise control is not required in our protocol, at least under the assumption of a symmetric zero-point distribution (such as the Gaussian). Second, our "relevant-pitch-angles" strategy appears to be highly effective. The fidelity reaches approximately 0.98 for $m/d^2 \approx 0.1$, which corresponds to only 20-30 independent measurement setups, considering that one can obtain $d=2^N$ independent correlation functions from each experimental setup. The data points with the fewest measurements correspond to the results obtained by using just $m = 3 \times 2^8 - 2$ expectation values, based only on merely three experimental setups of uniform X-, Y-, and Z-measurements (i.e., l = 0 or q = 0) in the SVT method. This condition already achieves very good fidelity and trace distance, likely due to the simplicity of the ground state of the NN Heisenberg model. Interestingly, the fidelity decreases (and the trace distance increases) when additional measurements are included in the small m/d^2 range; this may be simply due to the possibility that a better optimization of the SVT algorithm for l = 0 was achieved in our attempts, but further clarifications would be worthwhile.

In Fig. 4b, we compare the results obtained by varying the number of repetitions for each experimental setting (i.e., the number of QGM shots after each unitary transformation corresponding to spiral operators defined by a specific pitch angle q and spin plane) while keeping the amplitude of magnetic field fluctuations fixed at $\sigma_{\rm zp}=0.1$. We observe that this dependence is significant, at least below a certain threshold, although this sensitivity is a general issue for QST. Our results suggest that reps $\gtrsim 500$ is required to achieve convergence.

We have so far presented the test case of the NN Heisenberg model. As shown above, in this case, the uniform measurements (l=0 or q=0) seem to provide the major contributions to the QST of the ground state. However, this is not always the case. To demonstrate this, we now discuss another simple example where the so-called Dzyaloshinskii-Moriya (DM) interaction

$$-D\sum_{i=1}^{N-1} (X_i Y_{i+1} - Y_i X_{i+1}), \qquad (7)$$

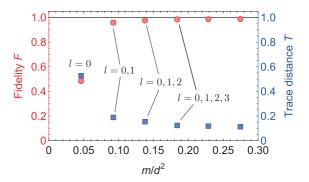


FIG. 5. Spiral QST for the ground state of the NN Heisenberg + DM chain. Sample-averaged fidelity and trace distance for spiral compressed-sensing QST of the ground state of the 6-site Heisenberg chain with NN ferromagnetic spin-exchange coupling and DM interactions of equal strength, plotted as functions of the number of measurements m scaled by $d^2 = 4^6$. The amplitude of magnetic field fluctuations and the number of repetitions for evaluating each expectation value are fixed at $\sigma_{\rm zp} = 0.1$ and reps = 500, respectively. The data points with the fewest measurements correspond to the spiral QST with l = 0, followed by l = 0, 1, l = 0, 1, 2, and so on.

exists in addition to the NN Heisenberg coupling. The DM interactions are known to induce non-collinear spin structures, expected to change the most relevant pitch angles in the spiral QST.

In Fig. 5, we present the results for the ground state of the N=6 Heisenberg + DM chain with $D=-J_1=1$ and $J_{p\neq 1}=0$, adopting the same sequence of pitch angles as in the previous case without DM interactions. As seen in the figure, uniform measurements with l=0 alone are insufficient for accurately reconstructing the ground state in this case. The DM interaction introduces additional complexities, requiring the inclusion of finite pitch angles to capture the non-collinear spin correlations present in the ground state. Specifically, we identified the most relevant pitch angle (taken individually) in this case as l=3 or $q=\pi/2$ (see Methods).

For larger-size system realized in experiments, convergence might be achieved with fewer measurements by employing a strategy that prioritizes the most relevant pitch angles, guided by simulations on smaller systems. Nevertheless, as demonstrated in Fig. 5, the compressed sensing with the SVT method already performs remarkably well, even when the most relevant pitch angle (l=3 in this case) is not explicitly included.

Detection of entanglement measures

One of the primary purposes of reconstructing full density matrices, rather than merely measuring several physical observables, is to extract entanglement measures from the quantum state. Key entanglement measures include the von Neumann entanglement entropy,

$$S_{\text{vN}}(\rho_A) = -\text{Tr}\left(\rho_A \log \rho_A\right),\tag{8}$$

and the Rényi entanglement entropy (indexed by α),

$$S_{\alpha}(\rho_A) = \frac{1}{1 - \alpha} \log \operatorname{Tr} \left(\rho_A^{\alpha} \right), \tag{9}$$

for the reduced density matrix $\rho_A \equiv \text{Tr}_{\bar{A}}(\rho)$ of subsystem A, when the whole system is in a pure quantum state. Here, $\operatorname{Tr}_{\bar{A}}(\cdot)$ denotes the partial trace with respect to the complement of A. The experimental detection of the entanglement entropy is of paramount importance as it provides a versatile and precise measure of quantum correlations across various physical contexts. In condensed matter physics, it is instrumental in identifying quantum critical points [42, 43] and topological order [44, 45]. In quantum field theory, it reveals underlying structural properties, including the central charge and operator content, through its relationship with the entanglement spectrum [46, 47]. Moreover, entanglement entropy is deeply connected to black hole entropy in gravitational theory [48, 49] and serves as a crucial indicator of information spread and thermalization processes in quantum thermodynamics [50, 51].

Despite their critical importance, experimentally detecting entanglement measures remains challenging, particularly in large-scale systems. Direct measurements of entanglement have been rare, especially in more extensive systems. For instance, in cold-atom systems, while the second Rényi entanglement entropy $S_2(\rho_A)$ has been measured by letting two identical copies of the quantum state in a Bose–Hubbard system interfere, such measurements have so far been implemented in systems with a modest number of sites [50, 52].

We now demonstrate how entanglement measures in a quantum state can be extracted using spiral QST, which has the potential to overcome the challenge. Notably, to obtain the reduced density matrix ρ_A via QST, it is not necessary to first reconstruct the entire pure state and then take a partial trace. Instead, the QST process can be applied directly to the measurement outcomes from the targeted subsystem A. To illustrate, we perform numerical simulations as follows: We consider a spin chain of length N = 14, assumed to be prepared in the ground state $|\Psi_0\rangle$ of the Heisenberg model (6), discussed in the previous subsection. Focusing on a subsystem A consisting of sites form i=1 to $i=N_A$ [see Fig. 6a], we simulate the reconstruction of the reduced density matrix $\rho_A^{\rm rec}$ on A via the spiral compressed-sensing QST. The von Neumann and Rényi entanglement entropies are then calculated from the reconstructed ρ_A^{rec} , and compared with their theoretical values.

A priori, it is not clear whether spiral QST (or, more generally, compressed sensing) is suitable for a reduced

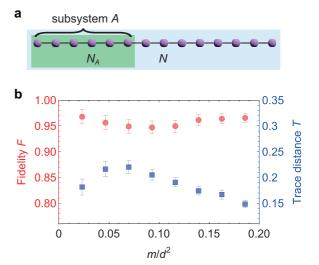


FIG. 6. Spiral QST for the reduced density matrix. a Illustration of the bipartition of a system with N sites into subsystem A, consisting of N_A sites, and its complement \bar{A} . b Sample-averaged fidelity and trace distance for spiral compressed-sensing QST of the reduced density matrix $\rho_A = \text{Tr}\bar{A}(\rho)$, where $N_A = 7$, plotted as functions of the number of measurements m scaled by $d^2 = 4^7$. The full density matrix ρ corresponds to the ground state of the 14-site Heisenberg chain with NN antiferromagnetic spin-exchange coupling. The amplitude of magnetic field fluctuations and the number of repetitions for evaluating each expectation value are fixed at $\sigma_{\rm zp} = 0.1$ and reps = 500, respectively. The data points with the fewest measurements correspond to the spiral QST with l=0, followed by l=0,1, l=0,1,2, and so on.

density matrix, as it typically represents a mixed state. Therefore, we begin by comparing ρ_A^{rec} with the theoretical reduced density matrix ρ_A , which is obtained by tracing out the complement of A from $\rho = |\Psi_0\rangle\langle\Psi_0|$. In Fig. 6b, we present the fidelity and trace distance between these matrices, with the subsystem size set to $N_A = 7$ (half of the entire system). We also consider various levels of magnetic-field fluctuations, with the number of repetitions for expectation value calculations fixed at reps = 500. The results demonstrate that spiral QST is indeed effective also for the reduced density matrix, exhibiting a similar behavior to the case shown in Fig. 4. This can be attributed to the strong hierarchy of eigenvalues, where a few dominant ones significantly outweigh the others, a characteristic commonly observed in physical systems, which renders this reduced density matrix effectively low-rank.

Now let us move on to the entanglement measures given in Eqs.(8) and (9). In Figs. 7a-c, we present the sublattice-size N_A dependence of $S_{\rm vN}(\rho_A)$, $S_2(\rho_A)$, and $S_4(\rho_A)$, respectively, obtained from the reconstructed reduced density matrix $\rho_A^{\rm rec}$, for the case of $\sigma_{\rm zp}=0.1$ and reps = 500, alongside the theoretical values. The target

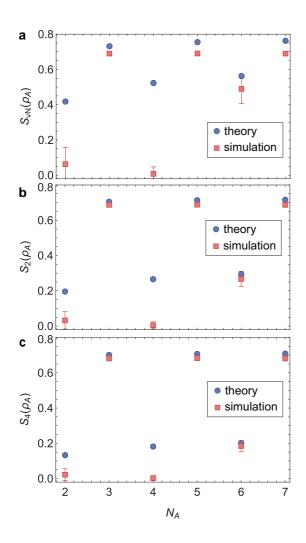


FIG. 7. Entanglement entropies extracted by spiral QST for the NN Heisenberg chain. (a) von Neumann entropy $S_{\text{vN}}(\rho_A)$, (b) the second R'enyi entropy $S_2(\rho_A)$, and (c) the fourth R'enyi entropy $S_4(\rho_A)$ of the reduced density matrix ρ_A for the ground state of the 14-site Heisenberg chain with NN antiferromagnetic spin-exchange coupling, plotted as functions of the subsystem size N_A . We compare the values extracted from the reconstructed ρ_A^{rec} via spiral QST with l=0 to the theoretical reference values. The amplitude of magnetic field fluctuations and the number of repetitions for evaluating each expectation value are fixed at $\sigma_{\text{zp}}=0.1$ and reps = 500, respectively.

state is a subsystem of size N_A of the 14-site NN antiferromagnetic Heisenberg chain $(J_1 = 1 \text{ and } J_{p\neq 1} = 0)$ in its ground state. For the reconstruction, we used only the measurements with l = 0 $(m = 3 \times 2^{N_A} - 2)$, as the fidelity and trace distance are already sufficiently high and low, respectively, as seen in Fig. 6b.

First, we notice that the agreement between the values obtained from the reconstructed reduced density matrix and the theoretical ones is excellent for odd values of N_A , demonstrating the effectiveness of our spiral QST scheme in extracting entanglement properties of quan-

tum states. However, for even values of N_A , the reconstructed $S_{\rm vN}(\rho_A)$ and $S_{\alpha}(\rho_A)$ are significantly underestimated. Notably, for $N_A=2$ and 4, it is incorrectly evaluated as $S_{\rm vN}, S_{\alpha}(\rho_A)\approx 0$, which would imply that subsystems A and \bar{A} are separable.

This discrepancy is a consequence of the inherently weak entanglement when the system is partitioned into subsystems with even numbers of sites, a feature linked to the properties of the finite-size antiferromagnetic ground state considered here. Importantly, this issue does not arise from the spiral measurements but rather from the compressed sensing approach via the SVT method. Compressed sensing tends to lose information about the smaller eigenvalues of the reduced density matrix. For even N_A , in this case, the eigenvalues of the reduced density matrix comprise a dominant one and the rest, which are at least one order of magnitude smaller. The compressed sensing procedure tends to erase these smaller contributions, almost "purifying" the reduced state in the subsystem and thereby misrepresenting the true entanglement structure.

Although the compressed sensing method has the aforementioned shortcoming, it may not pose a widespread practical problem. This issue, in fact, arises only in cases of very small entanglement between two subsystems, and such situations can be identified from the extracted entanglement entropies themselves.

Moving beyond the previous simple model, we now demonstrate a more interesting case with antiferromagnetic NN coupling $J_1 > 0$ and next-nearest-neighbor (NNN) coupling $J_2 > 0$. These interactions compete with each other, leading to frustrations among the spins, which is expected to induce a larger entanglement in the ground state. In experiments with optical lattices, such a model can be realized by arranging the laser beams in a way that creates a zig-zag chain configuration [53]. Note that the zig-zag structure does not interfere with the procedure involving a magnetic field gradient along the chain direction.

We present the results for $J_1 = J_2 = 1$ and $J_{p\neq 1,2} = 0$ in Figs. 8a-c. Although the von Neumann entropy still proves to be quite challenging due to the logarithmic weighting that amplifies the errors, these plots reveal how well the spiral QST captures the entanglement properties of the ground state of quantum many-body systems. These demonstrations provide valuable insights into the effectiveness of the method in important and interesting scenarios, such as frustrated quantum systems.

DISCUSSION

We have proposed and demonstrated an efficient method for quantum state reconstruction using compressed sensing based on spiral measurements. This method does not require individual single-qubit address-

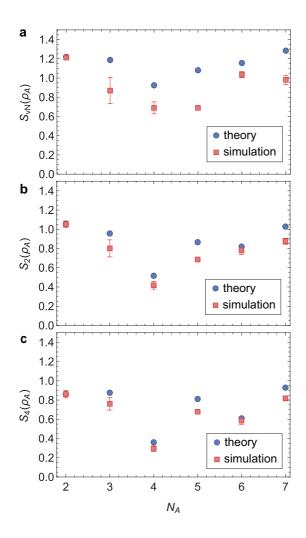


FIG. 8. Entanglement entropies extracted by spiral QST for the frustrated NN+NNN Heisenberg chain. (a) von Neumann entropy $S_{\rm vN}(\rho_A)$, (b) the second R'enyi entropy $S_2(\rho_A)$, and (c) the fourth R'enyi entropy $S_4(\rho_A)$ of the reduced density matrix ρ_A for the ground state of the 14-site Heisenberg chain with frustrated NN and NNN antiferromagnetic spin-exchange coupling, plotted as functions of the subsystem size N_A . We compare the values extracted from the reconstructed $\rho_A^{\rm rec}$ via spiral QST with l=0 to the theoretical reference values. The amplitude of magnetic field fluctuations and the number of repetitions for evaluating each expectation value are fixed at $\sigma_{\rm zp}=0.1$ and reps = 500, respectively.

ing, yet our numerical simulations on random target states showed accuracy comparable to that of traditional Pauli measurements. A key advantage of our spiral QST approach is its scalability: different measurement setups with varying spiral pitch angles can be achieved simply by adjusting the application time or magnetic field strength using a single, globally acting magnetic field generator. Unlike conventional Pauli measurements, which require increasingly complex one-by-one qubit addressing as the system size grows, spiral QST remains efficient and prac-

tical as quantum platforms continue to scale. This scalability advantage becomes particularly significant as quantum systems expand in size and complexity. Our method is particularly effective for systems where single-qubit addressing is challenging and prohibitively expensive, making it a versatile tool for a broad range of quantum systems.

In addition, the spiral QST method has proven robust against realistic noise sources. When applied to the ground state of specific Hamiltonians, such as the Heisenberg model, our method maintains its effectiveness even in the presence of characteristic experimental inaccuracies. For instance, we have considered scenarios with realistic magnetic field fluctuations and a finite number of measurement repetitions, demonstrating that spiral QST can still faithfully reconstruct the quantum state. This robustness is crucial for practical implementations, where noise and errors are inevitable. Furthermore, the spiral QST approach is suitable for extracting entanglement measures, a key objective of QST in quantum simulations of various fields of physics. The accurate determination of entanglement measures such as von Neumann and Rényi entropies is vital, as these quantities provide deep insights into the quantum correlations and properties of the system.

Despite significant advances, quantum processors are still in a developmental phase, with continuous improvements in error correction and fault tolerance as they progress toward fully scalable and general-purpose quantum computing [54]. During this period of transition, quantum processors are proving their remarkable ability to simulate complex physical systems, demonstrating their practical utility and potential [55-66]. The present work not only illustrates the practical application of spiral QST, but also provides a framework for overcoming the experimental difficulties associated with direct measurements of entanglement in large-scale systems. This capability will contribute to a comprehensive understanding of quantum systems and foster interdisciplinary research by bridging condensed matter physics, quantum field theory, gravitational theory, quantum thermodynamics, and other fields through the lens of quantum information science.

METHODS

Singular value thresholding

The quantum compressed sensing protocol [21] is aimed at reconstructing a target low-rank density matrix ρ from an under-complete set of tomographic data, namely a set of expectation values of linearly independent operators (measurement operators). Mathematically, the problem is formulated in terms of a matrix variable σ as the minimization of $||\sigma||_1$, where $||A||_1 \equiv \text{Tr}(\sqrt{A^{\dagger}A})$ is

the trace norm (or nuclear norm), subject to $\text{Tr}(\sigma) = 1$ and $\text{Tr}(\sigma w_a) = \text{Tr}(\rho w_a)$, $a = 1, \ldots, m$, where $\{w_a\}$ are the measurement operators used. We denote the outcome of this problem as ρ^{rec} , the reconstructed density matrix.

In practical numerical calculations, one employs the singular value thresholding (SVT) algorithm [37] to minimize $\tau ||\sigma||_1 + ||\sigma||_2^2/2$ subject to the above constraints. Clearly this reduces exactly to the minimization of the trace norm for $\tau \to \infty$, but in actual implementations it is enough to take a sufficiently large, but finite, τ ; throughout this work $\tau = 5$.

Target quantum states are generated as follows. Pure states of dimension d are simply obtained by applying a random unitary matrix drawn from the Haar measure on SU(d) to a fixed reference state. Mixed states of rank r are obtained by first generating a Haar-random pure state in $d \times r$ dimensions and then partial-tracing over the auxiliary r degrees of freedom; this induces a natural measure on the space of rank-r states [67-69]. An efficient way to reach the same result is generating a random $d \times r$ matrix G from the Ginibre ensemble ¹ and then defining the target state as $\rho = GG^{\dagger}/\text{Tr}(GG^{\dagger})$. Finally, the ground states of the Hamiltonians described in the text are calculated by exact diagonalization; the reduced density matrices are then computed via partial tracing over the complement of the subsystem of interest. We have included a component of depolarizing noise to the random states as described in Results to mimic the inaccuracies that may normally occur in the preparation of an actual quantum state; we have not done that for the Hamiltonian ground states and related reduced density matrices, since we intend to focus on the fluctuations of the measurement processes involving application of magnetic field gradients and QGM.

Our SVT codes are tailored to the use of the spiral operators $\{\tilde{M}_{\mathbf{a}}^{\alpha\beta}(q)\}$ as measurement operators. Let us mention that this set is not orthogonal, but "almost" orthogonal, in the sense that the number of non-orthogonal pairs scales like $1/2^N$; it is however linearly independent, except for a few accidental duplications (up to a sign), $e.g\ \tilde{M}^{XY}(0) = X \otimes \cdots \otimes X = \pm \tilde{M}^{ZX}(\pi)$. These duplications, when they occur, are taken care of before the actual SVT calculation. In each simulation, a certain number n_q of pitch angles is chosen from the set in Eq. (4). This choice is random for the analysis of random states, whereas for the Hamiltonian ground states and related reduced density matrices we adopt the strategy of pitch angles described in the following subsection. For each chosen q we use all the 2^N-1 spiral operators in all of

the 3 spin planes. Note that our sets of measurements are therefore very structured, as opposed to the completely random sets pertaining to the original quantum compressed sensing algorithm [21].

The expectation values used in the QST of random quantum states are the subset of $\{{\rm Tr}(\rho \tilde{M}_{\bf a}^{\alpha\beta}(q))\}$ dictated by the choice of q's, with the addition of Gaussian fluctuations of width $\sigma=0.1/d$, as described in Results. In the simulation of the optical-lattice setting with QGM, the derivation of the input expectation values deserves a few more words. Upon the repeated preparation of a quantum state, a series of QGM snapshots naturally leads to the measurement of correlations in the Z basis, that is expectation values of the operators $\tilde{M}_{\bf a}^{ZX}(0)$. Let us consider that, given any family of operators $\tilde{M}_{\bf a}^{\alpha\beta}(q)$, there is a well-defined unitary transformation $U=U_1\otimes\cdots\otimes U_N$ such that $\tilde{M}_{\bf a}^{\alpha\beta}(q)=U\tilde{M}_{\bf a}^{ZX}(0)U^{\dagger}$ (U depends on $\alpha\beta$ and q, but we omit these indices for simplicity of notation). It follows that

$$\operatorname{Tr}(\rho \tilde{M}_{\mathbf{a}}^{\alpha\beta}(q)) = \operatorname{Tr}(\rho U \tilde{M}_{\mathbf{a}}^{ZX}(0) U^{\dagger})
= \operatorname{Tr}(U^{\dagger} \rho U \tilde{M}_{\mathbf{a}}^{ZX}(0)).$$
(10)

This means that the new expectation values can be obtained by operating on the target state with U^{\dagger} , namely $U^{\dagger}\rho U \equiv \rho'$. This is exactly what the optical (Rabi pulses) and magnetic (field gradient pulses) operations achieve. We include the Gaussian fluctuations adopted for the zero point of the magnetic field (see Results) into all our numerical implementations of U. At this stage, the diagonal elements of ρ' simply give a probability distribution for the QGM snapshots, e.g. ρ'_{11} is the probability of obtaining $|\uparrow \cdots \uparrow \downarrow \rangle$, etc. In the numerical simulations, we draw a sufficient number (denoted "reps") of snapshots from this distribution to evaluate each family of expectation values $\langle \tilde{M}_{2}^{\alpha\beta}(q) \rangle$.

For the details of the SVT routine itself we refer to the original paper [37]. Let us just recall that it is an iterative procedure and its convergence, at least in our applications, is extremely sensitive to the choice of an internal parameter, denoted δ , which can be seen as the "size" of an iteration step. The fine-tuning of δ as a function of system size, target states and n_q is crucial in order to obtain a good $\rho^{\rm rec}$; our best choices of δ for each case study are reported in Table I. The iteration can terminate either if a control condition is met or a maximum number of steps k_{max} is reached (see Table I). The control condition is $(\sum_{a=1}^{m} (\text{Tr}((\rho^{\text{rec}} - \rho)w_a))^2)^{1/2} < \epsilon$; we take $\epsilon = 10^{-1}$, except for the case of N = 6 Heisenberg+DM ground state (g.s.) where $\epsilon = 10^{-2}$. The output ρ^{rec} in general does not have unit trace (it is typically smaller) and therefore we normalize it a posteriori to have a bona fide density matrix, of which it is possible to calculate fidelity and trace distance with the target state ρ . Upon repeating the whole process a number s of times (see Table I), it is possible to extract a data point and its error

¹ The Ginibre ensemble is constituted by random complex matrices whose entries (both real and imaginary parts) are i.i.d. variables distributed according to the standard normal distribution $\mathcal{N}(0,1)$.

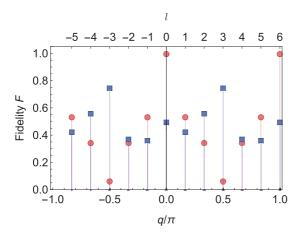


FIG. 9. **QST** weight of individual pitch angles. Fidelity for the state tomography of the ground state of typical spin Hamiltonians with only a single pitch angle $q = \pi l/N$ (l = -N + 1, -N + 2, ..., N), under ideal state preparation and spiral measurements conditions. Results are shown for the N = 6 antiferromagnetic Heisenberg chain with $J_1 = 1$, $J_{p\neq 1} = 0$, D = 0 (circle symbols) and the N = 6 ferromagnetic Heisenberg + DM chain with $D = -J_1 = 1$, $J_{p\neq 1} = 0$ (square symbols).

bar in Figs. 2-6, corresponding to the mean value and standard deviations of the sampled fidelity and trace distance. As for Figs. 7-8, a sample of $\rho^{\rm rec}$'s is produced in a similar way and their entanglement entropies are statistically analyzed.

Strategy of relevant pitch angles

The strategy of relevant pitch angles consists in selecting a subset of pitch angles that are most likely to contribute significantly to the quantum state's characterization, based on the system's symmetry and the expected distribution of "tomographic weight" among the q's in Eq. (4). By focusing on these relevant pitch angles, the spiral QST process becomes more efficient, as it prioritizes measurements that are more likely to yield important information about the quantum state. This approach reduces the number of necessary measurement setups, while still capturing the essential features of the state, especially for quantum states that exhibit a strong hierarchy in the weight of the various q's or certain symmetries that restrict the range of relevant pitch angles.

In a practical approach, one initially performs simulations on smaller systems using classical computers to identify which pitch angles are most significant. Once these key parameters are determined, they can be effectively applied to experiments on larger systems. This strategy ensures that the most relevant aspects of the quantum state are accurately captured in larger-scale implementations.

As examples, in Fig. 9, we show the QST weight for each pitch angle q for the ground states of the antiferromagnetic Heisenberg chain and the ferromagnetic Heisenberg + DM chain with N=6 sites, assuming ideal state preparation and measurements. The QST weight is evaluated using the fidelity between the exact density matrix obtained by the exact diagonalization and the one reconstructed with only a single pitch angle q, selected from Eq. (4).

For the Heisenberg chain, the spin symmetry of the system leads to additional periodicity and reflection symmetries as a function of q. While this behavior is specific to this system, many important quantum states in typical quantum many-body systems exhibit similar symmetries. Based on this observation, it is reasonable to begin QST with l=0, then expand sequentially to l=0,1, l=0,1,2, and so on for such symmetric systems.

On the other hand, in the presence of DM interactions, the tomographically dominant pitch angle shifts to a finite q. In this case (see Fig. 9's caption for the value of the couplings), the contribution of $q=\pi/2$ (which coincides with that of $q=-\pi/2$ due to a specific symmetry) appears to be dominant. Consequently, starting spiral QST from pitch angles around $q=\pi/2$ represents a clever and efficient strategy in such cases.

DATA AVAILABILITY

The data that support the findings of this study are available from the corresponding author upon reasonable request.

- * marmorini.giacomo@nihon-u.ac.jp
- † takeshi.fukuhara@riken.jp
- [‡] yamamoto.daisuke21@nihon-u.ac.jp
- Lloyd, S. Universal quantum simulators. Science 273, 1073–1078 (1996).
- Preskill, J. Quantum computing in the NISQ era and beyond. Quantum 2, 79 (2018).
- [3] Bharti, K. et al. Noisy intermediate-scale quantum algorithms. Rev. Mod. Phys. 94, 015004 (2022).
- [4] Georgescu, I. M., Ashhab, S. & Nori, F. Quantum simulation. Rev. Mod. Phys. 86, 153–185 (2014).
- [5] Altman, E. et al. Quantum simulators: Architectures and opportunities. PRX quantum 2, 017003 (2021).
- [6] Paris, M. & Rehacek, J. Quantum State Estimation. Lecture notes in physics (Springer, Berlin, Germany, 2004), 2004 edn.
- [7] Hawkes, P. W. Advances in imaging and electron physics. Advances in Imaging and Electron Physics (Academic Press, 2014).
- [8] Devoret, M. H. & Schoelkopf, R. J. Superconducting circuits for quantum information: an outlook. *Science* 339, 1169–1174 (2013).

$Target\ states\ /\ SVT\ parameters$	δ	k_{max}	s
Random pure (Fig. 2a)	1.5	100	25
Random rank=3 (Fig. 2b)	$ 4 for n_q \ge 12 48/n_q for 9 \le n_q \le 11 0.4(n_q - 8) + 5 for n_q \le 8 $	100	25
N = 8 NN Heisenberg g.s. (Fig. 4)	$0.3(-0.1 \ n_q \ +1.1)$	100	10
N = 6 NN Heisenberg+DM g.s. (Fig. 5)	$1/n_q$	150	10
NN Heisenberg, reduced (Figs. 6 and 7)	$1/n_q$ for $N_A = 2$ $0.5/n_q$ for $N_A = 3$ $0.7/n_q$ for $N_A = 4$ $1.3/n_q$ for $N_A = 5$ $2.2/n_q$ for $N_A = 6$ $2.5/n_q$ for $N_A = 7$	100	50
NN+NNN Heisenberg, reduced (Fig. 8)	$1/n_q$ for $N_A = 2$ $1.2/n_q$ for $N_A = 3$ $1.2/n_q$ for $N_A = 4$ $0.8/n_q$ for $N_A = 5$ $1.2/n_q$ for $N_A = 6$ $2.2/n_q$ for $N_A = 7$	100	10

TABLE I. Optimized SVT parameters δ , k_{max} for the various quantum states of interest in this work. s is the number of simulations per data point in the corresponding figures illustrating spiral QST results and related entanglement measures.

- [9] Wendin, G. Quantum information processing with superconducting circuits: a review. Rep. Prog. Phys. 80, 106001 (2017).
- [10] Kok, P. et al. Linear optical quantum computing with photonic qubits. Rev. Mod. Phys. 79, 135–174 (2007).
- [11] Blatt, R. & Roos, C. F. Quantum simulations with trapped ions. Nat. Phys. 8, 277–284 (2012).
- [12] Haffner, H., Roos, C. & Blatt, R. Quantum computing with trapped ions. *Phys. Rep.* 469, 155–203 (2008).
- [13] Adams, C. S., Pritchard, J. D. & Shaffer, J. P. Rydberg atom quantum technologies. J. Phys. B At. Mol. Opt. Phys. 53, 012002 (2020).
- [14] Browaeys, A. & Lahaye, T. Many-body physics with individually controlled rydberg atoms. *Nat. Phys.* 16, 132–142 (2020).
- [15] Gross, C. & Bloch, I. Quantum simulations with ultracold atoms in optical lattices. *Science* 357, 995–1001 (2017).
- [16] Schäfer, F., Fukuhara, T., Sugawa, S., Takasu, Y. & Takahashi, Y. Tools for quantum simulation with ultracold atoms in optical lattices. *Nat. Rev. Phys.* 2, 411–425 (2020).
- [17] Häffner, H. et al. Scalable multiparticle entanglement of trapped ions. Nature 438, 643–646 (2005).
- [18] Tóth, G. et al. Permutationally invariant quantum tomography. Phys. Rev. Lett. 105, 250403 (2010).
- [19] Schwemmer, C. et al. Experimental comparison of efficient tomography schemes for a six-qubit state. Phys. Rev. Lett. 113, 040503 (2014).
- [20] Gross, D., Liu, Y.-K., Flammia, S. T., Becker, S. & Eisert, J. Quantum state tomography via compressed sensing. *Phys. Rev. Lett.* **105**, 150401 (2010).
- [21] Gross, D. Recovering low-rank matrices from few coefficients in any basis. *IEEE Transactions on Information Theory* 57, 1548–1566 (2011).
- [22] Liu, Y.-K. Universal low-rank matrix recovery from pauli measurements. Advances in Neural Information Processing Systems 24, 1638–1646 (2011).

- [23] Kalev, A., Kosut, R. L. & Deutsch, I. H. Quantum tomography protocols with positivity are compressed sensing protocols. npj Quantum Inf. 1, 15018 (2015).
- [24] Cramer, M. et al. Efficient quantum state tomography. Nat. Commun. 1, 149 (2010).
- [25] Lanyon, B. P. et al. Efficient tomography of a quantum many-body system. Nat. Phys. 13, 1158–1162 (2017).
- [26] Xin, T. et al. Quantum state tomography via reduced density matrices. Phys. Rev. Lett. 118, 020401 (2017).
- [27] Kimura, T. Spiral magnets as magnetoelectrics. Annu. Rev. Mater. Res. 37, 387–413 (2007).
- [28] Rybakov, F. N., Borisov, A. B., Blügel, S. & Kiselev, N. S. New spiral state and skyrmion lattice in 3D model of chiral magnets. New J. Phys. 18, 045002 (2016).
- [29] Fukuhara, T. et al. Spatially resolved detection of a spinentanglement wave in a Bose-Hubbard chain. Phys. Rev. Lett. 115, 035302 (2015).
- [30] Mazurenko, A. et al. A cold-atom Fermi-Hubbard antiferromagnet. Nature 545, 462–466 (2017).
- [31] Brown, P. T. et al. Spin-imbalance in a 2D Fermi-Hubbard system. Science 357, 1385–1388 (2017).
- [32] Koschorreck, M., Pertot, D., Vogt, E. & Köhl, M. Universal spin dynamics in two-dimensional fermi gases. *Nat. Phys.* **9**, 405–409 (2013).
- [33] Bardon, A. B. et al. Transverse demagnetization dynamics of a unitary fermi gas. Science 344, 722–724 (2014).
- [34] Hild, S. et al. Far-from-equilibrium spin transport in heisenberg quantum magnets. Phys. Rev. Lett. 113, 147205 (2014).
- [35] Jepsen, P. N. et al. Spin transport in a tunable heisenberg model realized with ultracold atoms. Nature 588, 403– 407 (2020).
- [36] Jepsen, P. N. et al. Transverse spin dynamics in the anisotropic heisenberg model realized with ultracold atoms. Phys. Rev. X. 11, 041054 (2021).
- [37] Cai, J.-F., Candès, E. J. & Shen, Z. A singular value thresholding algorithm for matrix completion. SIAM J. Optim. 20, 1956–1982 (2010).

- [38] Boll, M. et al. Spin- and density-resolved microscopy of antiferromagnetic correlations in Fermi-Hubbard chains. Science 353, 1257–1260 (2016).
- [39] Sun, H. et al. Realization of a bosonic antiferromagnet. Nat. Phys. 17, 990–994 (2021).
- [40] Cheuk, L. W. et al. Observation of spatial charge and spin correlations in the 2D Fermi-Hubbard model. Science 353, 1260–1264 (2016).
- [41] Gross, C. & Bakr, W. S. Quantum gas microscopy for single atom and spin detection. *Nat. Phys.* 17, 1316–1323 (2021).
- [42] Osterloh, A., Amico, L., Falci, G. & Fazio, R. Scaling of entanglement close to a quantum phase transition. *Nature* 416, 608–610 (2002).
- [43] Eisert, J., Cramer, M. & Plenio, M. B. Colloquium: Area laws for the entanglement entropy. Rev. Mod. Phys. 82, 277–306 (2010).
- [44] Kitaev, A. & Preskill, J. Topological entanglement entropy. Phys. Rev. Lett. 96, 110404 (2006).
- [45] Wen, X.-G. Colloquium: Zoo of quantum-topological phases of matter. Rev. Mod. Phys. 89 (2017).
- [46] Calabrese, P. & Cardy, J. Entanglement entropy and quantum field theory. J. Stat. Mech. 2004, P06002 (2004).
- [47] Läuchli, A. M. Operator content of real-space entanglement spectra at conformal critical points. Preprint at https://arxiv.org/abs/1303.0741 (2013).
- [48] Kabat, D. Black hole entropy and entropy of entanglement. Nucl. Phys. B. 453, 281–299 (1995).
- [49] Solodukhin, S. N. Entanglement entropy of black holes. Living Rev. Relativ. 14, 8 (2011).
- [50] Kaufman, A. M. et al. Quantum thermalization through entanglement in an isolated many-body system. Science 353, 794–800 (2016).
- [51] D'Alessio, L., Kafri, Y., Polkovnikov, A. & Rigol, M. From quantum chaos and eigenstate thermalization to statistical mechanics and thermodynamics. Adv. Phys. 65, 239–362 (2016).
- [52] Islam, R. et al. Measuring entanglement entropy in a quantum many-body system. Nature 528, 77–83 (2015).
- [53] Zhang, T. & Jo, G.-B. One-dimensional sawtooth and zigzag lattices for ultracold atoms. Sci. Rep. 5, 16044 (2015).
- [54] Cai, Z. et al. Quantum error mitigation. Rev. Mod. Phys. 95, 045005 (2023).
- [55] Houck, A. A., Türeci, H. E. & Koch, J. On-chip quantum simulation with superconducting circuits. *Nat. Phys.* 8, 292–299 (2012).
- [56] Daley, A. J. et al. Practical quantum advantage in quantum simulation. Nature 607, 667–676 (2022).
- [57] Kim, Y. et al. Evidence for the utility of quantum computing before fault tolerance. Nature 618, 500–505 (2023).
- [58] Frey, P. & Rachel, S. Realization of a discrete time crystal on 57 qubits of a quantum computer. Sci. Adv. 8, eabm7652 (2022).
- [59] Mi, X. et al. Time-crystalline eigenstate order on a quantum processor. Nature 601, 531–536 (2022).
- [60] Google Quantum AI and Collaborators. Measurementinduced entanglement and teleportation on a noisy quan-

- tum processor. Nature 622, 481–486 (2023).
- [61] Weimer, H., Müller, M., Lesanovsky, I., Zoller, P. & Büchler, H. P. A rydberg quantum simulator. *Nat. Phys.* 6, 382–388 (2010).
- [62] Henriet, L. et al. Quantum computing with neutral atoms. Quantum 4, 327 (2020).
- [63] Gross, C. & Bloch, I. Quantum simulations with ultracold atoms in optical lattices. Science 357, 995–1001 (2017).
- [64] Barreiro, J. T. et al. An open-system quantum simulator with trapped ions. Nature 470, 486–491 (2011).
- [65] Blatt, R. & Roos, C. F. Quantum simulations with trapped ions. Nat. Phys. 8, 277–284 (2012).
- [66] Monroe, C. et al. Programmable quantum simulations of spin systems with trapped ions. Rev. Mod. Phys. 93 (2021).
- [67] Zyczkowski, K. & Sommers, H.-J. Induced measures in the space of mixed quantum states. *Journal of Physics* A: Mathematical and General 34, 7111 (2001).
- [68] Bengtsson, I. & Zyczkowski, K. Geometry of Quantum States: An Introduction to Quantum Entanglement (Cambridge University Press, 2006).
- [69] Miszczak, J. A. Generating and using truly random quantum states in mathematica. Computer Physics Communications 183, 118–124 (2012).

ACKNOWLEDGMENTS

We would like to thank S. Minagawa, H. Ozawa, Y. Kakihara, and K. Baba for useful discussions. The work of G. M. was supported by JSPS KAKENHI Grant No. 21H05185. The work of T. F. was supported by JSPS KAKENHI Grant No. 23K25830, JST ERATO Grant No. JPMJER2302, and JST Moonshot R&D Program Grant No. JPMJMS2269. The work of D. Y. was supported by JSPS KAKENHI Grant Nos. 21H05185, 23K22442, 23K25830, 24K06890, and JST PRESTO Grant Nos. JP-MJPR2118 and JPMJPR245D.

AUTHOR CONTRIBUTIONS

D.Y. designed and coordinated the project. G.M. developed the applications to entanglement measures, with additional input from D.Y. G.M. devised the algorithms, performed numerical simulations and analyzed the data. T.F. provided insights mainly from an experimental perspective. D.Y. primarily wrote the manuscript, with additional input from G.M. and T.F. All authors reviewed and approved the final version of the manuscript.

COMPETING INTERESTS

The authors declare no competing interests.