Quantum Simulation of Large *N_c* Lattice Gauge Theories

Anthony N. Ciavarella $o^{a,*}$ and Christian W. Bauer $o^{a,b}$

^a Physics Division, Lawrence Berkeley National Laboratory, Berkeley, California 94720, USA

^bDepartment of Physics, University of California, Berkeley, Berkeley, CA 94720

E-mail: anciavarella@lbl.gov, cwbauer@lbl.gov

A Hamiltonian lattice formulation of lattice gauge theories opens the possibility for quantum simulations of the non-perturbative dynamics of QCD. By parametrizing the gauge invariant Hilbert space in terms of plaquette degrees of freedom, we show how the Hilbert space and interactions can be expanded in inverse powers of N_c . At leading order in this expansion, the Hamiltonian simplifies dramatically, both in the required size of the Hilbert space as well as the type of interactions involved. Adding a truncation of the resulting Hilbert space in terms of local electric energy states we give explicit constructions that allow simple representations of SU(3) gauge fields on qubits and qutrits to leading order in large N_c .

The 41st International Symposium on Lattice Field Theory, 28 July 2024 University of Liverpool, Liverpool, United Kingdom

*Speaker

© Copyright owned by the author(s) under the terms of the Creative Commons Attribution-NonCommercial-NoDerivatives 4.0 International License (CC BY-NC-ND 4.0).



1. Introduction

Quantum computers offer the potential to explore the dynamics of strongly coupled gauge theories with computational resources that scale polynomially in the system size [1–7]. This is anticipated to enable first principle simulations of the inelastic scattering of hadrons, calculations of the QCD shear viscosity and other observables that involve real-time dynamics [3–6, 8]. The development of the first quantum computers has enabled exploratory studies of one-dimensional systems and small two-dimensional systems [9–32]. The quantum simulation of systems with multiple spacial dimensions has been limited by the complexity of implementing plaquette operators. This has motivated searches for more practical encodings of gauge fields onto quantum hardware.

In the study of $SU(N_c)$ gauge theories, it has proven fruitful to work in the large N_c limit and expand in powers of $1/N_c$ [33–37]. In this limit, the theory simplifies dramatically. This limit provides a starting point for a description of meson interactions and is an essential ingredient in the parton shower approximation [34, 35, 38, 39]. In this work, it will be shown how to combine a large N_c expansion with the Hamiltonian formulation of lattice gauge theories. This enables simplified encodings of the gauge fields onto discrete degrees of freedom which can be used in near-term quantum simulations.

2. Large N_c Counting

In the Hamiltonian formulation of $SU(N_c)$ lattice Yang-Mills, each link on the lattice has a Hilbert space spanned by states of the form $|U\rangle$ where $U \in SU(N_c)$. Alternatively, the Hilbert space can be described in terms of irreducible representations with basis states $|j, m_L, m_R\rangle$ where j specifies an irreducible representation, and $m_{L/R}$ represents a component of that representation associated with the left (right) side of that link. This irrep, also known as electric, basis is discrete which makes it suitable for use in quantum simulation. In this basis, the electric energy operator on each link is diagonal,

$$\hat{E}^2 |j, m_L, m_R\rangle = C(j) |j, m_L, m_R\rangle \quad , \tag{1}$$

where C(j) is the Casimir of the representation j and the matrix elements of the parallel transporters are given by

$$\left\langle j', m'_L, m'_R \middle| \hat{U}_{\alpha\beta} \middle| j, m_L, m_R \right\rangle = \sqrt{\frac{\dim(j)}{\dim(j')}} C^{j'm'_L}_{jm_L;F\alpha} C^{j'm'_R}_{jm_R;F\beta} \quad , \tag{2}$$

where $C_{Bb;Cc}^{Aa}$ is the Clebsch-Gordan coefficient for the representation A being formed by combining representations B and C, and F is the fundamental representation of the gauge group. Gauge invariant operators can be constructed by taking products of parallel transporters around some closed curve, i.e.,

$$\hat{U}_{C} = \prod_{l \in C} \sum_{s_{i}} \hat{U}_{s_{i}, s_{i+1}}^{l} \quad , \tag{3}$$

where *l* are the links along the curve *C*. The Kogut-Susskind Hamiltonian [40–43] for Hamiltonian lattice gauge theory is given by

$$\hat{H} = \sum_{l} \frac{g^2}{2} \hat{E}_l^2 - \frac{1}{2g^2} \sum_{p \in \text{plaquettes}} \left(\hat{\Box}_p + \hat{\Box}_p^\dagger \right) \quad , \tag{4}$$

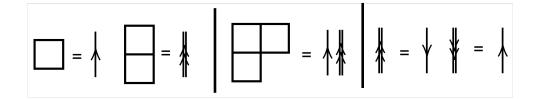


Figure 1: Graphical representations of Young diagrams in terms of arrows.

where g is the strong coupling constant, \hat{E}_l^2 is the electric energy operator on link l and \Box_p is the product of parallel transporters on plaquette p. Note that the following discussion will focus on 2 + 1D, but the techniques should work in any spacetime dimension.

To determine what electric basis states need to be represented on a quantum computer to simulate dynamics, we can consider generating the vacuum state by adiabatically turning on the plaquette terms in the Hamiltonian. Excited states in the simplest topological sector can be obtained by further applications of electric energy or plaquette operators to the state. From this approach, it can be seen that the only physically relevant electric basis states are those with non-zero overlap on states of the form

$$\left|\{P_p, \bar{P}_p\}\right\rangle \equiv \prod_p \hat{\Box}_p^{P_p} \hat{\Box}_p^{\dagger \bar{P}_p} \left|0\right\rangle \quad , \tag{5}$$

where $|0\rangle$ is the electric vacuum state. One can therefore classify all states in this topological sector by the minimum number of plaquette operators and its conjugate that are required to reach it from the vacuum. Therefore, the large N_c scaling of different basis states can be determined by the maximal overlap of the basis state with states of the form $|\{P_p, \bar{P}_p\}\rangle \equiv \prod_p \hat{\Box}_p^{P_p} \hat{\Box}_p^{\dagger \bar{P}_p} |0\rangle$.

To aid in the large N_c counting, a graphical notation for gauge invariant states will be introduced. Physical states are subject to a constraint from Gauss's law which requires that the sum of representations on each vertex of the lattice forms a singlet. On a lattice where each vertex is connected to at most three links, gauge invariant states can be specified by the representation R on each link and a specification on each vertex of how the links add to form a singlet. For $SU(N_c)$ gauge groups, a representation R can be labeled by a Young diagram, which can be specified through the number of columns with $1, 2, \ldots, N-1$ boxes. For SU(3) only two numbers are required, and the labels are often chosen as (p, q), with p labeling the number of columns with a single box, and q labeling the number of columns with two boxes. Young diagrams can be represented by lines with arrows, as illustrated in Fig. 1. One can see that fundamental and anti-fundamental representations can be represented either by lines with a single arrow in one direction or by lines with a double arrow in the opposite direction. More complex representations can be built by combining such lines together. For lattices where vertices connect to more links, such as a square lattice in 2D or 3D, not all states that can be labeled by the representation above are linearly independent, leading to an ambiguity in labeling the basis states. This is due to the so-called Mandelstam constraints, which relate contractions of representation indices across a vertex. A point-splitting procedure can be performed to split each vertex into three link vertices connected by virtual links, which lifts this ambiguity. In this point-split lattice, the gauge-invariant states can be specified with the same assignment of labels used on a trivalent lattice. There is an equivalent labeling of the states of the

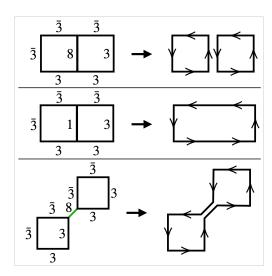


Figure 2: Graphical representations of basis states on a point-split lattice.

physical Hilbert space that will prove useful, using the arrow representation introduced above. This is illustrated in Fig. 2, and will be called a "loop representation" In this representation, each state is labeled by a set of loops L_i , together with a specification a_ℓ , which denotes the way the arrows at each link ℓ having more than one loop pass through being combined. Each loop needs to specify which plaquettes are encircled and in which order, while a_ℓ contains the information on how to combine lines of multiple loops into single or double arrows. Note that this loop representation is simply a graphical representation of the states with definite representation at each link.

With this graphical notation, large N_c scaling rules can be derived for basis states $|\{L_i, a_\ell\}\rangle$. The large N_c scaling of a state, $|\{L_i, a_\ell\}\rangle$ is determined by the large N_c expansion of $\langle\{L_i, a_\ell\}|\{P_p, \bar{P}_p\}\rangle$ for the minimal choice of P_p and \bar{P}_p to obtain a nonzero overlap. Defining $|\{L_i\}\rangle = \prod_i U_{L_i} |0\rangle$ where U_{L_i} is a product of parallel transporters along the loop L_i and using that the overlap $\langle\{L_i, a_\ell\}|\{L_i\}\rangle$ is O(1) in the N_c scaling, the N_c scaling is determined by the overlap $\langle\{L_i\}|\{P_p, \bar{P}_p\}\rangle$. This overlap can be evaluated in the magnetic basis through inserting $\mathbf{1} = \prod_{\text{links 1}} \int dU_l |U_l\rangle \langle U|_l$. To evaluate the large N_c scaling of these integrals, the identity

$$\int dU \prod_{n=1}^{q} U_{i_n j_n} U_{i'_n j'_n}^* = \frac{1}{N_c^q} \sum_{\text{permutations } k} \prod_{n=1}^{q} \delta_{i_n i'_{k_n}} \delta_{j_n j'_{k_n}} + O\left(\frac{1}{N_c^{q+1}}\right), \qquad (6)$$

will be used [44]. The large N_c scaling will be determined by the permutation of indices contraction that gives the largest factors of N_c . A diagrammatic method of evaluating the large N_c scaling is shown in Fig. 3.

First, the plaquette operators being applied are placed over loops in the final state. To determine the powers of N_c that come from contracting the Kronecker δs , one can erase the middle of each link in the diagram and connect the lines from the same vertex. This leaves a set of v closed loops involving one vertex each, and each of these closed loops contributes a factor of N_c in the numerator.

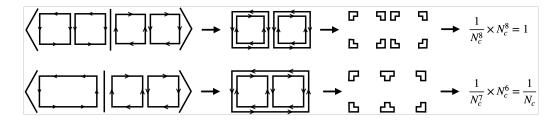


Figure 3: Graphical method to obtain the scaling of the overlap matrix $\langle \{L_i\} | \{P_p, \bar{P}_p\} \rangle$. The top example contains two loops, each encircling a single plaquette $m_1 = m_2 = 1$, while the bottom example has a single loop encircling 2 loops $m_1 = 1$. This gives for the top example $q_1 = q_2 = 1 + 3 \times 1 = 4$ and $v_1 = v_2 = 2 + 2 \times 1 = 4$, giving the final scaling N_c^0 . For the bottom example we have $q_1 = 1 + 2 \times 3 = 7$ and $v_1 = 2 + 2 \times 2 = 6$, giving the final scaling $1/N_c$.

Each loop L_i therefore contributes a factor $N_c^{v_i-q_i}$ and the total N_c scaling is given by

$$N_c^{\nu-q}, \qquad q \equiv \sum_i q_i, \quad \nu \equiv \sum_i \nu_i$$
 (7)

to the final overlap. Since each U_{ij} in Eq. (6) corresponds to a line in the figure, one immediately finds that $q = n_l/2$, where n_l is the total number of lines on each link in the diagram. Denoting by m_i the number of plaquettes encircled by each loop L_i , one needs m_i plaquette operators for each loop. The total number of lines is then given by $n_l = 2 + 6m_i$, and the total number of closed loops n_v is given by $2 + 2m_i$ for each loop in the basis. Thus one finds

$$q_i = 1 + 3m_i, \qquad v_i = 2 + 2m_i.$$
 (8)

Putting this together, one finds that each loop contributes a factor of $N_c^{1-m_i}$ to the overall scaling of the overlap, such that

$$\left\langle \{L_i, a_\ell\} \middle| \{P_p, \bar{P}_p\} \right\rangle \propto \prod_i N_c^{1-m_i} , \qquad (9)$$

This implies that the states that can be reached to leading order in $1/N_c$ are those that only involve loops L_i with $m_i = 1$. Therefore, the only overlap that survives in the large N_c limit is the one with states $|\{L_i, a_\ell\}\rangle$ for which each loop encircles exactly one plaquette. At order $1/N_c$, states with loops extending over two plaquettes will be present.

3. Truncated Hamiltonians

3.1 Large N_c Limit

With the large N_c scaling determined, it is possible to develop truncations of the Kogut-Susskind Hamiltonian that both limit the electric energy per link and truncate states at some order in the large N_c expansion. The harshest possible truncation keeps only the fundamental and antifundamental representations (**3** and $\overline{\mathbf{3}}$ for SU(3)) and only allows loops around single plaquettes. The Hilbert space at this truncation can therefore be described by assigning a qutrit to each plaquette in the lattice. The states of the qutrit will be labelled by $|0\rangle$, $|0\rangle$, and $|0\rangle$. Physical states are subject to the constraint that neighboring plaquettes are not simultaneously excited. For example, in a two plaquette system, the states $|O\rangle |0\rangle$ and $|O\rangle |0\rangle$ are physical while $|O\rangle |O\rangle$ and $|O\rangle |O\rangle$ are not, since it would give rise to the common link having p + q > 1. The electric field operator for a link ℓ lying on plaquettes p and p' at this truncation can be written as

$$\hat{E_{\ell}}^{2} = \frac{4}{3} \left[| \mathcal{O} \rangle_{p} \langle \mathcal{O} |_{p} + | \mathcal{O} \rangle_{p'} \langle \mathcal{O} |_{p'} + (| \mathcal{O} \rangle \leftrightarrow | \mathcal{O} \rangle) \right], \tag{10}$$

where we have used the full expression of the Casimir of the fundamental representation $C_f = (N_c^2 - 1)/(2N_c) = 4/3$. The plaquette operator at position p is given by

$$\hat{\Box}_{p} = \hat{P}_{0,p+\hat{x}} \hat{P}_{0,p-\hat{x}} \hat{P}_{0,p+\hat{y}} \hat{P}_{0,p-\hat{y}} \\ \times \left(| \circlearrowright \rangle_{p} \langle 0 |_{p} + | \circlearrowright \rangle_{p} \langle \circlearrowright |_{p} + | 0 \rangle_{p} \langle \circlearrowright |_{p} \right),$$
(11)

where $\hat{P}_{0,p} = |0\rangle_p \langle 0|_p$ and $p \pm \hat{x} (p \pm \hat{y})$ denotes the plaquette one position away in the x (y) direction.

This Hamiltonian has a charge conjugation (C) symmetry that causes states with the antisymmetric combination $\frac{1}{\sqrt{2}} (| \cup \rangle - | \cup \rangle)$ anywhere on the lattice to decouple from the rest of the Hilbert space. This decoupling can be seen by repeated applications of the plaquette operators to the electric vacuum. Explicitly, we have

$$\hat{\Box}_{p} |0\rangle = |\cup\rangle + |\cup\rangle$$

$$\hat{\Box}_{p} \frac{1}{\sqrt{2}} (|\cup\rangle + |\cup\rangle) = \sqrt{2} |0\rangle + \frac{1}{\sqrt{2}} (|\cup\rangle + |\cup\rangle) , \qquad (12)$$

so the state $\frac{1}{\sqrt{2}}(|O\rangle - |O\rangle)$ is never coupled to the rest of the Hilbert space. One can therefore perform separate simulations for the C even and odd sector. By assigning $|1\rangle = \frac{1}{\sqrt{2}}(|O\rangle \pm |O\rangle)$, the C (anti)symmetric subspace can be described by assigning a qubit to each plaquette instead of a qutrit. As already mentioned, physical states have the constraint that neighboring qubits cannot both be in the $|1\rangle$ state. With this encoding, the Hamiltonian for the C even sector is given by

$$\hat{H} = \sum_{p} \left(\frac{8}{3} g^2 - \frac{1}{2g^2} \right) \hat{P}_{1,p} - \frac{1}{g^2 \sqrt{2}} \hat{P}_{0,p+\hat{x}} \hat{P}_{0,p-\hat{x}} \hat{P}_{0,p+\hat{y}} \hat{P}_{0,p-\hat{y}} \hat{X}_p , \qquad (13)$$

where $\hat{P}_{1,p} = |1\rangle_p \langle 1|_p$ and \hat{X}_p is the Pauli X operator acting on the qubit at plaquette *p*. Note that the coefficient of $\frac{1}{2g^2}$ multiplying $\hat{P}_{1,p}$ is a somewhat unique feature of SU(3) as only in SU(3) will two applications of the plaquette operator to the vacuum state produce the anti-fundamental representation.

3.2 Subleading in $1/N_c$

To obtain a more accurate description of finite N_c gauge theories, one needs to go beyond leading order in the large N_c expansion. As discussed before, at order $1/N_c$ terms in the plaquette operator that extend loops to neighboring plaquettes must be included. If the electric truncation is kept at $p + q \le 1$, the theory at this truncation can once again be represented using a qutrit per

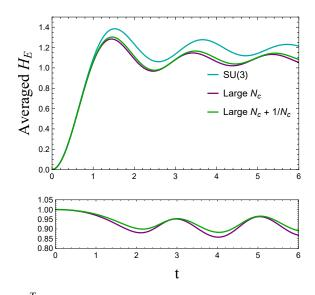


Figure 4: Calculation of $\frac{1}{T} \int_0^T dt \langle \psi(t) | \hat{H}_E | \psi(t) \rangle$ on a 4 × 1 lattice with periodic boundary conditions and g = 1. The blue line shows the simulation for a SU(3) lattice gauge theory truncated at $p + q \le 1$, using the formalism introduced in Ref [13]. The purple line shows the time evolution computed with the large N_c truncated Hamiltonian in Eq. (13). The green line shows the time evolution with the $1/N_c$ corrections from Eq. (14). The lines underneath show the ratio of the large N_c electric energy to the SU(3) electric energy.

plaquette. However, now neighboring qutrits in the states $|O\rangle |O\rangle$ or $|O\rangle |O\rangle$ will be interpreted as having their shared link in the **1** irrep. At this truncation, it is also possible to project into the *C* even sector, and use a single qubit per plaquette. In this basis, a region of qubits in the $|1\rangle$ state is interpreted as having a loop of electric flux in an even superposition of **3** and $\overline{3}$ flowing around the boundary of the region. With this basis, the Hamiltonian is given by

$$\hat{H}_{1/N} = \sum_{p} \frac{8}{3} g^{2} \hat{P}_{1,p} - \frac{4}{3} g^{2} \hat{P}_{1,p} \left(\hat{P}_{1,p+\hat{x}} + \hat{P}_{1,p-\hat{x}} + \hat{P}_{1,p+\hat{y}} + \hat{P}_{1,p-\hat{y}} \right)
- \frac{1}{g^{2} \sqrt{2}} \hat{P}_{0,p+\hat{x}} \hat{P}_{0,p-\hat{x}} \hat{P}_{0,p+\hat{y}} \hat{P}_{0,p-\hat{y}} \hat{X}_{p} - \frac{1}{2g^{2}} \hat{P}_{0,p+\hat{x}} \hat{P}_{0,p-\hat{x}} \hat{P}_{0,p+\hat{y}} \hat{P}_{0,p-\hat{y}} \hat{P}_{1,p}
- \frac{1}{6g^{2}} \hat{X}_{p} \left(\hat{P}_{1,p+\hat{x}} \hat{P}_{0,p-\hat{x}} \hat{P}_{0,p+\hat{y}} \hat{P}_{0,p-\hat{y}} + \hat{P}_{0,p+\hat{x}} \hat{P}_{1,p-\hat{x}} \hat{P}_{0,p+\hat{y}} \hat{P}_{0,p-\hat{y}} \right)
- \frac{1}{6g^{2}} \hat{X}_{p} \left(\hat{P}_{0,p+\hat{x}} \hat{P}_{0,p-\hat{x}} \hat{P}_{1,p+\hat{y}} \hat{P}_{0,p-\hat{y}} + \hat{P}_{0,p+\hat{x}} \hat{P}_{0,p-\hat{x}} \hat{P}_{0,p+\hat{y}} \hat{P}_{1,p-\hat{y}} \right) .$$
(14)

To probe the effects of large N_c truncations, the electric vacuum was evolved in time on a 4 × 1 lattice with PBC. Fig. 4 shows the evolution of $\frac{1}{T} \int_0^T dt \langle \psi(t) | \hat{H}_E | \psi(t) \rangle$ as a function of T for a SU(3) LGT truncated at $p + q \leq 1$. At long times, this observable is expected to equilibrate to a thermal value determined by the initial state's energy. As Fig. 4 shows, the relative error from the large N_c expansion at leading order is roughly 20% which should be expected from expanding in $\frac{1}{N_c}$ with $N_c = 3$. Including the $1/N_c$ corrections gives modest improvements. Note that the improvements are not as large as one would expect because the full simulation includes vertices with three incoming **3** irreps which in the large N_c approach only show up when higher irrep states are included.

4. Summary

In this work, large N_c expansions have been combined with the Hamiltonian formulation of lattice gauge theories to reduce the resources required to map the theory onto a quantum computer. The lowest-lying truncations require only a single qubit per plaquette. Remarkably, the lowest-lying truncation takes the form of a *PXP* model which is known to display quantum scarring [45–49]. This suggests similar phenomena may also occur in SU(3) gauge theory. This model is also a limit of the Ising model with transverse and longitudinal fields which displays confinement [50–52]. This suggests that connecting confinement in the Ising model to the physics of large N_c Yang-Mills may be possible. It is expected that the formalism introduced here can be extended to higher spacial dimensions and include matter. The simplifications obtained by truncating in powers of $1/N_c$ may enable near-term quantum simulations of physically relevant phenomena such as inelastic scattering or jet fragmentation in lattice QCD.

Acknowledgments

This contribution is based on the work in Ref [53] written by the same authors. We would like to acknowledge helpful conversations with Ivan Burbano, Irian D'Andrea, Jesse Stryker, and Michael Kreshchuk. We would like to thank Martin Savage, Marc Illa, and Roland Farrell for many conversations related to quantum simulation. We would like to thank Aneesh Manohar for helpful discussions about large N_c expansions. We would also like to acknowledge helpful conversations with Jad Halimeh about the emergence of *PXP* models from certain limits of gauge theories. This material is based upon work supported by the U.S. Department of Energy, Office of Science, National Quantum Information Science Research Centers, Quantum Systems Accelerator. Additional support is acknowledged from the U.S. Department of Energy (DOE), Office of Science under contract DE-AC02-05CH11231, partially through Quantum Information Science Enabled Discovery (QuantISED) for High Energy Physics (KA2401032).

References

- [1] R.P. Feynman, Simulating physics with computers, Int. J. Theor. Phys. 21 (1982) 467.
- [2] C.W. Bauer et al., *Quantum Simulation for High-Energy Physics*, *PRX Quantum* 4 (2023) 027001 [2204.03381].
- [3] T.S. Humble et al., Snowmass White Paper: Quantum Computing Systems and Software for High-energy Physics Research, in Snowmass 2021, 3, 2022 [2203.07091].
- [4] T.S. Humble, G.N. Perdue and M.J. Savage, Snowmass Computational Frontier: Topical Group Report on Quantum Computing, 2209.06786.
- [5] D. Beck et al., *Quantum Information Science and Technology for Nuclear Physics. Input into U.S. Long-Range Planning*, 2023, 2, 2023 [2303.00113].
- [6] A. Di Meglio et al., *Quantum Computing for High-Energy Physics: State of the Art and Challenges*, *PRX Quantum* **5** (2024) 037001 [2307.03236].

- [7] M.A. Nielsen and I.L. Chuang, *Quantum Computation and Quantum Information: 10th Anniversary Edition*, Cambridge University Press, New York, NY, USA, 10th ed. (2011).
- [8] G.D. Moore, *Shear viscosity in QCD and why it's hard to calculate*, in *Criticality in QCD and the Hadron Resonance Gas*, 10, 2020 [2010.15704].
- [9] E.A. Martinez et al., *Real-time dynamics of lattice gauge theories with a few-qubit quantum computer*, *Nature* **534** (2016) 516 [1605.04570].
- [10] N. Klco, J.R. Stryker and M.J. Savage, SU(2) non-Abelian gauge field theory in one dimension on digital quantum computers, Phys. Rev. D 101 (2020) 074512 [1908.06935].
- [11] S. A Rahman, R. Lewis, E. Mendicelli and S. Powell, Self-mitigating Trotter circuits for SU(2) lattice gauge theory on a quantum computer, Phys. Rev. D 106 (2022) 074502 [2205.09247].
- [12] E. Mendicelli, R. Lewis, S.A. Rahman and S. Powell, *Real time evolution and a traveling excitation in SU(2) pure gauge theory on a quantum computer.*, *PoS* LATTICE2022 (2023) 025 [2210.11606].
- [13] A. Ciavarella, N. Klco and M.J. Savage, *Trailhead for quantum simulation of SU(3)* Yang-Mills lattice gauge theory in the local multiplet basis, *Phys. Rev. D* 103 (2021) 094501
 [2101.10227].
- [14] A.N. Ciavarella and I.A. Chernyshev, Preparation of the SU(3) lattice Yang-Mills vacuum with variational quantum methods, Phys. Rev. D 105 (2022) 074504 [2112.09083].
- [15] SQMS collaboration, Primitive quantum gates for dihedral gauge theories, Phys. Rev. D 105 (2022) 114501 [2108.13305].
- [16] M. Illa and M.J. Savage, Basic Elements for Simulations of Standard Model Physics with Quantum Annealers: Multigrid and Clock States, Phys. Rev. A 106 (2022) 052605 [2202.12340].
- [17] E.J. Gustafson, H. Lamm, F. Lovelace and D. Musk, *Primitive quantum gates for an SU(2) discrete subgroup: Binary tetrahedral*, *Phys. Rev. D* 106 (2022) 114501 [2208.12309].
- [18] Y.Y. Atas, J. Zhang, R. Lewis, A. Jahanpour, J.F. Haase and C.A. Muschik, SU(2) hadrons on a quantum computer via a variational approach, Nature Commun. 12 (2021) 6499 [2102.08920].
- [19] R.C. Farrell, I.A. Chernyshev, S.J.M. Powell, N.A. Zemlevskiy, M. Illa and M.J. Savage, *Preparations for quantum simulations of quantum chromodynamics in 1+1 dimensions. I. Axial gauge, Phys. Rev. D* 107 (2023) 054512 [2207.01731].
- [20] R.C. Farrell, I.A. Chernyshev, S.J.M. Powell, N.A. Zemlevskiy, M. Illa and M.J. Savage, Preparations for quantum simulations of quantum chromodynamics in 1+1 dimensions. II. Single-baryon β-decay in real time, Phys. Rev. D 107 (2023) 054513 [2209.10781].

- [21] Y.Y. Atas, J.F. Haase, J. Zhang, V. Wei, S.M.L. Pfaendler, R. Lewis et al., Simulating one-dimensional quantum chromodynamics on a quantum computer: Real-time evolutions of tetra- and pentaquarks, Phys. Rev. Res. 5 (2023) 033184 [2207.03473].
- [22] B. Yang, H. Sun, R. Ott, H.-Y. Wang, T.V. Zache, J.C. Halimeh et al., Observation of gauge invariance in a 71-site Bose–Hubbard quantum simulator, Nature 587 (2020) 392 [2003.08945].
- [23] Z.-Y. Zhou, G.-X. Su, J.C. Halimeh, R. Ott, H. Sun, P. Hauke et al., *Thermalization dynamics of a gauge theory on a quantum simulator*, *Science* 377 (2022) abl6277 [2107.13563].
- [24] G.-X. Su, H. Sun, A. Hudomal, J.-Y. Desaules, Z.-Y. Zhou, B. Yang et al., Observation of many-body scarring in a Bose-Hubbard quantum simulator, Phys. Rev. Res. 5 (2023) 023010 [2201.00821].
- [25] W.-Y. Zhang et al., Observation of microscopic confinement dynamics by a tunable topological θ -angle, 2306.11794.
- [26] J. Mildenberger, W. Mruczkiewicz, J.C. Halimeh, Z. Jiang and P. Hauke, *Probing* confinement in a \mathbb{Z}_2 lattice gauge theory on a quantum computer, 2203.08905.
- [27] A.N. Ciavarella, Quantum simulation of lattice QCD with improved Hamiltonians, Phys. Rev. D 108 (2023) 094513 [2307.05593].
- [28] R.C. Farrell, M. Illa, A.N. Ciavarella and M.J. Savage, Scalable Circuits for Preparing Ground States on Digital Quantum Computers: The Schwinger Model Vacuum on 100 Qubits, PRX Quantum 5 (2024) 020315 [2308.04481].
- [29] R.C. Farrell, M. Illa, A.N. Ciavarella and M.J. Savage, *Quantum simulations of hadron dynamics in the Schwinger model using 112 qubits*, *Phys. Rev. D* 109 (2024) 114510 [2401.08044].
- [30] C. Charles, E.J. Gustafson, E. Hardt, F. Herren, N. Hogan, H. Lamm et al., *Simulating Z2 lattice gauge theory on a quantum computer*, *Phys. Rev. E* **109** (2024) 015307 [2305.02361].
- [31] A.H.Z. Kavaki and R. Lewis, From square plaquettes to triamond lattices for SU(2) gauge theory, Commun. Phys. 7 (2024) 208 [2401.14570].
- [32] N. Mueller, J.A. Carolan, A. Connelly, Z. Davoudi, E.F. Dumitrescu and K. Yeter-Aydeniz, Quantum Computation of Dynamical Quantum Phase Transitions and Entanglement Tomography in a Lattice Gauge Theory, PRX Quantum 4 (2023) 030323 [2210.03089].
- [33] G. 't Hooft, A Planar Diagram Theory for Strong Interactions, Nucl. Phys. B 72 (1974) 461.
- [34] T. Sjostrand, S. Mrenna and P.Z. Skands, *PYTHIA 6.4 Physics and Manual*, *JHEP* 05 (2006) 026 [hep-ph/0603175].
- [35] M. Bahr et al., Herwig++ Physics and Manual, Eur. Phys. J. C 58 (2008) 639 [0803.0883].

- [36] A. Pich, Colorless mesons in a polychromatic world, The Phenomenology of Large N(c) QCD (2002) 239 [hep-ph/0205030].
- [37] D.B. Kaplan and M.J. Savage, *The Spin flavor dependence of nuclear forces from large n QCD*, *Phys. Lett. B* 365 (1996) 244 [hep-ph/9509371].
- [38] B. Lucini and M. Panero, SU(N) gauge theories at large N, Phys. Rept. 526 (2013) 93 [1210.4997].
- [39] A.V. Manohar, Large N QCD, in Les Houches Summer School in Theoretical Physics, Session 68: Probing the Standard Model of Particle Interactions, pp. 1091–1169, 2, 1998 [hep-ph/9802419].
- [40] J. Kogut and L. Susskind, Hamiltonian formulation of Wilson's lattice gauge theories, Phys. Rev. D 11 (1975) 395.
- [41] J.B. Kogut, An introduction to lattice gauge theory and spin systems, Rev. Mod. Phys. 51 (1979) 659.
- [42] T. Banks, S. Raby, L. Susskind, J. Kogut, D.R.T. Jones, P.N. Scharbach et al., Strong-coupling calculations of the hadron spectrum of Quantum Chromodynamics, Phys. Rev. D 15 (1977) 1111.
- [43] D.R.T. Jones, R.D. Kenway, J.B. Kogut and D.K. Sinclair, Lattice Gauge Theory Calculations Using an Improved Strong Coupling Expansion and Matrix Pade Approximants, Nucl. Phys. B 158 (1979) 102.
- [44] D. Weingarten, Asymptotic Behavior of Group Integrals in the Limit of Infinite Rank, J. Math. Phys. 19 (1978) 999.
- [45] R. Nandkishore and D.A. Huse, *Many body localization and thermalization in quantum statistical mechanics, Ann. Rev. Condensed Matter Phys.* 6 (2015) 15 [1404.0686].
- [46] S. Choi, C.J. Turner, H. Pichler, W.W. Ho, A.A. Michailidis, Z. Papić et al., *Emergent SU(2) Dynamics and Perfect Quantum Many-Body Scars*, *Phys. Rev. Lett.* **122** (2019) 220603.
- [47] S. Moudgalya, B.A. Bernevig and N. Regnault, Quantum many-body scars and Hilbert space fragmentation: a review of exact results, Rept. Prog. Phys. 85 (2022) 086501 [2109.00548].
- [48] A. Chandran, T. Iadecola, V. Khemani and R. Moessner, *Quantum Many-Body Scars: A Quasiparticle Perspective, Ann. Rev. Condensed Matter Phys.* 14 (2023) 443 [2206.11528].
- [49] F.M. Surace, P.P. Mazza, G. Giudici, A. Lerose, A. Gambassi and M. Dalmonte, *Lattice gauge theories and string dynamics in Rydberg atom quantum simulators*, *Phys. Rev. X* 10 (2020) 021041 [1902.09551].
- [50] M. Kormos, M. Collura, G. Takács and P. Calabrese, *Real-time confinement following a quantum quench to a non-integrable model*, *Nature Phys.* 13 (2016) 246.

- [51] A.J.A. James, R.M. Konik and N.J. Robinson, Nonthermal states arising from confinement in one and two dimensions, Phys. Rev. Lett. 122 (2019) 130603 [1804.09990].
- [52] N.J. Robinson, A.J.A. James and R.M. Konik, *Signatures of rare states and thermalization in a theory with confinement*, *Phys. Rev. B* **99** (2019) 195108 [1808.10782].
- [53] A.N. Ciavarella and C.W. Bauer, Quantum Simulation of SU(3) Lattice Yang-Mills Theory at Leading Order in Large-Nc Expansion, Phys. Rev. Lett. 133 (2024) 111901 [2402.10265].