arXiv:2411.18325v1 [cond-mat.supr-con] 27 Nov 2024

Field-free Josephson diode effect in interacting chiral quantum dot junctions

Debika Debnath \bigcirc ¹ and Paramita Dutta \bigcirc ¹

¹Theoretical Physics Division, Physical Research Laboratory, Navrangpura, Ahmedabad-380009, India

We investigate chiral quantum dot (QD)-based Josephson junction and show the correlationinduced Josephson diode effect (JDE) in it. The presence of electron-electron interaction spontaneously creates an imbalance between up- and down-spin electrons during the non-equilibrium transport making the QD effectively magnetic. The simultaneous presence of the chirality and the interaction eventually results in the field-free JDE in our chiral QD junction. We employ the Keldysh non-equilibrium Green's function technique to study the behavior of the Josephson current (JC) and the rectification coefficient (RC) of our Josephson diode (JD). We show a sign-changing behavior of the RC with the Coulomb correlation and the lead-to-dot coupling strength and find the maximum magnitude of the RC ~ 72% for moderate interaction strength. Our proposed field-free Josephson diode (JD) based on interacting chiral QD may be a potential switching component in superconductor based devices.

I. INTRODUCTION

Nonreciprocal current flow in heterojunctions has been studied for decades since the development of semiconductor p-n junction [1, 2]. With the advancement of the modern technology, several applications have been made using semiconductor materials that carry nonreciprocal currents, like rectifiers, capacitors, switching devices, solar cells, and many more [3, 4]. The recent advent of superconducting diode effect (SDE) [5] has renewed the interest of researchers because of the energy-efficient solution in terms of the dissipationless one-directional supercurrent with potential of applications in nanoelectronic devices [6–14]. Among various superconducting diodes, JDs have also drawn great attention for the tunability of the nonreciprocal JC by the superconducting phase difference [15–25]. The variety of mechanisms for inducing nonreciprocal current in Josephson junction (JJ) is in continuous search to find more efficient diodes with improved and tunable rectification properties.

The origin of nonreciprocal current in JDs lies in the essence of simultaneous breaking of inversion symmetry (\mathcal{IS}) and time-reversal symmetry (\mathcal{TRS}) . Several approaches have been taken in the literature to incorporate the required symmetry-breaking. In order to break the \mathcal{IS} , spin-orbit interaction, noncentrosymmetry, and chirality have been mostly considered in various systems of different dimensions like three-layer Rashba superlattice [5], Rashba superconductor (SC) [26, 27], van der Waals material [28], two-dimensional electron gas [29], helical carbon nanotube [30], topological insulator [21, 31], topological semimetal [32, 33], topological SC [34, 35], noncentrosymmetric SC [7, 36], altermagnet junction [12, 37], chiral QD [24, 25], Rashba spin-orbit coupled QD [25] etc.

In addition to the broken \mathcal{IS} which results in an imbalance between the number of electrons and holes, breaking \mathcal{TRS} is inevitable to separate the number of the up- and down-spin particles required for the nonreciprocity of the JC [38, 39]. The \mathcal{TRS} can be broken in two conceptual ways. The most evident one is the explicit \mathcal{TRS} -breaking in the microscopic Hamiltonian. An external Zeeman field, an intrinsic magnetism, or magnetic atomic impurity [26, 31, 40–42] are useful for that. This concept has been utilized in the literature to implement the magneto-chiral anisotropy in SDE and also in JDE. Noteworthy, there are some multiband materials with multicomponent superconducting states advocating \mathcal{TRS} -breaking alternatively [39, 43–45]. In contrast to the explicit breaking of \mathcal{TRS} in the microscopic Hamiltonian, \mathcal{TRS} can also be broken by other processes. A recent experiment on InAs/GaSb bilayer has explored the Coulomb interaction-induced spontaneous \mathcal{TRS} -breaking by tuning the electron and hole densities [46]. Dissipation and electronic correlation have also been utilized for the same purpose [47]. This indirect way of \mathcal{TRS} -breaking via correlation is yet to be extensively implemented for the purpose of JDE [38, 48, 49].

One of the finest systems for studying the role of correlations in JDE is the QD-based Josephson junction (JJ). The last two decades have witnessed extensive studies on transport through interacting QD(s) coupled to SC leads [19, 50–62]. The effect of the interplay between the Zeeman field and pair correlations, and the effect of Andreev bound states on the transport have been investigated [63, 64]. To study the correlation effect on the JC, numerical renormalization group (NRG) [50, 65] and functional renormalization group approaches [50], Hartree-Fock (HF) mean-field method [66, 67], Keldysh functional renormalization group [57], Monte Carlo simulations [52] have been used. Another important aspect of Coulomb interaction in QD system is the Kondo effect [68–70] which causes the singlet to doublet phase transition accompanied by $0 - \pi$ junction [57, 65, 71–74].

QD-based junctions are also not exceptions where external Zeeman field or magnetic impurity has been used to break the TRS of the non-interacting Hamiltonian [24, 25, 42]. On the contrary, in a very recent article, Kocsis *et al.* have shown zero-field nonlocally tunable SDE in a single interacting QDs coupled to SCs in 2024 [48]. In another study, the interferometric diode effect has shown the impact of the interference effect by two parallel QDs in the

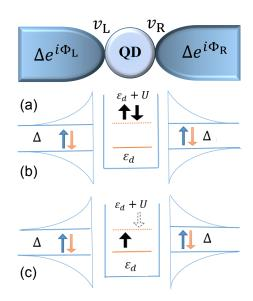


FIG. 1. (a) The schematic diagram of QD-based JJ. QD hosting two electrons at the (b) same site forming a singlet state when U < v and (c) different site forming a doublet state for U > v.

JJ to obtain a higher rectification coefficient than a single interacting QD JJ [17]. Very recently, Zalom et al. [75] have established the diode effect in an interacting QD for a multi-terminal JJ using the NRG technique. Motivated by these, we consider a gated single interacting chiral QD sandwiched between two SC leads and show correlationinduced JDE in it. The presence of the chirality induces \mathcal{IS} -breaking in the system, while, the Coulomb interaction U renormalizes the QD energy ε_d to $\varepsilon_d + U_{\text{eff}}$ to tunnel electrons from one lead to another [76] with the symmetric And erson limit (i.e. $\varepsilon_d = -U/2$). The non-equilibrium transport process encodes a finite difference between the upand down-spin electrons. This correlation-induced number density difference gets coupled to the superconducting phase which regulates the JC. This spontaneous symmetry-breaking during the non-equilibrium transport process in our interacting chiral QD junction results in nonreciprocity i.e., an unequal forward and reverse current $(I_c^+ \neq I_c^-)$ is established in the junction [75]. Thus, we show a field-free JDE induced by the intrinsic chirality and the Coulomb correlation. Noteworthy, zero-field JDE has previously been shown in other systems where interaction played the key role [12, 77]. We use Keldysh non-equilibrium Green's function method to calculate the currents [78]. In the presence of the Coulomb interaction in the QD, three energy scales become competitive in the system: Coulomb correlation, lead-to-QD coupling strength, and the superconducting gap energy [63]. We also study the effect of symmetric And erson model at $\varepsilon_d = -U/2$ and show that the Coulomb correlation acts as a switching parameter to control the sign of the RC. To incorporate the effect of the Coulomb correlation we have used the HF mean-field approximation within the prescribed domain of interaction strengths plausible to deal within the mean-field method [79, 80]. We consider only the limit where HF results corroborate with the reults obtained by NRG approach as established by Karrasch et al. [50] and Yoshioka et al. [67] where the Anderson impurity model has been considered to study the JC using both the HF approximation and NRG methods. They showed qualitative similar behaviors of the JCs until the formation of the Kondo singlet.

We organize the rest of the article as follows. In Sec. II, we present the model of our interacting QD-based JJ and the Keldysh Green's function formalism. Our findings are presented and discussed in Sec. III. Finally, we summarize and conclude in Sec. IV.

II. MODEL AND FORMALISM

To study the JDE in QD-based junction, we consider the model shown in Fig. 1 where an interacting QD is connected to two SC leads denoted by L and R, respectively. The Hamiltonian for our model is given by

$$\mathcal{H} = \mathcal{H}_{L} + \mathcal{H}_{dL} + \mathcal{H}_{dot} + \mathcal{H}_{dR} + \mathcal{H}_{R}, \tag{1}$$

(7)

where $\mathcal{H}_{L(R)}$, \mathcal{H}_{dot} , and $\mathcal{H}_{dL(dR)}$ represent the superconducting left (right) lead, the QD and the coupling between the QD and the left (right) lead. The terms of Eq. (1) read as

$$\mathcal{H}_{dot} = \sum_{\sigma} (\varepsilon_{d} - eV_{g} + \sigma\alpha\mathcal{I}) d_{\sigma}^{\dagger} d_{\sigma} + U d_{\uparrow}^{\dagger} d_{\uparrow} d_{\downarrow}^{\dagger} d_{\downarrow}, \qquad (2)$$

$$\mathcal{H}_{\mathrm{L(R)}} = \sum_{\nu \in \{k\mathrm{L}, k'\mathrm{R}\}, \sigma} [\epsilon_{\nu} a^{\dagger}_{\nu\sigma} a_{\nu\sigma} + \Delta_{\nu} a_{\nu\downarrow} a_{-\nu\uparrow} + \Delta^{*}_{\nu} a^{\dagger}_{-\nu\uparrow} a^{\dagger}_{\nu\downarrow}], \tag{3}$$

$$\mathcal{H}_{dL(dR)} = \sum_{kL(k'R),\sigma} \left[v_{L(R)} a^{\dagger}_{kL(k'R)\sigma} d_{\sigma} + h.c. \right].$$
(4)

In Eq. (2), ε_d denotes the energy level of the QD tunable by an external gate voltage V_g [64]. The current in the JJ induces an intrinsic magnetic field in the system proportional to the current \mathcal{I} that flows through the junction, resulting in a chiral effect in the QD [25, 42] with α being the proportionality constant. The presence of two electrons at the single energy site of the QD costs the Coulomb interaction energy U and the operators $d^{\dagger}_{\sigma}(d_{\sigma})$ creates (annihilates) an electron in the QD. In Eq. (3), $a^{\dagger}_{kL\sigma}(a_{kL\sigma})$ and $a^{\dagger}_{k'R\sigma}(a_{k'R\sigma})$ are the creation (annihilation) operator for the electron of spin σ in the left and right lead with the momentum kL and k'R, respectively. The onsite energy of electrons in both leads is ϵ_{ν} with $\nu \in \{kL, k'R\}$ and the superconducting gap is denoted by $\Delta_{\nu} = \Delta e^{i\Phi_{L(R)}}$ where Φ_{L} (Φ_{R}) is the superconducting phase for the left (right) lead. The coupling strength between the left (right) superconductor and the QD is described by $v_{L}(v_{R})$ in Eq. (4), respectively.

Decoupling the superconducting phase $\Phi_{L(R)}$ and the energy gap Δ , by a canonical transformation [25, 81, 82], we obtain the transformed Hamiltonian as

$$\tilde{\mathcal{H}} = \sum_{\nu \in \{kL, k'R\}, \sigma} \left[\epsilon_{\nu} a_{\nu\sigma}^{\dagger} a_{\nu\sigma} + \Delta a_{\nu\downarrow} a_{-\nu\uparrow} + \Delta^* a_{-\nu\uparrow}^{\dagger} a_{\nu\downarrow}^{\dagger} \right] + \left[\sum_{kL, \sigma} v_L e^{\frac{i\Phi_L}{2}} a_{kL\sigma}^{\dagger} d_{\sigma} + \sum_{k'R, \sigma} v_R e^{\frac{i\Phi_R}{2}} a_{k'R\sigma}^{\dagger} d_{\sigma} + \text{h.c.} \right] + \mathcal{H}_{\text{dot}}$$
(5)

and calculate the JC in the correlated QD-based junction using the relation given by [83, 84]

$$\mathcal{I} = ie\left\langle \left[\mathcal{N}_{\mathrm{L}}, \tilde{\mathcal{H}} \right] \right\rangle, \tag{6}$$

where the number of electrons in the left lead is represented by $\mathcal{N}_{\rm L} = \sum_{k \perp, \sigma} a^{\dagger}_{k \perp \sigma} a_{k \perp \sigma}$. The explicit form of the JC is obtained as

 $\mathcal{I} = ie \sum_{k\sigma} [v_{\mathrm{L}} e^{\frac{i\Phi_{\mathrm{L}}}{2}} \langle a_{k\mathrm{L}\sigma}^{\dagger} d_{\sigma} \rangle + (v_{\mathrm{L}} e^{\frac{i\Phi_{\mathrm{L}}}{2}})^* \langle a_{k\mathrm{L}\sigma} d_{\sigma}^{\dagger} \rangle].$

The Coulomb correlation effect is included using the HF mean-field approximation. To ensure the credibility of the approximated method, we scale U and v by Δ in the considerable limit to avoid the Kondo singlet formation [50, 65]. To find out the JC of Eq. (7), we employ the Keldysh non-equilibrium Green's function formalism as follows. Using the Nambu basis,

$$\psi_{\uparrow} = \{\epsilon_{\uparrow}, -\epsilon_{\uparrow}\}, \ \psi_{\downarrow} = \{\epsilon_{\downarrow}, -\epsilon_{\downarrow}\}, \tag{8}$$

the total Green's function of the QD JJ can be written as,

$$\mathcal{G}^{<} = \begin{pmatrix} \mathcal{G}_{\mathrm{LL}}^{<} & \mathcal{G}_{\mathrm{LR}}^{<} & \mathcal{G}_{\mathrm{Ld}}^{<} \\ \mathcal{G}_{\mathrm{RL}}^{<} & \mathcal{G}_{\mathrm{RR}}^{<} & \mathcal{G}_{\mathrm{Rd}}^{<} \\ \mathcal{G}_{\mathrm{dL}}^{<} & \mathcal{G}_{\mathrm{dR}}^{<} & \mathcal{G}_{\mathrm{dd}}^{<} \end{pmatrix}, \tag{9}$$

where the off-diagonal terms follow: $\mathcal{G}_{dL(R)} = -(\mathcal{G}_{dL(R)})^*$. The tunnelling terms of Eq. (7) is contained in the Green's function $\mathcal{G}_{dL}^<$ which can be represented in the spin \otimes Nambu basis as

$$\mathcal{G}_{\mathrm{dL}}^{<} = \begin{pmatrix} \mathcal{G}_{\mathrm{dL}\uparrow\uparrow}^{<} & \mathcal{G}_{\mathrm{dL}\uparrow\downarrow}^{<} \\ \mathcal{G}_{\mathrm{dL}\downarrow\uparrow}^{<} & \mathcal{G}_{\mathrm{dL}\downarrow\downarrow}^{<} \end{pmatrix}.$$
(10)

Each component of the Green's function of Eq. (10) can be written in terms of the expectation values of the electronic operators as

$$\mathcal{G}_{\mathrm{dL}\sigma\sigma}^{<} = i \sum_{k} \left(\begin{array}{cc} \langle a_{kL\sigma}^{\dagger} d_{\sigma} \rangle & \langle a_{kL\sigma} d_{\sigma} \rangle \\ \langle a_{-kL\sigma}^{\dagger} d_{\sigma}^{\dagger} \rangle & \langle a_{-kL\sigma}^{\dagger} d_{\sigma} \rangle \end{array} \right).$$
(11)

Therefore, the Keldysh lesser Green's function $\mathcal{G}_{dL}^{<}$ is a 4 × 4 matrix and the total Green's function $\mathcal{G}^{<}$ has 12 × 12 components. In terms of the Keldysh Green's function, the JC can be written as

$$\mathcal{I} = 2e \sum_{k\sigma} \operatorname{Re}[v_{\mathrm{L}} e^{\frac{i\Phi_{\mathrm{L}}}{2}} \mathcal{G}_{\mathrm{dL},\sigma\sigma}^{<}].$$
(12)

We finally express the JC as a function of the energy given by

$$\mathcal{I} = \frac{e}{\pi} \int \operatorname{Re}[v_{\mathrm{L}} e^{\frac{i\Phi_{\mathrm{L}}}{2}} \{ \mathcal{G}_{\mathrm{dL},11}^{<}(E) + \mathcal{G}_{\mathrm{dL},33}^{<}(E) \}] dE,$$
(13)

where $\mathcal{G}_{dL,11}^{<}$ and $\mathcal{G}_{dL,33}^{<}$ are the $\uparrow\uparrow$ and $\downarrow\downarrow$ spin electronic components of the Green's function $\mathcal{G}_{dL}^{<}$, respectively. Now to calculate the Green's functions explicitly, we use the fluctuation-dissipation theorem [85, 86] in terms of the Keldysh retarded (\mathcal{G}^{r}) and advanced Green's functions (\mathcal{G}^{a}) as: $\mathcal{G}^{<}(E) = -f(E)(\mathcal{G}^{r} - \mathcal{G}^{a})$, where f(E) is the Fermi distribution function and $\mathcal{G}^{a} = [\mathcal{G}^{r}]^{\dagger}$. Now the Keldysh retarded Green's function can be expressed in terms of the self-energy Σ^{r} and the Green's function g^{r} of the uncoupled system, using the Dyson equation of motion [87] $G^{r} = g^{r}(1 - g^{r}\Sigma^{r})^{-1}$. We refer to Appendix A and Ref. [25] for the details of the analytical calculations. To be noted, the self-energy is a function of the SC phase $\Phi_{L(R)}$ and the coupling coefficient $v_{L(R)}$ and g^{r} contains the Coulomb interaction term. Therefore, the correlation between the Coulomb interaction and the SC phase comes into play in the JC of the heterojunction through the Dyson equation of motion.

To study the rectification quality of our interacting QD-based JD, we define the diode RC as [6, 19],

$$\mathcal{R} = \frac{I_c^+ - |I_c^-|}{I_c^+ + |I_c^-|} \times 100\%.$$
(14)

We calculate the JC in units of $e\Delta$ by setting the superconducting phases as $\Phi_{\rm L} = -\Phi_{\rm R} = \phi/2$ ($\Phi_{\rm L} - \Phi_{\rm R} = \phi$). Throughout the manuscript, we fix the dot energy $\varepsilon_d = -U/2$ and the chirality coefficient $\alpha = 0.2$ unless specified. The effect of the chirality constant α on the JC and RC is discussed in the Appendix B.

III. RESULTS AND DISCUSSIONS

Based on the theoretical formalism portrayed in the previous section, we now study the effect of the Coulomb correlation on the behavior of the JC and the rectification property of our QD-based JD. The coupling strength between leads ($v_{\rm L}$ and $v_{\rm R}$) and the QD acts as an important energy scale competing with the superconducting gap energy (Δ) and the electronic correlation (U). We present our results in two sections according to the symmetry between the coupling strengths.

A. Symmetric coupling

In the present subsection, we study the behavior of the JC in terms of the current-phase relation (CPR) and the diode effect for the symmetric coupling strength considering $v_{\rm L} = v_{\rm R} = v$.

1. Current-phase relation (CPR)

We start by referring to Fig. 2, where we plot the JC as a function of the superconducting phase difference ϕ for two different lead-to-QD coupling coefficients, weak and moderate by setting $v/\Delta = 0.3$ and $v/\Delta = 0.8$ in Fig. 2(a) and (b), respectively, considering various Coulomb interactions. The competition among the lead-to-QD coupling strength, the superconducting gap, and the electronic correlation set constraints on the flow of Cooper pairs through the QD. The correlation resists the formation of Cooper pairs inside the QD, whereas, with the increase in the coupling strength v (comparing Fig. 2(a) and (b)), the JC increases due to the ease of Cooper pairs to tunnel through the junction. The appearance of the $0 - \pi$ phase transition in the Fig. 2 for various Coulomb correlations have already been studied in the literature previously [57, 65, 71–74].

In the presence of Coulomb correlation, the discrete energy level in the QD is modified by an additional virtual energy level that appears as a charging energy state $\varepsilon_d + U$ inside the QD. This additional repulsive energy U is the cost that the second electron has to pay in the presence of an electron while transferring through the QD. In the

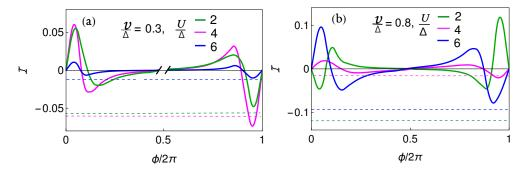


FIG. 2. Josephson current (\mathcal{I}) in units of $e\Delta$ as a function of superconducting phase difference (ϕ) considering (a) $v/\Delta = 0.3$ and (b) $v/\Delta = 0.8$ for different Coulomb interaction strengths (U).

regime when the correlation dominates over the coupling strength (U/v > 1), the Coulomb interaction favors each electron to be in the doublet occupancy with the total spin in each level as half. On the other hand, when the effective lead-to-QD coupling becomes stronger than the Coulomb correlation (U/v < 1), it allows the QD to have two electrons as a singlet state, rendering total spin zero inside the dot. Depending on the QD energy, the singlet to doublet transition can take place. Thus, the QD energy level also plays an important role.

To enhance the effectiveness of the HF method in the present work, we consider the Anderson particle-hole symmetric model by fixing the QD energy level to $\varepsilon_d = -U/2$. Experimentally, ε_d can be tuned by an external gate potential [88]. In most semiconductor-based QDs, the electron-hole symmetry is broken due to doping during the fabrication. However, in some materials, like graphene and carbon nanotube QDs, the electron-hole symmetry can be protected [89]. Now, the retro-reflection of the electron as a hole, known as the Andreev reflection, is a key process of the Cooper pair tunnelling through the junction. So, to achieve the higher Cooper pair tunnelling, the Andreev reflection has to be increased, which is possible if the symmetry between the electron and the hole density increases, resulting in a large Andreev reflection. Thus, we consider the symmetric Anderson model, though the effective results will not change qualitatively for other values of ε_d . We also consider the range of electronic correlation U as moderate maintaining $U/v \gg 1$ to ensure that the system remains consistently below the Kondo temperature T_K [90, 91] and the superconducting energy dominates i.e., $T_K/\Delta \ll 1$, where T_K is the characteristic temperature for the Kondo effect calculated in terms of the Coulomb correlation and the coupling strength [65]. We skip the Kondo mechanism in further detail since it is already well-explored in the literature [63, 65, 71] and focus on the diode effect here. We provide a detailed discussion in Appendix C for an estimation of the T_K within the considered energy regimes $U/v \gg 1$ and $T_K/\Delta \ll 1$.

Interestingly, in Fig. 2, we observe that the maximum amplitude of the forward current is not the same as the maximum of the reverse current, i.e., $I_c^+ \neq I_c^-$. We also find that non-sinusoidal behavior appears in the JC whereas, in a regular JJ, the current follows $I = I_c \operatorname{Sin}(\phi)$ relation. Note that, the deviation from the sinusoidal behavior of the current is analyzed in the literature to explore the higher harmonic interferometers [17, 20].

The appearance of the nonreciprocity in the current profile can be explained as follows. The Coulomb correlation in the symmetric Anderson model renormalizes the QD energy and breaks the symmetry of the hetero-junction with respect to the Fermi levels in the leads. There is no extrinsic \mathcal{TRS} -breaking in the Hamiltonian of our JJ. However, there appears an asymmetry in the number of up- and down-spin electrons $(\langle n_{d\uparrow} \rangle \neq \langle n_{d\downarrow} \rangle)$ in the presence of Coulomb interaction making the QD effectively magnetic [67]. This asymmetry affects the JC flow since the number densities are coupled to the superconducting phase factor by Eq. (D1). As a result, phase reversal does not guarantee the same JC in the opposite direction since the \mathcal{IS} is also broken in our chiral QD junction. The asymmetry in the number density enters into our system through the HF approximation of the Coulomb correlation to the Keldysh Green's function following Eq. (D1) (also see Eq. (A8) of Appendix A) which has been already utilized in the literature for studying QD junction. We refer to Appendix D for an estimation of the imbalance between the up- and down-spin electron number densities. Therefore, our JJ shows the diode effect in the presence of interactions that intrinsically separate the up- and down-spin electrons [38, 47] even without breaking the \mathcal{TRS} of the Hamiltonian explicitly. From Fig. 2, it is also clear that the diode effect depends on the interplay of the correlation strength and the coupling constants. A detail investigation of the quality of the diode effect is indeed required from the fundamental as well as the application perspectives. Before we leave the present subsection, one remark is in order. Our present result in the absence of chirality corroborates with the results presented in the supplementary of Ref. [17] in the same limit.

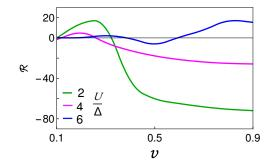


FIG. 3. Rectification coefficient (\mathcal{R} %) vs. lead-to-QD coupling strength (in units of Δ) for various correlation strengths (U).

2. Diode rectification property

With the discussion of the nonreciprocal behavior of the current in Fig. 2, we now investigate the rectification property of our QD-based JD. Using the definition of Eq. (14) in terms of the forward and reverse current, we plot the RC in Fig. 3 with respect to the lead-to-QD coupling strength v for various Coulomb interaction strengths. Similar to the JC, we ensure to consider various coupling strengths such that $U/v \gg 1$ [50, 67] and $T_K \ll \Delta$ simultaneously for the entire study of the behavior of the RC. In Fig. 3, we see that the behavior of the RC is oscillatory with sign-chaning behavior when the coupling constant increases for a particular U. The negative RC indicates a higher reverse current than the forward. It oscillates sign from the positive to negative and vice versa when we change the coupling strength from weak $(v/\Delta \approx 0.1)$ to a moderate value $(v/\Delta \approx 0.9)$. The sign reversal phenomenon of the RC is obtained as a result of the competition of the three energy scales. Note that, the RC becomes oscillatory for lower values of v mostly. Now, not only the sign, the U/v ratio controls the magnitude of the RC too. The overall behavior of the RC changes with the increase in the correlation strength. We achieve maximum RC as $\mathcal{R} \sim 72\%$ for the correlation $U/\Delta = 2$, which drops down to $\mathcal{R} \sim 20\%$ when the correlation is strong. Note that, in the reality, the Coulomb interaction is constant for a specific material. The coupling strength depends on the fabrication as well as on the SC lead materials. So, in order to utilize this sign-changing behavior and higher RC for practical applications, a combination of JDs based on different materials might be useful. Note that, the amount of the RC will change with the change in the energy level of the QD which can be tuned by the external gate potential as discussed in Refs. [25, 64] in detail.

On the whole, our main observations regarding the characteristic properties of our QD-based JD are twofold: (i) a field-free JDE is achievable for an weak-link (single QD) channel of the JJ in the presence of the chirality and Coulomb interaction without any explicit \mathcal{TRS} -breaking of the Hamiltonian [38, 47] and (ii) the RC (both magnitude and sign) is controllable by the competition between the Coulomb interaction and the lead-to-QD coupling strength.

B. Asymmetric coupling

With the understanding of the behavior of our QD-based JD for the symmetric coupling strength, we now proceed to explore the same for the asymmetric coupling constant $(v_{\rm L} \neq v_{\rm R})$ which is likely to happen in the reality when the junctions are not perfectly hybridized or two SC leads connecting the QD are different. Here also, we consider the parameter regime for the symmetric Anderson impurity model with $\varepsilon_d = -U/2$ where the HF approximation gives comparable results with other established technique like NRG. The asymmetric lead-to-QD coupling indulges a competition with the superconducting gap energy, which eventually helps the screening of the local moments and tries to keep the ground state of the system as a singlet as previously reported in the literature [72]. We consider $v_{\rm L}$ and $v_{\rm R}$ such that the system does not host any Kondo singlet and we ensure that by calculating the Kondo temperature T_K (see Appendix C). Thus, we focus on the effect of the asymmetric hybridization on the JC and rectification property.

1. Current-phase relation (CPR)

In Fig. 4, we show the effect of asymmetric coupling on the JC for various Coulomb correlation strengths. With the increase in the Coulomb correlation, the JC is reduced due to the Coulomb repulsion. We find that the asymmetry in the coupling coefficients in the two leads enhances the asymmetry in the forward and reverse currents $(I_c^- \neq I_c^+)$. We

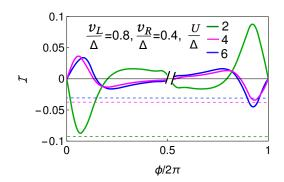


FIG. 4. Josephson current (\mathcal{I}) in units of $e\Delta$ as a function of superconducting phase difference (ϕ) for asymmetric QD-to-lead couplings and various Coulomb interaction strengths (U).

observe that the JC changes sign with the change in the Coulomb correlation strength from U/Δ . This sign change in the JC is an artefact of the $0-\pi$ phase transition in the JJ, which is well-explored in the literature [48, 52, 53, 92, 93]. For moderate Coulomb interaction strength $U/\Delta = 4$, the forward current is higher than the reverse current $(I_c^+ > I_c^-)$, whereas, for weak and comparatively larger U values, the reverse current dominates the forward current, resulting in an efficient diode effect.

2. Diode rectification property

In order to investigate the effect of the asymmetry of the coupling constants on the rectification, we now present the behavior of the RC as a function of the ratio of the lead-to-QD coupling $v_{\rm L}/v_{\rm R}$ for various correlation strength in Fig. 5. We find that the RC changes sign as the asymmetry $v_{\rm L}/v_{\rm R}$ increases. The change in the sign of the RC from the negative to the positive implies that the reverse current is higher than the forward current which is switched to the opposite i.e., the forward current becomes higher than the reverse one as mentioned in the previous section. Note that, in the previous section, the sign-chaning behavior is shown as a function of the correlation strength, which is true for the asymmetric coupling too. We avoid showing similar results for the asymmetric coupling case. Additionally, we find the sign-chaning behavior here with the asymmetry of the lead-to-QD coupling as well. Not only the sign, the magnitude of the RC also varies with the asymmetry depending on the interplay of the strength of the asymmetry and the correlation. We find higher RC ($\mathcal{R} \sim 60\%$) with strong asymmetry in the coupling strength for weak correlation, whereas, the RC drops to $\mathcal{R} \sim 12\%$ when both the correlation and the asymmetry are strong.

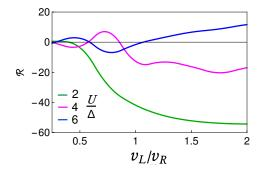


FIG. 5. Rectification coefficient (\mathcal{R} %) vs. the ratio of the two lead-to-QD coupling strengths ($v_{\rm L}/v_{\rm R}$) for various correlation strengths (U).

IV. SUMMARY AND CONCLUSION

In the present work, we have studied a chiral QD JJ in the presence of electron-electron interaction inside the dot. The number of up-spin and down-spin electrons inside the QD also differs due to the effective electronic correlation in the non-equilibrium transport. We solved the Coulomb correlation problem at the mean-field limit maintaining $T_K \ll \Delta$ and calculated the JC using the Keldysh non-equilibrium Green's function technique. We have found that the forward and reverse current in the JJ are significantly different from each other for both the symmetric and asymmetric coupling strengths of the two leads. The rectification property of our JD strongly depends on the competitive effects of the electronic correlation and the lead-to-QD coupling strengths. The sign-changing behavior of the RC depends on the Coulomb correlation strength in the QD and the lead-to-QD coupling coefficients. In all the previous works on the QD-based JDs, either an external magnetic field or magnetic impurity has been considered [24, 41, 42]. The uniqueness of our work lies into showing the appearance of the diode effect in the absence of any external field or magnetic impurity i.e., without explicitly breaking the TRS in the microscopic Hamiltonian of the chiral QD.

A few comments from the realization perspective are in order. In QD systems, the Coulomb correlation depends on the size of the QD as $U = \frac{e^2}{4\pi\epsilon_0 \epsilon r}$, where e and ϵ_0 , ϵ , r are the electronic charge, vacuum permittivity, effective dielectric constant of the material or medium, and the diameter of the QD, respectively. For a specific material, ϵ is constant but the QDs can be fabricated with different sizes so that the electronic interaction in the QD can be controlled. For example, in semiconductor QDs like InAs and GaAs QDs of sizes ~ 10 nm, the Coulomb correlations $U \sim 19 \text{ meV}$ and ~ 112 meV, respectively. For a carbon nanotube it becomes $U \sim 72 \text{ meV}$ keeping the same size. Thus, the correlation is defined by the choice of the material of the QD and its size. For SC materials Nb or Al with the transition temperature $T_c \sim 10 \text{ K}$, the gap $\Delta_0 \sim 1.41$, and 0.18 meV, respectively, can be considered. There exists a wide range of possibilities [94, 95] for choosing SC materials corresponding to the Coulomb interaction-mediated QDs. The effect of the competition between the interaction and the coupling strength plays a significant role in the JDE. This makes our QD-based JD model very efficient for studying the spin-qubits and quantum interference device (SQUIDS) [20, 96–99], quantum interferometers [17, 100], single-electron transistors [101–103] and many more.

ACKNOWLEDGMENTS

We acknowledge the Department of Space (DoS), Government of India for all support at Physical Research Laboratory. D. D. thanks Kuntal Bhattacharyya for bringing some important references into notice. P. D. acknowledges Mohit Randeria, Swati Chaudhary, and Debmalya Chakraborty for helpful discussion and the Anusandhan National Research Foundation (ANRF) (erstwhile Science and Enghineering Research board (SERB)), Department of Science and Technology (DST), Government of India, for the financial support through the Start-up Research Grant (File no. SRG/2022/001121).

Appendix A: Keldysh Green's function and Hartree-Fock method

In this section, we describe the HF solution of the Coulomb correlation and some important steps of the Keldysh Green's function method to calculate the JC through the correlated JJ.

In the Anderson impurity model, the effect of the Coulomb correlation can be calculated using the HF approximation when the spins of all the impurities in the system have a significant localized effect and the excitations in the system could be considered in the mean-field limit. In the HF regime, the model Hamiltonian of Eq. (2) can be written as,

$$\mathcal{H}_{dot} = \sum_{\sigma} \varepsilon_{d} d_{\sigma}^{\dagger} d_{\sigma} + U(\langle n_{d\downarrow} \rangle n_{d\uparrow} + \langle n_{d\uparrow} \rangle n_{d\downarrow} - \langle n_{d\downarrow} \rangle \langle n_{d\uparrow} \rangle)$$

$$= \sum_{\sigma} (\varepsilon_{d} + U \langle n_{d\bar{\sigma}} \rangle) d_{\sigma}^{\dagger} d_{\sigma} - U \langle n_{d\downarrow} \rangle \langle n_{d\uparrow} \rangle.$$
(A1)

The electron number operators $\langle n_{d\sigma} \rangle$ are calculated self-consistently. The accuracy of the JC calculated using the HF method depends on the choices of several energy parameters in the system. We consider the Coulomb correlation and the lead-to QD coupling parameters such that $U/v \gg 1$ maintaining $T_K \ll \Delta$ throughout our work.

Considering the HF approximated Hamiltonian, we calculate the JC using the Keldysh non-equilibrium Green's function technique. In order to solve the Hamiltonian, we use the Dyson equation of motion: $G^r = g^r + g^r \Sigma^r G^r$ to calculate the self-energy of the system in terms of the Keldysh retarded Green's function[87]. We find the retarded self-energy using the basis of Eq. (8) of the main text as

$$\Sigma^{\rm r} = \begin{pmatrix} 0 & 0 & V_{\rm L} \\ 0 & 0 & V_{\rm R} \\ V_{\rm L}^* & V_{\rm R}^* & 0 \end{pmatrix},\tag{A2}$$

where $V_{L(R)}$ represents the normalized coupling strength between the left (right) superconductor. This can be written

 $\begin{array}{c} 0.05 \\ \hline U \\ \hline -2, \alpha=0 \\ \hline \Delta \\ -2, \alpha=0.2 \\ \hline 0 \\ \hline 0 \\ 0 \\ \hline 0 \\ \phi/2\pi \end{array}$

FIG. 6. Josephson current (\mathcal{I}) in units of $e\Delta$ as a function of superconducting phase (ϕ).

 as

$$V_{\rm L(R)} = \begin{pmatrix} \mathcal{V}_{\rm L(R)} & 0 & 0 & 0\\ 0 & -\mathcal{V}_{\rm L(R)}^* & 0 & 0\\ 0 & 0 & \mathcal{V}_{\rm L(R)} & 0\\ 0 & 0 & 0 & -\mathcal{V}_{\rm L(R)}^* \end{pmatrix}, \tag{A3}$$

where $\mathcal{V}_{L(R)} = v_{L(R)}e^{i\frac{\Phi_{L(R)}}{2}}$. The Keldysh retarded Green's function for the uncoupled leads and the QD read as

$$g^{r} = \begin{pmatrix} g_{\rm LL}^{r} & 0 & 0\\ 0 & g_{\rm RR}^{r} & 0\\ 0 & 0 & g_{\rm dd}^{r} \end{pmatrix}.$$
 (A4)

The retarded Green's function for each lead of Eq. (A4) can be written as

$$g_{\nu\nu}^{r} = \begin{pmatrix} \langle \psi_{\uparrow} | g_{\nu\nu}^{r} | \psi_{\uparrow} \rangle & I_{2} \\ I_{2} & \langle \psi_{\downarrow} | g_{\nu\nu}^{r} | \psi_{\downarrow} \rangle \end{pmatrix}, \tag{A5}$$

where $\nu \in L/R$, I_2 is the 2 × 2 identity matrix, and $\psi_{\sigma}s$ are given by Eq. (8) of the main text. The other matrix elements are given by $g^r_{\nu\nu,\epsilon\sigma,\epsilon\sigma} = -i\pi\rho\rho_{\nu}$ and $g^r_{\nu\nu,\pm\epsilon\sigma,\mp\epsilon\sigma} = -i\pi\rho\rho_{\nu}\sigma\Delta/(\epsilon+i\eta^+)$. We consider the density of states for the QD as unity and the leads as

$$\rho_{\nu} = \begin{cases} \frac{|\epsilon_{\nu}|}{\sqrt{\epsilon_{\nu}^2 - \Delta^2}} & |\epsilon_{\nu}| > \Delta\\ \frac{-i\epsilon_{\nu}}{\sqrt{\Delta^2 - \epsilon_{\nu}^2}} & |\epsilon_{\nu}| < \Delta. \end{cases}$$
(A6)

The Green's function of the uncoupled QD with the electronic interaction is written as

$$g_{\rm dd}^r = \begin{pmatrix} g_{\rm e,\uparrow} & 0 & 0 & 0\\ 0 & g_{\rm h,\uparrow} & 0 & 0\\ 0 & 0 & g_{\rm e,\downarrow} & 0\\ 0 & 0 & 0 & g_{\rm h,\downarrow} \end{pmatrix},\tag{A7}$$

where each term follows,

$$g_{\mathrm{e}(\mathrm{h}),\sigma} = \frac{\tilde{\omega}_{\mathrm{e}(\mathrm{h}),\sigma} - U + U\langle n_{\mathrm{d}\bar{\sigma}} \rangle}{\tilde{\omega}_{\mathrm{e}(\mathrm{h}),\bar{\sigma}} (\tilde{\omega}_{\mathrm{e}(\mathrm{h}),\sigma} - U)},\tag{A8}$$

with $\tilde{\omega}_{e,\sigma} = \epsilon_{\nu} + i\eta - \varepsilon_{d} + \sigma \alpha \mathcal{I}$ and $\tilde{\omega}_{h,\sigma} = \epsilon_{\nu} + i\eta + \varepsilon_{d} + \sigma \alpha \mathcal{I}$.

Using the Keldysh retarded Green's function g^r of the uncoupled system and lead-to-QD coupling matrices $(V_{\rm L}, V_{\rm R})$, self-energy of the system Σ^r is calculated. Then, the Keldysh lesser Green's function $\mathcal{G}^{<}$ is calculated numerically using the fluctuation-dissipation theorem.

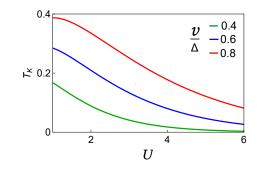


FIG. 7. Kondo temperature (T_K) as a function of correlation strength (in units of Δ).

Appendix B: Effect of chirality

In this section, we study the effect of the chirality parameter on the JC and the RC. We plot the JC in Fig. 6 for zero and finite chirality constant both in the presence and absence of the correlation. We find that the JC increases with the increase in the Coulomb interaction, but it increases more when the chirality coefficient becomes finite. In the absence of Coulomb correlation and chirality, the forward and the backward currents are exactly similar to each other i.e., $I_c^+ = I_c^-$. When we introduce the chirality in the QD, the finite Coulomb interaction gives rise to a vanishingly small asymmetry in the currents. This result in the absence of chirality corroborates with the results presented in the supplementary of Ref. [17] in the same limit of the correlation. The difference between I_c^+ and I_c^- increases with the finite chirality. The forward current is higher than the reverse current in the presence of the chirality and the correlation. We show the results for the lead-to-dot coupling $v/\Delta = 0.6$, but the asymmetry among the currents remains valid qualitatively for other values too. However, whether the forward current will be higher than the reverse or not will depend on the strength of the lead-to-QD coupling strength as shown in the main text.

Appendix C: Role of Kondo effect

In this section we present an account of the well-known Kondo effect which plays an important role in the transport through QD JJ. In an interacting QD-based JJ, the Kondo effect arises if the strong correlation through the formation of the Kondo singlet dominates the superconductivity. The competition between different energy scales like the superconducting gap energy Δ , Coulomb correlation U and lead-to-dot coupling v play significant roles in determining the state of the many-body system. To use the HF mean-field method for calculating the JC, it is important to prepare the system so that the Cooper pair tunnelling is not affected by the Kondo effect [50, 65, 67]. To ensure it, we measure the Kondo temperature of the system which depends on the U, v and the QD energy level ϵ_d following the relation [65, 90],

$$T_{\rm K} = \sqrt{\frac{Uv}{2}} exp[\pi \frac{\varepsilon_d}{2v} (1 + \frac{\varepsilon_d}{U})]. \tag{C1}$$

and plot it in Fig. 7, we plot it as a function of correlation strength for various lead-to-QD coupling coefficients v maintaining $T_K \ll \Delta$. The decaying nature of the Kondo temperature proves that the system does not enter the Kondo regime for the entire regime of U.

Appendix D: Electron number densities

For an interacting QD, the Coulomb correlation using the HF approximation leads to the symmetry-breaking for the up- and down-spin electron densities in the JJ [67]. To find out the intrinsic reason for the underlying diode effect in our model JJ, we calculate the change in the number of the up- and down-spin electrons ($\delta n = |n_{\uparrow} - n_{\downarrow}|$) in the QD. Using Eq. (13), we calculate the spin-dependent electron densities self-consistently following the relation

$$\langle n_{\mathrm{d}\sigma} \rangle = \int \frac{dE}{2\pi i} \mathcal{G}_{\mathrm{dd},\sigma\sigma}^{<}(E)$$
 (D1)

and plot it in Fig. 8 considering different values of U keeping $v/\Delta = 0.6$. We see that the number densities for the upand down-spins are not same. The difference i.e., δn varies with ϕ and also with U. Thus asymmetry is responsible for the diode effect. The difference between the number of up- and down-spin electrons is much higher when the interaction strength is weak and it corroborates with the higher diode effect in our QD JJ for weak interaction discussed previously. It deceases for the moderate or strong interaction and also becomes almost constant with the change in ϕ .

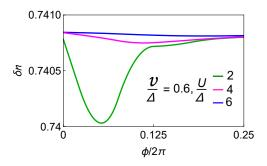


FIG. 8. Difference in up-spin and down-spin electron number density δn as a function of superconducting phase (ϕ).

- [1] F. Braun, "Ueber die stromleitung durch schwefelmetalle," Annalen der Physik **229**, 556–563 (1875).
- [2] W. Shockley, Electrons and Holes in Semiconductors: With Applications to Transistor Electronics, Bell Telephone Laboratories series (Van Nostrand, 1950).
- [3] H. L. Madkour, Nanoelectronic Materials (Springer, 2019).
- [4] S. M. Sze and M. K. Lee, Semiconductor Devices: Physics and Technology, 3rd Edition (Wiley, 2016).
- [5] F. Ando, Y. Miyasaka, T. Li, J. Ishizuka, T. Arakawa, Y. Shiota, T. Moriyama, Y. Yanase, and T. Ono, "Observation of superconducting diode effect," Nature 584, 373–376 (2020).
- [6] E. Strambini, M. Spies, N. Ligato, S. Ilić, M. Rouco, C. González-Orellana, M. Ilyn, C. Rogero, F. Bergeret, J. Moodera, et al., "Superconducting spintronic tunnel diode," Nature communications 13, 2431 (2022).
- [7] H. Narita, J. Ishizuka, R. Kawarazaki, D. Kan, Y. Shiota, T. Moriyama, Y. Shimakawa, A. V. Ognev, A. S. Samardak, Y. Yanase, *et al.*, "Field-free superconducting diode effect in noncentrosymmetric superconductor/ferromagnet multilayers," Nature Nanotechnology 17, 823–828 (2022).
- [8] A. Daido, Y. Ikeda, and Y. Yanase, "Intrinsic superconducting diode effect," Phys. Rev. Lett. 128, 037001 (2022).
- [9] T. de Picoli, Z. Blood, Y. Lyanda-Geller, and J. I. Väyrynen, "Superconducting diode effect in quasi-one-dimensional systems," Phys. Rev. B 107, 224518 (2023).
- [10] J.-X. Hu, Z.-T. Sun, Y.-M. Xie, and K. T. Law, "Josephson diode effect induced by valley polarization in twisted bilayer graphene," Phys. Rev. Lett. 130, 266003 (2023).
- [11] B. Zinkl, K. Hamamoto, and M. Sigrist, "Symmetry conditions for the superconducting diode effect in chiral superconductors," Phys. Rev. Res. 4, 033167 (2022).
- [12] S. Banerjee and M. S. Scheurer, "Enhanced superconducting diode effect due to coexisting phases," Phys. Rev. Lett. 132, 046003 (2024).
- [13] Y. Yerin, S.-L. Drechsler, A. A. Varlamov, M. Cuoco, and F. Giazotto, "Supercurrent rectification with time-reversal symmetry broken multiband superconductors," (2024), arXiv:2404.12641 [cond-mat.supr-con].
- [14] J. S. Meyer and M. Houzet, "Josephson diode effect in a ballistic single-channel nanowire," (2024), arXiv:2404.01429 [cond-mat.mes-hall].
- [15] K. Misaki and N. Nagaosa, "Theory of the nonreciprocal josephson effect," Phys. Rev. B 103, 245302 (2021).
- [16] Y. Zhang, Y. Gu, P. Li, J. Hu, and K. Jiang, "General theory of josephson diodes," Phys. Rev. X 12, 041013 (2022).
- [17] R. S. Souto, M. Leijnse, and C. Schrade, "Josephson diode effect in supercurrent interferometers," Phys. Rev. Lett. 129, 267702 (2022).
- [18] Y.-J. Wei, H.-L. Liu, J. Wang, and J.-F. Liu, "Supercurrent rectification effect in graphene-based josephson junctions," Phys. Rev. B 106, 165419 (2022).
- [19] M. Davydova, S. Prembabu, and L. Fu, "Universal josephson diode effect," Science Advances 8, eabo0309 (2022).
- [20] Y. V. Fominov and D. S. Mikhailov, "Asymmetric higher-harmonic squid as a josephson diode," Phys. Rev. B 106, 134514 (2022).
- [21] B. Lu, S. Ikegaya, P. Burset, Y. Tanaka, and N. Nagaosa, "Tunable josephson diode effect on the surface of topological insulators," Phys. Rev. Lett. 131, 096001 (2023).
- [22] H. Huang, T. de Picoli, and J. I. Väyrynen, "Superconducting diode effect in two-dimensional topological insulator edges and josephson junctions," Applied Physics Lettes 125, 032602 (2024).
- [23] P. Chatterjee and P. Dutta, "Quasiparticles-mediated thermal diode effect in weyl josephson junctions," New Journal of Physics 26, 073035 (2024).

- [24] Q. Cheng and Q.-F. Sun, "Josephson diode based on conventional superconductors and a chiral quantum dot," Phys. Rev. B 107, 184511 (2023).
- [25] D. Debnath and P. Dutta, "Gate-tunable josephson diode effect in rashba spin-orbit coupled quantum dot junctions," Phys. Rev. B 109, 174511 (2024).
- [26] L. Bauriedl, C. Bäuml, L. Fuchs, C. Baumgartner, N. Paulik, J. M. Bauer, K.-Q. Lin, J. M. Lupton, T. Taniguchi, K. Watanabe, C. Strunk, and N. Paradiso, "Supercurrent diode effect and magnetochiral anisotropy in few-layer nbse2," Nature Communications 13, 4266 (2022).
- [27] Y. Mao, Q. Yan, Y.-C. Zhuang, and Q.-F. Sun, "Universal spin superconducting diode effect from spin-orbit coupling," Phys. Rev. Lett. 132, 216001 (2024).
- [28] H. Wu, Y. Wang, Y. Xu, P. K. Sivakumar, C. Pasco, U. Filippozzi, S. S. P. Parkin, Y.-J. Zeng, T. McQueen, and M. N. Ali, "The field-free josephson diode in a van der waals heterostructure," Nature 604, 653–656 (2022).
- [29] A. Costa, J. Fabian, and D. Kochan, "Microscopic study of the josephson supercurrent diode effect in josephson junctions based on two-dimensional electron gas," Phys. Rev. B 108, 054522 (2023).
- [30] J. J. He, Y. Tanaka, and N. Nagaosa, "The supercurrent diode effect and nonreciprocal paraconductivity due to the chiral structure of nanotubes," Nature Communications 14, 3330 (2023).
- [31] H. F. Legg, D. Loss, and J. Klinovaja, "Superconducting diode effect due to magnetochiral anisotropy in topological insulators and rashba nanowires," Phys. Rev. B **106**, 104501 (2022).
- [32] B. Pal, A. Chakraborty, P. K. Sivakumar, M. Davydova, A. K. Gopi, A. K. Pandeya, J. A. Krieger, Y. Zhang, M. Date, S. Ju, N. Yuan, N. B. M. Schröter, L. Fu, and S. S. P. Parkin, "Josephson diode effect from cooper pair momentum in a topological semimetal," Nature Physics 18, 1228–1233 (2022).
- [33] K. Chen, B. Karki, and P. Hosur, "Intrinsic superconducting diode effects in tilted weyl and dirac semimetals," arXiv:2309.11501 (2023).
- [34] J. Cayao, N. Nagaosa, and Y. Tanaka, "Enhancing the josephson diode effect with majorana bound states," Phys. Rev. B 109, L081405 (2024).
- [35] Z. Liu, L. Huang, and J. Wang, "Josephson diode effect in topological superconductor," (2024), arXiv:2311.09009 [cond-mat.supr-con].
- [36] T. Liu, M. Smith, A. V. Andreev, and B. Z. Spivak, "Giant nonreciprocity of current-voltage characteristics of noncentrosymmetric superconductor-normal metal-superconductor junctions," Phys. Rev. B 109, L020501 (2024).
- [37] D. Chakraborty and A. M. Black-Schaffer, "Perfect superconducting diode effect in altermagnets," (2024), arXiv:2408.07747 [cond-mat.supr-con].
- [38] M. Nadeem, M. S. Fuhrer, and X. Wang, "The superconducting diode effect," Nature Reviews Physics 5, 558–577 (2023).
- [39] Y. Tanaka, "Multicomponent superconductivity based on multiband superconductors," Superconductor Science and Technology 28, 034002 (2015).
- [40] C. Baumgartner, L. Fuchs, A. Costa, S. Reinhardt, S. Gronin, G. C. Gardner, T. Lindemann, M. J. Manfra, F. J. P. E., D. Kochan, J. Fabian, N. Paradiso, and C. Strunk, "Supercurrent rectification and magnetochiral effects in symmetric josephson junctions," Nature Nanotechnology 17, 39–44 (2022).
- [41] M. Trahms, L. Melischek, J. F. Steiner, B. Mahendru, I. Tamir, N. Bogdanoff, O. Peters, G. Reecht, C. B. Winkelmann, F. von Oppen, and K. J. Franke, "Diode effect in josephson junctions with a single magnetic atom," Nature 615, 628–633 (2023).
- [42] Y.-F. Sun, Y. Mao, and Q.-F. Sun, "Design of josephson diode based on magnetic impurity," Phys. Rev. B 108, 214519 (2023).
- [43] Y. Y and O. A, N, "Proximity and josephson effects in microstructures based on multiband superconductors," Low temperature physics 43, 1013–1037 (2017).
- [44] N. H. Aase, K. Mæland, and A. Sudbø, "Multiband strong-coupling superconductors with spontaneously broken timereversal symmetry," Phys. Rev. B 108, 214508 (2023).
- [45] J. M. Link and I. F. Herbut, "Bogoliubov-fermi surfaces in noncentrosymmetric multicomponent superconductors," Phys. Rev. Lett. 125, 237004 (2020).
- [46] T. Paul, V. F. Becerra, and T. Hyart, "Interplay of quantum spin hall effect and spontaneous time-reversal symmetry breaking in electron-hole bilayers. i. transport properties," Phys. Rev. B 106, 235420 (2022).
- [47] T. Morimoto and N. Nagaosa, "Nonreciprocal current from electron interactions in noncentrosymmetric crystals: roles of time reversal symmetry and dissipation," Scientific Reports 8, 2973 (2018).
- [48] M. Kocsis, Z. Scherübl, G. Fülöp, P. Makk, and S. Csonka, "Strong nonlocal tuning of the current-phase relation of a quantum dot based andreev molecule," (2024), arXiv:2303.14842 [cond-mat.mes-hall].
- [49] C. J. Trimble, M. T. Wei, N. F. Q. Yuan, S. S. Kalantre, P. Liu, H.-J. Han, M.-G. Han, Y. Zhu, J. J. Cha, L. Fu, and J. R. Williams, "Josephson detection of time-reversal symmetry broken superconductivity in snte nanowires," npj Quantum Materials 6, 2397–4648 (2021).
- [50] C. Karrasch, A. Oguri, and V. Meden, "Josephson current through a single anderson impurity coupled to bcs leads," Phys. Rev. B 77, 024517 (2008).
- [51] O. Derzhko and S. Kawaguchi, "Josephson current through a quantum dot connected with superconducting leads," Advances in Condensed Matter Physics (2019), 10.1155/2019/5639487.
- [52] F. Siano and R. Egger, "Josephson current through a nanoscale magnetic quantum dot," Phys. Rev. Lett. 93, 047002 (2004).
- [53] R. Delagrange, R. Weil, A. Kasumov, M. Ferrier, H. Bouchiat, and R. Deblock, "0-π quantum transition in a carbon nanotube josephson junction: Universal phase dependence and orbital degeneracy," Phys. Rev. B **93**, 195437 (2016).

- [54] I. Weymann and K. P. Wójcik, "Andreev transport in a correlated ferromagnet-quantum-dot-superconductor device," Phys. Rev. B 92, 245307 (2015).
- [55] A. Martín-Rodero and A. L. Yeyati, "Josephson and andreev transport through quantum dots," Advances in Physics 60, 899–958 (2011).
- [56] R. Žitko, M. Lee, R. López, R. Aguado, and M.-S. Choi, "Josephson current in strongly correlated double quantum dots," Phys. Rev. Lett. 105, 116803 (2010).
- [57] J. F. Rentrop, S. G. Jakobs, and V. Meden, "Nonequilibrium transport through a josephson quantum dot," Phys. Rev. B 89, 235110 (2014).
- [58] J. C. Estrada Saldaña, A. Vekris, G. Steffensen, R. Žitko, P. Krogstrup, J. Paaske, K. Grove-Rasmussen, and J. Nygård, "Supercurrent in a double quantum dot," Phys. Rev. Lett. 121, 257701 (2018).
- [59] A. Brunetti, A. Zazunov, A. Kundu, and R. Egger, "Anomalous josephson current, incipient time-reversal symmetry breaking, and majorana bound states in interacting multilevel dots," Phys. Rev. B 88, 144515 (2013).
- [60] Y. C. Hsu, W. J. Chen, and C. T. Wu, "Quantum phase transitions in superconductor-quantum-dot-superconductor josephson structures with attractive intradot interaction," Phys. Rev. B 102, 214507 (2020).
- [61] N. F. Yuan and L. Fu, "Supercurrent diode effect and finite-momentum superconductors," Proceedings of the National Academy of Sciences 119, e2119548119 (2022).
- [62] W. Mayer, M. C. Dartiailh, J. Yuan, K. S. Wickramasinghe, E. Rossi, and J. Shabani, "Gate controlled anomalous phase shift in al/inas josephson junctions," Nature communications 11, 212 (2020).
- [63] M. Hashimoto, Y. Yamada, Y. Tanaka, Y. Teratani, T. Kemi, N. Kawakami, and A. Oguri, "Nonlocal andreev transport through a quantum dot in a magnetic field: Interplay between kondo, zeeman, and cooper-pair correlations," Phys. Rev. B 109, 035404 (2024).
- [64] B. Kumar, S. Verma, T. Chamoli, and Ajay, "Josephson transport across t-shaped and series-configured double quantum dots system at infinite-u limit," The European Physical Journal B 96 (2023).
- [65] M.-S. Choi, M. Lee, K. Kang, and W. Belzig, "Kondo effect and josephson current through a quantum dot between two superconductors," Phys. Rev. B 70, 020502 (2004).
- [66] A. V. Rozhkov and D. P. Arovas, "Josephson coupling through a magnetic impurity," Phys. Rev. Lett. 82, 2788–2791 (1999).
- [67] T. Yoshioka and Y. Ohashi, "Numerical renormalization group studies on single impurity anderson model in superconductivity: A unified treatment of magnetic, nonmagnetic impurities, and resonance scattering," Journal of the Physical Society of Japan 69, 1812–1823 (2000).
- [68] J. Kondo, "Resistance minimum in dilute magnetic alloys," Progress of Theoretical Physics 32, 37–49 (1964).
- [69] S. M.Cronenwett, T. H. Oosterkamp, and L. P. Kouwenhoven, "A tunable kondo effect in quantum dots," Science 281, 540–544 (1998).
- [70] L. Kouwenhoven and L. Glazman, "Revival of the kondo effect," Physics World 14, 33 (2001).
- [71] M. R. Buitelaar, T. Nussbaumer, and C. Schönenberger, "Quantum dot in the kondo regime coupled to superconductors," Phys. Rev. Lett. 89, 256801 (2002).
- [72] Y. Tanaka, A. Oguri, and A. C. Hewson, "Kondo effect in asymmetric josephson couplings through a quantum dot," New Journal of Physics 9, 115 (2007).
- [73] J. C. Estrada Saldaña, A. Vekris, G. Steffensen, R. Žitko, P. Krogstrup, J. Paaske, K. Grove-Rasmussen, and J. Nygård, "Supercurrent in a double quantum dot," Phys. Rev. Lett. 121, 257701 (2018).
- [74] A. Bargerbos, M. Pita-Vidal, R. Žitko, J. Ávila, L. J. Splitthoff, L. Grünhaupt, J. J. Wesdorp, C. K. Andersen, Y. Liu, L. P. Kouwenhoven, R. Aguado, A. Kou, and B. van Heck, "Singlet-doublet transitions of a quantum dot josephson junction detected in a transmon circuit," PRX Quantum 3, 030311 (2022).
- [75] P. Zalom, M. Žonda, and T. Novotný, "Hidden symmetry in interacting-quantum-dot-based multiterminal josephson junctions," Phys. Rev. Lett. 132, 126505 (2024).
- [76] S. De Franceschi, L. Kouwenhoven, C. Schönenberger, and W. Wernsdorfer, "Hybrid superconductor-quantum dot devices," Nature Nanotechnology, 703–711 (2010).
- [77] J.-X. Lin, P. Siriviboon, H. D. Scammell, S. Liu, D. Rhodes, K. Watanabe, T. Taniguchi, J. Hone, M. S. Scheurer, and J. I. A. Li, "Zero-field superconducting diode effect in small-twist-angle trilayer graphene," Nat. Phys. 18, 1221–1227 (2022).
- [78] L. V. Keldysh, "Diagram technique for nonequilibrium processes," Zh. Eksp. Teor. Fiz. 47, 1515–1527 (1964).
- [79] E. Vecino, A. Martín-Rodero, and A. L. Yeyati, "Josephson current through a correlated quantum level: Andreev states and π junction behavior," Phys. Rev. B 68, 035105 (2003).
- [80] A. Martín-Rodero and A. L. Yeyati, "The andreev states of a superconducting quantum dot: mean field versus exact numerical results," Journal of Physics: Condensed Matter 24, 385303 (2012).
- [81] Q.-f. Sun, J. Wang, and T.-h. Lin, "Control of the supercurrent in a mesoscopic four-terminal josephson junction," Phys. Rev. B 62, 648–660 (2000).
- [82] Q.-f. Sun, B.-g. Wang, J. Wang, and T.-h. Lin, "Electron transport through a mesoscopic hybrid multiterminal resonanttunneling system," Phys. Rev. B 61, 4754–4761 (2000).
- [83] A. P. Jauho, N. S. Wingreen, and Y. Meir, "Time-dependent transport in interacting and noninteracting resonanttunneling systems," Phys. Rev. B 50, 5528–5544 (1994).
- [84] S. Datta, *Electronic transport in mesoscopic systems* (Cambridge university press, 1997).
- [85] R. Kubo, "The fluctuation-dissipation theorem," Reports on Progress in Physics 29, 255 (1966).

- [86] A. Kamenev, Field Theory of Non-Equilibrium Systems (Cambridge University Press, 2011).
- [87] G. D. Mahan, Many Particle Physics, Third Edition (Plenum, New York, 2000).
- [88] M. Gupta, G. Graziano, M. Pendharkar, J. T. Dong, C. P. Dempsey, C. Palmstrøm, and V. S. Pribiag, "Gate-tunable superconducting diode effect in a three-terminal josephson device," Nat. Commun. 14 (2023).
- [89] M. S. Dresselhaus, G. Dresselhaus, and P. C. Eklund, Science of fullerenes and carbon nanotubes: their properties and applications (Elsevier, 1996).
- [90] L. I. Glazman and K. A. Matveev, "Resonant Josephson current through Kondo impurities in a tunnel barrier," Soviet Journal of Experimental and Theoretical Physics Letters 49, 659 (1989).
- [91] A. Hewson, *The Kondo Problem to Heavy Fermions* (Cambridge Studies in Magnetism (No. 2), Cambridge University Press, 1993).
- [92] A. Kadlecová, M. Žonda, and T. Novotný, "Quantum dot attached to superconducting leads: Relation between symmetric and asymmetric coupling," Phys. Rev. B 95, 195114 (2017).
- [93] S. Kawaguchi, "Josephson current through a quantum dot connected with superconducting leads," Advances in Condensed Matter Physics 2019 (2019).
- [94] G. A. Pan, D. Ferenc Segedin, H. LaBollita, Q. Song, E. M. Nica, B. H. Goodge, A. T. Pierce, S. Doyle, S. Novakov, D. Córdova Carrizales, A. T. N'Diaye, P. Shafer, H. Paik, J. T. Heron, J. A. Mason, A. Yacoby, L. F. Kourkoutis, O. Erten, C. M. Brooks, A. S. Botana, and J. A. Mundy, "Superconductivity in a quintuple-layer square-planar nickelate," Nature Materials 21, 160–164 (2022).
- [95] A. Sundaresh, J. I. Väyrynen, Y. Lyanda-Geller, and L. P. Rokhinson, "Diamagnetic mechanism of critical current non-reciprocity in multilayered superconductors," Nature Communications 14 (2023).
- [96] D. Loss and D. P. DiVincenzo, "Quantum computation with quantum dots," Phys. Rev. A 57, 120-126 (1998).
- [97] J. J. Cuozzo, W. Pan, J. Shabani, and E. Rossi, "Microwave-tunable diode effect in asymmetric squids with topological josephson junctions," Phys. Rev. Res. 6, 023011 (2024).
- [98] A. Greco, Q. Pichard, E. Strambini, and F. Giazotto, "Double loop dc-squid as a tunable josephson diode," (2024), arXiv:2404.05521 [cond-mat.supr-con].
- [99] W. Yu, J. J. Cuozzo, K. Sapkota, E. Rossi, D. X. Rademacher, T. M. Nenoff, and W. Pan, "Time reversal symmetry breaking and zero magnetic field josephson diode effect in dirac semimetal Cd₃As₂ mediated asymmetric squids," Phys. Rev. B **110**, 104510 (2024).
- [100] C. Ciaccia, R. Haller, A. C. C. Drachmann, T. Lindemann, M. J. Manfra, C. Schrade, and C. Schönenberger, "Gatetunable josephson diode in proximitized inas supercurrent interferometers," Phys. Rev. Res. 5, 033131 (2023).
- [101] H. Shimada, K. Miyawaki, A. Hagiwara, K. Takeda, and Y. Mizugaki, "Characterization of superconducting singleelectron transistors with small $Al/AlO_x/V$ josephson junctions," Superconductor Science and Technology 27, 115015 (2014).
- [102] A. Shnirman and G. Schon, "Quantum measurements performed with a single-electron transistor," Phys. Rev. B 57, 15400–15407 (1998).
- [103] L. Sobral Rey, D. C. Ohnmacht, C. B. Winkelmann, J. Siewert, W. Belzig, and E. Scheer, "Interplay of andreev reflection and coulomb blockade in hybrid superconducting single-electron transistors," Phys. Rev. Lett. 132, 057001 (2024).