# Towards Efficient Optimizer Design for LLM via Structured Fisher Approximation with a Low-Rank Extension

Wenbo Gong\* Microsoft Research wenbogong@microsoft.com Meyer Scetbon\* Microsoft Research t-mscetbon@microsoft.com Chao Ma\* Microsoft Research chao.ma@microsoft.com

Edward Meeds Microsoft Research edward.meeds@microsoft.com

# Abstract

Designing efficient optimizers for large language models (LLMs) with low-memory requirements and fast convergence is an important and challenging problem. This paper makes a step towards the systematic design of such optimizers through the lens of structured Fisher information matrix (FIM) approximation. We show that many state-of-the-art efficient optimizers can be viewed as solutions to FIM approximation (under the Frobenius norm) with specific structural assumptions. Building on these insights, we propose two design recommendations of practical efficient optimizers for LLMs, involving the careful selection of structural assumptions to balance generality and efficiency, and enhancing memory efficiency of optimizers with general structures through a novel low-rank extension framework. We demonstrate how to use each design approach by deriving new memory-efficient optimizers: Row and Column Scaled SGD (RACS) and Adaptive low-dimensional subspace estimation (Alice). Experiments on LLaMA pre-training (up to 1B parameters) validate the effectiveness, showing faster and better convergence than existing memory-efficient baselines and Adam with little memory overhead. Notably, Alice achieves better than  $2 \times$  faster convergence over Adam, while RACS delivers strong performance on the 1B model with SGD-like memory.

# 1 Introduction

Adaptive optimizers are critical in training large language models (LLMs). Yet, as models and datasets continue to grow, one important issue associated with scaling is the memory overhead of many optimizers, especially in a distributed training setup [Dubey et al., 2024, Korthikanti et al., 2023]. This has several implications for training, including increased GPU requirements or reduced per-device batch size, which lowers overall training throughput. Adam, for instance, triples memory requirements due to the storage of two internal exponential moving average (EMA) states, while other optimizers [Gupta et al., 2018, Vyas et al., 2024] with faster convergence (in terms of training steps) can further inflate the total memory. Meanwhile, some memory efficient optimizers, like stochastic gradient descent (SGD), fail to train the LLMs effectively. Thus, designing efficient optimizers has become increasingly important.<sup>\*</sup>

<sup>&</sup>lt;sup>\*</sup>These authors contributed equally to this work.

<sup>&</sup>lt;sup>\*</sup>We define efficiency as the amount of memory and wall-clock time used to achieve a target evaluation loss

There are several promising lines of research that have advanced one or more of these aspects of efficiency. One aims to design new optimizers that reduce, or remove entirely, internal optimizer states without expensive per-step computation [Jordan et al., 2024, Ma et al., 2024, Xu et al., 2024, Zhang et al., 2024, Zhu et al., 2024]. Alternatively, low-rank approximations of gradients have also been used to reduce the memory of states with a slight degradation in performance [Chen et al., 2024a, Hu et al., 2021, Lialin et al., 2023, Si et al., 2024, Zhao et al., 2024a]. Despite these advances, developing new optimizers remains challenging. To address this, this paper explores structured FIM approximation as a practical framework for optimizer design.

To demonstrate the effectiveness of this framework, we begin by showing that many existing optimizers and gradient operators, including Adam, Shampoo, gradient normalization and whitening [Gupta et al., 2018, Jordan et al., 2024, Ma et al., 2024, Vyas et al., 2024, You et al., 2019, Zhang et al., 2024], can be recast under it, with different structural assumptions. We then go on to show how to derive two generalizations of Adam<sup>\*</sup> with structures based on block diagonal matrices and Kronecker products, named Eigenspace Adam (Eigen-Adam) and SOAP/AdaDiag++ [Anonymous, 2024, Vyas et al., 2024]. Although this framework provides a clear link between structures and optimizers, working with more general structures that improve the FIM approximation can come at the cost of efficiency. For example, SOAP can require 7 times more memory than SGD.

Building on these insights, our first design recommendation proposes to choose structural assumptions that balance generality with practical efficiency. We demonstrate this by choosing a structure that generalizes gradient normalization, leading to a new efficient optimizer, Row and Column Scaled SGD (RACS), with SGD-like memory requirements.

For optimizers with more general structures it may not be always possible to achieve such a balance. Instead of rejecting the potential of these generalizations, our second design recommendation proposes to apply a novel low-rank extension framework to improve their efficiency. This framework consists of three steps that can convert full-rank optimizers with more general structures into their low-rank approximations with reduced memory and computational costs. We demonstrate this by deriving a low-rank extension of Eigen-Adam, called <u>Adaptive low-dimensional subspace estimation</u> (Alice).

On experiments of pre-training LLaMA [Touvron et al., 2023] with C4 dataset [Raffel et al., 2020], we demonstrate that RACS and Alice consistently outperform Adam and several memory-efficient baselines. Alice achieves better than  $2 \times$  speed-ups compared to Adam, and RACS performs strongly on pre-training the 1B LLaMA. Additionally, our preliminary results indicate that the 1B model trained by Alice reaches evaluation perplexity on-par or better than the 7B model trained with other memory-efficient baselines.

To summarize, our contributions are:

- We propose structured FIM approximation as a practical framework for optimizer design and show that several existing optimizers can be viewed as special cases within this framework.
- We propose to design optimizers by choosing structures that balance generality and efficiency and demonstrate it with a new optimizer, RACS.
- We present a low-rank extension framework to convert full-rank optimizers to corresponding low-rank approximations and demonstrate it with a new optimizer Alice.
- We demonstrate the effectiveness of RACS and Alice on LLaMa pre-training tasks when compared to Adam and other baselines.

# 2 **Preliminaries**

#### 2.1 Basic notations and setup

Throughout the paper we consider 2D matrix parameters W (i.e. layer weights) of size  $m \times n$  and  $m \leq n$ ; the operation  $\operatorname{Vec}(\cdot)$  vectorizes the input matrix by stacking its columns;  $\operatorname{Mat}(\cdot)$  is the inverse of  $\operatorname{Vec}(\cdot)$  and reshapes the vector back into a matrix. We use  $\mathcal{L}_{\theta}$  as the loss function where  $\theta = \operatorname{Vec}(W)$ .  $G = \nabla_W \mathcal{L}$  is the matrix gradient and  $\vec{g}$  is the vectorized gradient, i.e.  $\vec{g} = \operatorname{Vec}(G)$ .

<sup>&</sup>lt;sup>\*</sup>Generality of structural assumption defines how relaxed this assumption is. We say structure A is more general than B iff. B can be recovered by applying further constraints on A. The general structures tend to give better approximations to FIM than the less general one.

Table 1: The summary of underlying structure assumptions of existing and newly proposed optimizers, along with practical efficiency. "Generalizes" refers to the optimizer whose structure is generalized, e.g. Eigen-Adam's structure generalizes Adam (see App. E.1 for further details). Optimizers in blue color are new. The "Computation" is the cost of per-step of the optimizer update. We assume  $n \ge m \gg r$ .

$n \ge m \nearrow$	1.						
	Adam	Shampoo	Eigen-Adam/AdaDiag	SOAP/AdaDiag++	GaLore	RACS	Alice
Stucture	$\text{Diag}_{v}(v)$	$R_n^{rac{1}{2}}\otimes L_m^{rac{1}{2}}$	$\text{Diag}_{B}(\{U_{f}D_{i}U_{f}^{T}\}_{i})$	$(U_R \otimes U_L) \tilde{D} (U_R \otimes U_L)^T$	Approx. Alice	$oldsymbol{S}\otimesoldsymbol{Q}$	Low-rank to Eigen-Adam
Generalizes	N/A	N/A	Adam	Eigen-Adam + Shampoo	N/A	Normalization	GaLore
Computation	O(mn)	$O(m^3 + n^3)$	$O(m^{3})$	$O(m^3 + n^3)$	$O(mnr + m^2n/K)$	O(mn)	$O(mnr + m^2r/K)$
Memory	3mn	$mn + m^2 + n^2$	$3mn + 2m^2$	$3mn + 2m^2 + 2n^2$	mn + 2nr + mr	mn + m + n + 1	$mn + 2nr + mr + n + r^2$
Full-rank update	<ul> <li>✓</li> </ul>	$\checkmark$	$\checkmark$	$\checkmark$	X	$\checkmark$	$\checkmark$
Section	Sec. 3.1	Sec. 3.2	Sec. 3.4	Sec. 3.5	App. B.11	Sec. 4	Sec. 5.4

 $g_i$  denotes the  $i^{\text{th}}$  column of G. In the paper, we assume W are parameters of one layer.  $\otimes$  indicates the Kronecker product. By default, we use  $M^{\odot 2}$  and  $\sqrt{M}$  to denote the element-wise square and square-root of matrix, and  $M^2$  and  $M^{\frac{1}{2}}$  indicate the matrix square and square-root by default. For vectors v, both  $v^2$  and  $v^{\frac{1}{2}}$  represent element-wise operations. EVD(M, r) performs the eigen-value decomposition (EVD) and keeps the top r eigenvectors ordered by the descending eigenvalues. If r is omitted, we keep all eigenvectors. QR(M) with orthonormal  $M \in \mathbb{R}^{m \times r}$  obtains the remaining m - r orthogonal basis via QR decomposition.

We also introduce the following diagonal operations: Diag(M) will extract the diagonals of M to a vector.  $\text{Diag}_{B}(M_{1}, \ldots, M_{n})$  will stack the input sequence of matrices to form a larger block diagonal matrix.  $\text{Diag}_{V}(v)$  will expand the input vector v to a pure diagonal matrix.  $\text{Diag}_{M}(M)$  will expand the input vector v to a pure diagonal matrix.  $\text{Diag}_{M}(M)$  will expand the input vector v to a pure diagonal matrix.  $\text{Diag}_{M}(M)$  will expand the input M to a larger pure diagonal matrix by stacking the element of M in a column-wise order. We demonstrate the above operations with examples in App. A. Note that results in this paper may involve the expectation  $\mathbb{E}[\cdot]$  of some quantities, we assume the use of an EMA as its practical estimation.

#### 2.2 Fisher information and natural gradient descent

Fisher information is a fundamental concept in statistics that measures the amount of information a random variable carries about a parameter of interest. In this paper, we ignore dependence between layers and treat each layer independently. Under the context of LLMs, with the vectorized minibatched gradient of one layer  $\vec{g}$ , we define the empirical FIM for that layer as  $F = \mathbb{E}[\vec{g}\vec{g}^T]$ . Natural gradient descent (NGD) leverages the inverse of FIM to smooth the local geometry to improve convergence and stabilize training [Martens, 2020]. In practice, the square-root inverse of FIM may be preferred due to its properties and improved performance on certain optimization problems [Bergstra and Bengio, 2012, Choi, 2019, Lin et al., 2024, Loshchilov and Hutter, 2016, Yang and Laaksonen, 2008]. The corresponding update of W is:

$$\boldsymbol{W} \leftarrow \boldsymbol{W} - \lambda \operatorname{Mat}(\boldsymbol{F}^{-\frac{1}{2}} \nabla_{\theta} \mathcal{L}).$$
 (1)

Due to the large size of  $F \in \mathbb{R}^{mn \times mn}$ , computing its inverse is a significant impediment to applying this update rule in practice. One way to address this is to enforce certain structures to approximate FIM. In this paper, we consider two main classes of structures: block diagonal and Kronecker product matrices. They possess favorable properties that can significantly reduce computational complexity. App. B.2 provides a brief introduction and summary of their key properties. We also include a comprehensive background in App. B to be more self-contained.

# **3** Structural Approximation to FIM

The structured FIM approximation framework consists of three steps: first, choose a structure to approximate FIM  $\tilde{F}$ ; second, find a solution for the approximation by minimizing the following objective:

$$\min_{\tilde{F}\in\mathcal{H}} \|\tilde{F} - F\|_F^2, \tag{2}$$

where F is the empirical FIM,  $\mathcal{H}$  is the matrix family corresponding to the structural assumption; third, derive the square-root NGD update Eq. (1) with approximated  $\tilde{F}$ . In this section, we show that many existing optimizers and gradient operators can be reformulated within this framework by varying structural assumptions, thereby establishing connections between the choice of structure and optimizers.

#### 3.1 Adam: purely diagonal structure

There have been many work arguing that Adam's second moment aims to approximate the diagonal of FIM [Hwang, 2024, Kingma, 2014, Sun and Spall, 2021]. Although it is easy to prove that this is, in fact, optimal approximation under Eq. (2), we include the following proposition for completeness.

**Proposition 1** (diagonal approximation). Assuming  $\mathcal{H} = \{\text{Diag}_v(v); v_i > 0\}$ , then Eq. (2) has analytic solution

$$\tilde{\boldsymbol{F}}^* = \text{Diag}_{v}(\mathbb{E}[\boldsymbol{\tilde{g}}^2]) \tag{3}$$

where  $\vec{g}^2$  indicates the element-wise square of  $\vec{g} = \text{Vec}(G)$ .

It is trivial to show the resulting square-root NGD recovers Adam's second moment when using the EMA to estimate  $\mathbb{E}$ . Together with the first moment, one can recover Adam.

#### 3.2 Shampoo: Kronecker product structure

Although previous work [Morwani et al., 2024] has demonstrated the connection of Shampoo [Gupta et al., 2018] to the Kronecker product approximation to FIM through power iteration algorithm, we will make its connection to Eq. (2) more explicit and provide an alternative view: Shampoo's preconditioner can be derived by minimizing an upper bound of Eq. (2) with this structural assumption:

$$\mathcal{H} = \{ oldsymbol{R}_n^{rac{1}{2}} \otimes oldsymbol{L}_m^{rac{1}{2}}; oldsymbol{R}_n \in \mathbb{R}^{n imes n}, oldsymbol{L}_m \in \mathbb{R}^{m imes m} \}$$

where  $R_n$  and  $L_m$  are symmetric positive definite (SPD) matrices.

4

**Theorem 3.1** (Shampoo pre-conditioner). Assume the above structural assumption, then we have an upper bound of Eq. (2)

$$\|\tilde{F} - F\|_{F}^{2} \leq 3(mn\|A^{2} - C^{2}\|_{F}\|B^{2} - C^{2}\|_{F} + \sqrt{mn}\|C\|_{F}^{2}(\|A^{2} - C^{2}\|_{F} + \|B^{2} - C^{2}\|_{F}))$$
(4)

where  $A = R_n^{\frac{1}{2}} \otimes I_m$ ,  $B = I_n \otimes L_m^{\frac{1}{2}}$ ,  $C = \mathbb{E}[\vec{g}\vec{g}^T]^{\frac{1}{2}}$ . Minimizing the upper-bound admits

$$\boldsymbol{R}_n^* = \frac{1}{m} \mathbb{E}[\boldsymbol{G}^T \boldsymbol{G}], \quad \boldsymbol{L}_m^* = \frac{1}{n} \mathbb{E}[\boldsymbol{G} \boldsymbol{G}^T]$$

App. C.1 shows that the corresponding square-root NGD leads to the Shampoo's update formula. Therefore, the structure behind Shampoo is the Kronecker product of two square-root SPD matrices.

#### **3.3** Normalization and Whitening: Simple block diagonal structures

For an input G, the whitening and normalization operator are defined as

Whitening
$$(G) = (GG^T)^{-\frac{1}{2}}G$$
  
Norm $(G) = GS^{-\frac{1}{2}}$ 

where  $(\cdot)^{-\frac{1}{2}}$  denotes square root inverse, and Diag(S) contains the squared column  $l_2$  norm of G. Next we provide an new interpretation of these operators and show that they are the square-root NGD updates under the following structural assumptions:

$$\mathcal{H} = \{ I_n \otimes M \} \quad (\text{Whitening})^* \tag{5}$$

$$\mathcal{H} = \{ \boldsymbol{S} \otimes \boldsymbol{I}_m; S_{ii} > 0, \forall i \} \quad (\text{Normalization}) \tag{6}$$

where  $M \in \mathbb{R}^{m \times m}$  is SPD and  $S \in \mathbb{R}^{n \times n}$  is a positive diagonal matrix. Given those structural assumptions, one can show:

<sup>\*</sup>Note that this structure has also been proposed and discussed Duvvuri et al. under a slightly different setting.

**Proposition 2** (Normalization and whitening). Assuming  $\mathcal{H} = \{I_n \otimes M\}$ , minimizing Eq. (2) admits

$$\boldsymbol{M}^* = \frac{1}{n} \mathbb{E}[\boldsymbol{G}\boldsymbol{G}^T] \tag{7}$$

If one assumes  $\mathcal{H} = \{ \mathbf{S} \otimes \mathbf{I}_m; S_{ii} > 0, \forall i \}$ , then the corresponding solution is

$$\boldsymbol{S}^{*} = \frac{1}{m} \mathbb{E}[\text{Diag}_{v}(\boldsymbol{g}_{1}^{T}\boldsymbol{g}_{1},\ldots,\boldsymbol{g}_{n}^{T}\boldsymbol{g}_{n})]$$
(8)

The proof can be found in App. D.3, where we prove a much more general solution (Theorem D.1), and Proposition 2 is a special case. The corresponding square-root NGD update with Eq. (7) is  $\operatorname{Mat}(\tilde{F}^{-\frac{1}{2}}\vec{g}) = \sqrt{n}\mathbb{E}[GG^T]^{-\frac{1}{2}}G$  (refer to App. C.2). Therefore, we can view Whitening(·) as a special case with one-sample estimate for  $\mathbb{E}$ . Similarly, normalization is the square-root NGD update (Mat $(\tilde{F}^{-\frac{1}{2}}\vec{g}) = \sqrt{m}GS^{*-\frac{1}{2}}$ ) with Eq. (8) and one-sample estimate of  $\mathbb{E}$ .

Many recently proposed optimizers, such as Muon, SWAN, LARS and LAMB [Jordan et al., 2024, Ma et al., 2024, You et al., 2017, 2019], rely on normalization and/or whitening. These gradient operators improve convergence [Jordan et al., 2024, You et al., 2017] and can replace Adam's internal states [Ma et al., 2024]. See App. E.5 for a detailed discussion.

#### 3.4 Eigen-Adam: Generalization to Adam with eigenspace rotation

All structures considered above are simple and do not strictly generalize Adam's purely diagonal structure. In this and the following sections, we consider two structures that strictly generalize Adam, normalization, and whitening. Here, we first consider a block diagonal matrix with a shared eigen-space.

Precisely, we propose the following structure that generalizes Adam<sup>\*</sup>:

$$\mathcal{H} = \{ \operatorname{Diag}_{\mathrm{B}}(\boldsymbol{M}_{1}, \dots, \boldsymbol{M}_{n}); \boldsymbol{M}_{i} = \boldsymbol{U}_{f} \boldsymbol{D}_{i} \boldsymbol{U}_{f}^{T} \}$$
(9)

where  $U_f$  defines a shared **full-rank** eigen-space, and  $D_i$  is a positive eigenvalue matrix. Adam is a special case by constraining  $U_f = I$ . Additionally, the structures in Sec. 3.3 are also special cases. Whitening is obtained by a shared D (i.e.  $D_i = D$ ); and normalization is by  $U_f = I$ ,  $D_i = s_i I$ . However, this structure does not directly lead to an analytic solution for Eq. (2). Instead, we propose to approximate the solution by solving 1-iteration alternating optimization:

**Theorem 3.2** (1-iteration refinement). For the structure in Eq. (9), we consider the following 1iteration alternating optimization of objective (2): (i) constrain  $D_i = D$  to be equal, and solve  $U_f^* = \arg \min_{U_f, D} \| \operatorname{Diag}_B(U_f D_1 U_f^T, \dots, U_f D_n U_f^T) - F \|_F^2$ ; (ii) fix the  $U_f^*$  and find  $\{D_i^*\} = \arg \min_{\{D_i\}} \| \operatorname{Diag}_B(U_f^* D_1 U_f^{*T}, \dots, U_f^* D_n U_f^{*T}) - F \|_F^2$ . Then, (i) and (ii) admits the following analytic solution:

$$\boldsymbol{U}_{f}^{*} = \text{EVD}(\mathbb{E}[\boldsymbol{G}\boldsymbol{G}^{T}]).$$
(10)

where EVD is the eigenvalue decomposition; and:

$$\tilde{\boldsymbol{D}}^* = \operatorname{Diag}_{\mathrm{M}}(\mathbb{E}[(\boldsymbol{U}_f^{*T}\boldsymbol{G})^{\odot 2}])$$
(11)

where  $\tilde{\boldsymbol{D}}^* = \text{Diag}_{\text{B}}(\boldsymbol{D}_1^*, \dots, \boldsymbol{D}_n^*).$ 

Based on this result, we can derive the corresponding square-root NGD with given U (refer to App. C.3):

$$\operatorname{Mat}(\tilde{F}^{-\frac{1}{2}}\vec{g}) = U_f \frac{U_f^T G}{\sqrt{\mathbb{E}[(U_f^T G)^{\odot 2}]}}.$$
(12)

<sup>&</sup>lt;sup>\*</sup>In App. E.4, we propose an even more general block diagonal structure.

This can be viewed as applying Adam's update on a space "rotated" by eigen-matrix  $U_f$ . Consequently, we propose an optimizer, called Eigen-Adam, with the following update procedures:

$$m_{t} = \beta_{1}m_{t-1} + (1 - \beta_{1})G_{t} \quad \text{(first moment)}$$

$$Q_{t} = \beta_{3}Q_{t-1} + (1 - \beta_{3})G_{t}G_{t}^{T} \quad \text{(EMA for } \mathbb{E}[G_{t}G_{t}^{T}])$$

$$U_{f,t} = \text{EVD}(Q_{t})$$

$$v_{t} = \beta_{2}v_{t-1} + (1 - \beta_{2})(U_{f,t}^{T}G_{t})^{\odot 2} \quad \text{(second moment)}$$

$$\Delta_{t} = U_{f,t}\frac{U_{f,t}^{T}m_{t}}{\sqrt{v_{t}}} \qquad (13)$$

Algorithm 7 in App. B.6 summarizes the practical procedure. In fact, the above procedures closely relates to two related works: AdaDiag and one-sided SOAP [Anonymous, 2024, Vyas et al., 2024], which are heuristic memory-efficient variants of the full algorithms (i.e. AdaDiag++ and SOAP). Before we discuss their connections, next we first show that the SOAP optimizer can also be reformulated as FIM approximation under a specific structural assumption.

#### 3.5 SOAP: Combination of Kronecker product with block diagonal structure

All previous structures, apart from the one behind Shampoo, are under the class of block diagonal structures. However, such block-diagonal structure does not takes into account the off-diagonal part of FIM. Structure under Kronecker product, like the one behind Shampoo, can go beyond this. Therefore, we can consider combining the structure of Eigen-Adam with Shampoo, to obtain a more general structural assumption. We show this exactly recovers SOAP [Vyas et al., 2024].

Specifically, we consider the following structural assumption:

$$\mathcal{H} = \{ (\boldsymbol{U}_R \otimes \boldsymbol{U}_L) \tilde{\boldsymbol{D}} (\boldsymbol{U}_R \otimes \boldsymbol{U}_L)^T \}$$
(14)

where  $U_R \in \mathbb{R}^{n \times n}$ ,  $U_L \in \mathbb{R}^{m \times m}$  are orthonormal matrix, and  $\tilde{D} \in \mathbb{R}^{mn \times mn}$  is a diagonal matrix with positive values. We can easily show that structure behind Eigen-Adam is a special case by constraining  $U_R = I_n$ ; and Shampoo is also a special case by constraining  $\tilde{D}$  to be decomposed by Kronecker product (refer to App. E.1).

Similar to Eigen-Adam, it is hard to directly minimizing Eq. (2) with this assumption. We can approximate the solution by a similar 1-iteration alternating optimization procedure as Eigen-Adam. **Theorem 3.3** (SOAP as 1-iteration alternating optimization of Eq. (2)). Assuming the above structural assumptions. Consider the following 1-iteration atternating optimization of Eq. (2): (i) assuming  $\tilde{D}$  can be decomposed as Kronecker product of two diagonal matrix, then solve for  $U_R^*$ ,  $U_L^* = \arg \min_{U_R, U_L, \tilde{D}} || (U_R \otimes U_L) \tilde{D} (U_R \otimes U_L)^T - F ||_F^2$ ; (ii) fix  $U_R^*$ ,  $U_L^*$ , solve for  $\tilde{D}^* = \arg \min_{\tilde{D}} || (U_R^* \otimes U_L^*) \tilde{D} (U_R^* \otimes U_L^*)^T - F ||_F^2$  without Kronecker product assumption of  $\tilde{D}$ . Then, (i) admits analytic solution when minimizing the upper bound of Eq. (2) (i.e. Eq. (4)):

$$\boldsymbol{U}_{\boldsymbol{R}}^* = \text{EVD}(\mathbb{E}[\boldsymbol{G}^T\boldsymbol{G}]), \quad \boldsymbol{U}_{\boldsymbol{L}}^* = \text{EVD}(\mathbb{E}[\boldsymbol{G}\boldsymbol{G}^T]).$$

Step (2) admits an analytic solution for Eq. (2):

$$\tilde{\boldsymbol{D}^*} = \operatorname{Diag}_{\mathrm{M}}(\mathbb{E}[(\boldsymbol{U}_L^* \boldsymbol{G} \boldsymbol{U}_R^*)^{\odot 2}])$$

The proof is a straightforward combination of Theorem 3.1 and Theorem 3.2, and can be found in App. D.7. One can show that the corresponding square-root NGD update associated with the above result exactly recovers the update rules in SOAP optimizer (refer to App. C.4 for details).

**Connections to Eigen-Adam** Compared to Eigen-Adam, SOAP follows a more general structural assumption. However, from the FIM approximation perspective, SOAP does not exactly solve the 1-iteration alternating optimization problem. Instead, when solving for  $U_R^*, U_L^* = \arg \min_{U_R, U_L, \tilde{D}} ||(U_R \otimes U_L) \tilde{D} (U_R \otimes U_L)^T - F||_F^2$ , SOAP minimizes the upper bound instead. On the contrary, Eigen-Adam exactly solves the 1-iteration refinement problem. In addition, the structures behind Eigen-Adam and SOAP are different, and Eigen-Adam should not be viewed as a simple variant of SOAP.

# 4 RACS: memory-efficient optimizer from a carefully selected structure

The structured FIM approximation reveals two important insights: there exists a correspondence between structural assumption and optimizers, and structural generality often comes at the cost of practical efficiency. For example, while the structures of Eigen-Adam and SOAP offer more accurate FIM approximations than a simple structure like gradient normalization, they require expensive computation and memory consumption (Table 1), making them impractical for training LLMs. Building on this, our first design recommendation is to **select structures that balance generality and practical efficiency.** 

To demonstrate this, we select a structure that generalizes gradient normalization, which scales both the rows and columns simultaneously:

$$\mathcal{H} = \{ \boldsymbol{S} \otimes \boldsymbol{Q} \} \tag{15}$$

where  $S \in \mathbb{R}^{n \times n}$ ,  $Q \in \mathbb{R}^{m \times m}$  are positive diagonal matrices. The idea of diagonal approximation has also been leveraged in previous work under different setups [Li, 2018, Shazeer and Stern, 2018, Zhao et al., 2024b]. The optimal solution of Eq. (2) can be solved by a fixed-point iterative procedure: **Proposition 3** (Two-sided scaling). *Assuming the structure of Eq.* (15), and  $\mathbb{E}[G^{\odot 2}]$  contains only positive values, solving Eq. (2) admits an iterative fixed point procedure:

$$\boldsymbol{s} = \frac{\text{Diag}\left(\mathbb{E}[\boldsymbol{G}^{T}\boldsymbol{Q}\boldsymbol{G}]\right)}{\|\boldsymbol{Q}\|_{F}^{2}}, \quad \boldsymbol{q} = \frac{\text{Diag}\left(\mathbb{E}[\boldsymbol{G}\boldsymbol{S}\boldsymbol{G}^{T}]\right)}{\|\boldsymbol{S}\|_{F}^{2}}.$$
 (16)

where s = Diag(S), q = Diag(Q). Additionally, the fixed point solution s, q converges to the right and left principal singular vector of  $\mathbb{E}[G^{\odot 2}]$  up to a scaling factor with unique  $S^* \otimes Q^*$ .

In practice, we find initializing q = 1 and use 1-sample estimate of  $\mathbb{E}[\cdot]$  gives good performance. Interestingly, Morwani et al. [2024] also connects Shampoo to 1-step power iteration. Here, the Eq. (16) can also be viewed as a power iteration algorithm. The main difference is that Morwani et al. [2024] assumes full SPD matrix S and Q, but our structural constraint is positive diagonal matrix. Consequently, our procedure is computationally efficient and allows for multiple iterations.

The corresponding square-root NGD update scales both rows and columns through S and Q (i.e.  $\operatorname{Mat}(\tilde{F}^{-\frac{1}{2}}\vec{g}) = Q^{-\frac{1}{2}}GS^{-\frac{1}{2}}$ ). We name this optimizer, Row and Column Scaled SGD (RACS) (Algorithm 1). Although analytic solutions of s, q exist, we perform 5 steps of Eq. (16) as an efficient approximation. To further stabilize training, we also incorporate the norm-growth limiter used in Chen et al. [2024a]. RACS is highly memory efficient since it only needs the storage of two diagonal matrices S and Q and a scalar for the limiter, consuming m + n + 1 memory. In App. E.5 we discuss connections to Adapprox, Apollo and Adafactor [Shazeer and Stern, 2018, Zhao et al., 2024b, Zhu et al., 2024].

# Algorithm 1 RACS

1: Input: learning rate  $\lambda$ ,  $\beta$ , scale  $\alpha$ , limiter threshold  $\gamma$ , optimization steps T. 2:  $s_0 = 0; q_0 = 0; \phi_0 = 0$ 3: for t = 1, ..., T do  $G_t = \nabla_{W_t} \mathcal{L}$ 4: 5: Obtain  $S_t$  and  $Q_t$  by Eq. (16)  $\boldsymbol{s}_t = \beta \boldsymbol{s}_{t-1} + (1-\beta) \operatorname{Diag}(\boldsymbol{S}_t);$ 6:  $\boldsymbol{q}_t = \beta \boldsymbol{q}_{t-1} + (1-\beta) \operatorname{Diag}(\boldsymbol{Q}_t)$ 7: 
$$\begin{split} \mathbf{q}_t &= \beta \mathbf{q}_{t-1} + (1-\beta) \operatorname{Bag}(\mathbf{q}_t) \\ \mathbf{\tilde{G}}_t &= \operatorname{Diag}_{\mathbf{v}}(\mathbf{q}_t)^{-\frac{1}{2}} \mathbf{G} \operatorname{Diag}_{\mathbf{v}}(\mathbf{s}_t)^{-\frac{1}{2}} \\ \eta &= \gamma / \max\{\frac{\|\mathbf{\tilde{G}}_t\|}{\phi_{t-1}}, \gamma\} \text{ if } t > 1 \text{ else } 1 \end{split}$$
8: 9:  $\phi_t = \eta \| \tilde{\boldsymbol{G}}_t \|$ 10:  $\boldsymbol{W}_{t+1} = \boldsymbol{W}_t - \lambda \eta \alpha \tilde{\boldsymbol{G}}_t$ 11: 12: end for

This design recommendation has its limitations. Finding such a structure with a balanced tradeoff may not always be easy, and the resulting structure tends to be simple, offering less accurate approximation to FIM compared to the general ones. Since the main bottleneck of more general optimizers is their practical efficiency, our second design recommendation is to: **improve their** efficiency by converting full-rank optimizers into low-rank counterparts using a novel low-rank extension framework.

# 5 Alice: memory-efficient optimizer from low-rank extension framework

In this section, we propose a novel low-rank framework consisting of three steps, low-rank **tracking**, subspace **switching**; and **compensation**. Tracking aims to reduce the memory cost of EMA states, whereas switching and compensation are designed to correct the potential issues caused by tracking and the limitations of low-rank projections. We demonstrate this procedure by converting Eigen-Adam to its low-rank version, Alice. While the procedure could be applied to SOAP in a similar manner, we leave this for future work.

**Reduce computational cost** To improve the computational efficiency, we make two modifications to Eigen-Adam. First, we propose to use 1-step subspace iteration algorithm as an efficient scheme to find leading eigenvectors (Algorithm 10 in App. B). Second, we only update projection U every K steps, effectively partitioning the training into time blocks with size K, and amortizing the cost. Consequently, U is fixed within a time block.

#### 5.1 Tracking: low-rank projections to reduce memory

By carefully examining the Eigen-Adam's procedure (Eq. (12)), we notice all internal states are connected through the projection  $U_{f,t}$ . To reduce the memory cost, we can obtain a low-rank  $U_t$  by keeping only the top r eigenvectors, and denote the remaining m - r basis as  $U_{c,t}$  (i.e.  $U_{f,t} = [U_t, U_{c,t}]$ ). For tracking state  $Q_t$ , we can also apply low-rank approximation and only track the projected states. We call it **low-rank tracking**:

$$\boldsymbol{\sigma}_t = \boldsymbol{U}_t^T \boldsymbol{G}_t; \quad \widetilde{\boldsymbol{Q}}_{t+1} = \beta_3 \widetilde{\boldsymbol{Q}}_t + (1 - \beta_3) \boldsymbol{\sigma}_t \boldsymbol{\sigma}_t^T$$
(17)

where  $\sigma_t$  is the projected gradient, and  $\widetilde{Q}_t$  is the low-rank tracking state. One can easily reconstruct back  $Q_t \approx U_t \widetilde{Q}_t U_t^T$  when needed. This reduces the memory from  $m^2$  to  $r^2$ .

However, this low-rank projection comes with two major consequences: (1) the reconstructed state  $Q_t$  is no longer accurate; (2) the resulting parameter update  $\Delta$  in Eq. (12) ignores the information within  $U_{c,t}$  due to low-rank  $U_t$ . Next, we propose two additional steps, switching and compensation, rooted in theoretical insights to address these two problems, respectively.

#### 5.2 Switching: mixing leading basis with the complements

We omit the subscript t in U and  $U_c$  in the following since they are fixed within a time block. Since the projected gradient  $\sigma_t$  only maintains the information in the space spanned by U, the low-rank tracking state  $\tilde{Q}_t$  necessarily discards information in  $U_c$ . Therefore, even if those directions should become the leading basis at the time we update the  $U, \tilde{Q}_t$  will ignore their contributions, causing the stability of the previous leading eigenvectors and preventing the exploration of other spaces. We prove that this is possible by showing that the true tracking state  $Q_t$  can be decomposed into low-rank tracking reconstruction and a residual term quantifying the importance of  $U_c$ :

**Proposition 4** (Subspace switching). Assuming the setup mentioned above and all assumptions of Eigen-Adam are satisfied. We further assume the low-rank  $U \in \mathbb{R}^{m \times r}$  is obtained at the beginning of i + 1 time block by  $\text{EVD}(Q_{ik}^*, r)$  where  $Q_{ik}^*$  is the true tracking state. Further, we assume the stability of the eigen-basis such that gradient  $G_t$  during i + 1 time block shares the same eigen-basis as  $Q_{ik}^*$ . Then, the true tracking state at the end of i + 1 block,  $Q_{(i+1)k}^*$ , can be decomposed into:

$$\boldsymbol{Q}_{(i+1)k}^{*} = \sum_{t=ik+1}^{(i+1)k} \boldsymbol{G}_{t} \boldsymbol{G}_{t}^{T} = \sum_{t=ik+1}^{(i+1)k} \widetilde{\boldsymbol{G}}_{t} \widetilde{\boldsymbol{G}}_{t}^{T} + \boldsymbol{U}_{c} \boldsymbol{\Sigma}_{t} \boldsymbol{U}_{c}^{T}$$
(18)

where  $\widetilde{G}_t = U\sigma_t$  is the low rank reconstructed gradients,  $\Sigma_t \in \mathbb{R}^{(m-r)\times(m-r)}$  is a diagonal matrix with positive values, and  $U_c$  is the remaining eigen-basis such that  $[U, U_c]$  will form the complete eigen-basis of  $Q_{ik}^*$ .

When some entries in  $\Sigma_t$  become dominant, the corresponding basis in  $U_c$  will form the new leading eigen-basis when updating the projection U through  $EVD(Q_{(i+1)k}^*)$ . On the other hand, if U is updated with low-rank reconstructed state alone, it is equivalent to setting  $\Sigma_t = 0$ , ignoring the contributions of  $U_c$ , and resulting in the stability of the previous leading basis. Inspired by this insight, we propose a practical scheme to update U, instead of relying on EVD of low-rank reconstructed state. We call it subspace switching (Algorithm 2). Intuitively, we force the new projection U to mix the leading eigen-basis with randomly sampled eigenvectors from the remaining basis  $U_c$ , allowing the optimizer to explore other spaces. Although the true  $U_c$  is hard to obtain in practice, we propose to approximate it by the QR decomposition of U.

Algorithm 2 Subspace switching

- 1: Input: Reconstructed state Q, rank r, leading basis number l, previous low-rank projection  $U_{t-1}$
- 2:  $U'_t$  = Subspace iteration $(Q, U_{t-1})$ 3:  $U'_{t,1} \leftarrow$  Keep top l eigenvectors of  $U'_t$
- 4: Uniformly sample r l basis from the complement  $U'_{c,t} = QR(U'_t)$  as  $U'_{t,2}$
- 5: Combine basis  $U = [U'_{t,1}, U'_{t,2}]$
- 6: **Return** *U*

#### Compensation: convert low-rank update to be full-rank 5.3

Another problem with low-rank projection U is the information loss in the resulting parameter update  $\Delta$  at each step. The goal of compensation step is to compensate for this information loss with minimal memory overhead. Firstly, we need to know which information has been discarded. We show that the update  $\Delta$  with full-rank  $U_f$  in Eq. (12) can be decomposed into the low-rank update with U and complement update controlled by  $U_c$  (proof in App. E.6):

$$\Delta = U \frac{U^T G}{\sqrt{\mathbb{E}[(U^T G)^{\odot 2}]}} + \underbrace{U_c \frac{U_c^T G}{\sqrt{\mathbb{E}[(U_c^T G)^{\odot 2}]}}}_{\operatorname{Mat}(\tilde{F}_c^{-\frac{1}{2}} \tilde{g})}$$
(19)

where  $\tilde{F}_c = \text{Diag}_B(U_c D_{c,1} U_c^T, \dots, U_c D_{c,n} U_c^T)$  is the approximated FIM corresponding to the complement basis  $U_c, D_{c,i} = \text{Diag}_v(\mathbb{E}[(U_c^T g_i)^2])$  and  $-\frac{1}{2}$  is the square-root pseudo-inverse.

We notice that the discarded information,  $Mat(\tilde{F}_c^{\frac{1}{2}}\vec{g})$ , has the same format as the square-root NGD with FIM  $\tilde{F}_c$ . From the proposed FIM view point, the design of compensation term becomes the selection of a structure to approximate  $\vec{F}_c$ , and the application of the corresponding square-root NGD. Considering the trade-off between structural generality and practical efficiency, one structural choice is the diagonal structure of normalization operator, which simply scales the columns of gradient matrix and is highly memory efficient. In addition, we only want to focus on the discarded information  $U_c U_c^T G$  for compensation, rather than the entire gradient G. We propose the following compensation at each step t:

$$\boldsymbol{C}_{t} = \operatorname{Mat}((\boldsymbol{S} \otimes \boldsymbol{U}_{c} \boldsymbol{U}_{c}^{T}) \boldsymbol{\vec{g}}_{t}) = \boldsymbol{U}_{c} \boldsymbol{U}_{c}^{T} \boldsymbol{G}_{t} \boldsymbol{S}$$
<sup>(20)</sup>

where S is a positive diagonal matrix,  $U_c U_c^T G = (G - U U^T G)$  is the gradient information within the remaining basis. We show that such design choice admits an optimal solution of S to the FIM approximation problem.

**Theorem 5.1** (Optimal compensation). Assume that the conditions of Eigen-Adam are satisfied. With the proposed form of compensation (Eq. (20)), minimizing FIM reconstruction loss

$$\| (oldsymbol{S}_t^{-2} \otimes oldsymbol{U}_c oldsymbol{U}_c^T) - ilde{oldsymbol{F}}_c \|_F^2$$

admits analytic solution:

$$\operatorname{Diag}(\boldsymbol{S}_t) = \frac{\sqrt{m-r}}{\sqrt{\mathbb{E}[\boldsymbol{1}_m^T \boldsymbol{G}_t^{\odot 2} - \boldsymbol{1}_r^T (\boldsymbol{U}^T \boldsymbol{G}_t)^{\odot 2}]}}$$
(21)

where  $\mathbf{1}_m \in \mathbb{R}^m$ ,  $\mathbf{1}_r \in \mathbb{R}^r$  are the column vectors with element 1.

Algorithm 3 summarizes the compensation step.

Algorithm 3 Compensation

1: Input:  $G_t$ , projection U, previous norm p, limiter norm  $\phi$ , limiter threshold  $\gamma$ , decay rate  $\beta$ 2:  $p \leftarrow \beta p + (1 - \beta)(\mathbf{1}_m^T G_t^{\odot 2} - \mathbf{1}_r^T (U^T G_t)^{\odot 2})$ 3:  $C_t \leftarrow \sqrt{m - r}(G_t - UU^T G_t) \operatorname{Diag_v}(p)^{-\frac{1}{2}}$ 4:  $\eta = \gamma / \max\{\frac{\|C_t\|}{\phi}, \gamma\}$  if  $\phi > 0$  else 1 5:  $\phi = \|\eta C_t\|$ 6:  $C_t \leftarrow \eta C_t$ 7: Return  $C_t, p, \phi$ 

#### 5.4 Alice optimizer

By combining Eigen-Adam with low-rank U, tracking, switching and compensation, we obtain Alice, a novel low-rank optimizer. One can also design a simple variant, Alice without tracking (Alice-0), by disabling the tracking for better memory efficiency.

**Connections to GaLore** Interestingly, GaLore, in fact, is an approximation to Alice without tracking, switching and compensation. Based on the connection of Alice to Eigen-Adam, we reveal that GaLore is a simple low-rank extension of Eigen-Adam, a more general optimizer than Adam. This also reflects the advantage of the FIM view point, which provides a deeper understanding and an explanation on its better performance than Adam under certain scenarios [Zhao et al., 2024a].

Algorithm 4 Alice/Alice-0 optimizer

1: Input: learning rate  $\lambda$ , scale  $\alpha$ , compensation scale  $\alpha_c$ , update interval k,  $\beta_1$ ,  $\beta_2$ ,  $\beta_3$  ( $\beta_3 = 0$  for Alice-0), optimization step T, rank r, loss function  $\mathcal{L}$ , limiter threshold  $\gamma$ , leading basis number l 2:  $\hat{\boldsymbol{Q}}_0 = 0, \boldsymbol{U}_0 = 0, \boldsymbol{p}_0 = 0, \boldsymbol{\phi} = 0, \boldsymbol{m}_0 = 0, \boldsymbol{v}_0 = 0$ 3: for t = 1..., T do  $G_t = \nabla_{W_t} \mathcal{L}$ 4: 5: if t == 1 or  $(t \mod K) == 0$  then  $\begin{aligned} \boldsymbol{Q}_t &= \beta_3 \boldsymbol{U}_t \widetilde{\boldsymbol{Q}}_{t-1} \boldsymbol{U}_t^T + (1-\beta_3) \boldsymbol{G}_t \boldsymbol{G}_t^T \\ \boldsymbol{U}_t &= Switch(\boldsymbol{Q}_t,r,l,\boldsymbol{U}_{t-1}) \end{aligned}$ 6: 7: 8: else  $U_{t} = U_{t-1}$ 9: 10: end if  $\boldsymbol{\sigma}_t = \boldsymbol{U}_t^T \boldsymbol{G}_t$ 11: 
$$\begin{split} \widetilde{Q}_{t} &= \beta_{3} \widetilde{Q}_{t-1} + (1 - \beta_{3}) \boldsymbol{\sigma}_{t} \boldsymbol{\sigma}_{t}^{T} \\ \boldsymbol{m}_{t} &= \beta_{1} \boldsymbol{m}_{t-1} + (1 - \beta_{1}) \boldsymbol{\sigma}_{t} \\ \boldsymbol{v}_{t} &= \beta_{2} \boldsymbol{v}_{t-1} + (1 - \beta_{2}) \boldsymbol{\sigma}_{t}^{\odot 2} \\ \boldsymbol{\omega} &= \frac{\boldsymbol{m}_{t}}{\sqrt{\boldsymbol{v}_{t}}} \end{split}$$
12: 13: 14: 15: 
$$\begin{split} \dot{\Delta_c, p_t, \phi_t} &= Compensation(\boldsymbol{G}_t, \boldsymbol{U}_t, \boldsymbol{p}_{t-1}, \phi_{t-1}, \gamma, \beta_1) \\ \boldsymbol{W}_{t+1} &= \boldsymbol{W}_t - \lambda \alpha (\boldsymbol{U}\boldsymbol{\omega} + \alpha_c \Delta_c) \end{split}$$
16: 17: 18: end for

# 6 Related Work

**Optimizer based on structural approximation** Due to the desirable properties and convergence of second-order optimization, various work has been proposed to efficiently approximate Hessian-like matrix, e.g. FIM. KFAC [Martens and Grosse, 2015] was one of the first work that goes beyond the simple diagonal approximations, and approximate the layer-wise FIM. Subsequent works extends KFAC beyond MLP layers [Grosse and Martens, 2016, Martens et al., 2018]. Further refinements to KFAC are also proposed, including refinement of eigenvalues [George et al., 2018], fixing the trace [Gao et al., 2021], and refinement by Kronecker product singular value decomposition [Koroko et al., 2022]. Our proposed view point is different from KFAC, where KFAC decompose the FIM using the back-proped gradients and layer input. In addition, KFAC needs to be re-derived for different types of layers. On the other hand, our proposed view point is closer to another line of

work, aiming to approximate the full AdaGrad [Duchi et al., 2011]. In particular, Shampoo [Anil et al., 2020, Gupta et al., 2018] is proposed as a Kronecker product approximation to AdaGrad. Later, [Morwani et al., 2024] explicitly proved that it is a 1-step power iteration to optimal Kronecker product approximation. In here, we propose an alternative view of Shampoo as minimizing a upper bound of the approximation error. SOAP [Vyas et al., 2024] is a recently proposed adaptive optimizer that further improves Shampoo based on the insights from George et al. [2018]. In this work, we make explicit connection of those approaches to FIM approximation, and establish the equivalence of structural assumption to optimizers. We also additionally provide connections of gradient operators to FIM approximation, and design new optimizers from this view point. We provide discussions of our approach to many existing optimizers, including Apollo [Zhu et al., 2024], GaLore [Zhao et al., 2024a], Muon [Jordan et al., 2024], SWAN [Ma et al., 2024], Adapprox [Zhao et al., 2024b], Lars [You et al., 2017], Lamb [You et al., 2019], Fira [Chen et al., 2024a] and AdaDiag [Anonymous, 2024], in App. E.5. In addition to the above, preconditioning SGD (PSGD) [Li, 2017, Pooladzandi and Li, 2024] aims to directly approximate the inverse Hessian or FIM through different structural assumptions. Li [2018] also discussed the diagonal Kronecker product structure as in RACS, but they apply this structural assumption under the framework of PSGD to directly approximate the inverse of FIM through gradient descent.

**Memory-efficient optimizer** Practical efficiency is a crucial factor when training large models. In particular, there are many works that focus on optimizing memory efficiency, as less memory consumption allows larger batch size, effectively improving throughput. There are two main lines of research: (1) use low-rank approximation to reduce memory of optimizer internal states; (2) remove the internal states. GaLore [Zhao et al., 2024a], a well-know low-rank optimizer, proposed to use singular value decomposition (SVD) for a low-rank projection, followed by applying Adam within it. It can be seen as a special case of Alice without tracking, switching and compensation. Fira [Chen et al., 2024a], an extension to GaLore, adds compensation term to turn low-rank update to be full-rank, substantially improves the performance. Flora [Si et al., 2024] used randomly sampled Gaussian matrix as the subspace to save compute and memory. However, it is mainly focused on the fine-tuning tasks. ReLora [Lialin et al., 2023], an extension to LoRA [Hu et al., 2021], periodically merges the LoRA weights to enable full-rank learning. On the other hand, many optimizers require fewer internal states compared to Adam. Lion [Chen et al., 2024b] and Signum [Bernstein et al., 2018] only require the storage of the first moment, offering a balance between memory efficiency and performance. Apollo [Zhu et al., 2024], a recently proposed approach, maintains a low-rank GaLore states (e.g. Apollo-mini uses rank 1) for estimating the scaling matrix for the raw gradient. Although it still requires GaLore states, using rank 1 allows it to achieve SGD-like memory. At the same time, Ma et al. [2024] developed SWAN, which manages to completely removes the internal states through two gradient operators: normalization and whitening, and obtains stronger performance than Adam. In this paper, we also show that normalization and whitening operators are special cases of FIM approximation.

# 7 Experiments

We include all setup details along with additional experiment results in App. F.

# 7.1 Pretraining LLaMA with C4 dataset

**Setup** We evaluate the proposed RACS, Alice and its variant Alice-0 on pre-training LLaMA [Touvron et al., 2023] with the C4 dataset [Raffel et al., 2020]. We train the following model sizes: 60M, 130M, 350M and 1.3B using a similar setup as Zhao et al. [2024a], Zhu et al. [2024]. For baselines, we consider GaLore, Fira, Apollo-mini, Apollo-svd and Adam. An important consideration in our experiments is that all previous low-rank methods rely on full-rank Adam to train the last layer, which is arguably one of the most important layers [Zhao et al., 2024c]. To thoroughly assess their effectiveness, we report performance for both cases when evaluating low-rank methods—training the last layer with and without Adam—but prioritize the latter as the main evaluation criterion. For full-rank methods (i.e. RACS, Apollo-mini, Apolli-svd and Adam), we assume the last layer is trained by Adam.

Table 2: LLaMA pretraining performance. Ppl. is the evaluation perplexity when the last layer is not trained by Adam; and Ppl.\* is when the last layer is trained by Adam. For Adam, we report both our reproduced performance and perplexity cited from Zhu et al. [2024]. We also cite Ppl.\* of other baselines from Zhu et al. [2024]. The speed-up is measured against Adam in terms of training steps. The TP is the number of training tokens processed per second, and effective TP is total token used by Adam.

Methods	60	М	13	0M	350	OM	1.	3B
	Ppl.	Ppl.*	Ppl.	Ppl.*	Ppl.	Ppl.*	Ppl.	Ppl.*
Adam	NA	33.94	NA	25.03	NA	19.24	NA	16.44
Adam (cited)	NA	34.06	NA	25.08	NA	18.80	NA	15.56
GaLore	38.91	34.88	27.18	25.36	21.11	18.95	16.60	15.64
Fira	33.77	31.06	25.21	22.73	18.93	17.03	15.14	14.31
Apollo-mini	NA	31.93	NA	23.84	NA	17.18	NA	14.17
Apollo-svd	NA	31.26	NA	22.84	NA	16.67	NA	14.10
RACS	NA	30.25	NA	22.67	NA	16.51	NA	13.52
Alice-0	28.83	29.74	21.99	22.43	16.66	16.43	13.97	13.47
Alice	28.69	29.33	21.95	21.79	16.61	16.37	13.85	13.52
Speed-up in steps (Alice)	2.2	2x	2.00x		2.45x		2.8	2x
Throughput(TP)/Effect TP (Adam)	97748	/97748	82247/82247		63139/63139		53588/	53588
Throughput(TP)/Effect TP(Alice)	92589/	202058	71583/	141148	58847/	143088	45523/	123048
Throughput(TP)/Effect TP (RACS)	98238/	162423	73233/	123116	55970/	131372	47488/	129817

Table 3: Memory consumption estimation. The reported memory is the combined consumption of: weight parameters; Adam optimizer states for non-matrix parameters; and candidate optimizer states for matrix parameters. Mem.\* represent the consumption when the last layer is trained by Adam.

Methods	60M		130M		350M		1.3B	
	Mem.	Mem.*	Mem.	Mem.*	Mem.	Mem.*	Mem.	Mem.*
Adam	NA	0.32G	NA	0.75G	NA	2.05G	NA	7.48G
GaLore	0.21G	0.26G	0.51G	0.57G	1.2G	1.29G	4.25G	4.43G
Fira	0.21G	0.26G	0.51G	0.57G	1.2G	1.29G	4.25G	4.43G
Apollo-mini	NA	0.23G	NA	0.43G	NA	0.93G	NA	2.98G
Apollo-svd	NA	0.26G	NA	0.57G	NA	1.29G	NA	4.43G
RACS	NA	0.23G	NA	0.43G	NA	0.93G	NA	2.98G
Alice-0	0.21G	0.26G	0.51G	0.57G	1.2G	1.29G	4.25G	4.44G
Alice	0.22G	0.26G	0.53G	0.59G	1.24G	1.33G	4.42G	4.6G

Table 4: Eval ppl. of 1B v.s. 7B LLaMA at different training steps. For Apollo, Apollo-mini, 8-bit Adam and Galore, we cite the number from Zhu et al. [2024].

Method	Mem.	40K	80K	120K	150K
8-bit Adam (7B)	26G	18.09	15.47	14.83	14.61
8-bit Galore (7B)	18G	17.94	15.39	14.95	14.65
Apollo (7B)	15.03G	17.55	14.39	13.23	13.02
Apollo-mini (7B)	13.53G	18.03	14.60	13.32	13.09
RACS (1B)	2.98G	16.43	14.26	13.20	13.01
Alice (1B)	4.6G	15.93	14.08	13.15	12.97

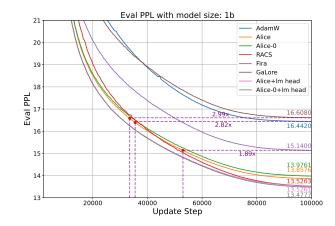


Figure 1: 1B LLaMA C4 pretraining evaluation ppl. curve. "+lm head" represents the last layer is trained by full-rank Adam.

**Main results** Table 2 reports the pretraining performance in terms of evaluation perplexity, and Table 3 summarizes the corresponding estimated memory consumption. Our proposed RACS and Alice outperforms the other memory-efficient baselines and full-rank Adam consistently across various model sizes. Alice and Alice-0 perform on par with each other, suggesting Alice-0 may be preferred for better memory efficiency. One major advantage of Alice is its fast convergence compared to Adam, and achieves more than  $2\times$  speed-ups across model sizes, while maintaining similar memory consumption as GaLore. Fig. 1 demonstrate this fast convergence of the evaluation perplexity during training for the 1B model. Despite the simplicity of RACS, it performs well for 350M and 1.3B model, and surpasses the other scaling-based baseline, Apollo-mini and Apollo-svd, consistently. From the throughput (TP), we can observe Alice and RACS are not significantly slower than Adam with 15% and 11% drop for 1B model, respectively. Considering the speedup effect, we report the effective TP to represent how quickly the optimizers reach a target loss in wall-clock time. Alice and RACS achieve 123048 and 129817 with 1B model, respectively, compared to 53588 for Adam, resulting in more than  $2\times$  faster convergence in wall-clock time to reach Adam's final evaluation perplexity.

For Adam, since we cannot reproduce the exact number reported in Zhu et al. [2024]. For fair comparison, we also cite the perplexities of Adam from Zhu et al. [2024], and compute the corresponding speed-ups in terms of steps. Alice achieves 2.22x, 2.11x, 2.18x, and 2.15x for 60M, 130M, 350M and 1B models, respectively. For the actual memory footprints and additional training curves, see App. F.6.

**1B v.s. 7B LLaMA** To further demonstrate the effectiveness, we follow the setup of Zhu et al. [2024], but train a 1B LLaMA with Alice and RACS to compare with 7B LLaMA trained by Apollo, Apollo-mini, 8-bit Adam and 8-bit Galore. Table 4 shows that 1B model trained with our proposed optimizers consistently outperforms 7B model at different training checkpoints with less memory cost<sup>\*</sup>. To complete 150K steps with 8xA100 GPUs, Apollo requires **15** days while Alice and RACS require around **3.8** days.

# 7.2 Ablation: Effectiveness of the design choice

**Effect of low-rank tracking** First, we verify whether low-rank tracking (Eq. (17)) is beneficial and whether our conjecture about the stability of the leading basis holds. As shown in Table 2, Alice-0 performs on par with Alice, suggesting that tracking does not provide a significant boost. However, Fig. 5(a) indicates that tracking is helpful when compensation is disabled and must be used alongside switching. Without switching, tracking leads to inferior performance due to the stability of the eigenspace. Fig. 6 supports this conjecture by showing the cosine similarity before and after updating U every 200 steps, confirming that tracking contributes to the stability of the leading basis.

<sup>&</sup>lt;sup>\*</sup>The total memory cost consists of (1) model parameters; (2) Adam optimizer cost for non-matrix parameters; (3) candidate optimizer cost for matrix parameters. Here, we report the combined cost.

Table 5: Effectiveness of each components in Alice with 130M LLaMA.

Components	Evaluation ppl.
No tracking, switch, compen.	26.96
Tracking	27.35
Tracking+Switch	25.11
Tracking+Switch+Compen.	21.95

**Switching strategy** We evaluate the effectiveness of our theory-inspired switching strategy compared to other heuristics. The considered alternatives are: (1) **Gaussian**: U is sampled from a Gaussian distribution; (2) **Gaussian mix**: the leading basis is mixed with vectors sampled from a Gaussian matrix; (3) **full basis**: instead of sampling the r - l basis in Algorithm 2 solely from m - r complement basis, they are sampled jointly from the entire basis excluding the top l leading eigenvectors, i.e.  $[U, U_c] \setminus U_{:,:l}$ . As shown in Fig. 5(b), our strategy outperforms these alternatives, particularly the Gaussian-based approaches. One possible reason is that the orthogonality of the complement basis ensures a more effective switch, whereas randomly sampled Gaussian vectors may introduce overlaps between switches.

**Compensation strategy** The closest work to our compensation step is Fira [Chen et al., 2024a], which introduces a heuristic-based compensation term. To evaluate the effectiveness of our optimal compensation, we compare it against Fira and a no-compensation baselines by integrating these alternatives into Alice. Additionally, we introduce Fira+, our proposed modification that further enhances Fira's performance. As shown in Fig. 5(c), our optimal compensation achieves better performance and convergence than Fira-based compensations, with only a small additional sublinear memory cost (i.e., n). Compared to the no-compensation, all strategies yield noticeable performance improvements. Table 5 summarizes the contributions of each component.

**Other ablations** We also performed additional ablations, examining (1) the effect of the last layer and (2) the effect of EMA in RACS. For more details, see App. F.7.

# 8 Conclusion

In this paper, we take a step toward the systematic design of efficient optimizers for LLMs through structured FIM approximation. We first establish the connection between structural assumptions and optimizers by solving the structured FIM approximation. Building on this insight, we propose two design approaches: (1) Selecting a structure that balances generality and practical efficiency, then solving the FIM approximation problem accordingly; (2) Using a general structure for FIM approximation, followed by our proposed low-rank framework to improve efficiency. Following these principles, we develop two memory-efficient optimizers, RACS and Alice, each corresponds to one of these design approaches. Experimental validation on LLaMA pre-training demonstrates their effectiveness.

Our work lays the foundation for a more systematic approach to efficient optimizer design, opening up several promising directions for future research, including: developing low-rank counterparts for SOAP; exploring other possible classes of structures; and investigating approximation problems beyond FIM. By providing a structured perspective on optimizer design, we hope to inspire further advancements in scalable and efficient training methods for LLMs.

# References

- Rohan Anil, Vineet Gupta, Tomer Koren, Kevin Regan, and Yoram Singer. Scalable second order optimization for deep learning. arXiv preprint arXiv:2002.09018, 2020.
- Anonymous. Improving adaptive moment optimization via preconditioner diagonalization. In <u>Submitted to The Thirteenth International Conference on Learning Representations</u>, 2024. URL <u>https://openreview.net/forum?id=NdNuKMEv9y</u>. under review.
- James Bergstra and Yoshua Bengio. Random search for hyper-parameter optimization. Journal of machine learning research, 13(2), 2012.
- Jeremy Bernstein, Yu-Xiang Wang, Kamyar Azizzadenesheli, and Animashree Anandkumar. signsgd: Compressed optimisation for non-convex problems. In <u>International Conference on Machine</u> Learning, pages 560–569. PMLR, 2018.
- Xi Chen, Kaituo Feng, Changsheng Li, Xunhao Lai, Xiangyu Yue, Ye Yuan, and Guoren Wang. Fira: Can we achieve full-rank training of llms under low-rank constraint? <u>arXiv preprint</u> arXiv:2410.01623, 2024a.
- Xiangning Chen, Chen Liang, Da Huang, Esteban Real, Kaiyuan Wang, Hieu Pham, Xuanyi Dong, Thang Luong, Cho-Jui Hsieh, Yifeng Lu, et al. Symbolic discovery of optimization algorithms. Advances in neural information processing systems, 36, 2024b.
- Wonwoong Cho, Sungha Choi, David Keetae Park, Inkyu Shin, and Jaegul Choo. Image-to-image translation via group-wise deep whitening-and-coloring transformation. In Proceedings of the IEEE/CVF conference on computer vision and pattern recognition, pages 10639–10647, 2019.
- D Choi. On empirical comparisons of optimizers for deep learning. <u>arXiv preprint arXiv:1910.05446</u>, 2019.
- Sungha Choi, Sanghun Jung, Huiwon Yun, Joanne T Kim, Seungryong Kim, and Jaegul Choo. Robustnet: Improving domain generalization in urban-scene segmentation via instance selective whitening. In <u>Proceedings of the IEEE/CVF conference on computer vision and pattern recognition</u>, pages 11580–11590, 2021.
- Abhimanyu Dubey, Abhinav Jauhri, Abhinav Pandey, Abhishek Kadian, Ahmad Al-Dahle, Aiesha Letman, Akhil Mathur, Alan Schelten, Amy Yang, Angela Fan, Anirudh Goyal, Anthony Hartshorn, Aobo Yang, Archi Mitra, Archie Sravankumar, Artem Korenev, Arthur Hinsvark, Arun Rao, Aston Zhang, Aurélien Rodriguez, Austen Gregerson, Ava Spataru, Baptiste Rozière, Bethany Biron, Binh Tang, Bobbie Chern, Charlotte Caucheteux, Chaya Nayak, Chloe Bi, Chris Marra, Chris McConnell, Christian Keller, Christophe Touret, Chunyang Wu, Corinne Wong, Cristian Canton Ferrer, Cyrus Nikolaidis, Damien Allonsius, Daniel Song, Danielle Pintz, Danny Livshits, David Esiobu, Dhruv Choudhary, Dhruv Mahajan, Diego Garcia-Olano, Diego Perino, Dieuwke Hupkes, Egor Lakomkin, Ehab AlBadawy, Elina Lobanova, Emily Dinan, Eric Michael Smith, Filip Radenovic, Frank Zhang, Gabriel Synnaeve, Gabrielle Lee, Georgia Lewis Anderson, Graeme Nail, Grégoire Mialon, Guan Pang, Guillem Cucurell, Hailey Nguyen, Hannah Korevaar, Hu Xu, Hugo Touvron, Iliyan Zarov, Imanol Arrieta Ibarra, Isabel M. Kloumann, Ishan Misra, Ivan Evtimov, Jade Copet, Jaewon Lee, Jan Geffert, Jana Vranes, Jason Park, Jay Mahadeokar, Jeet Shah, Jelmer van der Linde, Jennifer Billock, Jenny Hong, Jenya Lee, Jeremy Fu, Jianfeng Chi, Jianyu Huang, Jiawen Liu, Jie Wang, Jiecao Yu, Joanna Bitton, Joe Spisak, Jongsoo Park, Joseph Rocca, Joshua Johnstun, Joshua Saxe, Junteng Jia, Kalyan Vasuden Alwala, Kartikeya Upasani, Kate Plawiak, Ke Li, Kenneth Heafield, and Kevin Stone. The llama 3 herd of models. CoRR, abs/2407.21783, 2024.
- John Duchi, Elad Hazan, and Yoram Singer. Adaptive subgradient methods for online learning and stochastic optimization. Journal of machine learning research, 12(7), 2011.
- Sai Surya Duvvuri, Fnu Devvrit, Rohan Anil, Cho-Jui Hsieh, and Inderjit S Dhillon. Combining axes preconditioners through kronecker approximation for deep learning. In <u>The Twelfth International</u> Conference on Learning Representations.

- Kaixin Gao, Xiaolei Liu, Zhenghai Huang, Min Wang, Zidong Wang, Dachuan Xu, and Fan Yu. A trace-restricted kronecker-factored approximation to natural gradient. In <u>Proceedings of the AAAI</u> Conference on Artificial Intelligence, volume 35, pages 7519–7527, 2021.
- Thomas George, César Laurent, Xavier Bouthillier, Nicolas Ballas, and Pascal Vincent. Fast approximate natural gradient descent in a kronecker factored eigenbasis. <u>Advances in Neural</u> Information Processing Systems, 31, 2018.
- Roger Grosse and James Martens. A kronecker-factored approximate fisher matrix for convolution layers. In International Conference on Machine Learning, pages 573–582. PMLR, 2016.
- Vineet Gupta, Tomer Koren, and Yoram Singer. Shampoo: Preconditioned stochastic tensor optimization. In International Conference on Machine Learning, pages 1842–1850. PMLR, 2018.
- Edward J Hu, Yelong Shen, Phillip Wallis, Zeyuan Allen-Zhu, Yuanzhi Li, Shean Wang, Lu Wang, and Weizhu Chen. Lora: Low-rank adaptation of large language models. <u>arXiv preprint</u> arXiv:2106.09685, 2021.
- Lei Huang, Yi Zhou, Fan Zhu, Li Liu, and Ling Shao. Iterative normalization: Beyond standardization towards efficient whitening. In Proceedings of the IEEE/CVF conference on computer vision and pattern recognition, pages 4874–4883, 2019.
- Dongseong Hwang. Fadam: Adam is a natural gradient optimizer using diagonal empirical fisher information. arXiv preprint arXiv:2405.12807, 2024.
- Keller Jordan, Yuchen Jin, Vlado Boza, Jiacheng You, Franz Cecista, Laker Newhouse, and Jeremy Bernstein. Muon: An optimizer for hidden layers in neural networks, 2024. URL https://kellerjordan.github.io/posts/muon/.
- Diederik P Kingma. Adam: A method for stochastic optimization. <u>arXiv preprint arXiv:1412.6980</u>, 2014.
- Abdoulaye Koroko, Ani Anciaux-Sedrakian, Ibtihel Ben Gharbia, Valérie Garès, Mounir Haddou, and Quang Huy Tran. Efficient approximations of the fisher matrix in neural networks using kronecker product singular value decomposition. arXiv preprint arXiv:2201.10285, 2022.
- Vijay Anand Korthikanti, Jared Casper, Sangkug Lym, Lawrence McAfee, Michael Andersch, Mohammad Shoeybi, and Bryan Catanzaro. Reducing activation recomputation in large transformer models. <u>Proceedings of Machine Learning and Systems</u>, 5:341–353, 2023.
- Peihua Li, Jiangtao Xie, Qilong Wang, and Zilin Gao. Towards faster training of global covariance pooling networks by iterative matrix square root normalization. In <u>Proceedings of the IEEE</u> conference on computer vision and pattern recognition, pages 947–955, 2018.
- Xi-Lin Li. Preconditioned stochastic gradient descent. <u>IEEE transactions on neural networks and</u> learning systems, 29(5):1454–1466, 2017.
- Xi-Lin Li. Preconditioner on matrix lie group for sgd. arXiv preprint arXiv:1809.10232, 2018.
- Yijun Li, Chen Fang, Jimei Yang, Zhaowen Wang, Xin Lu, and Ming-Hsuan Yang. Universal style transfer via feature transforms. Advances in neural information processing systems, 30, 2017.
- Vladislav Lialin, Sherin Muckatira, Namrata Shivagunde, and Anna Rumshisky. Relora: Highrank training through low-rank updates. In <u>The Twelfth International Conference on Learning</u> Representations, 2023.
- Wu Lin, Felix Dangel, Runa Eschenhagen, Juhan Bae, Richard E Turner, and Alireza Makhzani. Can we remove the square-root in adaptive gradient methods? a second-order perspective. <u>arXiv</u> preprint arXiv:2402.03496, 2024.
- Ilya Loshchilov and Frank Hutter. Sgdr: Stochastic gradient descent with warm restarts. <u>arXiv</u> preprint arXiv:1608.03983, 2016.

- Chao Ma, Wenbo Gong, Meyer Scetbon, and Edward Meeds. Swan: Preprocessing sgd enables adam-level performance on llm training with significant memory reduction. <u>arXiv preprint</u> arXiv:2412.13148, 2024.
- James Martens. New insights and perspectives on the natural gradient method. Journal of Machine Learning Research, 21(146):1–76, 2020.
- James Martens and Roger Grosse. Optimizing neural networks with kronecker-factored approximate curvature. In International conference on machine learning, pages 2408–2417. PMLR, 2015.
- James Martens, Jimmy Ba, and Matt Johnson. Kronecker-factored curvature approximations for recurrent neural networks. In International Conference on Learning Representations, 2018.
- Depen Morwani, Itai Shapira, Nikhil Vyas, Eran Malach, Sham Kakade, and Lucas Janson. A new perspective on shampoo's preconditioner. arXiv preprint arXiv:2406.17748, 2024.
- Omead Pooladzandi and Xi-Lin Li. Curvature-informed sgd via general purpose lie-group preconditioners. arXiv preprint arXiv:2402.04553, 2024.
- Colin Raffel, Noam Shazeer, Adam Roberts, Katherine Lee, Sharan Narang, Michael Matena, Yanqi Zhou, Wei Li, and Peter J Liu. Exploring the limits of transfer learning with a unified text-to-text transformer. Journal of machine learning research, 21(140):1–67, 2020.
- Noam Shazeer and Mitchell Stern. Adafactor: Adaptive learning rates with sublinear memory cost. In International Conference on Machine Learning, pages 4596–4604. PMLR, 2018.
- Chongjie Si, Xuehui Wang, Xue Yang, Zhengqin Xu, Qingyun Li, Jifeng Dai, Yu Qiao, Xiaokang Yang, and Wei Shen. Flora: Low-rank core space for n-dimension. <u>arXiv preprint</u> arXiv:2405.14739, 2024.
- Shiqing Sun and James C Spall. Connection of diagonal hessian estimates to natural gradients in stochastic optimization. In <u>2021 55th Annual Conference on Information Sciences and Systems</u> (CISS), pages 1–6. IEEE, 2021.
- Yuandong Tian, Lantao Yu, Xinlei Chen, and Surya Ganguli. Understanding self-supervised learning with dual deep networks. arXiv preprint arXiv:2010.00578, 2020.
- Hugo Touvron, Thibaut Lavril, Gautier Izacard, Xavier Martinet, Marie-Anne Lachaux, Timothée Lacroix, Baptiste Rozière, Naman Goyal, Eric Hambro, Faisal Azhar, et al. Llama: Open and efficient foundation language models. arXiv preprint arXiv:2302.13971, 2023.
- Nikhil Vyas, Depen Morwani, Rosie Zhao, Itai Shapira, David Brandfonbrener, Lucas Janson, and Sham Kakade. Soap: Improving and stabilizing shampoo using adam. <u>arXiv preprint</u> arXiv:2409.11321, 2024.
- Minghao Xu, Lichuan Xiang, Xu Cai, and Hongkai Wen. No more adam: Learning rate scaling at initialization is all you need, 2024. URL https://arxiv.org/abs/2412.11768.
- Zhirong Yang and Jorma Laaksonen. Principal whitened gradient for information geometry. <u>Neural</u> Networks, 21(2-3):232–240, 2008.
- Yang You, Igor Gitman, and Boris Ginsburg. Large batch training of convolutional networks. <u>arXiv</u> preprint arXiv:1708.03888, 2017.
- Yang You, Jing Li, Sashank Reddi, Jonathan Hseu, Sanjiv Kumar, Srinadh Bhojanapalli, Xiaodan Song, James Demmel, Kurt Keutzer, and Cho-Jui Hsieh. Large batch optimization for deep learning: Training bert in 76 minutes. arXiv preprint arXiv:1904.00962, 2019.
- Yushun Zhang, Congliang Chen, Ziniu Li, Tian Ding, Chenwei Wu, Yinyu Ye, Zhi-Quan Luo, and Ruoyu Sun. Adam-mini: Use fewer learning rates to gain more. arXiv preprint arXiv:2406.16793, 2024.
- Jiawei Zhao, Zhenyu Zhang, Beidi Chen, Zhangyang Wang, Anima Anandkumar, and Yuandong Tian. Galore: Memory-efficient llm training by gradient low-rank projection. <u>arXiv preprint</u> arXiv:2403.03507, 2024a.

- Pengxiang Zhao, Ping Li, Yingjie Gu, Yi Zheng, Stephan Ludger Kölker, Zhefeng Wang, and Xiaoming Yuan. Adapprox: Adaptive approximation in adam optimization via randomized low-rank matrices. arXiv preprint arXiv:2403.14958, 2024b.
- Rosie Zhao, Depen Morwani, David Brandfonbrener, Nikhil Vyas, and Sham Kakade. Deconstructing what makes a good optimizer for language models. arXiv preprint arXiv:2407.07972, 2024c.
- Hanqing Zhu, Zhenyu Zhang, Wenyan Cong, Xi Liu, Sem Park, Vikas Chandra, Bo Long, David Z Pan, Zhangyang Wang, and Jinwon Lee. Apollo: Sgd-like memory, adamw-level performance. arXiv preprint arXiv:2412.05270, 2024.

# Acronyms

Alice <u>A</u>daptive <u>low-dimensional subspace estimation</u>. 1, 2, 8, 10, 11, 13, 14, 38, 40, 42, 43, 45 Alice-0 Alice without tracking. 10, 11, 13, 38

**Eigen-Adam** Eigenspace Adam. 2, 3, 5–10, 22–24, 27, 33, 37, 40, 41 **EMA** exponential moving average. 1, 3, 4, 6, 8, 14, 22, 23, 38–40, 45, 46 **EVD** eigen-value decomposition. 3, 9, 23, 45

F-norm Frobenius norm. 28

FIM Fisher information matrix. 1-4, 6, 7, 9-11, 14, 20, 21, 25, 28, 38-40

NGD natural gradient descent. 3-7, 9, 20, 26, 27

RACS Row and Column Scaled SGD. 1, 2, 7, 11–14, 40, 42, 43, 45, 46

SGD stochastic gradient descent. 1, 2SPD symmetric positive definite. 4, 7, 23, 29, 31, 33, 38, 39SVD singular value decomposition. 11, 40

# **A** Examples of diagonal operations

In this section, we will give some detailed examples on each of the diagonal operations we introduced in Sec. 2.

**Example of**  $Diag(\cdot)$  This will extract the diagonals of a input matrix into a vector:

$$\boldsymbol{M} = \begin{bmatrix} a_{11} & a_{12} & a_{13} \\ a_{21} & a_{22} & a_{23} \\ a_{31} & a_{32} & a_{33} \end{bmatrix}, \quad \text{Diag}(\boldsymbol{M}) = [a_{11}, a_{22}, a_{33}]^T$$

**Example of**  $Diag_B(\cdot)$  This simply stack the input matrices sequence into a larger block diagonal matrix:

$$\operatorname{Diag_B}(M_1, M_2, M_3) = \left[ egin{array}{ccc} M_1 & \mathbf{0} & \mathbf{0} \ \mathbf{0} & M_2 & \mathbf{0} \ \mathbf{0} & \mathbf{0} & M_3 \end{array} 
ight]$$

**Example of**  $Diag_v(\cdot)$  This will stack the vector element into a pure diagonal matrix:

$$\operatorname{Diag}_{\mathbf{v}}([a_{11}, a_{22}, a_{33}]^T) = \begin{bmatrix} a_{11} & 0 & 0\\ 0 & a_{22} & 0\\ 0 & 0 & a_{33} \end{bmatrix}$$

**Example of**  $\mathrm{Diag}_{\mathrm{M}}(\cdot)$  This will stack the elements in input matrix to form a larger pure diagonal matrix in a column-wise manner.

$$\operatorname{Diag}_{M}\left(\left[\begin{array}{cccc}a_{11} & a_{12}\\a_{21} & a_{22}\end{array}\right]\right) = \left[\begin{array}{cccc}a_{11} & 0 & 0 & 0\\0 & a_{21} & 0 & 0\\0 & 0 & a_{12} & 0\\0 & 0 & 0 & a_{22}\end{array}\right]$$

# **B** Background

In this section, we will provide a more comprehensive backgrounds.

#### **B.1** Fisher information

Fisher information can also be viewed as the "sharpness" of the likelihood around the true parameters from the maximum likelihood view point. Formally, under the context of LLMs  $f_{\theta}(\cdot)$ , we consider a dataset  $\{\boldsymbol{x}_i\}_{i=1}^N$ , where N is total batched sentences, and  $\boldsymbol{x}_i$  is the token sequence of  $i^{\text{th}}$  sentence. One can define sentence-level auto-regressive loss function  $\mathcal{L} = \sum_{j=1} c(x_{i,j+1}, f_{\theta}(\boldsymbol{x}_{i,:j}))$ , where j is the token index and c is the user-defined loss metric. The corresponding likelihood can be defined as  $p_{\theta}(\boldsymbol{x}_i) \propto \exp(-\sum_{j=1} c(x_{i,j+1}, f_{\theta}(\boldsymbol{x}_{i,:j})))$ . The standard empirical FIM is defined as

$$oldsymbol{F} = \sum_{i=1}^N 
abla_ heta \log p_ heta(oldsymbol{x}_i) 
abla_ heta^T \log p_ heta(oldsymbol{x}_i)$$

In practice, we often use the mini-batched gradient  $\vec{g} = \frac{1}{N_B} \sum_{i=1}^{N_B} \log p_{\theta}(x_i)$  with batch size  $N_B$  for empirical FIM during training. More discussion can be found in Lin et al. [2024]. Throughout this paper, we adopt the notation  $\mathbb{E}[\vec{g}\vec{g}^T]$  as F.

One standard application of FIM is efficient optimization. NGD leverage the inverse of FIM to smooth the local information geometry, leading to the steepest descent in the probability space with KL divergence metric. This typically leads to faster convergences compared to its parameter-space counterpart; and more stable optimization [Martens, 2020]. The update of NGD with step size  $\lambda$  is

$$\theta \leftarrow \theta - \lambda F^{-1} \nabla_{\theta} \mathcal{L}.$$

However, square-root inverse is sometimes more favorable than inverse, and has been shown that it provides a better approximation to the geodesic flow, compared with the default natural gradient update Yang and Laaksonen [2008]. Empirically, it demonstrates stronger performance and desired properties when using non-constant learning rate [Bergstra and Bengio, 2012, Choi, 2019, Lin et al., 2024, Loshchilov and Hutter, 2016]. The corresponding update is to simply replace  $F^{-1}$  with  $F^{-\frac{1}{2}}$ :

$$\theta \leftarrow \theta - \lambda F^{-\frac{1}{2}} \nabla_{\theta} \mathcal{L}.$$
(22)

In this paper, we will use the square-root inverse view point, but our analysis is agnostic to it and can be easily extended to the direct inverse. However, matrix multiplication involving FIM and its inverse are computationally expensive for large models since  $F \in \mathbb{R}^{mn \times mn}$  for vectorized parameters  $\theta \in \mathbb{R}^{mn}$ . Next, we will briefly introduce Kronecker product and block diagonals, which are two main classes of structural assumptions used in this paper. Their nice properties can significantly reduce the assocaited computation burden.

#### **B.2** Kronecker product and block diagonals

Kronecker product, denoted by  $\otimes$ , is to combine two arbitrary matrices into a larger matrix with block-wise patterns. It has emerged as a powerful tool for approximating higher-order information like Hessian [Grosse and Martens, 2016] or FIM. The main advantages are their nice properties regarding matrix operations, leading to efficient practical procedures when dealing with large matrix. We will mainly use two properties:

$$(A \otimes B)^{-\frac{1}{2}} = A^{-\frac{1}{2}} \otimes B^{-\frac{1}{2}}$$
(23)

$$(\boldsymbol{A} \otimes \boldsymbol{B}) \operatorname{Vec}(\boldsymbol{C}) = \operatorname{Vec}(\boldsymbol{B} \boldsymbol{C} \boldsymbol{A}^T)$$
(24)

where the first one holds when A, B are square-root invertible. The second one is particular useful to reduce the computation associated with matrix-vector multiplication in Eq. (1). For  $A \otimes B \in \mathbb{R}^{mn \times mn}$ , it reduces the computation from  $O(m^2n^2)$  to  $O(mn^2 + m^2n)$  with  $A \in \mathbb{R}^{n \times n}$ ,  $B \in \mathbb{R}^{m \times m}$ , and  $C \in \mathbb{R}^{m \times n}$ .

For block diagonal matrix, one can also easily compute its square-root inverse:

$$Diag_B(M_1, \dots, M_n)^{-\frac{1}{2}} = Diag_B(M_1^{-\frac{1}{2}}, \dots, M_n^{-\frac{1}{2}})$$
 (25)

where each  $M_i$  is square-root invertible. When each  $M_i$  is also a diagonal matrix with positive values, we have the following:

$$\operatorname{Diag}_{\mathrm{B}}(\boldsymbol{M}_{1},\ldots,\boldsymbol{M}_{n})^{-\frac{1}{2}}\operatorname{Vec}(\boldsymbol{C}) = \operatorname{Vec}\left(\frac{\boldsymbol{C}}{\sqrt{\operatorname{Mat}(\boldsymbol{v})}}\right)$$
 (26)

where v is the vector containing the diagonals of  $\text{Diag}_{B}(M_{1}, \ldots, M_{n})$ , transforming matrix vector product into element-wise operation.

#### **B.3** Operators for gradient: normalization and whitening

Recently, there are some optimizers [Jordan et al., 2024, Ma et al., 2024, You et al., 2017, 2019] that apply operators to pre-process the gradient and use it in standard SGD. Empirical evidence has verified their effectiveness in training LLMs. In particular, there are two well-known operators: normalization and whitening, where the above optimizers relies on one or both of them. In particular,

$$\operatorname{Norm}(G) = \frac{G}{1\sqrt{s^T}} = GS^{-\frac{1}{2}}$$
(27)

Whitening(
$$\boldsymbol{G}$$
) =( $\boldsymbol{G}\boldsymbol{G}^T$ ) <sup>$-\frac{1}{2}$  $\boldsymbol{G}$ . (28)</sup>

where  $s \in \mathbb{R}^n$ ,  $s_i = \sum_{j=1}^m G_{ij}^2$  with  $G \in \mathbb{R}^{m \times n}$ , and  $S = \text{Diag}_v(s)$ . Namely, vector s contains the squared column norm of G, and S is a scaling matrix to normalize the columns. Normalizing the rows can also be written in a similar format. Whitening operator essentially orthogonalizes G, that compute the closest orthogonal matrix to G under Frobenius norm. In practice, the whitening operator can be iteratively solved using Newton-Schulz algorithm without explicitly computing the square-root inverse.

#### **B.4** Shampoo Optimizer

Shampoo [Gupta et al., 2018] was originally proposed as the second-order optimization technique over the tensor space. Under the context of transformers, typically matrix parameters are considered. Its core design principle also aims to approximate the FIM with structural assumptions  $\tilde{F}_t = R_{n,t}^{\frac{1}{2}} \otimes L_{m,t}^{\frac{1}{2}}$ , with  $R_{n,t} = R_{n,t-1} + G_t^T G_t$  and  $L_{m,t} = L_{m,t-1} + G_t G_t^T$ . The above update rule can be seen as the moving average estimate of  $\mathbb{E}[G_t^T G_t]$  and  $\mathbb{E}[G_t G_t^T]$ . However, the Shampoo paper [Gupta et al., 2018] does not explicitly show why these design choices of  $R_n$ ,  $L_m$  approximate the FIM. In fact, they only show  $R_n^{\frac{1}{2}} \otimes L_m^{\frac{1}{2}}$  forms an upper bound of FIM<sup>\*</sup>. This is not helpful in understanding whether this approximates the FIM or not. Another very recent follow-up work [Morwani et al., 2024] provides an explanation of the shampoo preconditioner in terms of approximating FIM. They show the square of Shampoo's preconditioner is equivalent to a single step of power iteration of computing optimal Kronecker product approximation to FIM. It indirectly establishes the connections to FIM approximation since the approximation is expressed as an iterative algorithm. To the best of our knowledge, our result is the first to directly establish the connection of Shampoo to FIM approximation as minimizing a upper bound of the loss with the Frobenius norm (Theorem 3.1).

Nevertheless, the original Shampoo algorithm is summarized in Algorithm 5.

#### Algorithm 5 Shampoo Optimizer

**Input:**  $L_m = \epsilon I_m, R_n = \epsilon I_n$ , learning rate  $\lambda$ , optimization step T, loss function  $\mathcal{L}$ . **for** t = 1, ..., T **do**   $G_t = \nabla_{W_t} \mathcal{L}$   $L_{m,t} = L_{m,t-1} + G_t G_t^T$   $R_{n,t} = R_{n,t-1} + G_t^T G_t$   $W_t = W_{t-1} + \lambda L_{m,t}^{-\frac{1}{4}} G_t R_{n,t}^{-\frac{1}{4}}$ **end for** 

#### B.5 SOAP/AdaDiag++

SOAP/AdaDiag++ [Anonymous, 2024, Vyas et al., 2024] is a recently proposed adaptive optimizer aiming to improve the practical convergence and stability of Shampoo. Their main intuition behind (from the view point of Vyas et al. [2024]) is that they show Shampoo is equivalent to performing Adafactor [Shazeer and Stern, 2018] under the Shampoo's eigen-space. Namely, the eigen-matrix of  $L_{m,t}$  and  $R_{n,t}$  in Algorithm 5. Since Adafactor is an approximation to Adam, they propose to

<sup>&</sup>lt;sup>\*</sup>Lemma 8 in [Gupta et al., 2018]. Note that our paper assumes  $Vec(\cdot)$  is stacking columns of matrix whereas Gupta et al. [2018] assumes stacking the rows, explaining the reverse order of presentation

use Adam instead of Adafactor in Shampoo's eigen-space, to further improve the performance. They propose the following update rule:

$$\boldsymbol{m}_{t} = \beta_{1}\boldsymbol{m}_{t-1} + (1 - \beta_{1})\boldsymbol{G}_{t} \quad \text{(first moment)}$$

$$\boldsymbol{L}_{m,t} = \beta_{3}\boldsymbol{L}_{m,t-1} + (1 - \beta_{3})\boldsymbol{G}_{t}\boldsymbol{G}_{t}^{T} \quad \text{(Shampoo's } \boldsymbol{L}_{m,t})$$

$$\boldsymbol{R}_{n,t} = \beta_{3}\boldsymbol{R}_{n,t-1} + (1 - \beta_{3})\boldsymbol{G}_{t}^{T}\boldsymbol{G}_{t} \quad \text{(Shampoo's } \boldsymbol{R}_{n,t})$$

$$\boldsymbol{U}_{L,t} = \text{EVD}(\boldsymbol{L}_{m,t}) \quad \text{(Shampoo's left eigen-space)}$$

$$\boldsymbol{U}_{R,t} = \text{EVD}(\boldsymbol{R}_{n,t}) \quad \text{(Shampoo's right eigen-space)}$$

$$\boldsymbol{v}_{t} = \beta_{2}\boldsymbol{v}_{t-1} + (1 - \beta_{2})(\boldsymbol{U}_{L,t}^{T}\boldsymbol{G}_{t}\boldsymbol{U}_{R,t})^{\odot 2} \quad \text{(second moment)}$$

$$\Delta = \boldsymbol{U}_{L,t}\frac{\boldsymbol{U}_{L,t}^{T}\boldsymbol{m}_{t}\boldsymbol{U}_{R,t}}{\sqrt{\boldsymbol{v}_{t}}}\boldsymbol{U}_{R,t}^{T} \qquad (29)$$

These update rules exactly describes the procedure to applying Adam updates in the "rotated" space defined by  $U_{L,t}$  and  $U_{R,t}$ . Due to the computational burden associated with EVD, SOAP proposed to only update  $U_{L,t}$ ,  $U_{R,t}$  at certain intervals. This leads to the following algorithm:

# Algorithm 6 SOAP optimizer

<b>Input:</b> learning rate $\lambda$ , update interval $K$ , $\beta_1$ , $\beta_2$	, $\beta_3$ , optimization step T.
$m_0 = 0; v_0 = 0$	⊳ <i>Initialize two moments</i>
$L_{m,0} = 0; R_{n,0} = 0$	$\triangleright$ Initialize two EMA states for $GG^T$ , $G^TG$
for $t = 1, \ldots, T$ do	
$\boldsymbol{G}_t = \nabla_{\boldsymbol{W}_t} \mathcal{L}$	
$\boldsymbol{m}_t = eta_1 \boldsymbol{m}_{t-1} + (1 - eta_1) \boldsymbol{G}_t$	
$\boldsymbol{L}_{m,t} = eta_3 \boldsymbol{L}_{m,t-1} + (1 - eta_3) \boldsymbol{G}_t \boldsymbol{G}_t^T$	$\triangleright$ Accumulation for $GG^T$
$\boldsymbol{R}_{n,t} = \beta_3 \boldsymbol{R}_{n,t-1} + (1 - \beta_3) \boldsymbol{G}_t^T \boldsymbol{G}_t$	$\triangleright$ Accumulation for $G^TG$
if $t \equiv 1$ or $(t \mod K) \equiv 0$ then	
$oldsymbol{U}_{R,t} = \mathrm{EVD}(oldsymbol{R}_{n,t})$	$\triangleright$ Get right eigen-space $U_R$
$oldsymbol{U}_{L,t} = \mathrm{EVD}(oldsymbol{L}_{m,t})$	$\triangleright Get$ left eigen-space $oldsymbol{U}_L$
else	
$oldsymbol{U}_{R,t}=oldsymbol{U}_{R,t-1}$	
$oldsymbol{U}_{L,t} = oldsymbol{U}_{L,t-1}$	
end if	
$\widetilde{m{m}}_t = m{U}_{L,t}^Tm{m}_tm{U}_{R,t}$	<i>⊳Get rotated 1st moment</i>
$oldsymbol{v}_t = eta_2 oldsymbol{v}_{t-1} + (1-eta_2) (oldsymbol{U}_{L,t}^T oldsymbol{G}_t oldsymbol{U}_{R,t})^{\odot 2}$	⊳ <i>Compute second moments</i>
$oldsymbol{W}_{t+1} = oldsymbol{W}_t - \lambda oldsymbol{U}_{L,t} rac{\widetilde{oldsymbol{m}}_t}{\sqrt{oldsymbol{v}_t}}oldsymbol{U}_{R,t}^T$	
end for	

#### B.6 AdaDiag and one-side SOAP

AdaDiag++ [Anonymous, 2024], a concurrent work to SOAP, independently develops the equivalent update rules as SOAP. The only difference is that they disable the EMA tracking for  $L_{m,t}$  and  $R_{n,t}$ . The resulting optimizer is both computational and memory expensive due to the storage of  $U_R$ ,  $U_L$  and two eigenvalue decompositions. To address this issue, they both propose a one-side version called AdaDiag and one-side SOAP by only considering either left or right eigen-space. The resulting update rule is exactly the same as our proposed Eigen-Adam (i.e. Eq. (13)).

However, they propose this design choice purely based on intuition to reduce computation and memory consumption, and do not explicitly reveal the connections to their two-sided version. Thus, it lacks the understanding on why two-sided version obtains empirically better performance. Based on Sec. 3.4 and Sec. 3.5, we show that although one-sided version has similar updates as the two-sided twins, they are different optimizers with distinct underlying structural assumptions. In fact, the structures of SOAP/AdaDiag++ strictly generalizes their one-sided version, explaining the better empirical performance. The resulting algorithm is the following:

Algorithm 7 Eigen-Adam/AdaDiag/one-side SOAP optimizer

**Input:** learning rate  $\lambda$ , update interval K,  $\beta_1$ ,  $\beta_2$ ,  $\beta_3$ , optimization step T.  $m_0 = 0; v_0 = 0$ >Initialize two moments  $Q_0 = 0$  $\triangleright$ Initialize the EMA state for  $GG^T$ for t = 1, ..., T do  $G_t = \nabla_{W_t} \mathcal{L}$  $\boldsymbol{Q}_t = \beta_3 \boldsymbol{Q}_{t-1} + (1 - \beta_3) \boldsymbol{G}_t \boldsymbol{G}_t^T$  $\triangleright$ Accumulate the  $GG^T$  $\boldsymbol{m}_t = \beta_1 \boldsymbol{m}_{t-1} + (1 - \beta_1) \boldsymbol{G}_t$ ▷Accumulate the first moment if t == 1 or  $(t \mod K) == 0$  then  $\boldsymbol{U}_{f,t} = \text{EVD}(\boldsymbol{Q}_t)$  $\triangleright Obtain the U$ else  $oldsymbol{U}_{f,t} = oldsymbol{U}_{f,t-1}$ end if  $ilde{m{m}}_t = m{U}_{f,t}^T m{m}_t$ *⊳Rotate the first moment*  $\boldsymbol{v}_t = \beta_2 \boldsymbol{v}_{t-1}^T + (1 - \beta_2) (\boldsymbol{U}_{f,t}^T \boldsymbol{G}_t)^{\odot 2}$ ▷Accumulate the second moments  $W_{t+1} = W_t - \lambda U_{f,t} \frac{\tilde{m}_t}{\sqrt{v_t}}$ *⊳Update in the original space* end for

# **B.7 SWAN**

Recently, there is a newly proposed adaptive optimizer that completely removes the needs of storing internal states, called SWAN. It relies on two processing operators applied to raw current gradient: GradNorm and GradWhitening, as a replacement of first and second moments. For a current gradient  $\overline{G}$ ,

$$\operatorname{GradNorm}(\boldsymbol{G}) = \frac{\boldsymbol{G} - \bar{\boldsymbol{g}} \mathbf{1}_n^\top}{\boldsymbol{s} \mathbf{1}_n^\top}$$
(30)

$$\texttt{GradWhitening}(\boldsymbol{G}) = (\boldsymbol{G}\boldsymbol{G}^T)^{-\frac{1}{2}}\boldsymbol{G} \tag{31}$$

where  $\overline{\vec{g}} = \frac{1}{n} \sum_{i=1}^{n} G_{:,i}$  is the mean across rows;  $s = \sqrt{\frac{1}{n} \sum_{i=1}^{n} (G_{:,i} - \overline{\vec{g}})^2}$  is the standard deviation across rows;  $\overline{\vec{g}}$  and s are *m*-dimensional column vectors; and  $\mathbf{1}_n$  is a *n*-dimensional column vector of ones. Then, SWAN performs the following to generate the update:

~

$$G = \text{GradNorm}(G)$$
  
 $\Delta = \text{GradWhitening}(\tilde{G})$  (32)

We can see that the proposed GradNorm is equivalent to normalization up to a scaling  $\sqrt{n}$  when the mean  $\bar{g}$  is 0. SWAN derives these two steps from investigating the LLM dynamics. In practice, SWAN proposes to compute the  $(GG^T)^{-\frac{1}{2}}$  using Newton-Schulz iterations.

#### **B.8** Newton Schulz iteration

In many machine learning applications, like successive whitening and coloring transform [Cho et al., 2019, Choi et al., 2021, Li et al., 2017], one often encountered the computation of square root inverse of some SPD matrix. One standard approach is to compute the EVD and take the square root inverse of the eigenvalue matrix. However, EVD is computationally expensive. Another alternative approach is use Newton-Schulz iteration (NS), an iterative updates of two matrix. Specifically,

$$egin{aligned} \mathbf{Y}_0 &= rac{\mathbf{A}}{\|\mathbf{A}\|_F} \quad \mathbf{Z}_0 = \mathbf{I} \ \mathbf{Y}_{t+1} &= rac{1}{2}\mathbf{Y}_t(3\mathbf{I} - \mathbf{Z}_t\mathbf{Y}_t) \ \mathbf{Z}_{t+1} &= rac{1}{2}(3\mathbf{I} - \mathbf{Z}_t\mathbf{Y}_t)\mathbf{Z}_t \end{aligned}$$

with convergence  $Y_t \to \frac{A^{\frac{1}{2}}}{\sqrt{\|A\|_F}}$  and  $Z_t \to A^{-\frac{1}{2}}\sqrt{\|A\|_F}$ . Typically, NS converges very fast with only 5 steps [Huang et al., 2019, Li et al., 2018].

### B.9 Muon

Muon [Jordan et al., 2024], is recently proposed to speed-up the training of LLMs, that relies on the whitening operator similar to SWAN. The core of the Muon is to orthogonalize the the momentum. The proposed update rule is

$$m_t = \beta_1 m_{t-1} + (1 - \beta_1) G_t$$
  

$$\Delta = \text{GradWhitening}(m_t). \tag{33}$$

Similarly, the GradWhitening step is computed using Newton-Schulz iteration. The main difference between Muon and SWAN is that Muon still requires the storage of first moments as state, whereas SWAN relies on the GradNorm operator applied to the raw gradient.

#### B.10 Lars

SWAN and Muon both involve the whitening operator with/without normalization, respectively. On the other hand, Lars [You et al., 2017] is an operator that only relies on layer-wise normalization. For each layer, it simply compute the first moments, followed by a normalization operation. The update rule for each layer is

$$\boldsymbol{m}_{t} = \beta_{1}\boldsymbol{m}_{t-1} + (1 - \beta_{1})\boldsymbol{G}_{t}$$
$$\Delta = \phi(\|\boldsymbol{\theta}\|)\frac{\boldsymbol{m}_{t}}{\|\boldsymbol{m}_{t}\|}$$
(34)

where  $\phi$  is a scaling function with input of the parameter  $\theta$  norm. One major difference of this layer-wise normalization to SWAN is that it is applied on the layer-wise level, whereas SWAN applies row/column-wise normalization.

#### **B.11** Low rank optimizers

The primary goal of low-rank optimizer is to reduce the memory consumed by the states of adaptive optimizers. The popularity of low-rank based method for large models starts from the well-known LoRA [Hu et al., 2021], where each weight is inserted with an low-rank adapter W + AB with  $A \in \mathbb{R}^{m \times r}$  and  $B \in \mathbb{R}^{r \times n}$  during the finetuning stage. This formulation directly modifies the model architecture. Si et al. [2024] explicitly show that LoRA is secretly a gradient compressor, which translates the modification to model architecture into a low-rank optimizer with randomly sampled matrix. At the same time, GaLore [Zhao et al., 2024a] popularizes the use of low-rank optimizers, which demonstrates on-par performance compared to full-rank Adam training. GaLore is proposed based on the analysis of reversible networks [Tian et al., 2020]. However, in practice, transformer may not satisfy the reversibility condition. Thus, GaLore does not provide a clear understanding on why it works on LLMs.

Algorithm 8 summarizes the procedures. In practice, GaLore can be viewed as the composition of subspace search algorithm (i.e. SVD) with standard Adam optimizer. The original GaLore does not provide an explanation on the choice of Adam. On the other hand, our analysis reveals that the GaLore is an approximate low-rank extension to a different optimizer, Eigen-Adam/AdaDiag/one-side SOAP, that is generalizes Adam (see Sec. 3.4).

Since the states of Adam optimizer are based on the projected gradient  $\sigma_t$ , the overall memory consumption of GaLore is mn + 2nr + mr.

### B.12 Apollo

Concurrent to this work, there is a recently proposed optimizer, called Apollo [Zhu et al., 2024], that only scales the raw gradient and obtains SGD-like memory with Adam-level performance. They propose to scale the columns or rows similar to normalization in SWAN, but the scaling factor is estimated following the procedure proposed by Fira [Chen et al., 2024a]. The core idea of Apollo is to obtain  $\Delta$  from GaLore algorithm (Algorithm 8), followed by computing the column/row-wise norm of  $\Delta$ . This norm will be used as the scaling factor for the raw gradient *G*. Apollo has many variants. In particular, we choose Apollo-mini and Apollo-svd, where the former uses rank-1 random projection for scaling estimation, and the latter relies on the use of top *r* singular vectors as the

Algorithm 8 GaLore Optimizer

Input: learning rate  $\lambda$ , decay rates  $\beta_1$ ,  $\beta_2$ , rank r, update interval k, scale  $\alpha$ for  $t = 1, \dots, T$  do  $G_t = \nabla_{W_t} \mathcal{L}$ if t == 1 or  $t \mod k == 0$  then  $U_t = \text{SVD}(G_t, r)$ else  $U_t = U_{t-1}$ end if  $\sigma_t = U_t^T G_t$  $\Delta = Adam(\sigma_t, \beta_1, \beta_2)$  $W_t = W_{t-1} + \lambda \alpha \Delta$ end for

projection, same as GaLore. Apollo-mini only maintains the rank-1 states, leading to significant memory savings. The memory consumption is mn + 2n + 2 for parameter  $W \in \mathbb{R}^{m \times n}$ . And Apollo-svd consumes the same memory as GaLore. Algorithm 9 summarizes the procedures.

Algorithm 9 Apollo Optimizer

```
Input: learning rate \lambda, decay rates \beta_1, \beta_2, rank r, update interval k, scale \alpha
for t = 1, \ldots, T do
G_t = \nabla_{W_t} \mathcal{L}
if t == 1 or t \mod k == 0 then
U_t \sim \mathcal{N}(0, \frac{1}{r})
seed \leftarrow an independent new random seed
else
U_t = U_{t-1}
end if
\sigma_t = U_t^T G_t
\Delta_t = Adam(\sigma_t, \beta_1, \beta_2)
S_t \leftarrow \operatorname{Diag}_v(s_0, \ldots, s_m) \{s_i = \frac{\|\Delta_{t,i,i}\|_2}{\|\sigma_{t,i,i}\|_2}\}
W_t = W_{t-1} + \lambda \alpha G_t S_t
end for
```

Note that when rank r is set to 1, they propose to use global scaling  $\frac{\|\Delta_t\|_2}{\|\sigma_t\|_2}$  instead of row/column-wise scaling.

#### **B.13** Subspace iteration

The subspace iteration method—also known as the block power method is a classical iterative technique for computing the dominant eigenvalues and corresponding eigenvectors of a matrix. It generalizes the basic power method from operating on a single vector to operating on a subspace, typically spanned by a initial matrix. When the initial matrix is closed to the targeting eigen-matrix, the convergence is fast. Empirically, we found that only 1 step of iteration is enough to give a satisfactory performance. Algorithm 10 summarizes the subspace iteration algorithm to for finding the top r eigenvectors of a matrix A. We can see that the computation is bottlenecked by the matrix multiplication  $AU_{t-1}$  which is  $O(m^2r)$  if only performing 1 step.

# C Derivation of update formula

In this section, we will explicitly show how to connect the solution from minimizing reconstruction loss of FIM (Eq. (2)) to corresponding update rule.

Input: symmetric matrix  $A \in \mathbb{R}^{m \times m}$ , iteration step T, initial matrix  $M \in \mathbb{R}^{m \times r}$   $U_0 = M$ for  $t = 1, \dots, T$  do  $H_t = AU_{t-1}$   $U_t = QR$  decomposition $(H_t)$ end for  $V = U_T^T A U_T$  U = EVD(V)Return U

# C.1 Shampoo's update formula

The key update formula of Shampoo is

$$\boldsymbol{W}_t = \boldsymbol{W}_{t-1} + \lambda \boldsymbol{L}_{m,t}^{-\frac{1}{4}} \boldsymbol{G}_t \boldsymbol{R}_{n,t}^{-\frac{1}{4}}$$

*Proof.* From Theorem 3.1, we simply apply the properties of Kronecker product to square-root version of natural gradient descent:

$$\operatorname{Mat}\left(\tilde{\boldsymbol{F}}^{-\frac{1}{2}}\boldsymbol{\vec{g}}\right)$$
$$=\operatorname{Mat}\left(\left(\boldsymbol{R}_{n}^{\frac{1}{2}}\otimes\boldsymbol{L}_{m}^{\frac{1}{2}}\right)^{-\frac{1}{2}}\boldsymbol{\vec{g}}\right)$$
$$=\operatorname{Mat}\left(\operatorname{Vec}\left(\boldsymbol{L}_{m}^{-\frac{1}{4}}\boldsymbol{G}\boldsymbol{R}_{n}^{-\frac{1}{4}}\right)\right)$$
$$=\boldsymbol{L}_{m}^{-\frac{1}{4}}\boldsymbol{G}\boldsymbol{R}_{n}^{-\frac{1}{4}}$$

# C.2 Generalization to whitening and normalization

The square-root NGD update with  $\tilde{F}$  in Eq. (7) in Proposition 2 is

$$\operatorname{Mat}\left(\tilde{\boldsymbol{F}}^{-\frac{1}{2}}\boldsymbol{\vec{g}}\right) = \sqrt{n}\mathbb{E}[\boldsymbol{G}\boldsymbol{G}^{T}]^{-\frac{1}{2}}\boldsymbol{G}$$
(35)

*Proof.* From the solution in Eq. (7), we can simply apply the properties of Kronecker product as in the derivation of Shampoo's update:

$$\begin{aligned} &\operatorname{Mat}\left(\tilde{\boldsymbol{F}}^{-\frac{1}{2}}\boldsymbol{\vec{g}}\right) \\ &= \operatorname{Mat}\left((\boldsymbol{I}_n\otimes\boldsymbol{M})^{-\frac{1}{2}}\boldsymbol{\vec{g}}\right) \\ &= \operatorname{Mat}\left(\operatorname{Vec}\left(\sqrt{n}\boldsymbol{M}^{-\frac{1}{2}}\boldsymbol{G}\right)\right) \\ &= \sqrt{n}\mathbb{E}[\boldsymbol{G}\boldsymbol{G}^T]^{-\frac{1}{2}}\boldsymbol{G} \end{aligned}$$

Similarly, the square-root NGD update with  $ilde{F} = oldsymbol{S} \otimes oldsymbol{I}_m$  is

$$\operatorname{Mat}\left(\tilde{\boldsymbol{F}}^{-\frac{1}{2}}\boldsymbol{\vec{g}}\right) = \sqrt{m}\boldsymbol{G}\boldsymbol{S}^{-\frac{1}{2}}$$
(36)

*Proof.* This is trivial by applying the property of Kronecker product:

$$Mat((\boldsymbol{S} \otimes \boldsymbol{I}_m)^{-\frac{1}{2}} \boldsymbol{\vec{g}})$$
  
= Mat(Vec(\boldsymbol{G}\boldsymbol{S}^{-\frac{1}{2}}))  
= \boldsymbol{G}\boldsymbol{S}^{-\frac{1}{2}}

# C.3 Update formula for Eigen-Adam

*Proof.* From the Theorem 3.2, we can apply the properties of block diagonal and Kronecker product with a full-rank U:

$$\begin{split} &\operatorname{Mat}(\tilde{F}^{-\frac{1}{2}}\vec{g}) \\ &= \operatorname{Mat}\left(\operatorname{Diag}_{B}\left(\boldsymbol{M}_{1}^{-\frac{1}{2}}, \dots, \boldsymbol{M}_{n}^{-\frac{1}{2}}\right)\vec{g}\right) \\ &= \operatorname{Mat}\left(\operatorname{Diag}_{B}\left(\boldsymbol{U}\boldsymbol{D}_{1}^{-\frac{1}{2}}\boldsymbol{U}^{T}, \dots, \boldsymbol{U}\boldsymbol{D}_{n}^{-\frac{1}{2}\boldsymbol{U}^{T}}\right)\vec{g}\right) \\ &= \operatorname{Mat}\left((\boldsymbol{I}_{n}\otimes\boldsymbol{U})\operatorname{Diag}_{B}(\sqrt{\boldsymbol{D}_{1}}, \dots, \sqrt{\boldsymbol{D}_{n}})(\boldsymbol{I}\otimes\boldsymbol{U}^{T})\vec{g}\right) \\ &= \operatorname{Mat}\left((\boldsymbol{I}_{n}\otimes\boldsymbol{U})\operatorname{Diag}_{B}(\sqrt{\boldsymbol{D}_{1}}, \dots, \sqrt{\boldsymbol{D}_{n}})\operatorname{Vec}\left(\boldsymbol{U}^{T}\boldsymbol{G}\right)\right) \\ &= \operatorname{Mat}\left((\boldsymbol{I}_{n}\otimes\boldsymbol{U})\operatorname{Vec}\left(\frac{\boldsymbol{U}^{T}\boldsymbol{G}}{\sqrt{\mathbb{E}[(\boldsymbol{U}^{T}\boldsymbol{G})^{\odot 2}]}}\right)\right) \\ &= \operatorname{Mat}\left(\operatorname{Vec}\left(\boldsymbol{U}\frac{\boldsymbol{U}^{T}\boldsymbol{G}}{\sqrt{\mathbb{E}[(\boldsymbol{U}^{T}\boldsymbol{G})^{\odot 2}]}}\right)\right) \\ &= \boldsymbol{U}\frac{\boldsymbol{U}^{T}\boldsymbol{G}}{\sqrt{\mathbb{E}[(\boldsymbol{U}^{T}\boldsymbol{G})^{\odot 2}]}} \end{split}$$

# C.4 Update formula for SOAP

Based on the Theorem 3.3, we can derive the update formula of the corresponding square-root NGD following the same procedure as Eigen-Adam:

$$\operatorname{Mat}\left(\tilde{\boldsymbol{F}}^{-\frac{1}{2}}\boldsymbol{\vec{g}}\right) = \boldsymbol{U}_{L} \frac{\boldsymbol{U}_{L}^{T}\boldsymbol{G}\boldsymbol{U}_{R}}{\sqrt{\mathbb{E}[(\boldsymbol{U}_{L}^{T}\boldsymbol{G}\boldsymbol{U}_{R})^{\odot 2}]}}\boldsymbol{U}_{R}^{T}.$$

Proof.

$$\begin{split} &\operatorname{Mat}\left(\tilde{F}^{-\frac{1}{2}}\vec{g}\right) \\ &= \operatorname{Mat}\left(\left(\boldsymbol{U}_{R}\otimes\boldsymbol{U}_{L}\right)\operatorname{Diag}_{M}(\mathbb{E}[\left(\boldsymbol{U}_{L}^{T}\boldsymbol{G}\boldsymbol{U}_{R}\right)^{\odot2}]\right)^{-\frac{1}{2}}\left(\boldsymbol{U}_{R}\otimes\boldsymbol{U}_{L}\right)^{T}\vec{g}\right) \\ &= \operatorname{Mat}\left(\left(\boldsymbol{U}_{R}\otimes\boldsymbol{U}_{L}\right)\operatorname{Diag}_{M}(\mathbb{E}[\left(\boldsymbol{U}_{L}^{T}\boldsymbol{G}\boldsymbol{U}_{R}\right)^{\odot2}]\right)^{-\frac{1}{2}}\operatorname{Vec}\left(\boldsymbol{U}_{L}^{T}\boldsymbol{G}\boldsymbol{U}_{R}\right)\right) \\ &= \operatorname{Mat}\left(\left(\boldsymbol{U}_{R}\otimes\boldsymbol{U}_{L}\right)\operatorname{Vec}\left(\frac{\boldsymbol{U}_{L}^{T}\boldsymbol{G}\boldsymbol{U}_{R}}{\sqrt{\mathbb{E}}[\left(\boldsymbol{U}_{L}^{T}\boldsymbol{G}\boldsymbol{U}_{R}\right)^{\odot2}]}\right)\right) \\ &= \operatorname{Mat}\left(\operatorname{Vec}\left(\boldsymbol{U}_{L}\frac{\boldsymbol{U}_{L}^{T}\boldsymbol{G}\boldsymbol{U}_{R}}{\sqrt{\mathbb{E}}[\left(\boldsymbol{U}_{L}^{T}\boldsymbol{G}\boldsymbol{U}_{R}\right)^{\odot2}]}\boldsymbol{U}_{R}^{T}\right)\right) \\ &= \boldsymbol{U}_{L}\frac{\boldsymbol{U}_{L}^{T}\boldsymbol{G}\boldsymbol{U}_{R}}{\sqrt{\mathbb{E}}[\left(\boldsymbol{U}_{L}^{T}\boldsymbol{G}\boldsymbol{U}_{R}\right)^{\odot2}]}}\boldsymbol{U}_{R}^{T} \end{split}$$

Therefore, one can design the optimizer based on this update formula and exactly recovers the SOAP's procedure (Eq. (29) in App. B.5).

# **D** Theory and proof

To prove the results, we need to first introduce some useful lemmas and inequalities.

**Lemma 1.** Assume  $\tilde{F}$  is a block diagonal matrix with n squared block matrix  $M_i \in \mathbb{R}^{m \times m}$ , then

$$\min_{\tilde{F}} \|\tilde{F} - F\|_{F}^{2} = \min_{\{M_{i}\}_{i=1}^{n}} \sum_{i=1}^{n} \|M_{i}\|_{F}^{2} - 2\operatorname{Tr}(M_{i}^{T}\mathbb{E}[g_{i}g_{i}^{T}]) + C$$
(37)

where  $g_i$  is the *i*<sup>th</sup> column of gradient G, C is a constant that is idenpendent of  $\tilde{F}$ , and F is the FIM.

*Proof.* This is straightforward by expanding the Frobenius norm (F-norm).

$$\|\tilde{\boldsymbol{F}} - \boldsymbol{F}\|_{F}^{2}$$

$$= \operatorname{Tr}\left((\tilde{\boldsymbol{F}} - \boldsymbol{F})^{T}(\tilde{\boldsymbol{F}} - \boldsymbol{F})\right)$$

$$= \|\tilde{\boldsymbol{F}}\|_{F}^{2} - 2\operatorname{Tr}\left(\tilde{\boldsymbol{F}}^{T}\boldsymbol{F}\right) + C$$

$$= \sum_{l=1}^{mn} \tilde{\boldsymbol{F}}_{l,:}^{T}\tilde{\boldsymbol{F}}_{:,l} - \tilde{\boldsymbol{F}}_{l,:}^{T}\boldsymbol{F}_{:,l} + C$$

$$= \sum_{i=1}^{n} \|\boldsymbol{M}_{i}\|_{F}^{2} - 2\operatorname{Tr}\left(\boldsymbol{M}_{i}^{T}\mathbb{E}[\boldsymbol{g}_{i}\boldsymbol{g}_{i}^{T}]\right) + C$$

where  $\tilde{F}_{l,:} \in \mathbb{R}^{mn}$  indicates the  $l^{\text{th}}$  row vector of  $\tilde{F}$  and  $\tilde{F}_{:,l}$  is the  $l^{\text{th}}$  column vector. The last equation is obtained by the fact that  $\tilde{F}$  is a block diagonal matrix. So only the values of F at the position of non-zero values  $\tilde{F}$  contributes to the trace, which is exactly the outer product:  $\mathbb{E}[g_i g_i^T]$ .

**Lemma 2** (Powers-Stormer inequality). For positive semi-definite operator A, B, we have the following inequality

$$\operatorname{Tr}((\boldsymbol{A} - \boldsymbol{B})^T (\boldsymbol{A} - \boldsymbol{B})) \le \|\boldsymbol{A}^2 - \boldsymbol{B}^2\|_1$$
(38)

where  $\|\cdot\|_1$  is the trace norm.

#### **D.1 Proof of Proposition 1**

Proof. From Lemma 1, we have

$$\begin{aligned} \|\boldsymbol{F} - \boldsymbol{F}\|_{F}^{2} \\ = \sum_{i=1}^{n} \|\boldsymbol{M}_{i}\|_{F}^{2} - 2\operatorname{Tr}\left(\boldsymbol{M}_{i}^{T}\mathbb{E}[\boldsymbol{g}_{i}\boldsymbol{g}_{i}^{T}]\right) \\ = \sum_{i=1}^{n} \sum_{j=1}^{m} M_{i,jj}^{2} - 2M_{i,jj}\mathbb{E}[g_{i,j}^{2}] \end{aligned}$$

By taking the derivative w.r.t  $M_{i,jj}$ , we have

$$M_{i,jj} = \mathbb{E}[g_{i,j}^2]$$

Thus, we have  $\tilde{F} = \text{Diag}(\mathbb{E}[\vec{g}^2]).$ 

# D.2 Proof of Theorem 3.1

To prove this theorem, we need to leverage the Proposition 2 for generalized whitening (Eq. (7)) in Sec. 3.3. This is proved in App. D.3. But in the following, we will provide an alternative proof for completeness.

Proof. From Lemma 1, we have

$$\begin{split} \|\tilde{\boldsymbol{F}} - \boldsymbol{F}\|_{F}^{2} \\ &= \sum_{i=1}^{n} \|\boldsymbol{M}\|_{F}^{2} - 2\operatorname{Tr}(\boldsymbol{M}^{T}\mathbb{E}[\boldsymbol{g}_{i}\boldsymbol{g}_{i}^{T}]) + C \\ &= n\|\boldsymbol{M}\|_{F}^{2} - 2\operatorname{Tr}(\boldsymbol{M}^{T}\mathbb{E}[\sum_{i=1}^{n}\boldsymbol{g}_{i}\boldsymbol{g}_{i}^{T}]) + C \\ &= n\|\boldsymbol{M}\|_{F}^{2} - 2\operatorname{Tr}(\boldsymbol{M}^{T}\mathbb{E}[\boldsymbol{G}\boldsymbol{G}^{T}]) + C \end{split}$$

To minimize this, we take the derivative w.r.t. M, we have

$$2nM - 2\mathbb{E}[GG^T] = 0 \Rightarrow M = \frac{1}{n}\mathbb{E}[GG^T]$$

Next, we prove another proposition that is "symmetric" to the whitening results in Proposition 2. **Proposition 5.** Assume  $\mathcal{H} = \{\mathbf{R}_n \otimes \mathbf{I}_m\}$ , where  $\mathbf{R}_n \in \mathbb{R}^{n \times n}$  is SPD matrix, then Eq. (2) can be analytically solved with the optimal solution as

$$\boldsymbol{R}_{n}^{*} = \frac{1}{m} \mathbb{E}[\boldsymbol{G}^{T} \boldsymbol{G}]$$
(39)

*Proof.* Since  $R_n \otimes I_m$  does not have a nice block diagonal structure like the previous proposition, we need to analyze it a bit more. First, we have

$$\|\boldsymbol{R}_{n} \otimes \boldsymbol{I}_{m} - \boldsymbol{F}\|_{F}^{2}$$
  
= $\|\boldsymbol{R}_{n} \otimes \boldsymbol{I}_{m}\|_{F}^{2} - 2 \operatorname{Tr} \left( \underbrace{(\boldsymbol{R}_{n} \otimes \boldsymbol{I}_{m})^{T} \mathbb{E}[\boldsymbol{\vec{g}}\boldsymbol{\vec{g}}^{T}]}_{\boldsymbol{Z}} \right) + C$ 

Since we only care about the diagonal of Z, therefore, we only inspect the block diagonal of Z with each block  $Z_i$  of size  $\mathbb{R}^{m \times m}$ , and i = 1, ..., n. By basic algebra, we have

$$\boldsymbol{Z}_i = \sum_{k=1}^n R_{ik} \boldsymbol{g}_k \boldsymbol{g}_i^T$$

where  $g_k$  is the  $k^{\text{th}}$  column of G. Therefore, we can simplify the trace of Z as

$$\operatorname{Tr}(\boldsymbol{Z}) = \sum_{i=1}^{n} \operatorname{Tr}(\boldsymbol{Z}_{i})$$
$$= \operatorname{Tr}(\sum_{i=1}^{n} \sum_{k=1}^{n} R_{ij} \boldsymbol{g}_{k} \boldsymbol{g}_{i}^{T})$$
$$= \sum_{i=1}^{n} \sum_{k=1}^{n} \sum_{j=1}^{m} R_{ik} [\boldsymbol{G}]_{ji} [\boldsymbol{G}^{T}]_{kj}$$

where  $[G]_{ji}$  is the element of G at  $j^{\text{th}}$  row and  $i^{\text{th}}$  column.

Now, let's perform the same analysis of the following quantity

$$\operatorname{Tr}\left((\boldsymbol{I}_m\otimes\boldsymbol{R}_n)\mathbb{E}[[\overline{\boldsymbol{G}^T}][\overline{\boldsymbol{G}^T}]^T]
ight)$$

where  $\overrightarrow{[G^T]}$  is the vectorized transposed gradient  $G^T$ . Namely, it now stacks the rows of G instead of columns of G like  $\vec{g}$ . This object is simple to treat due to its block diagonal structure, by algebric manipulation, we have

$$\operatorname{Tr}\left((\boldsymbol{I}_m \otimes \boldsymbol{R}_n) \mathbb{E}[[\overrightarrow{\boldsymbol{G}^T}][\overrightarrow{\boldsymbol{G}^T}]^T]\right) = \sum_{\substack{k=1 \ \text{over blocks}}}^m \operatorname{Tr}(R_{ij} \underbrace{[\overrightarrow{\boldsymbol{G}^T}]_k}_{\text{kth column of } \overrightarrow{\boldsymbol{G}^T}} [\overrightarrow{\boldsymbol{G}^T}]_k^T)$$
$$= \sum_{k=1}^m \sum_{i=1}^n \sum_{j=1}^n R_{ij} [\overrightarrow{\boldsymbol{G}^T}]_{jk} [\overrightarrow{\boldsymbol{G}}]_{ki}$$

Now, let's change the variable i = i, j = k and k = j, the above becomes

$$\operatorname{Tr}\left((\boldsymbol{I}_{m} \otimes \boldsymbol{R}_{n})\mathbb{E}[[\boldsymbol{G}^{T}][\boldsymbol{G}^{T}]^{T}]\right)$$
$$=\sum_{j=1}^{m}\sum_{i=1}^{n}\sum_{k=1}^{n}R_{ik}[\boldsymbol{G}^{T}]_{kj}[\boldsymbol{G}]_{ji}$$
$$=\operatorname{Tr}(\boldsymbol{Z})$$
(40)

We should also note that

$$\|\boldsymbol{R}_{n} \otimes \boldsymbol{I}_{m}\|_{F}^{2}$$
  
= Tr (( $\boldsymbol{R}_{n} \otimes \boldsymbol{I}_{m}$ )<sup>T</sup> ( $\boldsymbol{R}_{n} \otimes \boldsymbol{I}_{m}$ ))  
= Tr (( $\boldsymbol{R}_{n}^{T}\boldsymbol{R}_{n}$ )  $\otimes \boldsymbol{I}_{m}$ )  
= Tr ( $\boldsymbol{R}_{n}^{T}\boldsymbol{R}_{n}$ ) Tr( $\boldsymbol{I}_{m}$ )  
= Tr (( $\boldsymbol{I}_{m} \otimes \boldsymbol{R}_{n}$ )<sup>T</sup> ( $\boldsymbol{I}_{m} \otimes \boldsymbol{R}_{n}$ ))  
=  $\|(\boldsymbol{I}_{m} \otimes \boldsymbol{R}_{n})\|_{F}^{2}$ 

Therefore, by using the above equation and Eq. (40), the original minimization problem is translated to

$$\underset{\boldsymbol{R}_{n}}{\operatorname{arg\,min}} \|\boldsymbol{R}_{n} \otimes \boldsymbol{I}_{m} - \boldsymbol{F}\|_{F}^{2} = \underset{\boldsymbol{R}_{n}}{\operatorname{arg\,min}} \|\boldsymbol{I}_{m} \otimes \boldsymbol{R}_{n} - \mathbb{E}[[\overline{\boldsymbol{G}^{T}}][\overline{\boldsymbol{G}^{T}}]^{T}]\|_{F}^{2}$$

Thus, we can leverage Proposition 2 to obtain the optimal solution

$$oldsymbol{R}_n^* = rac{1}{m} \mathbb{E}[oldsymbol{G}^T oldsymbol{G}]$$

With the above two propositions, we can start to prove Theorem 3.1.

*Proof.* First, we note that

$$\begin{split} & \|\boldsymbol{R}_{n}^{\frac{1}{2}} \otimes \boldsymbol{L}_{m}^{\frac{1}{2}} - \boldsymbol{F}\|_{F}^{2} \\ & = \|\underbrace{(\boldsymbol{R}_{n} \otimes \boldsymbol{I}_{m})^{\frac{1}{2}}}_{\boldsymbol{A}} \underbrace{(\boldsymbol{I}_{n} \otimes \boldsymbol{L}_{m})^{\frac{1}{2}}}_{\boldsymbol{B}} - \underbrace{\mathbb{E}[\vec{\boldsymbol{g}}\vec{\boldsymbol{g}}^{T}]^{\frac{1}{2}}}_{\boldsymbol{C}} \mathbb{E}[\vec{\boldsymbol{g}}\vec{\boldsymbol{g}}^{T}]^{\frac{1}{2}}\|_{F}^{2} \\ & = \|\boldsymbol{A}\boldsymbol{B} - \boldsymbol{C}\boldsymbol{C}\|_{F}^{2} \end{split}$$

Next, we will upper bound this quantity. First, we have

AB - CC = A(B - C) + (A - C)C

By triangular inequality, we have

$$egin{aligned} \|m{A}m{B}-m{C}m{C}\|_F \ &\leq \|m{A}(m{B}-m{C})\|_F + \|(m{A}-m{C})m{C}\|_F \ &\leq \|m{A}\|_F \|m{B}-m{C}\|_F + \|m{A}-m{C}\|_F \|m{C}\|_F \ &\leq (\|m{A}-m{C}\|_F + \|m{C}\|_F)\|m{B}-m{C}\|_F + \|m{A}-m{C}\|_F \|m{F}\|_F \ &\equiv \|m{A}-m{C}\|_F \|m{B}-m{C}\|_F + \|m{C}\|_F \|m{B}-m{C}\|_F + \|m{A}-m{C}\|_F \|m{F}-m{F}\|_F \ &\leq (\|m{A}-m{C}\|_F + \|m{C}\|_F)\|m{B}-m{C}\|_F + \|m{A}-m{C}\|_F \|m{F}-m{F}\|_F \ &\leq (\|m{A}-m{C}\|_F + \|m{C}\|_F \|m{F}-m{C}\|_F + \|m{A}-m{C}\|_F \|m{F}-m{F}-m{F}\|_F \ &\leq (\|m{A}-m{C}\|_F + \|m{A}-m{C}\|_F \|m{F}-m{F}-m{F}\|_F \|m{F}-m{F}-m{F}\|_F \ &\leq (\|m{A}-m{C}\|_F \|m{F}-m{F}-m{F}\|_F \|m{F}-m{F}-m{F}\|_F \|m{F}-m{F}-m{F}\|_F \ &\leq (\|m{F}-m{F}-m{F}\|_F \|m{F}-m{F}-m{F}-m{F}-m{F}\|_F \|m{F}-m{F}-m{F}-m{F}-m{F}-m{F}\|_F \|m{F}-m{F}$$

Now, the squared norm can be upper bounded by

The first inequality is obtained by the fact that for any three matrix P, Q and H, we have

$$\begin{split} \|\boldsymbol{P} + \boldsymbol{Q} + \boldsymbol{H}\|_{F}^{2} &\leq (\|\boldsymbol{P}\|_{F} + \|\boldsymbol{Q}\|_{F} + \|\boldsymbol{H}\|_{F})^{2} \\ &= \|\boldsymbol{P}\|_{F}^{2} + \|\boldsymbol{Q}\|_{F}^{2} + \|\boldsymbol{H}\|_{F}^{2} + 2\|\boldsymbol{P}\|_{F}\|\boldsymbol{Q}\|_{F} + 2\|\boldsymbol{P}\|_{F}\|\boldsymbol{H}\|_{F} + 2\|\boldsymbol{Q}\|_{F}\|\boldsymbol{H}\|_{F} \\ &\leq 3\left(\|\boldsymbol{P}\|_{F}^{2} + \|\boldsymbol{Q}\|_{F}^{2} + \|\boldsymbol{H}\|_{F}^{2}\right) \end{split}$$

The second inequality is obtained by directly applying Powers-Stormer's inequality and Holder's inequality. For completeness, we will show how to upper-bound  $||A - C||_F^2$ , the rest can be bounded in the same way. From Lemma 2 and both A, C are SPD matrix, we have

$$\|m{A} - m{C}\|_F^2 \le \|m{A}^2 - m{C}^2\|_1$$

Then, we can select p = q = 2 for Holder's inequaity and obtain

$$\|A^2 - C^2\|_1 \le \sqrt{mn} \|A^2 - C^2\|_F$$

where  $\sqrt{mn}$  comes from the  $\|I_{mn}\|_F$  in Holder's inequality. By substitute it back, we obtain the upper bound.

We can see that minimizing the upper bound Eq. (41) is equivalent to minimize each  $||A^2 - C^2||_F$ ,  $||B^2 - C^2||_F$  individually, and

$$egin{aligned} \|oldsymbol{A}^2-oldsymbol{C}^2\|_F &= \|oldsymbol{R}_n\otimesoldsymbol{I}_m-oldsymbol{F}\|_F \ \|oldsymbol{B}^2-oldsymbol{C}^2\|_F &= \|oldsymbol{I}_n\otimesoldsymbol{L}_m-oldsymbol{F}\|_F \end{aligned}$$

Thus, from Proposition 2 and Proposition 5, we prove the theorem.

#### D.3 Proof of Proposition 2 and Proposition 3

Instead of proving the Proposition 2, we propose a generalization to those gradient operations, where Proposition 2 is a special case.

**Structure assumption** We consider  $\mathcal{H} = \{S \otimes M\}$  with identical SPD  $M \in \mathbb{R}^{m \times m}$  and positive diagonal  $S \in \mathbb{R}^{n \times n}$ . The following theorem proves that the optimal solution can be solved by a fixed-point iteration.

**Theorem D.1.** Assuming  $\mathcal{H} = \{ S \otimes M \}$  with positive diagonal  $S \in \mathbb{R}^{n \times n}$  and SPD  $M \in \mathbb{R}^{m \times m}$ , and  $\mathbb{E}_{GG'}[(G^TG')^{\odot 2}]$  contains positive values, solving Eq. (2) admits a fixed point procedure:

$$\operatorname{Diag}(\boldsymbol{S}) = \frac{\operatorname{Diag}(\mathbb{E}[\boldsymbol{G}^T \boldsymbol{M} \boldsymbol{G}])}{\|\boldsymbol{M}\|_F^2}, \quad \boldsymbol{M} = \frac{\mathbb{E}[\boldsymbol{G} \boldsymbol{S} \boldsymbol{G}^T]}{\|\boldsymbol{S}\|_F^2}.$$
(42)

The solution  $\text{Diag}(S^*)$  converges to the principal eigenvector of  $\mathbb{E}[(G^TG')^{\odot 2}]$  up to a scaling with unique  $S^* \otimes M^*$ .

To prove Theorem D.1, we first introduce some classic results.

**Theorem D.2** (Perron-Frobenius theorem). For a matrix  $A \in \mathbb{R}^{n \times n}$  with positive entries, the principal eigenvalue r is positive, called Perron-Frobenius eigenvalue. The corresponding eigenvector v of A is called Perron vector and only contains positive components: Av = rv with  $v_i > 0$ . In addition, there are no other positive eigenvectors of A.

**Definition D.3** (Hilbert projective metric). For any given vectors v, w in  $C/\{0\}$  where C is a closed convex pointed non-negative cone C, i.e.  $C \cap (-C) = \{0\}$ , the Hilbert projective metric is defined as

$$d_H(\boldsymbol{v}, \boldsymbol{w}) = \log\left(\max_i \frac{v_i}{w_i}\right) - \log\left(\min_i \frac{v_i}{w_i}\right)$$

This is a pseudo metric since it has a scaling invariance property:  $d_H(\boldsymbol{v}, \alpha \boldsymbol{m}) = d_H(\boldsymbol{v}, \boldsymbol{m})$  for  $\alpha > 0$ . This means  $d_H(\boldsymbol{v}, \boldsymbol{m}) = 0$  does not mean  $\boldsymbol{v} = \boldsymbol{m}$  but  $\boldsymbol{v} = \alpha \boldsymbol{m}$  with some positive scaling  $\alpha$ . However, this is a metric on the space of rays inside the cone.

**Theorem D.4** (Birkhoff-Hopf theorem). Let  $P \in \mathbb{R}^{n \times n}$  be a positive matrix and let

$$\kappa(\boldsymbol{P}) = \inf \left\{ lpha \geq 0 : d_H(\boldsymbol{P} \boldsymbol{x}, \boldsymbol{P} \boldsymbol{y}) \leq lpha d_H(\boldsymbol{x}, \boldsymbol{y}), orall \boldsymbol{x}, \boldsymbol{y} \in C_+, \boldsymbol{x} \sim \boldsymbol{y} 
ight\}$$

where  $C_+$  is the cone that each element is non-negative and  $\sim$  is the induced equivalence relation. Namely, if  $x \sim y$ , there exists  $\alpha, \beta > 0$  such that  $\alpha x < y < \beta x$ , and x < y means  $y - x \in C_+$ . Then, it holds

$$\kappa(\mathbf{P}) = \tanh \frac{1}{4} \Delta(\mathbf{P}) \quad \text{with } \Delta(\mathbf{P}) = \max_{i,j,k,l} \frac{P_{ij} P_{kl}}{P_{il} P_{kj}}$$

This theorem suggests that when P is a positive matrix, the corresponding linear mapping is contractive since  $tanh(\cdot) \leq 1$  under Hilbert projective metric.

Now, let's prove the Theorem D.1.

*Proof.* First, we can simplify the Eq. (2) using Lemma 1:

$$\|\boldsymbol{S} \otimes \boldsymbol{M} - \boldsymbol{F}\|_{F}^{2}$$
  
=  $\sum_{i=1}^{n} S_{i}^{2} \|\boldsymbol{F}\|_{F}^{2} - 2 \operatorname{Tr}(S_{i} \boldsymbol{M} \mathbb{E}[\boldsymbol{g}_{i} \boldsymbol{g}_{i}^{T}]) + C$ 

...0

Then, we simply take its derivative w.r.t.  $s_i$ , and obtain

$$2S_i \|\boldsymbol{M}\|_F^2 = 2 \operatorname{Tr}(\boldsymbol{M} \mathbb{E}[\boldsymbol{g}_i \boldsymbol{g}_i^T])$$
$$\Longrightarrow S_i = \frac{\operatorname{Tr}(\boldsymbol{M} \mathbb{E}[\boldsymbol{g}_i \boldsymbol{g}_i^T])}{\|\boldsymbol{M}\|_F^2}$$
$$\Longrightarrow \operatorname{Diag}(\boldsymbol{S}) = \frac{\operatorname{Diag}\left(\mathbb{E}[\boldsymbol{G}^T \boldsymbol{M} \boldsymbol{G}]\right)}{\|\boldsymbol{M}\|_F^2}$$

Similarly, we have

$$egin{aligned} M =& rac{\sum_{i=1}^n S_i \mathbb{E}[m{g}_im{g}_i^T]}{\|m{S}\|_F^2} \ =& rac{\mathbb{E}[m{G}m{S}m{G}^T]}{\|m{S}\|_F^2} \end{aligned}$$

These define an iterative procedure. Next, we will show it converges. Let's substitute M into S, and obtain

$$S = \text{Diag}\left(\mathbb{E}_{G}\left[\boldsymbol{G}^{T}\mathbb{E}_{G'}[\boldsymbol{G}'\boldsymbol{S}\boldsymbol{G}'^{T}]\boldsymbol{G}\right]\right)\alpha(\boldsymbol{S})$$
$$= \text{Diag}\left(\mathbb{E}_{GG'}\left[\underbrace{\boldsymbol{G}\boldsymbol{G}'^{T}}_{\boldsymbol{H}}\boldsymbol{S}\boldsymbol{G}'^{T}\boldsymbol{G}\right]\right)$$

where  $\alpha(S)$  is the scaling term. In the following, we use  $\mathbb{E}$  as  $\mathbb{E}_{GG'}$ . Since we can show

$$S_i = \mathbb{E}\left[\sum_{j}^{n} S_j\right],$$

we can write *S* in its vector format:

$$s = \underbrace{\mathbb{E}\left[H^{\odot 2}
ight]}_{P} s.$$

From the assumption, we know P contains only positive values, let's define a quotient space for positive vectors s and q under the equivalence relation  $s \sim s'$  if  $s = \alpha s'$  for some positive scaling  $\alpha$ . Namely, we define a space of rays inside the positive cone. Therefore, the Hilbert projective metric becomes a real metric inside the quotient space.

From the Theorem D.4, we know the linear mapping associated with P is contractive. Therefore, we can follow the proof of Banach fixed point theorem on the previously defined quotient space with Hilbert projective metric to show the convergence of this fixed point iteration on s.

Now, we show the solution  $s^*$  is always positive. Since it is converging, therefor, the solution satisfies

$$s^* = \alpha(s^*) P s^*$$

This is equivalent to finding the eigenvectors of P. By leveraging Perron-Frobenius theorem (Theorem D.2), we know  $s^*$  is the principal eigenvector of P, and only contain positive values. It is also easy to verify that this fixed point converges upto a positive scaling factor (this is expected since the contractive mapping holds true for the quotient space with Hilbert metric, that is invariant to scaling.)

Although  $s^*$  is not unique, but  $S \otimes M$  is, since for arbitrary positive scaling  $\beta$ 

$$egin{aligned} &oldsymbol{s}^{'*}=etaoldsymbol{s}^*\Longrightarrowoldsymbol{M}^{'*}=rac{1}{eta}rac{\mathbb{E}[oldsymbol{G}oldsymbol{S}^*oldsymbol{G}^T]}{\|oldsymbol{s}\|_2^2}\ &\Longrightarrowoldsymbol{S}^{'*}\otimesoldsymbol{M}^{'*}=oldsymbol{S}^*\otimesoldsymbol{M}^* \end{aligned}$$

Therefore, Proposition 2 is a direct consequence by substituting  $\tilde{F} = I_n \otimes M$  and  $\tilde{F} = S \otimes I_m$  into Eq. (21).

Next, we prove Proposition 3.

*Proof.* From the Theorem D.1, the iterative procedure for Q can be simply obtained by taking the diagonals of M:

$$oldsymbol{Q} = rac{ ext{Diag}\left(\mathbb{E}\left[oldsymbol{G}oldsymbol{S}oldsymbol{G}^T
ight]
ight)}{\|oldsymbol{S}\|_F^2}.$$

Following the same proof strategy of Theorem D.1, we substitute Q into the update of S and re-write it into the vector format. First, let's rewrite the update of S

$$S_i \propto \mathbb{E}[\sum_{j=1} G_{ji}^2 Q_j]$$
  
 $\Rightarrow s = rac{P^T q}{\|q\|_2^2}$ 

=

where  $\boldsymbol{P} = \mathbb{E}[\boldsymbol{G}^{\odot 2}]$ . Similarly,  $\boldsymbol{q} = \frac{\boldsymbol{P}\boldsymbol{s}}{\|\boldsymbol{s}\|_2^2}$ . Thus,

$$\boldsymbol{s} = \alpha(\boldsymbol{s}) \boldsymbol{P}^T \boldsymbol{P} \boldsymbol{s}$$

From the assumption P contains only positive values, we can follow the exact same argument made in Theorem D.1 to show the convergence of this fixed point update and the positivity of the final solution  $s^*$ . Precisely,  $s^*$  and  $q^*$  are the right and left principal singular vectors of P, respectively, and  $S^* \otimes Q^*$  are unique.

### D.4 Proofs of Eigen-Adam

#### D.4.1 Proof of Theorem 3.2

*Proof.* For simplicity, we omit the subscript f in  $U_f$ . If we assume all  $D_i$  are equal and only contain positive values, then each block  $UD_iU^T$  are the same for all i, and it is SPD matrix. Then, to minimize the the loss Eq. (2), we can directly leverage the whitening results in Proposition 2, and

obtain  $M^* = \mathbb{E}[GG^T]$ . Due to the structure of  $UDU^T$ , the optimal  $U^*$  is exactly the eigen-matrix of  $M^*$ .

Next, we prove for any fixed U, we can find the corresponding optimal  $D_i$ . From the block diagonal structure and Lemma 1, we have

$$\|\tilde{F} - F\|_{F}^{2}$$

$$= \sum_{i=1}^{n} \|UD_{i}U^{T}\|_{F}^{2} - 2\operatorname{Tr}\left(U^{T}\mathbb{E}[g_{i}g_{i}^{T}]UD_{i}\right) + C$$

$$= \sum_{i=1}^{n} \|D_{i}\|_{F}^{2} - 2\operatorname{Tr}\left(U^{T}\underbrace{\mathbb{E}[g_{i}g_{i}^{T}]}_{H_{i}}UD_{i}\right) + C$$

$$= \sum_{i=1}^{n} \sum_{j=1}^{m} D_{i,jj}^{2} - 2\sum_{i=1}^{n} \sum_{j=1}^{m} D_{i,jj}u_{j}^{T}H_{i}u_{j} + C$$

Taking the derivative w.r.t.  $D_{i,jj}$ , we can find the optimal  $D_{i,jj}$  is

$$egin{aligned} D^*_{i,jj} =& oldsymbol{u}_j^Toldsymbol{H}_ioldsymbol{u}_j \ =& \mathbb{E}[(oldsymbol{u}_j^Toldsymbol{g}_i)^2] \end{aligned}$$

Now, by simple algebra manipulation, we have

$$\boldsymbol{D}_i^* = \operatorname{Diag}_{\operatorname{v}}(\mathbb{E}[(\boldsymbol{U}^T \boldsymbol{g}_i)^2])$$

where  $\operatorname{Diag}_M$  is to expand the vector to a diagonal matrix. Finally, for  $\tilde{D}$ , we have

$$\tilde{\boldsymbol{D}} = \text{Diag}_{M}(\mathbb{E}[(\boldsymbol{U}^{T}\boldsymbol{G})^{\odot 2}])$$
(43)

The optimality of  $\widetilde{D}$  can also be obtained by leveraging the Lemma 1 in [George et al., 2018], and set the eigenbasis as  $I_n \otimes U$ .

#### D.5 Proof of Proposition 4

*Proof.* Within the time block i + 1 with low-rank mapping U, the gradient at each step can be decomposed as

$$oldsymbol{G}_t = \underbrace{oldsymbol{U}oldsymbol{U}^Toldsymbol{G}_t}_{\widetilde{oldsymbol{G}}_t} + \underbrace{(oldsymbol{G}_t - oldsymbol{U}oldsymbol{U}^Toldsymbol{G}_t)}_{oldsymbol{R}_t}$$

Therefore, the true state  $oldsymbol{Q}^*_{(i+1)k}$  can be simplified as

$$\begin{split} \boldsymbol{Q}_{(i+1)k} &= \sum_{t=ik+1}^{(i+1)k} \boldsymbol{G}_t \boldsymbol{G}_t^T \\ &= \sum_{t=ik+1}^{(i+1)k} (\widetilde{\boldsymbol{G}}_t + \boldsymbol{R}_t) (\widetilde{\boldsymbol{G}}_t + \boldsymbol{R}_t)^T \\ &= \sum_{t=ik+1}^{(i+1)k} \widetilde{\boldsymbol{G}}_t \widetilde{\boldsymbol{G}}_t^T + \underbrace{\widetilde{\boldsymbol{G}}_t \boldsymbol{R}_t^T}_0 + \underbrace{\boldsymbol{R}_t \widetilde{\boldsymbol{G}}_t^T}_0 + \boldsymbol{R}_t \boldsymbol{R}_t^T \end{split}$$

The third equality is obtained because we assume  $G_t G_t^T$  shares the same eigen-basis as  $Q_{ik}^*$ . Namely,

$$egin{aligned} m{G}_t m{G}_t^T =& [m{U}, m{U}_c] \left[egin{aligned} m{A}_t & 0 \ 0 & m{\Sigma}_t \end{array}
ight] \left[egin{aligned} m{U}^T \ m{U}_c^T \end{array}
ight] \ =& m{U} m{A}_t m{U}^T + m{U}_c m{\Sigma}_t m{U}_c^T \end{aligned}$$

where  $A_t$  and  $\Sigma_t$  are diagonal matrix. Then, we have

$$\widetilde{\boldsymbol{G}}_{t}\boldsymbol{R}_{t}^{T}$$

$$=\boldsymbol{U}\boldsymbol{U}^{T}\boldsymbol{G}_{t}(\boldsymbol{U}_{c}\boldsymbol{U}_{c}^{T}\boldsymbol{G}_{t})^{T}$$

$$=\boldsymbol{U}\boldsymbol{U}^{T}(\boldsymbol{U}\boldsymbol{A}_{t}\boldsymbol{U}^{T}+\boldsymbol{U}_{c}\boldsymbol{\Sigma}_{t}\boldsymbol{U}_{c}^{T})\boldsymbol{U}_{c}\boldsymbol{U}_{c}^{T}$$

$$=\boldsymbol{U}\boldsymbol{A}_{t}\underbrace{\boldsymbol{U}^{T}\boldsymbol{U}_{c}}_{0}\boldsymbol{U}_{c}^{T}+\boldsymbol{U}\underbrace{\boldsymbol{U}^{T}\boldsymbol{U}_{c}}_{0}\boldsymbol{\Sigma}_{t}\boldsymbol{U}_{c}^{T}\boldsymbol{U}_{c}\boldsymbol{U}_{c}^{T}$$

$$=\boldsymbol{0}$$

In addition, we can also simplify

$$\begin{aligned} & \boldsymbol{R}_{t}\boldsymbol{R}_{t}^{T} \\ = & \boldsymbol{U}_{c}\boldsymbol{U}_{c}^{T}\boldsymbol{G}_{t}\boldsymbol{G}_{t}^{T}\boldsymbol{U}_{c}\boldsymbol{U}_{c}^{T} \\ = & \boldsymbol{U}_{c}\boldsymbol{U}_{c}^{T}(\boldsymbol{U}\boldsymbol{A}_{t}\boldsymbol{U}^{T} + \boldsymbol{U}_{c}\boldsymbol{\Sigma}_{t}\boldsymbol{U}_{c}^{T})\boldsymbol{U}_{c}\boldsymbol{U}_{c}^{T} \\ = & \boldsymbol{U}_{c}\boldsymbol{\Sigma}_{t}\boldsymbol{U}_{c}^{T} \end{aligned}$$

Therefore,

$$oldsymbol{Q}^*_{(i+1)k} = \sum_{t=ik+1}^{(i+1)k} \widetilde{oldsymbol{G}}_t \widetilde{oldsymbol{G}}_t^T + oldsymbol{U}_c oldsymbol{\Sigma}_t oldsymbol{U}_c^T$$

# D.6 Proof of Theorem 5.1

*Proof.* For simplicity, we ignore the subscript t for the following proof. First, we let  $O = S^{-2}$  Then, the loss function can be written as

$$\|\boldsymbol{O} \otimes \boldsymbol{U}_{c}\boldsymbol{U}_{c}^{T} - \tilde{\boldsymbol{F}}_{c}\|_{F}^{2}$$
  
=  $\sum_{i=1}^{n} \|O_{ii}\boldsymbol{U}_{c}\boldsymbol{U}_{c}^{T}\|_{F}^{2} - 2\operatorname{Tr}((O_{ii}\boldsymbol{U}_{c}\boldsymbol{U}_{c}^{T})^{T}(\boldsymbol{U}_{c}\boldsymbol{M}_{i}\boldsymbol{U}_{c}^{T}))$   
=  $\sum_{i=1}^{n} \|O_{ii}\boldsymbol{U}_{c}\boldsymbol{U}_{c}^{T}\|_{F}^{2} - 2\operatorname{Tr}(O_{ii}\boldsymbol{M}_{i})$   
=  $\sum_{i=1}^{n} \sum_{k=1}^{m-r} \sum_{j=1}^{m} O_{ii}^{2}U_{c,jk}^{2} - 2\operatorname{Tr}(O_{ii}\boldsymbol{M}_{i})$ 

where  $M_i = \text{Diag}(\mathbb{E}[(U_c^T g_i)^2]), g_i$  is the *i*<sup>th</sup> column of G, and  $U_{c,jk}$  is the element in *j*<sup>th</sup> row, *k*<sup>th</sup> column of  $U_c$ . Then, we take the derivative w.r.t.  $O_{ii}$ , and we have

$$2O_{ii}\sum_{k=1}^{m-r}\sum_{j=1}^{m}U_{c,jk}^{2} = 2\sum_{k=1}^{m-r}\mathbb{E}[(\boldsymbol{U}_{c}^{T}\boldsymbol{g}_{i})_{k}^{2}]$$
$$\Longrightarrow O_{ii} = \frac{\mathbb{E}[\sum_{k=1}^{m-r}(\boldsymbol{U}_{c}^{T}\boldsymbol{g}_{i})_{k}^{2}]}{m-r}$$

This form still requires the access to  $U_c$ . Next, let's simplify it. First, let  $\tilde{U} = [U, U_c]$  to be the complete basis, we can show

$$\sum_{k=1}^{m} (\tilde{\boldsymbol{U}}^{T} \boldsymbol{g}_{i})_{k}^{2}$$
  
= Tr $((\tilde{\boldsymbol{U}}^{T} \boldsymbol{g}_{i})^{T} (\tilde{\boldsymbol{U}}^{T} \boldsymbol{g}_{i}))$   
= Tr $(\boldsymbol{g}_{i}^{T} \underbrace{\tilde{\boldsymbol{U}} \underbrace{\tilde{\boldsymbol{U}}}_{I}^{T}}_{I} \boldsymbol{g}_{i})$   
= $\boldsymbol{g}_{i}^{T} \boldsymbol{g}_{i}$ 

Now, let's re-write the above in a different format:

$$\sum_{k=1}^{m} (\tilde{\boldsymbol{U}}^{T}\boldsymbol{g}_{i})_{k}^{2}$$

$$= \operatorname{Tr}(\boldsymbol{g}_{i}^{T}\tilde{\boldsymbol{U}}\tilde{\boldsymbol{U}}^{T}\boldsymbol{g}_{i})$$

$$= \operatorname{Tr}(\tilde{\boldsymbol{U}}^{T}\boldsymbol{g}_{i}\boldsymbol{g}_{i}^{T}\tilde{\boldsymbol{U}})$$

$$= \operatorname{Tr}\left(\begin{bmatrix}\boldsymbol{U}^{T}\\\boldsymbol{U}_{c}^{T}\end{bmatrix}\boldsymbol{g}_{i}\boldsymbol{g}_{i}^{T}[\boldsymbol{U},\boldsymbol{U}_{c}]\right)$$

$$= \operatorname{Tr}(\boldsymbol{U}\boldsymbol{U}^{T}(\boldsymbol{g}_{i}\boldsymbol{g}_{i}^{T}) + \boldsymbol{U}_{c}\boldsymbol{U}_{c}^{T}(\boldsymbol{g}_{i}\boldsymbol{g}_{i}^{T}))$$

$$= \operatorname{Tr}((\boldsymbol{U}^{T}\boldsymbol{g}_{i})^{T}(\boldsymbol{U}^{T}\boldsymbol{g}_{i})) + \operatorname{Tr}((\boldsymbol{U}_{c}^{T}\boldsymbol{g}_{i})^{T}(\boldsymbol{U}_{c}^{T}\boldsymbol{g}_{i}))$$

$$= \sum_{k=1}^{r}(\boldsymbol{U}^{T}\boldsymbol{g}_{i})_{k}^{2} + \sum_{k=1}^{m-r}(\boldsymbol{U}_{c}^{T}\boldsymbol{g}_{i})_{k}^{2}$$

Therefore, we have

$$\mathbb{E}[\sum_{k=1}^{m-r} (\boldsymbol{U}_c^T \boldsymbol{g}_i)_k^2] = \mathbb{E}[\boldsymbol{g}_i^T \boldsymbol{g}_i - \sum_{k=1}^r (\boldsymbol{U}^T \boldsymbol{g}_i)_k^2]$$

So, we have

$$\operatorname{Diag}(\boldsymbol{O}) = \frac{\mathbb{E}[\boldsymbol{1}_m^T \boldsymbol{G}^{\odot 2} - \boldsymbol{1}_r^T (\boldsymbol{U}^T \boldsymbol{G})^{\odot 2}]}{m - r}$$

and

$$\operatorname{Diag}(\boldsymbol{D}) = \frac{\sqrt{m-r}}{\sqrt{\mathbb{E}[\boldsymbol{1}_m^T \boldsymbol{G}^{\odot 2} - \boldsymbol{1}_r^T (\boldsymbol{U}^T \boldsymbol{G})^{\odot 2}]}}$$

# D.7 Proof of Theorem 3.3

*Proof.* The proof strategy is a straightforward combination of Theorem 3.1 and Theorem 3.2. First, when we assume  $\tilde{D}$  has the Kronecker product structure, one can easily write

$$(\boldsymbol{U}_R \otimes \boldsymbol{U}_L)(\boldsymbol{S}_R \otimes \boldsymbol{S}_L)(\boldsymbol{U}_R \otimes \boldsymbol{U}_L)^T$$
$$= (\boldsymbol{U}_R \otimes \boldsymbol{U}_L) \left[ (\boldsymbol{S}_R \boldsymbol{U}_R^T) \otimes (\boldsymbol{S}_L \boldsymbol{U}_L^T) \right]$$
$$= \underbrace{(\boldsymbol{U}_R \boldsymbol{S}_R \boldsymbol{U}_R^T)}_{\boldsymbol{A}} \otimes \underbrace{(\boldsymbol{U}_L \boldsymbol{S}_L \boldsymbol{U}_L^T)}_{\boldsymbol{B}}$$

Therefore the loss (Eq. (2)) becomes

$$\|AB - CC\|_{F}^{2}$$

where  $C = \mathbb{E}[\vec{g}\vec{g}^T]^{\frac{1}{2}}$ . This is exactly the formulation used in Theorem 3.1 with  $R_n^{\frac{1}{2}} = U_R S_R U_R^T$ and  $L_m^{\frac{1}{2}} = U_L S_L U_L^T$ .

Thus, by directly utilizing Theorem 3.1, we can see the optimal solution

$$egin{aligned} oldsymbol{U}_Roldsymbol{S}_R^2oldsymbol{U}_R^T &= \mathbb{E}[oldsymbol{G}^Toldsymbol{G}]\ oldsymbol{U}_Loldsymbol{S}_L^2oldsymbol{U}_L^T &= \mathbb{E}[oldsymbol{G}oldsymbol{G}^T] \end{aligned}$$

Due to the structural assumption of  $U_R$ ,  $U_L$ ,  $S_R$ ,  $S_L$ , their corresponding optimal solution can directly obtained using eigenvalue decomposition.

Now, let's prove the optimal  $\hat{D}$  with any fixed  $U_R$ ,  $U_L$ . This is also straightforward by applying the same technique as Theorem 3.2. The loss can be written as

$$\| \underbrace{(\boldsymbol{U}_R \otimes \boldsymbol{U}_L)}_{\Pi} \tilde{\boldsymbol{D}} \underbrace{(\boldsymbol{U}_R \otimes \boldsymbol{U}_L)^T}_{\Pi^T} - \boldsymbol{F} \|_F^2$$
  
=  $\| \Pi \tilde{\boldsymbol{D}} \Pi^T \|_F^2 - 2 \operatorname{Tr} \left( \Pi^T \mathbb{E} [\boldsymbol{\vec{g}} \boldsymbol{\vec{g}}^T] \Pi \tilde{\boldsymbol{D}} \right) + C$ 

Since it is easy to verify orthonormality of  $\Pi$ , i.e. $\Pi^T \Pi = I$ , the above is simplified to

$$\|\tilde{\boldsymbol{D}}\|_{F}^{2} - 2\operatorname{Tr}\left(\boldsymbol{\Pi}^{T}\mathbb{E}[\boldsymbol{\vec{g}}\boldsymbol{\vec{g}}^{T}]\boldsymbol{\Pi}\tilde{\boldsymbol{D}}\right)$$
$$= \sum_{i=1}^{mn} D_{ii}^{2} - 2\sum_{i=1}^{mn} D_{ii}[\boldsymbol{\Pi}]_{i}^{T}\mathbb{E}[\boldsymbol{\vec{g}}\boldsymbol{\vec{g}}^{T}][\boldsymbol{\Pi}]_{i}$$

where  $[\Pi]_i$  is the *i*<sup>th</sup> column of matrix  $\Pi$ . Then, by taking the derivative, the optimal  $D_{ii}$ :

$$D_{ii}^* = [\Pi]_i^T \mathbb{E}[\vec{g}\vec{g}^T][\Pi]_i$$
$$= \mathbb{E}[([\Pi]_i^T \vec{g})^2]$$

Therefore,

$$\begin{aligned} \operatorname{Diag}(\tilde{\boldsymbol{D}}^*) &= \mathbb{E}[(\Pi^T \tilde{\boldsymbol{g}})^2] \\ &= \mathbb{E}[((\boldsymbol{U}_R^T \otimes \boldsymbol{U}_L^T) \tilde{\boldsymbol{g}})^2] \\ &= \operatorname{Vec}((\mathbb{E}[(\boldsymbol{U}_L^T \boldsymbol{G} \boldsymbol{U}_R)^{\odot 2}])) \end{aligned}$$

$$\Rightarrow \tilde{\boldsymbol{D}}^* = \operatorname{Diag}_M((\mathbb{E}[(\boldsymbol{U}_L^T \boldsymbol{G} \boldsymbol{U}_R)^{\odot 2}]))$$

# **E** Further discussion

# E.1 Connections between different structural assumptions

Here, we will make explicit connections between different structures in terms of their generality.

**Eigen-Adam generalizes Adam** Since the structure behind Eigen-Adam is  $\text{Diag}_{B}(\boldsymbol{U}\boldsymbol{D}_{1}\boldsymbol{U}^{T},\ldots,\boldsymbol{U}\boldsymbol{D}_{n}\boldsymbol{U}^{T})$ , when constraining  $\boldsymbol{U} = \boldsymbol{I}_{m}$ , the resulting structural is pure diagonal matrix  $\text{Diag}_{B}(\boldsymbol{D}_{1},\ldots,\boldsymbol{D}_{n})$ . This coincide with the pure diagonal structure behind Adam.

**Eigen-Adam generalizes**  $S \otimes M$  Eigen-Adam not only extends Adam, but also generalizes the structure considered in Theorem D.1. Consider setting  $D_i = S_i D$ , then we have

$$UD_iU^T = S_i \underbrace{UDU^T}_M$$

Therefore,  $\text{Diag}_{B}(\boldsymbol{U}\boldsymbol{D}_{1}\boldsymbol{U}^{T},\ldots,\boldsymbol{U}\boldsymbol{D}_{n}\boldsymbol{U}^{T}) = \text{Diag}_{B}(S_{1}\boldsymbol{M},\ldots,S_{n}\boldsymbol{M})$ . Since the structures of normalization and whitening are special cases of Theorem D.1, Eigen-Adam generalizes these two gradient operators as a consequence.

**SOAP generalizes Eigen-Adam** We can re-write the structural assumption of Eigen-Adam in the Kronecker product format:

$$\operatorname{Diag}_{\mathrm{B}}(\boldsymbol{U}\boldsymbol{D}_{1}\boldsymbol{U}^{T},\ldots,\boldsymbol{U}\boldsymbol{D}_{n}\boldsymbol{U}^{T})=(\boldsymbol{I}\otimes\boldsymbol{U})\underbrace{\operatorname{Diag}_{\mathrm{B}}(\boldsymbol{D}_{1},\ldots,\boldsymbol{D}_{n})}_{\tilde{\boldsymbol{D}}}(\boldsymbol{I}\otimes\boldsymbol{U}^{T}).$$

It is clear that this is a special case of SOAP structure by containing  $U_R = I$ .

**SOAP generalizes Shampoo** The structure of Shampoo consists of two SPD matrices  $R_n$  and  $L_m$ . If we eigen-decompose those, and let  $R_n = U_R D_R U_R^T$  and  $L_m = U_L D_L U_L^T$ , then the structure of Shampoo can be re-write as

$$egin{aligned} & oldsymbol{R}_n^{rac{1}{2}} \otimes oldsymbol{L}_m^{rac{1}{2}} \ =& (oldsymbol{U}_R \sqrt{oldsymbol{D}_R} oldsymbol{U}_R^T) \otimes (oldsymbol{U}_L \sqrt{oldsymbol{D}_L} oldsymbol{U}_L^T) \ =& (oldsymbol{U}_R \otimes oldsymbol{U}_L) \underbrace{(\sqrt{oldsymbol{D}_R} \otimes oldsymbol{D}_L)}_{ ildsymbol{ ilde{D}}} (oldsymbol{U}_R^T \otimes oldsymbol{U}_L^T). \end{aligned}$$

This coincides with SOAP's structure when the positive diagonal  $\tilde{D}$  can be decomposed based on Kronecker product.

#### E.2 Memory consumption comparison

Apart from the Table 1 provided in the main paper, we also include the memory consumption of

	more optimizers.							
	Adam	GaLore	Fira	Alice	Alice-0			
Total	3mn	mn + 2nr + mr	mn + 2nr + mr	$mn + 2nr + mr + r^2 + n$	mn + 2nr + mr + n			
Weight	mn	mn	mn	mn	mn			
First moment	mn	nr	nr	nr	nr			
Second moment	mn	nr	nr	nr	nr			
$oldsymbol{U}$	N/A	mr	mr	mr	mr			
$\widetilde{oldsymbol{C}}_t$	N/A	N/A	N/A	n	n			
$\widetilde{m{Q}}$	N/A	N/A	N/A	$r^2$	N/A			

Table 6: The memory consumption of low-rank optimizers. Here, we assume the weight has a shape  $m \times n$  with m < n and  $r \ll m$ . Note that memory consumption n and  $r^2$  is typically very small. For example, let's take the largest possible n = 30K at the output layer. For 1B LLaMA, we select r = 512, leading to  $r^2 \approx 262K$ , which is 8x larger than n. However, both are marginal compared to  $mr = 5120 \times 512$ , which is 10x larger than  $r^2$ , and 80x larger than n.

#### E.3 Comparison to previous FIM approximation

The idea of efficiently approximating the FIM is not novel, and has been extensively studied in the previous work. KFAC [Martens and Grosse, 2015] is a well-known second order optimization algorithm for neural networks based on structural approximation to FIM. In particular, they explicitly express the FIM in terms of the gradient w.r.t this layer's output and the input to this layer. Namely, they directly decompose the gradient G used in our paper, whereas in our paper, we treat G as a whole quantity. In addition, the original KFAC also makes one crucial approximation:  $\mathbb{E}[A \otimes B] \approx$  $\mathbb{E}[A] \otimes \mathbb{E}[B]$ . They do not show theoretically whether this is a good approximation and under what metric, but argue in practice this gives good accuracy. Last but not least, the original KFAC considers the FIM for entire layers, and each block (i.e. corresponding to each layer) under their setup is actually the entire FIM we aim to approximate. To be precise, the principle is to structurally approximate the diagonal block of KFAC without decomposing the gradient G using KFAC.

Another more related work is AdaGrad [Duchi et al., 2011]. If we only considers layer-wise gradient, the full AdaGrad matrix is the  $\sum_{t=1}^{T} \vec{g}_t \vec{g}_t^T$ . Although our principle is to approximate FIM, in practice, we use EMA as the approximation of  $\mathbb{E}$ . Therefore, our principle can also be viwed as a structural approximation to full EMA AdaGrad matrix. Under this view point, there are some previous work on structural approximations. Shampoo [Gupta et al., 2018], was originally proposed as an approximation to full AdaGrad matrix under the online learning setup. However, they do not explicit show under what metric this approximation is based on, and whether it is optimal or not. Later, there is a follow-up work [Morwani et al., 2024], showing that Shampoo is a 1-step power iteration algorithm of optimal Kronecker product approximation to FIM under Frobenius norm [Koroko et al., 2022]. In this paper, we further extend the idea of approximating FIM/AdaGrad matrix to more efficient structures, under Frobenius norm.

#### E.4 Solutions to general block diagonal structures

Here, we present the solution of the most general block diagonal approximation to FIM, and discuss why this is not practical.

**Proposition 6** (General block diagonal approximation). Assume  $\tilde{F} = \text{Diag}(M_1, \ldots, M_n)$  with SPD matrix  $M_i \in \mathbb{R}^{m \times m}$ , then minimizing Eq. (2) admits analytic solutions:

$$\boldsymbol{M}_i^* = \mathbb{E}[\boldsymbol{g}_i \boldsymbol{g}_i^T] \tag{44}$$

where  $g_i$  is the  $i^{th}$  column of G.

*Proof.* This is straightforward by taking the derivative w.r.t.  $M_i$ . By leveraging Lemma 1, we have

$$\|\vec{F} - F\|_F^2$$
  
=  $\sum_{i=1}^n \|M_i\|_F^2 - 2 \operatorname{Tr}(M_i^T \mathbb{E}[g_i g_i^T])$ 

Then, taking derivative w.r.t.  $M_i$ , we get

$$oldsymbol{M}_i^* = \mathbb{E}[oldsymbol{g}_i oldsymbol{g}_i^T]$$

From the above, although it admits analytic solutions, its corresponding practical procedure requires the EMA to estimate  $\mathbb{E}[g_i g_i^T] \in \mathbb{R}^{m \times m}$  for all i = 1, ..., n, leading to expensive memory cost  $nm^2$ . Another issue is that it does not allow efficient computation of the inverse. From the property of block diagonal matrix, to compute  $\tilde{F}^{-\frac{1}{2}}\vec{g}$ , one needs to invert each  $M_i$ , incurring  $O(m^3)$  computational cost. In total, the computational cost of inverting matrix  $\tilde{F}$  is  $O(nm^3)$ . Due to both memory and computational constraints, this structural assumption does not lead to practical algorithms.

# E.5 Connections to existing optimizers

**Lars and Lamb** Lars and Lamb [You et al., 2017, 2019] relies on the normalization operation of the gradients. The main difference is that Lars proposed to normalize the raw gradient, whereas Lamb normalizes the processed gradient from Adam optimizer. They also involves a scaling parameter that is a function of the weight. Compared to the normalization discussed in Sec. 3.3, the main difference is that we use channel-wise normalization with unit column or row norm, whereas Lars/Lamb uses matrix-wise normalization where the norm of the matrix is regularized to be 1. However, if one vectorizes the matrix weight into a vector, and stacks those vectors into a larger matrix. Then, the normalization step of Lamb and Lars can be viewed as a 1-sample approximation to FIM<sup>\*</sup> under the structure considered in Sec. 3.3.

**Muon** Muon [Jordan et al., 2024] performs the whitening operation on the momentum. App. B.9 gives a brief introduction. In fact, Muon can be viewed as a special case of Eq. (7) in Proposition 2 by considering the following approximation:

$$\mathbb{E}[GG^T] \approx \mathbb{E}[G]\mathbb{E}[G^T].$$
(45)

Thus, the resulting operation becomes the whitening of the  $\mathbb{E}[G]$ , which is estimated by the momentum in practice. There exists one difference: Muon omits the  $\frac{1}{n}$  scalar, which serves as a layer-wise effective learning rate.

**SWAN** SWAN composes the gradient normalization and whitening operations as the replacement of Adam's first and second moments. Each individual operations can be viewed as a special case of Proposition 2. However, Sec. 3.3 does not provide an explanation for composing these two operators. Namely, the whitening operator is estimated using normalized gradients, rather than the raw gradient. We will leave the investigation of operator composition for future work.

<sup>\*</sup>This FIM is now the full Fisher across layers, compared to the 1-layer FIM considered in the paper

Adapprox Adapprox [Zhao et al., 2024b] uses low-rank approximation for Adam's second moments through randomized SVD to boost the memory efficiency. However, its performance will be similar to Adam. In fact, Proposition 3 of RACS proves that the converged s and q represents the right and left singular vectors, coinciding with the rank-1 reconstruction. However, the proposed RACS is different from rank-1 Adapprox in three main aspects: (1) Adapprox proposes to use low-rank EMA tracking on  $G^{\odot 2}$ , whereas we use EMA directly on scaling vectors s, q. The resulting vectors are no longer singular vectors; (2) we do not have separate scaling apart from norm-growth limiter and user-defined scale, whereas Adapprox uses the scaling from Adafactor; (3) RACS do not use any first moment. Specifically, (1) is an important difference, since for any low-rank reconstruction with rank r > 1, it is not guaranteed to be positive, causing numerical issue during square-root inverse scaling. Adapprox adds a manually defined offset to ensure positivity. On the other hand, RACS is guaranteed to have positive s, q at each step from Perron-Frobenius theorem. Therefore, RACS is numerically stable.

**Adafactor** Adafactor [Shazeer and Stern, 2018] is another optimizer that uses rank-1 approximation to Adam's second moment. However, their scaling is derived by minimizing a different norm, compared to Frobenius norm in this paper. Adapprox Zhao et al. [2024b] has demonstrated the advantages of using Frobenius norm compared to Adafactor with a slightly better performance on LLM training.

AdaDiag and one-sided SOAP We acknowledge that there exists two concurrent work: AdaDiag [Anonymous, 2024] and one-sided SOAP [Vyas et al., 2024], that are mathematically equivalent to Eigen-Adam. They are derived based on distinct view points. AdaDiag is based on the intuition to transform the gradient covariance matrix so that it is diagonalizable, where this diagonal matrix is estimated using Adam's second moments. One-sided SOAP, a memory-efficient version of SOAP, is proposed to based on intuitions that only one-sided eigenspace is enough for LLM training. On the other hand, Eigen-Adam is derived on the basis of the structured FIM view point. providing a deeper connections to optimizers considered in this paper.

**Apollo** There is one concurrent work, Apollo [Zhu et al., 2024], that is also based on scaling the raw stochastic gradients for memory-efficient LLM training. It proposed to scale columns **or** rows of the *G* through a scaling matrix estimated by similar procedure as Fira Chen et al. [2024a]. The main idea is that column or row norm after scaling matches the column or row norm of the gradient from GaLore update. Thus, they require a GaLore procedure to compute this update at each step. Our proposed RACS scales both columns and rows at the same time. The main differences are: (1) the scaling estimation in RACS is different from Apollo; (2) the scaling scheme of RACS is inspired by the generalization of normalization, providing theoretical support. They enjoy a similar memory consumption (i.e. mn + 2n + 2 of Apollo compared to mn + m + n + 1 of RACS).

**Fira** Fira Chen et al. [2024a] was proposed as an improvement towards GaLore, which modifies the low-rank update to full-rank one by adding a compensation term. Their idea is similar to the compensation used in Alice. The main differences is that our proposed compensation is inspired by approximating FIM and has the theoretical foundation on its optimality. Also, the compensation strategy is different to Fira. We have conduced the ablation study in Sec. 7 to show the advantage of our approach.

**GaLore** Comparing the Alice procedure to GaLore (Algorithm 8), we can clearly see that GaLore is a special case of Alice by disabling tracking, switching and compensation. From the connection of Alice to Eigen-Adam, GaLore is a simple low-rank extension of Eigen-Adam, a more general optimizer than Adam. Therefore, the FIM view point reveals that GaLore is inherently a different optimizer compared to Adam, despite its similarity to Adam's update. This also provides an explanation on why GaLore can sometimes outperforms Adam under certain scenarios.

#### E.6 Discussion of low-rank extension framework

First, we derive how to decompose the full-rank update of Eigen-Adam into low-rank update and its residuals in the main text. We assume  $\tilde{U} = [U, U_c]$ , where  $U, U_c$  are defined in Sec. 5.3.

$$\begin{split} \operatorname{Mat}(\tilde{F}^{-\frac{1}{2}}\vec{g}) &= \tilde{U} \frac{\tilde{U}^{T}G}{\sqrt{\mathbb{E}[(\tilde{U}^{T}G)^{\odot 2}]}} \\ &= [U, U_{c}] \frac{\begin{bmatrix} U^{T}\\ U_{c}^{T} \end{bmatrix} G}{\sqrt{\mathbb{E}\left[\left(\begin{bmatrix} U^{T}\\ U_{c}^{T} \end{bmatrix} G\right)^{\odot 2}\right]}} \\ &= [U, U_{c}] \frac{\begin{bmatrix} U^{T}G\\ U_{c}^{T}G \end{bmatrix}}{\sqrt{\mathbb{E}\left[\left(\begin{bmatrix} U^{T}G\\ U_{c}^{T}G \end{bmatrix}\right)^{\odot 2}\right]}} \\ &= [U, U_{c}] \begin{bmatrix} \frac{U^{T}G}{\sqrt{\mathbb{E}[(U^{T}G)^{\odot 2}]}} \\ \frac{U^{T}G}{\sqrt{\mathbb{E}[(U^{T}G)^{\odot 2}]}} \end{bmatrix} \\ &= U \frac{U^{T}G}{\sqrt{\mathbb{E}[(U^{T}G)^{\odot 2}]}} + U_{c} \frac{U_{c}^{T}G}{\sqrt{\mathbb{E}[(U_{c}^{T}G)^{\odot 2}]}} \end{split}$$

**Moore-Penrose inverse** In Eq. (19), we define  $\tilde{F}^{-\frac{1}{2}}$  using the pseudo-inverse since each block in  $\tilde{F}_c$  is low-rank and not invertible. To be precise, for any block  $U_c D_{ci} U_c^T$ , its pseudo-inverse can be easily verified as  $U_c D_{ci}^{-1} U_c^T$  by checking the definition. Similar to typical inverse, for any block diagonal  $\tilde{F}_c$ , the pseudo-inverse is equivalent to applying pseudo-inverse of each blocks. The square-root pseudo inverse can be defined through a similar way.

Similarly, for the proposed compensation, we can easily verify its vectorized format (ignoring the subscript t for simplicity)

$$\begin{aligned} \operatorname{Vec}(\boldsymbol{U}_{c}\boldsymbol{U}_{c}^{T}\boldsymbol{G}\boldsymbol{S}) = & (\boldsymbol{S}\otimes\boldsymbol{U}_{c}\boldsymbol{U}_{c}^{T})\boldsymbol{\vec{g}} \\ = & (\boldsymbol{S}^{-2}\otimes\boldsymbol{U}_{c}\boldsymbol{U}_{c}^{T})^{-\frac{1}{2}}\boldsymbol{\vec{g}} \end{aligned}$$

where the  $-\frac{1}{2}$  is the pseudo-inverse as the above. The second inequality can be easily verified by the following facts: (1) the square root pseudo inverse of  $U_c U_c^T$  is itself; (2) the square root pseudo-inverse of block-diagonal matrix is the pseudo-inverse of each individual block.

# **F** Experiment details

In this section, we will include the detailed setup, hyperparameters and additional experiment results.

#### F.1 Implementation details of baselines

**GaLore** We leveraged the official GaLore package released by the author (https://github.com/jiaweizzhao/GaLore).

**Fira** Since the main difference compared to GaLore is the additional compensation term, we follow the implementation of the official Fira repo (https://github.com/xichen-fy/Fira) and add the compensation to GaLore.

#### F.2 Experiment setup for pretraining LLaMA

For all model parameters, optimizer states, we use BF16 format. We use context length of 256 and batch size of 128 with 4 gradient accumulations, apart from 60M and 1.3B (batch size 256 with 2 gradient accumulations). RACS and Alice are applied to all linear modules of attention and MLPs, others are optimized with Adam. We use the first 10% of the total training steps as the warm-up, followed by a cosine learning rate decay to 10% of the original learning rate. For hyperparameters, we perform a grid search on our proposed RACS, Alice as well as GaLore, Fira and full-rank Adam. For other methods, we directly cite their results in [Zhu et al., 2024]. For Adam, we use 0.9 and 0.999 for  $\beta_1$  and  $\beta_2$ , and enable the bias correction without weight decay. Table 7 summarizes the hyperparameters used for both GaLore and Fira. Table 8 summarizes the hyperparameters for Adam optimizer. Table 9 and Table 11 summarizes the hyperparameters used for RACS and Alice, respectively. In addition, for all methods with Fira limiter, we use threshold  $\gamma = 1.01$  as suggested in Chen et al. [2024a]. For RACS, we use Adam to train the last layer of LLaMA, following the same setup as Apollo for fair comparison. In summary, Alice, GaLore and Fira do not use Adam to train the last layer to fully test the capabilities of low-rank methods, whereas Apollo, RACS and Adam utilize Adam for last layer. The total training steps for 60M, 130M, 350M and 1.3B are 10K, 20K, 60K and 100K, respectively. These correspond to 1.1B, 2.6B, 7.8B and 13.1B training tokens, summarized in Table 10. All experiments are conduced on NVIDIA A100 GPUs.

Table 7: The hyperparameters for GaLore and Fira

	learning rate	update scale	rank	update interval
60M	0.02	0.3	128	200
130M	0.02	0.3	256	200
350M	0.02	0.3	256	200
1.3B	0.01	0.25	512	200

# Table 9: The hyperparameters for RACS.

Table 8: The hyperparameters used for Adam optimizer.

	learning rate	$\beta_1$	$\beta_2$	correct bias
60M	0.001	0.9	0.999	True
130M	0.001	0.9	0.999	True
350M	0.001	0.9	0.999	True
1.3B	$7 \times 10^{-4}$	0.9	0.999	True

Table 10: Model architectures and training steps

						Hidden	Intermediate	Heads	Layers	Steps	Data amount
	learning rate	β	scale $\alpha$		60M	512	1376	8	8	10Ŕ	1.3B
	0.02	0.9	0.05		130M	768	2048	12	12	20K	2.6B
M	0.02	0.9	0.05		350M	1024	2736	16	24	60K	7.8B
Λ	0.02	0.9	0.05								
	0.02	0.9	0.02		1.3B	4096	5461	24	32	100K	13.1B

#### F.3 Setup of 1B v.s. 7B

60M 130M 350M 1.3B

We mainly follow the setup as Zhu et al. [2024]. For 1B model, we use 16 per-device batch size with 8xA100s and 4 gradient accumulations, which is 512 batch size in total, same as 7B model. For Alice, we use learning rate 0.02, scale  $\alpha = 0.3$  and compensation scale  $\alpha_c = 0.2$  with rank r = 512, leading basis number l = 160. We also use full-rank Adam to train the last layer for better performance. For RACS, we follow the same setup of 1.3B as reported in Table 9. For memory estimation, we assume the use of BF16 format. For 8-bit optimizers, we assume weights are stored in BF16, but optimizer states use FP8. GaLore uses r = 1024 for 7B model.

#### F.4 Memory estimation

Following the setup of Zhao et al. [2024a], we provide the estimated GPU memory for each optimizers due to the difficulty of directly measuring their practical memory consumption without considering the activations, internal storage for gradient, etc. We assume BF16 format, which consuming 2 Bytes per element. For example, 1273M parameters are optimized by Alice and 65M parameters are

	learning rate	scale $\alpha$	compensation scale $\alpha_c$	$\beta_1$	$\beta_2$	$\beta_3$	update interval $K$	rank r	leading basis number l
60M	0.02	0.3	0.4	0.9	0.9	0.999	200	128	40
130M	0.02	0.3	0.4	0.9	0.9	0.999	200	256	40
350M	0.02	0.3	0.4	0.9	0.9	0.999	200	256	40
1.3B	0.02	0.25	0.2	0.9	0.9	0.999	200	512	160

Table 11: The hyperparmeters for Alice optimizer

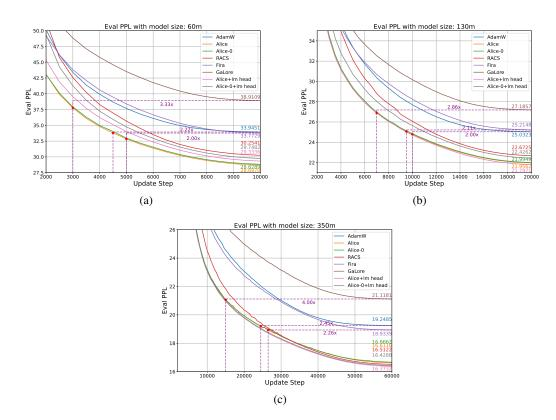


Figure 2: Additional LLaMA C4 pretrain performance curve. (a), (b) and (c) represents the 60M, 130M and 350M, respectively. "+Im head" represents that the last layer of LLaMA is trained by full-rank Adam.

optimized by Adam for 1B model with rank 512. Therefore, Alice part will consume 3.86GB and Adam will consume 0.37GB, summing to 4.42GB for Alice optimizer.

We also report the actual memory footprint with BF16 format. We use token batch size of 25, following the same setup as Zhao et al. [2024a]. "-layerwise" represents layer-wise training where we only store the gradient of the current back-propagated layer.

# F.5 Throughput estimation

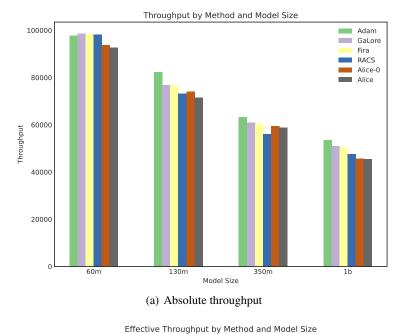
We report both the actual throughput and effective throughput. The effective throughput of a target optimizer compared to a reference optimizer is defined as the ratio of training tokens consumed from the target optimizer w.r.t total time consumption of reference optimizer when reaching the same evaluation loss of the reference optimizer at the end of training. Compared to the standard throughput, this considers the speed-up effect.

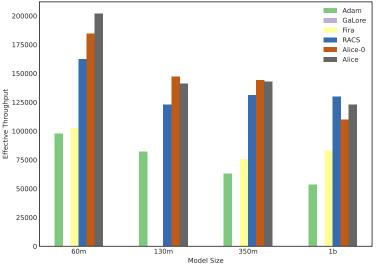
#### F.6 Additional pretrain results

Fig. 2 presents additional training curves with 60M, 130M and 350M models sizes. For all cases, the proposed Alice and RACS outperforms the baselines with noticable margin, and achieves clear speed-ups compared to full-rank Adam.

#### F.7 Results for ablation studies

For all ablations, we consider 130M LLaMA model. Apart from the ablation on the last layer, we assume the last layer is trained by the candidate optimizer, rather than the full-rank Adam for thorough evaluation.





(b) Effective throughput

Figure 3: Throughput of various methods. (a) this reports the absolute throughput, representing the number of training token processed per second. (b) the effective throughput using Adam as the reference optimizer. This represents the absolute throughput adjusted by the speed-up factor. The effective throughput of GaLore and Fira is 0 for some model sizes since they under-perform the Adam.

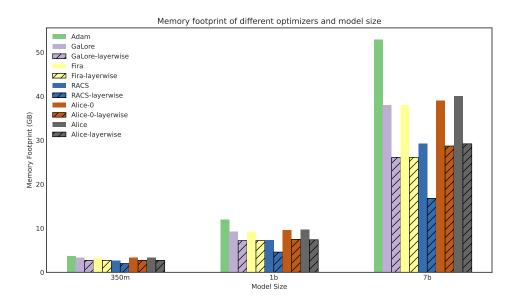


Figure 4: The memory footprint of various optimizers. We use token batch size of 256 following the same setup as Zhao et al. [2024a] under BF16 format. The suffix "layerwise" represents the memory consumption when enabling layerwise training so that only the gradient of the current layer is stored.

**Setup: ablation of tracking** We disable the compensation step, and verify the effect of low-rank tracking under our proposed switch strategy or purely replying on EVD (i.e. no switching). The other hyperparameters follow the pre-training setup as App. F.2.

**Setup: switch strategy** For this setup, we enable low-rank tracking. Apart from Gaussian, we use 40 as the leading basis number. The Gaussian distribution is a standard isotropic Gaussian with zero mean and unit variance. To make sure the norm of sampled Gaussian vectors are consistent with the real basis, we normalize those sampled vectors to have a unit  $l_2$  norm. The same operation is also applied to Gaussian-mix.

**Setup: compensation strategy** We enable the tracking and switching, but with different compensation terms. For Fira, we directly leverage the compensation proposed in Chen et al. [2024a]. Fira+ modifies original Fira by the following two steps: (1) rescale the Fira compensation to have the same  $l_2$  norm as the Alice low-rank update (i.e. first term in Eq. (19)); (2) multiply this compensation by a scale parameter like  $\alpha_c$  in Algorithm 4. We found this empirical trick boosts the performance of Fira.

**Effects of last layer** One crucial setup difference during evaluation for low-rank methods is whether the last layer is trained by full-rank Adam or not. Most previous work train the last layer, arguably one of the most important layer [Zhao et al., 2024c], using full-rank Adam. This effectively reduces the performance gap compared to full-rank method, and does not reveal their true capabilities. We investigate the effect of the last layer to Alice compared to GaLore and Fira. From the Table 2, we can see that for all model sizes, GaLore and Fira are greatly affected by this effect. Training last layer with full-rank Adam will boost their performance significantly. On the other hand, Alice is less impacted with marginally worse performance. For example, Fig. 5(d) shows the training curve comparison with 130M model. When the rank is sufficiently large (e.g. rank 128 is sufficient large for 60M model), Fig. 2(a) shows that using Adam to train the last layer even decreases the performance. These serve as evidences that Alice is a better optimizer than GaLore and Fira, and has the potential to surpass full-rank Adam with large enough rank.

**Effect of EMA in RACS** The only internal states inside RACS are the EMA tracking states of two vectors s and q. We investigate the importance of EMA scheme. From Fig. 5(e), RACS without EMA performs much worse than RACS, suggesting the EMA is necessary for satisfactory performance of RACS.

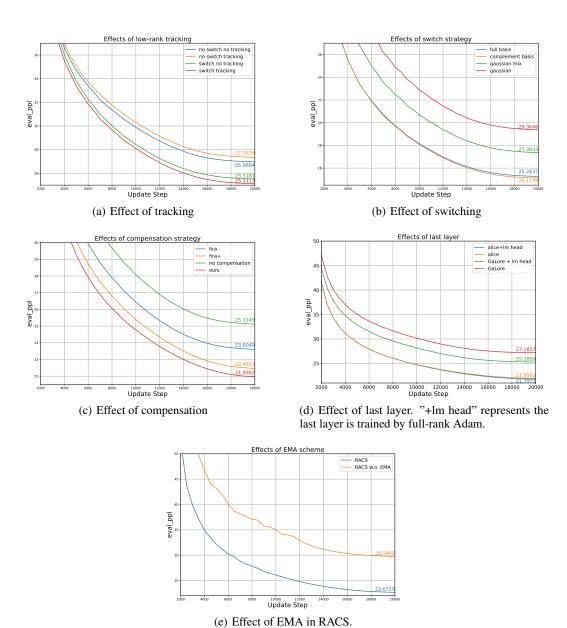


Figure 5: The pre-training curve to verify the effectiveness of the design choice. We consider 130M model size.

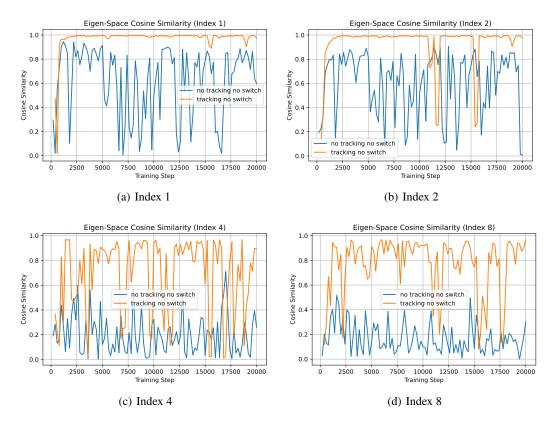


Figure 6: The cosine similarity between eigenvectors per 200 steps. Since the update interval of subspace is 200 steps, this essentially compare the similarity before and after updating the projection U with a certain index. We always arrange the eigenvectors in a descending order based on the eigenvalues.