# Franken-Adapter: Cross-Lingual Adaptation of LLMs by Embedding Surgery

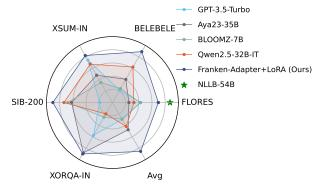
Fan Jiang<sup>\*1</sup> Honglin Yu<sup>2</sup> Grace Chung<sup>2</sup> Trevor Cohn<sup>2</sup>

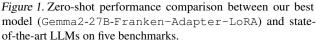
## Abstract

The capabilities of Large Language Models (LLMs) in low-resource languages lag far behind those in English, making their universal accessibility a significant challenge. To alleviate this, we present Franken-Adapter, a modular language adaptation approach for decoder-only LLMs with embedding surgery. Our method begins by creating customized vocabularies for target languages and performing language adaptation through embedding tuning on multilingual data. These pre-trained embeddings are subsequently integrated with LLMs that have been instruction-tuned on English alignment data to enable zero-shot cross-lingual transfer. Our experiments on Gemma2 models with up to 27B parameters demonstrate improvements of up to 20% across 96 languages, spanning both discriminative and generative tasks, with minimal regressions (<1%) in English. Further in-depth analysis reveals the critical role of customizing tokenizers in enhancing language adaptation, while boosting inference efficiency. Additionally, we show the versatility of our method by achieving a 14% improvement over a math-optimized LLM across 20 languages, offering a modular solution to transfer reasoning abilities across languages post hoc.

## 1. Introduction

Large Language Models (LLMs) have transformed the field of natural language processing through pre-training on extensive web-scale corpora (Brown et al., 2020; Anil et al., 2024). Despite these advancements, their success has been primarily centered on English, leaving the multilingual ability less explored. While the multilingual potential of LLMs has been demonstrated across multiple languages (Shi et al., 2023), their practical applications remain largely confined to a limited set of high-resource languages. This limitation





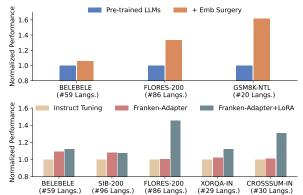


Figure 2. Result summary across diverse benchmarks. Scores are normalized v.s. Pre-trained (top) and instruction-tuned (bottom) LLMs. All scores are macro-averaged across all sizes of Gemma 2.

reduces their utility for users speaking under-represented languages (Ahia et al., 2023).

A widely adopted approach to multilingual adaptation involves continued pre-training on additional data in target languages by using pre-trained LLMs as initialization (Fujii et al., 2024; Zheng et al., 2024). This paradigm typically requires full-parameter tuning on vast data, making the adaptation of a new LLM to accommodate every language prohibitively costly. Moreover, such adaptation poses a significant risk of catastrophic forgetting, whereby the LLM loses previously acquired knowledge from the initial pretraining phase (Luo et al., 2024; Shi et al., 2024). Although alternative methods such as adapters (Pfeiffer et al., 2021) or LoRA (Hu et al., 2022) offer more efficient solutions for language adaptation, their capacity to acquire new knowledge

<sup>&</sup>lt;sup>\*</sup>Work done during an internship at Google. <sup>1</sup>The University of Melbourne <sup>2</sup>Google. Correspondence to: Fan Jiang <fan.jiang1@student.unimelb.edu.au>.

remains limited (Biderman et al., 2024). Model composition (Bansal et al., 2024) can achieve cross-lingual skill transfer by combining a general LLM with a smaller specialist model, to realize synergies over both models' capabilities. However, it requires decoding on the two composed models, which introduces extra inference costs. These challenges underscore the importance of finding new methods to adapt LLMs to new languages efficiently and effectively.

Artetxe et al. (2020) propose an efficient zero-shot crosslingual transfer method that adapts English pre-trained language models (PLMs) to unseen languages by learning new embeddings while keeping the transformer layers fixed, hypothesizing that monolingual models learn semantic linguistic abstractions that generalize across languages. Despite showing promising results competitive to full pre-training, this *embedding surgery* paradigm still has several shortcomings: its reliance on 'outdated' encoder-only PLMs limits the applicability, and its monolingual transfer strategy (i.e., one embedding per language) reduces its efficiency. These limitations prompt important questions: 1) Can this approach be extended to modern decoder-only LLMs? 2) Can we achieve efficient cross-lingual transfer to many languages and avoid the creation of monolingual embeddings?

In this work, we explore *multilingual embedding surgery* on decoder-only LLMs and demonstrate its effectiveness in improving cross-lingual transfer. As shown in Figure 3, our method starts with two parallel training from an existing LLM primarily pre-trained on English data: 1) We adapt it to a target language group<sup>1</sup> by learning new multilingual embeddings while freezing the transformer body; 2) We employ English alignment data to instruction-tune the transformer body, keeping the original embeddings fixed. After this, the newly trained multilingual embeddings are combined with the instruction-tuned transformer body for efficient zero-shot cross-lingual transfer, which we designate as *Franken-Adapter*. Optionally, we can further enhance the compatibility of the composed components within *Franken-Adapter* via a cost-effective LoRA-based adaptation.

We show that a single *language adaptation* step, employing the customized embeddings with pre-trained LLM, can significantly enhance the multilingual performance across diverse tasks (Figure 2 top). Furthermore, the *Franken-Adapter* framework, which integrates new embeddings into instruction-tuned LLMs, enables zero-shot cross-lingual transfer straight away, and can further benefit from costeffective LoRA adaptation (Figure 2 bottom). In summary, our contributions are:

1. We demonstrate that embedding tuning is effective for language adaptation of LLMs, and systematically eval-

uate the critical role of tokenizers in this process. Our results show large performance improvement on lowresource languages when using customized tokenizers.

2. Our Franken-Adapter approach provides a modular framework for efficient zero-shot cross-lingual transfer of LLMs via embedding surgery. Notably, we show that our best model outperforms benchmark LLMs at comparable sizes across diverse tasks (Figure 1).

## 2. Methodology

Modern LLMs exhibits limited multilingual ability, primarily due to the dominance of English training data and the relatively small multilingual proportion (Dubey et al., 2024). Additionally, the tokenizers employed in these LLMs, which are constructed from sub-sampled pre-training corpora, are biased towards English and several high-resource languages. This results in fragmenting texts from long-tail languages into too many tokens (Figure 4), thereby degrading the performance and efficiency of processing such languages (Ahuja et al., 2023). In this paper, we demonstrate that having tokenizers that provide equitable representation for low-resource languages is critical to the effectiveness of our proposed *Franken-Adapter* approach.

#### 2.1. Customized Vocabulary Construction

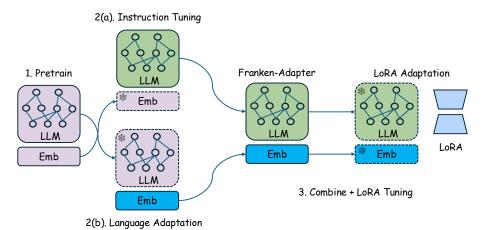
Our strategy involves constructing distinct tokenizers for each language group (§3.2).<sup>2</sup> Tailoring tokenizers to specific language groups enhances cross-lingual transfer among geographically related long-tail languages compared to using monolingual tokenizers. Moreover, this approach avoids the shortcomings of a universal tokenizer that treats all lowresource languages uniformly poorly. Based on this, we propose a *Prune-with-Extension* approach for developing tokenizers optimized for language adaptation while maintaining English ability. First, we prune the tokenizer of target LLMs by removing non-English tokens. Then the pruned tokenizer is extended through adding new tokens, which are obtained by training tokenizers for low-resource languages using BPE (Gage, 1994; Sennrich et al., 2016).

**Pruning the Tokenizer** To preserve the pre-trained knowledge embedded in the language model, current approaches often expand the vocabulary by adding new tokens (Fujii et al., 2024; Cui et al., 2024). This, however, can substantially increase pre-training time due to the extra computational cost of the softmax layer (Liang et al., 2023).<sup>3</sup> To avoid this, we first prune the existing tokenizers by retaining

<sup>&</sup>lt;sup>1</sup>We focus on three language groups: South East Asia (SEA), Indic (IND), and African (AFR).

<sup>&</sup>lt;sup>2</sup>Our preliminary findings suggest that employing distinct tokenizers for each language group enhances cross-lingual transfer. Please refer to Appendix Figure 16 for a comparison with the variant of using a single tokenizer for all language groups.

<sup>&</sup>lt;sup>3</sup>Embedding and softmax layers are typically tied in modern LLMs. LLMs evaluated in this work all follow this setting.



*Figure 3.* Overview of our Franken-Adapter pipeline: 1) pre-train a LLM on English-dominant data; 2a) freeze the original embeddings of LLMs and instruction-tune the transformer body using English alignment data; 2b) learn new multilingual embeddings by freezing the transformer body for target language adaptation of LLMs; 3) combine new embeddings with instruction-tuned transformer body as the *Franken-Adapter* and further perform LoRA tuning to connect the combined components for enhanced cross-lingual transfer.

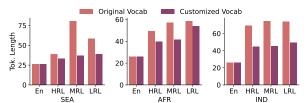


Figure 4. The tokenization comparison between using the vanilla and customized multilingual tokenizers on Gemma2. Tok. Length refers to the average number of tokens required to represent the same amount of texts.

only English tokens before adding those from low-resource languages. Given the predominant English training data for LLMs, we hypothesize that a significant portion of their knowledge is associated with English tokens, and reusing English tokens can effectively retain this knowledge (Garcia et al., 2021). In our implementation, for a given LLM, we identify English tokens by tokenizing a set of 20 million English sentences using its tokenizer, with further filtering through removing non-Latin script tokens.<sup>4</sup>

**Training Multilingual Tokenizers** To get the data for building a multilingual vocabulary for long-tail languages, we sample from the Next Thousand Languages (NTL) corpus (Caswell et al., 2020; Bapna et al., 2022). Our empirical analysis reveals that sampling data for each language up to a maximum of 500K lines from NTL effectively addresses the imbalance between high- and low-resource languages, outperforming temperature-sampling techniques. Subsequently, we train a BPE tokenizer using the sampled data to generate a vocabulary whose size aligns with that of the target LLMs.

**Extending the Pruned Tokenizer** We sequentially add the identified English tokens followed by tokens from the newly built multilingual tokenizer. Both types of tokens are

added in the same preference order as in their respective tokenizers. The final vocabulary maintains the same size as the original tokenizer, with over 60% token overlap, resulting in negligible variations in English tokenizations (see Table 7 in Appendix). Figure 4 shows our final vocabulary achieves significant compression rate improvements by consistently producing shorter sequences across languages of a spectrum of resource levels while barely affecting English.

### 2.2. Model Training

**Embedding Initialization** To maximally inherit the pretrained knowledge embedded in the target LLM's embedding layer, we adopt a strategy inspired by Gee et al. (2022). For tokens that overlap between the target LLM's vocabulary and our multilingual vocabulary, we directly copy the corresponding embeddings. For new tokens, we employ the LLM's original tokenizer to decompose them into subtokens and initialize their embeddings using the average of their subtoken embeddings.

**Language Adaptation** To adapt the LLMs to new languages, we follow Artetxe et al. (2020) to only fine-tune the customized embeddings on curated multilingual data  $\mathcal{D}_{la}$ while keeping the transformer body frozen (Figure 3 step 2(b)), with the same training objective used in the initial LLM pre-training phase. This is based on the assumption that the pre-trained transformer body encapsulates universal cross-lingual knowledge (Zhao et al., 2024b; Wendler et al., 2024; Tang et al., 2024), while the embedding layer encodes language-specific information, which suggests embedding tuning should be effective for language adaptation.

**Franken-Adapter** To facilitate zero-shot cross-lingual transfer, Artetxe et al. (2020) fine-tunes the transformer body of PLMs on a specific English downstream task, then incorporates monolingual embeddings tailored for a sec-

 $<sup>^{4}40\%</sup>$  of the tokens are discarded: these are non-Latin scripts tokens from high-resource languages, domain-specific tokens (e.g., code), and very rare English tokens.

ond language. This approach necessitates task-specific fine-tuning of the transformer and language-specific embedding creation. In contrast, our Franken-Adapter method instruction-tunes the transformer body of LLMs on a diverse range of English tasks  $D_{it}$  (Wei et al., 2022) (Figure 3 step 2(a)). Notably, we employ the LLM's *original* embeddings and keep them frozen in this step. We then integrate the customized embeddings obtained from the language adaptation stage into the instruction-tuned transformer body. This results in the Franken-Adapter (Figure 3 step 3), a modular framework designed for zero-shot cross-lingual transfer.<sup>5</sup>

**LoRA-Adaptation** Since the transformer body and customized embeddings are independently trained, the Franken-Adapter approach may suffer from incompatible parameters. Our empirical findings indicate that Franken-Adapter is effective for discriminative tasks but sometimes underperforms an instruction-tuned baseline on generative tasks. To mitigate this and ensure the assembled model's effectiveness across various tasks, we insert LoRA weights into the self-attention layer of the tuned transformer body (Figure 3 step 3). These weights are then fine-tuned on a sub-sampled joint corpus  $\mathcal{D}_{mix} = \mathcal{D}_{la} \cup \mathcal{D}_{it}$ , while keeping both the transformer body and embeddings frozen.

### 2.3. Discussion

Compared to the typical continued pre-training approach with full-parameter tuning on target languages, Franken-Adapter offers several advantages: 1) Customized tokenizers ensure fairer representations for target languages, which not only facilitates cross-lingual transfer but also improves training and inference efficiency. 2) Embedding tuning further enhances language adaptation efficiency by keeping the transformer body intact. This mitigates catastrophic forgetting that is prevalent in traditional methods. 3) The modular nature of Franken-Adapter enables the reuse of existing models with pre-established capabilities through simple and cost-effective embedding swapping in a fully post-hoc manner. This property distinguishes Franken-Adapter from typical methods that requires costly and separate adaptations to acquire different skills, making it more desirable for effective and efficient cross-lingual transfer in many settings. (See Appendix D for more details with empirical evidence.)

### **3.** Experiment setup

### 3.1. Pre-training Data

The data  $D_{la}$  for embedding training is a mixed corpus with 65% sentence-level and 35% document-level texts. The sentence-level data is exclusively from the Next Thousand

Languages (NTL) corpora (Caswell et al., 2020; Bapna et al., 2022), which provides web-crawled monolingual sentences and translation pairs for over 1000 languages. For document-level texts, we sample data from multilingual Wikipedia and mC4 (Xue et al., 2021). We use UniMax sampling (Chung et al., 2023) with N = 5 to up-sample low-resource languages. Additionally, we consider English as a high-resource language and always include it in the training mixture to prevent catastrophic forgetting.

We take FLAN (Wei et al., 2022) as the instruction tuning data  $\mathcal{D}_{it}$ . The data  $\mathcal{D}_{mix}$  used in LoRA-Adaptation consists of a 10% sample of  $\mathcal{D}_{it}$ , combined with an equal number of instances from  $\mathcal{D}_{la}$ .<sup>6</sup>

#### 3.2. Languages

We select languages from three families based on geographic relations: South East Asian (SEA), African (AFR), and Indic (IND). This results in 212 languages from SEA, 392 from AFR, and 170 from IND. Each regional dataset is processed separately, with a tailored tokenizer, language-adapted embeddings and LoRA update parameters.

#### 3.3. Models

Our evaluation is focused on Gemma2 (2B, 9B, 27B) (Riviere et al., 2024). We also test the generalization ability of our method in two LLMs with varying degrees of multilinguality: Aya23 (8B, 35B) (Aryabumi et al., 2024) and PaLM2 (XXS, S) (Anil et al., 2023).

As shown in Figure 3, we end up having four types of models: (i) \*-FLAN (step-2a): models that undergo instruction-tuning. (ii) Lang-Adapt (step-2b): the LLMs after language adaptation with embedding tuning. (iii) Franken-Adapter (step-3 Combine): model denoted as \*-FA is constructed by combining the transformer body of \*-FLAN with the embeddings from Lang-Adapt. (iv): LoRA-Adapt (step-3 LoRA Tuning): Franken-Adapter models with the LoRA-Adaptation process. Detailed training procedures for each model type are in Appendix A.1.

#### 3.4. Evaluation Tasks

For LLMs after language adaptation, we adopt the *five-shot* prompting strategy. In contrast, Franken-Adapter is evaluated in a *zero-shot* setting, given it has been instruction tuned. We also evaluate Franken-Adapter using a compiled English benchmark (Appendix B) to examine potential regressions in general English ability.

**BELEBELE (Bandarkar et al., 2024)** is a multiple-choice reading comprehension (MRC) dataset with 122 languages.

<sup>&</sup>lt;sup>5</sup>Freezing embeddings makes the instruction tuning and language adaptation processes symmetry. This enhances modularity and improves the parameter compatibility of Franken-Adapter.

<sup>&</sup>lt;sup>6</sup>This ensures the instruction-following ability isn't forgotten. Please refer to Appendix Figure 19 for detailed analysis.

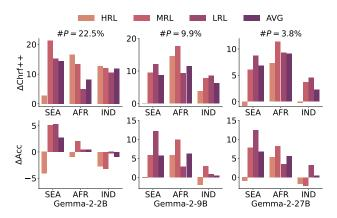


Figure 5. FLORES-200 EN-XX and BELEBELE Language Adaptation results across all sizes of Gemma2 models with 5-shot prompting. Absolute gains over the pre-trained models are reported. #P: fraction of tuned parameters (i.e., embedding parameters).

The dataset contains 900 instances created from short passages sampled from FLORES-200. We evaluation on all the 15 SEA, 25 AFR, and 19 IND languages. We follow the original paper to use the Accuracy metric and sample five-shot prompts from the English training dataset.

**SIB-200** (Adelani et al., 2024) is a topic classification task based on texts sampled from FLORES-200. We select all the 25 SEA, 45 AFR and 26 IND languages for evaluation with zero-shot prompting and use the Accuracy as the metric for performance comparison.

**FLORES-200 (Goyal et al., 2022)** is a machine translation dataset with 200 languages. We evaluate on all the 23 SEA, 42 AFR, and 21 IND languages using ChrF++ and sample five-shot prompts from the dev set for few-shot evaluation.

**GSM8K-NTL** (Shi et al., 2023; Bansal et al., 2024) is a silver benchmark created by automatically translating the English GSM8K dataset into 25 low-resource languages. For evaluation, we focus on 5 SEA, 5 AFR, and 10 IND languages and follow Bansal et al. (2024) to use the Accuracy metric and fixed five-shot prompts.

**INDICGENBENCH** (Singh et al., 2024) is a human-curation benchmark across 29 Indic languages. We evaluate on the cross-lingual question-answering dataset XORQA-IN and the cross-lingual summarization dataset XSUM-IN with zero-shot prompting. The token-level F1 and ChrF scores are reported in XORQA-IN and XSUM-IN, respectively.

#### 3.5. Main Results

We first present the results of Language Adaptation through embedding tuning on its own ( $\S2.2 - Language Adaptation$ ) in  $\S3.5.1$ . Then we evaluate the application of Franken-Adapter alongside LoRA adaptation ( $\S2.2 - Franken-$ Adapter & LoRA-Adaptation) in  $\S3.5.2$ .

Table 1. Language adaptation results on GSM8K-NTL. Best results are in **bold**. \* denotes results reported by Bansal et al. (2024).

Model	SEA	AFR	IND	Avg.
CALM (PaLM2-XXS-NTL+S)*	25.3	17.8	17.9	19.8
PaLM2-S-NTL	25.2	17.4	15.1	18.2
PaLM2-S	22.0	15.3	14.2	16.4
★ Lang-Adapt	25.6	18.8	22.3	22.3
Gemma2-9B	19.9	18.3	13.6	16.4
★ Lang-Adapt	36.4	25.8	29.6	30.4
Gemma2-27B	30.6	22.2	18.4	22.4
★ Lang-Adapt	41.9	31.8	27.5	32.2

*Table 2.* Franken-Adapter results on GSM8K-NTL. The best results are marked in **bold**. † indicates that the LLMs are instruction-tuned without embedding freezing.

Model	SEA	AFR	Ind	Avg.
Gemma2-9B-FLAN	31.7	22.1	21.4	24.2
★Franken-Adapter	<b>40.4</b>	27.8	28.9	31.5
Gemma2-27B-FLAN	33.5	26.3	27.4	28.7
★Franken-Adapter	<b>44.9</b>	31.0	30.9	34.4
Gemma2-9B-IT <sup>†</sup>	40.4	28.6	33.0	33.8
★ Franken-Adapter	53.0	35.6	<b>39.4</b>	41.9
Gemma2-27B-IT <sup>†</sup>	44.4	34.1	37.6	38.4
★ Franken-Adapter	49.6	26.5	<b>42.7</b>	40.4
Gemma2-9B-Math	48.0	37.3	<b>35.2</b>	38.9
★ Franken-Adapter	62.1	<b>45.0</b>	34.8	44.2
Gemma2-27B-Math	49.8	35.4	<b>32.3</b>	37.5
★ Franken-Adapter	59.0	<b>39.7</b>	30.9	40.1

#### 3.5.1. LANGUAGE ADAPTATION RESULTS

Language Adaptation improves cross-lingual transfer. Figure 5 shows the absolute gains of language adaptation on Gemma2 models. When evaluating across three language groups, we observe that language adaptation consistently outperforms vanilla Gemma2 models, demonstrating a significant performance advantage. The performance gains are particularly more pronounced on medium and low-resource languages, and this trend becomes increasingly apparent as model size scales. Similar findings are observed for Aya23 and PaLM2, as presented in Appendix C.1.

Language Adaptation helps preserve LLMs' general knowledge. We evaluate whether language adaptation improves the transfer of English reasoning in LLMs to other languages. Table 1 shows LLMs with language adaptation consistently improves the mathematical reasoning ability across various low-resource languages. Compared to CALM (Bansal et al., 2024), a form of adapter enabling model composition, our method achieves more substantial improvements over PaLM2-S with only embedding tuning and incurring no extra inference costs.<sup>7</sup> Moreover, our approach shows superior performance (+4%) compared to PaLM2-S-NTL that was full-parameter tuned on NTL.<sup>8</sup>

<sup>&</sup>lt;sup>7</sup>Our approach, however, requires more training as embedding tuning must be repeated for different linguistic regions.

<sup>&</sup>lt;sup>8</sup>Both methods use the same training dataset. However, NTL training did not create region-specific models by splitting training

Task Type	HS		C	CLASSIF	ICATIO	N				Ge	NERAT	ION			
Eval. Metric	ENGLISI		ELEBE			SIB-200 Accuracy			ORES-2 ChrF++		XORQA-IN Token-F1		XSUM-IN ChrF		Avg.
Model		SEA	AFR	Ind	SEA	Afr	Ind	SEA	AFR	Ind	IND	En	Ind	En	
Gemma2-2B-FLAN	73.0           69.8           69.7	52.0	36.0	50.2	65.9	47.3	67.8	27.8	9.6	20.7	7.6	47.8	3.7	<b>36.6</b>	31.7
Gemma2-2B-FA		<u>62.0</u>	<u>40.2</u>	<u>54.4</u>	<u>72.9</u>	<b>57.9</b>	<u>70.5</u>	27.0	<u>11.0</u>	17.2	<u>8.6</u>	<u>54.1</u>	<u>6.6</u>	<u>34.1</u>	35.3
★ LoRA-Adapt		<b>63.3</b>	<b>43.7</b>	<b>55.8</b>	<b>73.5</b>	<u>47.8</u>	<b>70.7</b>	37.1	<b>18.3</b>	32.5	<b>9.8</b>	<b>60.5</b>	<b>9.9</b>	31.9	38.7
Gemma2-9B-FLAN	<b>83.5</b>	70.6	49.9	68.9	74.4	61.0	79.1	32.0	12.6	27.8	9.8	60.3	15.1	<b>37.5</b>	42.0
Gemma2-9B-FA	82.3	<u>78.1</u>	<u>57.5</u>	<u>71.2</u>	<b>78.6</b>	<u>68.8</u>	<u>79.8</u>	35.9	<u>16.5</u>	<u>31.4</u>	<b>12.5</b>	65.2	<u>15.2</u>	<u>37.1</u>	45.5
★ LoRA-Adapt	82.5	<b>78.4</b>	<b>60.2</b>	<b>73.1</b>	78.5	<b>69.2</b>	<b>80.1</b>	<b>40.0</b>	<b>25.6</b>	<b>40.5</b>	<u>12.1</u>	<u>64.1</u>	<b>17.4</b>	37.0	47.3
Gemma2-27B-FLAN	<b>84.3</b>	71.9	52.6	72.9	72.6	60.2	76.4	33.2	<u>15.2</u>	29.6	<b>20.4</b>	61.7	<u>15.0</u>	<b>37.6</b>	43.7
Gemma2-27B-FA	83.6	78.8	<u>56.3</u>	<u>73.1</u>	78.1	<u>66.1</u>	<u>78.5</u>	<u>33.7</u>	13.2	23.9	15.2	59.3	12.4	36.8	43.5
★ LoRA-Adapt	83.4	<b>79.5</b>	<b>60.4</b>	<b>74.3</b>	<b>79.5</b>	<b>68.3</b>	<b>80.0</b>	<b>42.5</b>	25.7	<b>40.6</b>	<u>16.4</u>	70.1	18.0	<u>36.9</u>	49.1

*Table 3.* Franken-Adapter performance with zero-shot prompting. The best and second-best results are marked in **bold** and <u>underlined</u>. Red values indicate instances where Franken-Adapter hurts the performance. English results are excluded when computing the average.

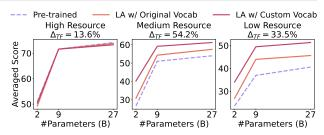
Overall, our results suggest that language adaptation offers an effective alternative to CALM and full-parameter tuning. We observe performance improvements with more modern models, with particularly pronounced gains in Gemma 2.

#### 3.5.2. FRANKEN-ADAPTER RESULTS

**Franken-Adapter enhances mathematical reasoning performance in target languages on the fly.** In Table 2, we show that Franken-Adapter consistently outperforms the instruction-tuned baseline for zero-shot evaluation on mathematical reasoning tasks, with an average improvement of up to 8% across 20 low-resource languages. Moreover, Franken-Adapter further advances performance by incorporating LLMs with enhanced mathematical reasoning ability (e.g., the IT models aligned via reinforcement learning).<sup>9</sup>

Franken-Adapter can also enhance the cross-lingual performance of LLMs instruction-tuned for reasoning. During the instruction-tuning stage (Figure 3 step 2(a)), we employ a mathematical instruction dataset, WebInstruct (Yue et al., 2024), for model training, and obtain the composed model by reusing the embeddings from the language adaptation stage. Table 2 shows Franken-Adapter consistently improves performance in target languages. These results underscore its versatility by facilitating cross-lingual transfer in models post-trained for a specific domain.

**Franken-Adapter is more effective for classification tasks.** As shown in Table 3, Franken-Adapter consistently improves the performance on classification tasks across all model sizes with up to 10% absolute gains. By contrast, for the generation tasks, the method's behavior is inconsistent, often leading to performance degradation. We attribute



*Figure 6.* Ablations on tokenizers for language adaptation. Macroaveraged scores on SEA subset of FLORES-200 and BELEBELE are reported.  $\Delta_{TF}$ : % tokenizer fertility reduction.

this phenomenon to intrinsic difficulty: classification tasks are generally easier as the solution space is typically small compared to generation tasks, making them more robust to embedding changes. However, the embedding layer is used for both text encoding and decoding in generation, and the auto-regressive generation paradigm makes the model sensitive to embedding changes due to error propagation accumulating over time steps.

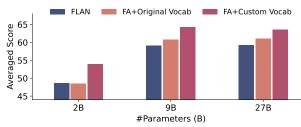
**LoRA-Adaptation connects both worlds.** In Table 3, we show that by applying cost-effective LoRA-Adaptation, the two components within the Franken-Adapter can cooperate better, leading to significant gains on generation tasks. This results in an average improvement of 5.4% on the largest 27B variant. The results demonstrate the practical use of our Franken-Adapter method for efficient zero-shot cross-lingual transfer of instruction-tuned LLMs. See Appendix C.2 and Table 6 for additional results on Aya23 and PaLM2. Furthermore, these improvements come at minimal cost on English proficiency (See Appendix B) and the same findings are observed for Aya23 *etc.* (See Table 6)

#### **3.6.** Ablation Analysis

**Customized vocabulary amplifies the benefits of training on multilingual data.** We decouple the effects of multilingual data in language adaptation from the change in vocabularies. Figure 6 shows that simple continued training on additional multilingual data with embedding tun-

data, potentially diminishing its effectiveness due to the curse of multilinguality (Conneau et al., 2020), which arises when a single model is trained on too many languages.

<sup>&</sup>lt;sup>9</sup>We observe LLMs generate Chain-of-Thought steps more often in English than in the question language, and we hypothesize that the customized embeddings in Franken-Adapter enable the model to better comprehend the questions.



*Figure 7.* Franken-Adapter result comparison when using original and customized tokenizers. The macro-averaged scores on SEA subset of BELEBELE, SIB-200 and FLORES-200 are reported.

Table 4. Comparing latency for using original and customized vocabularies in Franken-Adapter. The number of instances processed per second (i.e., prefilling) by Gemma2 are reported. We use the passages in BELEBELE for all SEA, AFR, and IND languages.

Size	Vocab	Hrl	Mrl	Lrl
2B	Original	59.1	55.6	57.1
	Custom	61.1 ↑3.38%	61.2 ↑10.07%	60.3 ↑5.60%
9B	Original	30.2	27.2	28.6
	Custom	33.8 ↑11.92%	33.3 ↑22.43%	32.1 ↑12.24%
27B	Original	17.1	15.0	16.0
	Custom	19.6 ↑14.62%	19.2 ↑28.0%	18.4 ↑15.0%

ing can significantly improve the performance in medium and low-resource languages, indicating LLMs are underfitting to these languages. Based on this, employing a customized vocabulary that is fairer to these languages (Figure 4) can amplify the benefits of embedding tuning on multilingual data. This enhanced learning process facilitates better knowledge acquisition (Zhang et al., 2022; Hofmann et al., 2022). Moreover, the improvements are more pronounced in smaller models, highlighting the importance of effective tokenization for these models to adapt well to lowresource languages. In addition, Figure 7 indicates that the importance of customized vocabulary is also apparent in the Franken-Adapter setting.

**Customized vocabulary improves latency.** We evaluate latency by measuring the number of texts processed per second by LLMs. We use the passages from all SEA, AFR, and IND languages in BELEBELE as test texts. For comparison, we test Franken-Adapter models integrated with embeddings trained using either the original Gemma2 tokenizer or our customized one. Table 4 shows that employing customized tokenizer consistently improves latency, particularly in MRLs and LRLs. This trend becomes increasingly pronounced as model size scales, highlighting the importance of customized tokenizers in achieving low-latency processing for long-tail languages in larger LLMs.

**Tokenization fertility is inversely correlated to downstream performance.** We study how tokenization fertility (the average number of tokens produced per word) affects the LLM's performance across languages. To ablate this effect, we generate several re-sampled replicates of our tokenizer training datasets with different levels of priority given

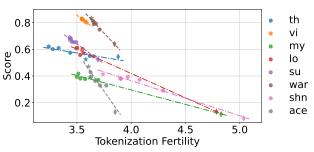


Figure 8. Correlation between the results of language adaptation on Gemma2-2B with tokenizer fertility. Normalized ChrF++ on FLORES-SEA is reported.  $\blacklozenge$  and  $\bigstar$  indicate the original and our customized tokenizers used in the other settings, respectively.

to high v.s. lower resource languages. Specifically, we use temperature sampling to manipulate the training sentences of each language for building different tokenizer training data, and train tokenizers with varying fertilities. We then do language adaptation for each of these tokenizers and analyze the downstream performance. As shown in Figure 8, we find that the performance is inversely correlated to tokenization fertility, but the correlation is not uniform across languages. Notably, slight reductions in fertility lead to significant performance improvements in low-resource languages (e.g., ACE) while high-resource languages are less sensitive to fertility changes. Furthermore, Latin-script languages generally benefit more from fertility reductions compared to those in non-Latin scripts. Please refer to Appendix Figure 17 which reports similar findings for PaLM2-XXS.

Pruning with extension outperforms other tokenizer construction methods. We study the impact of tokenizer construction methods on the performance of language adaptation. We compare our *Prune-with-Extension* method (§2.1) against two variants: 1) Scratch, which trains tokenizers from scratch on English and target languages; and 2) Extension, which appends target language tokens to existing tokenizers without pruning. This adds an additional of 34% embedding parameters. Figure 9 shows our Prune+Extension method achieves the best overall results. Notably, the performance differences on FLORES are minimal across the methods. We attribute this to the relatively lower intrinsic complexity of FLORES compared to BELEBELE that demands reasoning ability most likely transferred from English. This claim is supported by the substantial improvements in English on BELEBELE when switching to our approach that preserves original English tokens. Moreover, we observe that tokenizer built from scratch exhibits significantly fewer overlapping English tokens with the original tokenizer compared to the other methods. This signifies the importance of retaining English tokens to preserve pre-training knowledge, which is vital for the success of language adaptation.<sup>10</sup> Our

<sup>&</sup>lt;sup>10</sup>It's an open question of whether other facets of the tokenizer need to be retained to preserve other behaviours, e.g., markup tokens to facilitate code understanding.

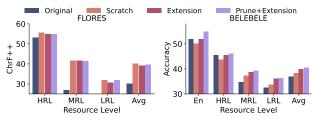


Figure 9. Ablations on tokenizer building methods. We report SEA language adaptation on Gemma 2-2B.

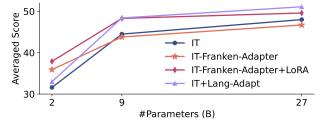


Figure 10. Comparing applying language adaptation and Franken-Adapter on Gemma2-IT models. The averaged scores in five evaluation benchmarks (Table 3) are reported.

method also surpasses *Extension*, indicating that removing irrelevant tokens is beneficial while avoid introducing extra parameters.<sup>11</sup>

Language Adaptation on IT LLMs represents a viable alternative to Franken-Adapter. LLMs are typically released in both pre-trained (PT) and instruct (IT) versions. These versions provide two distinct pathways for achieving zero-shot cross lingual transfer: 1) employing our Franken-Adapter pipeline, which uses the PT model for language adaptation and subsequently integrates the new embeddings into the IT model through LoRA-Adaptation; 2) employing the IT+Lang-Adapt approach, which performs one-step language adaptation directly on IT model with the same training costs as on PT model. Figure 10 shows a comparison of these two strategies. Our analysis reveals that for smaller model sizes, Franken-Adapter outperforms IT+Lang-Adapt in downstream tasks. However, as model size increases, IT+Lang-Adapt emerges as the more effective solution. Overall, the IT+Lang-Adapt method provides a highly effective alternative to Franken-Adapter for zero-shot crosslingual transfer involving a single model. However, when dealing with multiple IT models derived from a common PT model, Franken-Adapter offers greater modularity by avoiding costly embedding tuning across individual models.

## 4. Related Work

Language Adaptation of LLMs. Progress in LLMs have been dominated by English and other high-resource languages. A growing body of research has shown progress in extending the applicability of LLMs to a broader range of

languages. These methods typically involve continued pretraining on additional monolingual data (Cui et al., 2024; Zhao et al., 2024a) or multilingual instruction-tuning on synthetic data (Chen et al., 2024; Üstün et al., 2024; Aryabumi et al., 2024). Notably, such efforts primarily focus on monolingual transfer or the multilingual adaptation of a few highresource languages. Furthermore, these techniques often rely on computationally expensive full-parameter tuning, a strategy that tends to cause adapted LLMs to lose previously acquired knowledge due to catastrophic forgetting. Bansal et al. (2024) augments an LLM with a smaller multilingualspecialized LLM by introducing a limited set of trainable parameters, yielding improved language adaptation while retaining general pre-trained knowledge. In contrast, we demonstrate that embedding tuning with additional multilingual data is sufficient for adapting LLMs to massive languages and creating customized vocabularies tailored to these languages can further enhance cross-lingual transfer.

**Efficient Methods for Cross-Lingual Transfer.** Diverse approaches have been proposed to efficiently adapt pretrained LMs to new languages. These methods include using adapters (Pfeiffer et al., 2020; 2022; Yong et al., 2023; Liu et al., 2022) and sparse fine-tuning (Ansell et al., 2022). While effective, such parameter-efficient methods have been shown to be less effective in acquiring new knowledge (Biderman et al., 2024). Embedding surgery, on the other hand, has proven highly effective for adapting PLMs between languages while keeping the transformer body untouched (Artetxe et al., 2020; de Vries & Nissim, 2021; Marchisio et al., 2023; Chen et al., 2023). However, its application has been limited to encoder-only PLMs and constrained by monolingual transfer, where one embedding is created per target language. Our Franken-Adapter approach builds upon this idea but differs significantly in that: we demonstrate its effectiveness with more powerful decoder-only LLMs for much wider range of tasks requiring different skill sets, and extend its capability to support massive cross-lingual transfer, enabling adaptation to a broader range of long-tail languages with a single embedding.

## 5. Conclusion

In this work, we introduce Franken-Adapter, a novel approach that facilitates efficient zero-shot cross-lingual transfer across a wide range of languages with embedding surgery. Our empirical findings reveal that embedding tuning on multilingual data suffices for the effective language adaptation of LLMs. Moreover, this adaptation can be further optimized through the implementation of customized vocabularies tailored to target languages. We also highlight the adaptability of these embeddings, which can be integrated into any instruction-tuned LLMs to enable cross-lingual transfer with minimal training costs.

<sup>&</sup>lt;sup>11</sup>We suspect large vocabulary could increase ambiguity in output softmax. Evidence also reveals that large vocabularies are not optimal for smaller LLMs (Tao et al., 2024).

## **Impact Statement**

This work presents novel insights into the language adaptation and cross-lingual transfer of LLMs, which have the potential to change the ways in which LLMs are trained and adapted to new languages. We believe Franken-Adapter can serve as a versatile modular framework to expand the capabilities of LLMs beyond language, such as domain adaptations for enhanced coding and mathematical skills. There might also be safety concerns arising from the disruption of alignment abilities due to the changes to the embeddings, and how to align the model effectively and efficiently to reject unsafe queries after the Franken-Adapter pipeline which would need to be carefully addressed.

### Acknowledgment

The authors would thank Isaac Caswell for the valuable comments and feedback. The authors would also thank Daniel Formoso for helping support the research.

### References

- Adelani, D., Liu, H., Shen, X., Vassilyev, N., Alabi, J., Mao, Y., Gao, H., and Lee, E.-S. SIB-200: A simple, inclusive, and big evaluation dataset for topic classification in 200+ languages and dialects. In Graham, Y. and Purver, M. (eds.), *Proceedings of the 18th Conference of the European Chapter of the Association for Computational Linguistics (Volume 1: Long Papers)*, pp. 226–245, St. Julian's, Malta, March 2024. Association for Computational Linguistics. URL https: //aclanthology.org/2024.eacl-long.14.
- Ahia, O., Kumar, S., Gonen, H., Kasai, J., Mortensen, D., Smith, N., and Tsvetkov, Y. Do all languages cost the same? tokenization in the era of commercial language models. In Bouamor, H., Pino, J., and Bali, K. (eds.), *Proceedings of the 2023 Conference on Empirical Methods in Natural Language Processing*, pp. 9904–9923, Singapore, December 2023. Association for Computational Linguistics. doi: 10.18653/v1/2023.emnlp-main. 614. URL https://aclanthology.org/2023. emnlp-main.614.
- Ahuja, K., Diddee, H., Hada, R., Ochieng, M., Ramesh, K., Jain, P., Nambi, A., Ganu, T., Segal, S., Ahmed, M., Bali, K., and Sitaram, S. MEGA: Multilingual evaluation of generative AI. In Bouamor, H., Pino, J., and Bali, K. (eds.), *Proceedings of the 2023 Conference on Empirical Methods in Natural Language Processing*, pp. 4232–4267, Singapore, December 2023. Association for Computational Linguistics. doi: 10.18653/v1/2023. emnlp-main.258. URL https://aclanthology.org/2023.emnlp-main.258.

Anil, R. et al. Palm 2 technical report, 2023.

- Anil, R. et al. Gemini: A family of highly capable multimodal models, 2024. URL https://arxiv.org/ abs/2312.11805.
- Ansell, A., Ponti, E., Korhonen, A., and Vulić, I. Composable sparse fine-tuning for cross-lingual transfer. In *Proceedings of the 60th Annual Meeting of the Association for Computational Linguistics (Volume 1: Long Papers)*, pp. 1778–1796, Dublin, Ireland, May 2022. Association for Computational Linguistics. doi: 10.18653/v1/2022. acl-long.125. URL https://aclanthology.org/2022.acl-long.125.
- Artetxe, M., Ruder, S., and Yogatama, D. On the crosslingual transferability of monolingual representations. In *Proceedings of the 58th Annual Meeting of the Association for Computational Linguistics*, pp. 4623–4637, Online, July 2020. Association for Computational Linguistics. doi: 10.18653/v1/2020.acl-main.421. URL https: //aclanthology.org/2020.acl-main.421.
- Aryabumi, V., Dang, J., Talupuru, D., Dash, S., Cairuz, D., Lin, H., Venkitesh, B., Smith, M., Campos, J. A., Tan, Y. C., Marchisio, K., Bartolo, M., Ruder, S., Locatelli, A., Kreutzer, J., Frosst, N., Gomez, A., Blunsom, P., Fadaee, M., Üstün, A., and Hooker, S. Aya 23: Open weight releases to further multilingual progress, 2024.
- Bandarkar, L., Liang, D., Muller, B., Artetxe, M., Shukla, S. N., Husa, D., Goyal, N., Krishnan, A., Zettlemoyer, L., and Khabsa, M. The belebele benchmark: a parallel reading comprehension dataset in 122 language variants. In Ku, L.-W., Martins, A., and Srikumar, V. (eds.), Proceedings of the 62nd Annual Meeting of the Association for Computational Linguistics (Volume 1: Long Papers), pp. 749–775, Bangkok, Thailand, August 2024. Association for Computational Linguistics. doi: 10.18653/v1/2024.acl-long.44. URL https:// aclanthology.org/2024.acl-long.44.
- Bansal, R., Samanta, B., Dalmia, S., Gupta, N., Ganapathy, S., Bapna, A., Jain, P., and Talukdar, P. LLM augmented LLMs: Expanding capabilities through composition. In *The Twelfth International Conference on Learning Representations*, 2024. URL https://openreview. net/forum?id=jjA401vJRz.
- Bapna, A., Caswell, I., Kreutzer, J., Firat, O., van Esch, D., Siddhant, A., Niu, M., Baljekar, P., Garcia, X., Macherey, W., Breiner, T., Axelrod, V., Riesa, J., Cao, Y., Chen, M. X., Macherey, K., Krikun, M., Wang, P., Gutkin, A., Shah, A., Huang, Y., Chen, Z., Wu, Y., and Hughes, M. Building machine translation systems for the next thousand languages, 2022.

- Biderman, D., Portes, J., Ortiz, J. J. G., Paul, M., Greengard, P., Jennings, C., King, D., Havens, S., Chiley, V., Frankle, J., Blakeney, C., and Cunningham, J. P. LoRA learns less and forgets less. *Transactions on Machine Learning Research*, 2024. ISSN 2835-8856. URL https:// openreview.net/forum?id=aloEru2qCG. Featured Certification.
- Bisk, Y., Zellers, R., Bras, R. L., Gao, J., and Choi, Y. Piqa: Reasoning about physical commonsense in natural language, 2019.
- Brown, T., Mann, B., Ryder, N., Subbiah, M., Kaplan, J. D., Dhariwal, P., Neelakantan, A., Shyam, P., Sastry, G., Askell, A., Agarwal, S., Herbert-Voss, A., Krueger, G., Henighan, T., Child, R., Ramesh, A., Ziegler, D., Wu, J., Winter, C., Hesse, C., Chen, M., Sigler, E., Litwin, M., Gray, S., Chess, B., Clark, J., Berner, C., McCandlish, S., Radford, A., Sutskever, I., and Amodei, D. Language models are few-shot learners. In Larochelle, H., Ranzato, M., Hadsell, R., Balcan, M., and Lin, H. (eds.), Advances in Neural Information Processing Systems, volume 33, pp. 1877-1901. Curran Associates, Inc., 2020. URL https://proceedings.neurips. cc/paper\_files/paper/2020/file/ 1457c0d6bfcb4967418bfb8ac142f64a-Paper. pdf.
- Caswell, I., Breiner, T., van Esch, D., and Bapna, A. Language ID in the wild: Unexpected challenges on the path to a thousand-language web text corpus. In *Proceedings* of the 28th International Conference on Computational Linguistics, pp. 6588–6608, Barcelona, Spain (Online), December 2020. International Committee on Computational Linguistics. doi: 10.18653/v1/2020.coling-main. 579. URL https://aclanthology.org/2020. coling-main.579.
- Chen, P., Ji, S., Bogoychev, N., Kutuzov, A., Haddow, B., and Heafield, K. Monolingual or multilingual instruction tuning: Which makes a better alpaca. In Graham, Y. and Purver, M. (eds.), *Findings of the Association for Computational Linguistics: EACL 2024*, pp. 1347–1356, St. Julian's, Malta, March 2024. Association for Computational Linguistics. URL https://aclanthology. org/2024.findings-eacl.90.
- Chen, Y., Marchisio, K., Raileanu, R., Adelani, D. I., Stenetorp, P., Riedel, S., and Artetxe, M. Improving language plasticity via pretraining with active forgetting. In *Thirty*seventh Conference on Neural Information Processing Systems, 2023. URL https://openreview.net/ forum?id=jvEbQBxd8X.
- Chung, H. W., Garcia, X., Roberts, A., Tay, Y., Firat, O., Narang, S., and Constant, N. Unimax: Fairer and more

effective language sampling for large-scale multilingual pretraining. In *The Eleventh International Conference on Learning Representations*, 2023. URL https:// openreview.net/forum?id=kXwdLlcWOAi.

- Clark, C., Lee, K., Chang, M.-W., Kwiatkowski, T., Collins, M., and Toutanova, K. BoolQ: Exploring the surprising difficulty of natural yes/no questions. In Proceedings of the 2019 Conference of the North American Chapter of the Association for Computational Linguistics: Human Language Technologies, Volume 1 (Long and Short Papers), pp. 2924–2936, Minneapolis, Minnesota, June 2019. Association for Computational Linguistics. doi: 10.18653/v1/N19-1300. URL https: //aclanthology.org/N19-1300.
- Clark, P., Cowhey, I., Etzioni, O., Khot, T., Sabharwal, A., Schoenick, C., and Tafjord, O. Think you have solved question answering? try arc, the ai2 reasoning challenge, 2018. URL https://arxiv.org/abs/ 1803.05457.
- Cobbe, K., Kosaraju, V., Bavarian, M., Chen, M., Jun, H., Kaiser, L., Plappert, M., Tworek, J., Hilton, J., Nakano, R., Hesse, C., and Schulman, J. Training verifiers to solve math word problems, 2021. URL https://arxiv. org/abs/2110.14168.
- Conneau, A., Khandelwal, K., Goyal, N., Chaudhary, V., Wenzek, G., Guzmán, F., Grave, E., Ott, M., Zettlemoyer, L., and Stoyanov, V. Unsupervised cross-lingual representation learning at scale. In *Proceedings of the 58th Annual Meeting of the Association for Computational Linguistics*, pp. 8440–8451, Online, July 2020. Association for Computational Linguistics. doi: 10.18653/v1/ 2020.acl-main.747. URL https://aclanthology. org/2020.acl-main.747.
- Costa-jussà, M. R. et al. No language left behind: Scaling human-centered machine translation, 2022. URL https: //arxiv.org/abs/2207.04672.
- Cui, Y., Yang, Z., and Yao, X. Efficient and effective text encoding for chinese llama and alpaca, 2024. URL https://arxiv.org/abs/2304.08177.
- de Vries, W. and Nissim, M. As good as new. how to successfully recycle English GPT-2 to make models for other languages. In *Findings of the Association for Computational Linguistics: ACL-IJCNLP 2021*, pp. 836–846, Online, August 2021. Association for Computational Linguistics. doi: 10.18653/v1/2021.findings-acl. 74. URL https://aclanthology.org/2021.findings-acl.74.
- Dua, D., Wang, Y., Dasigi, P., Stanovsky, G., Singh, S., and Gardner, M. DROP: A reading comprehension

benchmark requiring discrete reasoning over paragraphs. In Proceedings of the 2019 Conference of the North American Chapter of the Association for Computational Linguistics: Human Language Technologies, Volume 1 (Long and Short Papers), pp. 2368–2378, Minneapolis, Minnesota, June 2019. Association for Computational Linguistics. doi: 10.18653/v1/N19-1246. URL https://aclanthology.org/N19-1246.

- Dubey, A. et al. The llama 3 herd of models, 2024. URL https://arxiv.org/abs/2407.21783.
- Fujii, K., Nakamura, T., Loem, M., Iida, H., Ohi, M., Hattori, K., Shota, H., Mizuki, S., Yokota, R., and Okazaki, N. Continual pre-training for cross-lingual LLM adaptation: Enhancing japanese language capabilities. In *First Conference on Language Modeling*, 2024. URL https: //openreview.net/forum?id=TQdd1VhWbe.
- Gage, P. A new algorithm for data compression. *C Users J.*, 12(2):23–38, February 1994. ISSN 0898-9788.
- Garcia, X., Constant, N., Parikh, A., and Firat, O. Towards continual learning for multilingual machine translation via vocabulary substitution. In *Proceedings of the 2021 Conference of the North American Chapter of the Association for Computational Linguistics: Human Language Technologies*, pp. 1184–1192, Online, June 2021. Association for Computational Linguistics. doi: 10.18653/v1/2021.naacl-main.93. URL https: //aclanthology.org/2021.naacl-main.93.
- Gee, L., Zugarini, A., Rigutini, L., and Torroni, P. Fast vocabulary transfer for language model compression. In *Proceedings of the 2022 Conference on Empirical Methods in Natural Language Processing: Industry Track*, pp. 409–416, Abu Dhabi, UAE, December 2022. Association for Computational Linguistics. doi: 10.18653/v1/2022. emnlp-industry.41. URL https://aclanthology. org/2022.emnlp-industry.41.
- Goyal, N., Gao, C., Chaudhary, V., Chen, P.-J., Wenzek, G., Ju, D., Krishnan, S., Ranzato, M., Guzmán, F., and Fan, A. The Flores-101 evaluation benchmark for low-resource and multilingual machine translation. *Transactions of the Association for Computational Linguistics*, 10:522– 538, 2022. doi: 10.1162/tacl\_a\_00474. URL https: //aclanthology.org/2022.tacl-1.30.
- Hendrycks, D., Burns, C., Basart, S., Zou, A., Mazeika, M., Song, D., and Steinhardt, J. Measuring massive multitask language understanding. In *International Conference* on Learning Representations, 2021. URL https:// openreview.net/forum?id=d7KBjmI3GmQ.
- Hofmann, V., Schuetze, H., and Pierrehumbert, J. An embarrassingly simple method to mitigate undesirable prop-

erties of pretrained language model tokenizers. In *Proceedings of the 60th Annual Meeting of the Association for Computational Linguistics (Volume 2: Short Papers)*, pp. 385–393, Dublin, Ireland, May 2022. Association for Computational Linguistics. doi: 10.18653/v1/2022. acl-short.43. URL https://aclanthology.org/2022.acl-short.43.

- Hu, E. J., yelong shen, Wallis, P., Allen-Zhu, Z., Li, Y., Wang, S., Wang, L., and Chen, W. LoRA: Low-rank adaptation of large language models. In *International Conference on Learning Representations*, 2022. URL https: //openreview.net/forum?id=nZeVKeeFYf9.
- Kingma, D. P. and Ba, J. Adam: A method for stochastic optimization, 2014.
- Liang, D., Gonen, H., Mao, Y., Hou, R., Goyal, N., Ghazvininejad, M., Zettlemoyer, L., and Khabsa, M. XLM-V: Overcoming the vocabulary bottleneck in multilingual masked language models. In Bouamor, H., Pino, J., and Bali, K. (eds.), *Proceedings of the 2023 Conference on Empirical Methods in Natural Language Processing*, pp. 13142–13152, Singapore, December 2023. Association for Computational Linguistics. doi: 10.18653/v1/2023.emnlp-main.813. URL https:// aclanthology.org/2023.emnlp-main.813.
- Liu, H., Tam, D., Mohammed, M., Mohta, J., Huang, T., Bansal, M., and Raffel, C. Few-shot parameter-efficient fine-tuning is better and cheaper than in-context learning. In Oh, A. H., Agarwal, A., Belgrave, D., and Cho, K. (eds.), *Advances in Neural Information Processing Systems*, 2022. URL https://openreview.net/ forum?id=rBCvMG-JsPd.
- Luo, Y., Yang, Z., Meng, F., Li, Y., Zhou, J., and Zhang, Y. An empirical study of catastrophic forgetting in large language models during continual fine-tuning, 2024. URL https://arxiv.org/abs/2308.08747.
- Marchisio, K., Lewis, P., Chen, Y., and Artetxe, M. Mini-model adaptation: Efficiently extending pretrained models to new languages via aligned shallow training. In *Findings of the Association for Computational Linguistics: ACL 2023*, pp. 5474–5490, Toronto, Canada, July 2023. Association for Computational Linguistics. doi: 10.18653/v1/2023.findings-acl. 338. URL https://aclanthology.org/2023. findings-acl.338.
- Muennighoff, N., Wang, T., Sutawika, L., Roberts, A., Biderman, S., Le Scao, T., Bari, M. S., Shen, S., Yong, Z. X., Schoelkopf, H., Tang, X., Radev, D., Aji, A. F., Almubarak, K., Albanie, S., Alyafeai, Z., Webson, A., Raff, E., and Raffel, C. Crosslingual generalization through multitask finetuning. In *Proceedings of the 61st*

Annual Meeting of the Association for Computational Linguistics (Volume 1: Long Papers), pp. 15991–16111, Toronto, Canada, July 2023. Association for Computational Linguistics. doi: 10.18653/v1/2023.acl-long. 891. URL https://aclanthology.org/2023. acl-long.891.

- Pfeiffer, J., Vulić, I., Gurevych, I., and Ruder, S. MAD-X: An Adapter-Based Framework for Multi-Task Cross-Lingual Transfer. In *Proceedings of the 2020 Conference on Empirical Methods in Natural Language Processing (EMNLP)*, pp. 7654–7673, Online, November 2020. Association for Computational Linguistics. doi: 10.18653/v1/2020.emnlp-main.617. URL https:// aclanthology.org/2020.emnlp-main.617.
- Pfeiffer, J., Vulić, I., Gurevych, I., and Ruder, S. UNKs everywhere: Adapting multilingual language models to new scripts. In *Proceedings of the 2021 Conference* on Empirical Methods in Natural Language Processing, pp. 10186–10203, Online and Punta Cana, Dominican Republic, November 2021. Association for Computational Linguistics. doi: 10.18653/v1/2021.emnlp-main. 800. URL https://aclanthology.org/2021. emnlp-main.800.
- Pfeiffer, J., Goyal, N., Lin, X., Li, X., Cross, J., Riedel, S., and Artetxe, M. Lifting the curse of multilinguality by pretraining modular transformers. In *Proceedings of the 2022 Conference of the North American Chapter of the Association for Computational Linguistics: Human Language Technologies*, pp. 3479–3495, Seattle, United States, July 2022. Association for Computational Linguistics. doi: 10.18653/v1/2022.naacl-main.255. URL https:// aclanthology.org/2022.naacl-main.255.
- Riviere, M. et al. Gemma 2: Improving open language models at a practical size, 2024.
- Robinson, N., Ogayo, P., Mortensen, D. R., and Neubig, G. ChatGPT MT: Competitive for high- (but not low-) resource languages. In Koehn, P., Haddow, B., Kocmi, T., and Monz, C. (eds.), *Proceedings of the Eighth Conference on Machine Translation*, pp. 392–418, Singapore, December 2023. Association for Computational Linguistics. doi: 10.18653/v1/2023.wmt-1.40. URL https: //aclanthology.org/2023.wmt-1.40.
- Sakaguchi, K., Bras, R. L., Bhagavatula, C., and Choi, Y. Winogrande: an adversarial winograd schema challenge at scale. *Commun. ACM*, 64(9):99–106, August 2021. ISSN 0001-0782. doi: 10.1145/3474381. URL https: //doi.org/10.1145/3474381.
- Sennrich, R., Haddow, B., and Birch, A. Neural machine translation of rare words with subword units. In *Proceedings of the 54th Annual Meeting of the Association*

for Computational Linguistics (Volume 1: Long Papers), pp. 1715–1725, Berlin, Germany, August 2016. Association for Computational Linguistics. doi: 10.18653/v1/ P16-1162. URL https://aclanthology.org/ P16-1162.

- Shi, F., Suzgun, M., Freitag, M., Wang, X., Srivats, S., Vosoughi, S., Chung, H. W., Tay, Y., Ruder, S., Zhou, D., Das, D., and Wei, J. Language models are multilingual chain-of-thought reasoners. In *The Eleventh International Conference on Learning Representations*, 2023. URL https://openreview.net/forum? id=fR3wGCk-IXp.
- Shi, H., Xu, Z., Wang, H., Qin, W., Wang, W., Wang, Y., Wang, Z., Ebrahimi, S., and Wang, H. Continual learning of large language models: A comprehensive survey, 2024. URL https://arxiv.org/abs/2404.16789.
- Singh, H., Gupta, N., Bharadwaj, S., Tewari, D., and Talukdar, P. IndicGenBench: A multilingual benchmark to evaluate generation capabilities of LLMs on Indic languages. In Ku, L.-W., Martins, A., and Srikumar, V. (eds.), Proceedings of the 62nd Annual Meeting of the Association for Computational Linguistics (Volume 1: Long Papers), pp. 11047–11073, Bangkok, Thailand, August 2024. Association for Computational Linguistics. doi: 10.18653/v1/2024.acl-long.595. URL https: //aclanthology.org/2024.acl-long.595.
- Tang, T., Luo, W., Huang, H., Zhang, D., Wang, X., Zhao, X., Wei, F., and Wen, J.-R. Language-specific neurons: The key to multilingual capabilities in large language models. In Ku, L.-W., Martins, A., and Srikumar, V. (eds.), *Proceedings of the 62nd Annual Meeting of the Association for Computational Linguistics (Volume 1: Long Papers)*, pp. 5701–5715, Bangkok, Thailand, August 2024. Association for Computational Linguistics. doi: 10.18653/v1/2024.acl-long.309. URL https://aclanthology.org/2024.acl-long.309.
- Tao, C., Liu, Q., Dou, L., Muennighoff, N., Wan, Z., Luo, P., Lin, M., and Wong, N. Scaling laws with vocabulary: Larger models deserve larger vocabularies. In *The Thirty-eighth Annual Conference on Neural Information Processing Systems*, 2024. URL https: //openreview.net/forum?id=sKCKPr8cRL.
- Tay, Y., Dehghani, M., Tran, V. Q., Garcia, X., Wei, J., Wang, X., Chung, H. W., Bahri, D., Schuster, T., Zheng, S., Zhou, D., Houlsby, N., and Metzler, D. UL2: Unifying language learning paradigms. In *The Eleventh International Conference on Learning Representations*, 2023. URL https://openreview.net/forum? id=6ruVLB727MC.

- Üstün, A., Aryabumi, V., Yong, Z., Ko, W.-Y., D'souza, D., Onilude, G., Bhandari, N., Singh, S., Ooi, H.-L., Kayid, A., Vargus, F., Blunsom, P., Longpre, S., Muennighoff, N., Fadaee, M., Kreutzer, J., and Hooker, S. Aya model: An instruction finetuned open-access multilingual language model. In Ku, L.-W., Martins, A., and Srikumar, V. (eds.), *Proceedings of the 62nd Annual Meeting of the Association for Computational Linguistics (Volume 1: Long Papers)*, pp. 15894–15939, Bangkok, Thailand, August 2024. Association for Computational Linguistics. doi: 10.18653/v1/2024.acl-long.845. URL https: //aclanthology.org/2024.acl-long.845.
- Wei, J., Bosma, M., Zhao, V., Guu, K., Yu, A. W., Lester, B., Du, N., Dai, A. M., and Le, Q. V. Finetuned language models are zero-shot learners. In *International Conference on Learning Representations*, 2022. URL https: //openreview.net/forum?id=gEZrGCozdqR.
- Wendler, C., Veselovsky, V., Monea, G., and West, R. Do llamas work in English? on the latent language of multilingual transformers. In Ku, L.-W., Martins, A., and Srikumar, V. (eds.), *Proceedings of the 62nd Annual Meeting* of the Association for Computational Linguistics (Volume 1: Long Papers), pp. 15366–15394, Bangkok, Thailand, August 2024. Association for Computational Linguistics. doi: 10.18653/v1/2024.acl-long.820. URL https: //aclanthology.org/2024.acl-long.820.
- Xue, L., Constant, N., Roberts, A., Kale, M., Al-Rfou, R., Siddhant, A., Barua, A., and Raffel, C. mT5: A massively multilingual pre-trained text-to-text transformer. In *Proceedings of the 2021 Conference of the North American Chapter of the Association for Computational Linguistics: Human Language Technologies*, pp. 483–498, Online, June 2021. Association for Computational Linguistics. doi: 10.18653/v1/2021.naacl-main.41. URL https: //aclanthology.org/2021.naacl-main.41.
- Yang, A. et al. Qwen2 technical report, 2024. URL https: //arxiv.org/abs/2407.10671.
- Yong, Z. X., Schoelkopf, H., Muennighoff, N., Aji, A. F., Adelani, D. I., Almubarak, K., Bari, M. S., Sutawika, L., Kasai, J., Baruwa, A., Winata, G., Biderman, S., Raff, E., Radev, D., and Nikoulina, V. BLOOM+1: Adding language support to BLOOM for zero-shot prompting. In *Proceedings of the 61st Annual Meeting of the Association for Computational Linguistics (Volume 1: Long Papers)*, pp. 11682–11703, Toronto, Canada, July 2023. Association for Computational Linguistics. doi: 10.18653/v1/2023.acl-long.653. URL https: //aclanthology.org/2023.acl-long.653.
- Yue, X., Zheng, T., Zhang, G., and Chen, W. MAmmoTH2: Scaling instructions from the web. In *The Thirty-eighth*

Annual Conference on Neural Information Processing Systems, 2024. URL https://openreview.net/ forum?id=yVu5dnPlqA.

- Zellers, R., Holtzman, A., Bisk, Y., Farhadi, A., and Choi, Y. HellaSwag: Can a machine really finish your sentence? In *Proceedings of the 57th Annual Meeting of the Association for Computational Linguistics*, pp. 4791– 4800, Florence, Italy, July 2019. Association for Computational Linguistics. doi: 10.18653/v1/P19-1472. URL https://aclanthology.org/P19-1472.
- Zhang, S., Chaudhary, V., Goyal, N., Cross, J., Wenzek, G., Bansal, M., and Guzman, F. How robust is neural machine translation to language imbalance in multilingual tokenizer training? In *Proceedings* of the 15th biennial conference of the Association for Machine Translation in the Americas (Volume 1: Research Track), pp. 97–116, Orlando, USA, September 2022. Association for Machine Translation in the Americas. URL https://aclanthology.org/2022. amta-research.8.
- Zhao, J., Zhang, Z., Gao, L., Zhang, Q., Gui, T., and Huang, X. Llama beyond english: An empirical study on language capability transfer, 2024a. URL https: //arxiv.org/abs/2401.01055.
- Zhao, Y., Zhang, W., Chen, G., Kawaguchi, K., and Bing, L. How do large language models handle multilingualism? In *The Thirty-eighth Annual Conference on Neural Information Processing Systems*, 2024b. URL https: //openreview.net/forum?id=ctXY0oAgRy.
- Zheng, W., Pan, W., Xu, X., Qin, L., Yue, L., and Zhou, M. Breaking language barriers: Cross-lingual continual pretraining at scale. In Al-Onaizan, Y., Bansal, M., and Chen, Y.-N. (eds.), Proceedings of the 2024 Conference on Empirical Methods in Natural Language Processing, pp. 7725–7738, Miami, Florida, USA, November 2024. Association for Computational Linguistics. URL https:// aclanthology.org/2024.emnlp-main.441.

## **Overview of Appendix**

Our supplementary includes the following sections:

- Section A: Experimental Settings, including implementation details for training and evaluation.
- Section B: Detailed result comparison between instruction-tuned models and Franken-Adapter in English tasks.
- Section C: Additional Language Adaptation and Franken-Adapter results on PaLM2, Aya23 and Gemma2-IT models.
- Section D: Results of the continued pre-training baseline for language adaptation.
- Section E: Supplementary analysis including additional data ablations.
- Section F: Results by language for both language adaptation and Franken-Adapter.

### **A. Experimental Settings**

#### A.1. Training Details

For language adaptation, we use a constant learning rate of  $1 \times 10^{-4}$  for PaLM2 and  $1 \times 10^{-5}$  for Gemma2 and Aya23 with the Adam optimizer (Kingma & Ba, 2014). The embeddings are trained on a total of 200B tokens,<sup>12</sup> with each batch consisting of examples packed to a maximum sequence length of 2K for PaLM2 and 8K for Gemma2 and Aya23. We pre-train the model using the UL2 objectives (Tay et al., 2023) for PaLM2 and causal language modeling objectives for Gemma2 and Aya23. Language adaptation consumes up to 256 TPU-v5 chips for the largest Gemma2-27B and Aya23-35B models. The batch size is selected based on the model size and computing resources we have, with batch sizes of 256, 128, and 64 assigned to the Gemma 2-2B, 9B, and 27B models, respectively. A similar strategy is applied to the Aya23 models. For PaLM2 models, we use the same batch size of 2048 for all variants. We choose the best checkpoint based on the performance of FLORES-200 development sets corresponding to each target language group. The training time varies with model size, where smaller models complete training within 24 hours while larger models require up to 1 week to finish.

We instruction-tune the transformer body of LLMs on  $\mathcal{D}_{it}$ using the same hyper-parameter setting to obtain XX-FLAN, where we sample up to 200M instances from the FLAN mixture to construct  $\mathcal{D}_{it}$ . We use early stopping to select the best model based on the performance on MMLU (Hendrycks et al., 2021) and assemble it with customized embedding to obtain XX-FA. We observe all LLMs converge fast, as indicated by the average performance on MMLU. In most cases, training is completed within 24 hours. *Table 5.* Prompt templates used in each of the evaluation dataset. For few-shot evaluation, n-shot examples have the same format as the last test instance, which comes after the preamble but before the test instances.

Dataset	Prompt
BeleBele	The following are multiple choice questions (with answers). Passage: [Target Language Passage] Question: [Target Language Question] (A) [Choice A] (B) [Choice B] (C) [Choice C] (D) [Choice D] Answer:
SIB-200	[News Article in Target Language] Question: What label best describes this news article? (A) science/technology (B) travel (C) poli- tics (D) sports (E) health (F) entertainment (G) geography Answer:
FLORES-200	Translate this from English to [Target Lan- guage Name]: English: [Sentence in English] [Target Language Name]:
XSum-In	I will first show a news article in English and then provide a one sentence summary of it in [Target Language Name]. Summarize the following article: [Article in English] Summary in [Target Language Name]:
XorQA-In	Generate an answer in [Target Language Name/English] for the question based on the given passage: [Passage in English] Q: [Question in Target Language] A:
GSM8K-NTL	Q: [Question in Target Language] A: [Let's think step by step.]

For LoRA-Adaptation, we add LoRA weights to the selfattention module of all transformer layers with a LoRA rank of 64 and exclusively optimize these weights.<sup>13</sup> We use a learning rate of  $5 \times 10^{-6}$  for all models with 10% steps of warm-up. Analogous to embedding tuning, the FLORES-200 development set is used for model selection. The training process is computationally efficient, completing within 12 hours even for the largest model.

#### A.2. Evaluation Details

We use the prompt formats listed in Table 5 for evaluation. For generation tasks, greedy decoding is employed with a maximum sequence length of 256 tokens. For classification tasks, we calculate the logits of each available option (e.g.,

<sup>&</sup>lt;sup>12</sup>English accounts for 30.8% of the tokens.

<sup>&</sup>lt;sup>13</sup>This adds less than 1% parameters.

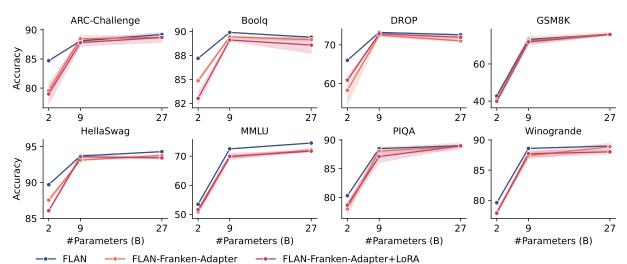


Figure 11. Performance on English tasks. For Franken-Adapter methods, we present the averaged performance with variances across three embeddings (i.e., SEA, AFR, IND). Shading indicates the standard deviations measured over three embeddings.

(A), (B)) and select the option with the highest score as the predicted answer.

For evaluating models in Figure 2, we use the same prompt formats shown in Table 5 for Aya23-35B (Aryabumi et al., 2024), BLOOMZ-7B (Muennighoff et al., 2023), and Qwen2.5-32B-IT (Yang et al., 2024). We collect evaluation results of ChatGPT-3.5-Turbo from different papers: FLORES-200 from Robinson et al. (2023), SIB-200 from Adelani et al. (2024), BELEBELE from Bandarkar et al. (2024),<sup>14</sup> and XORQA-IN and XSUM-IN from Singh et al. (2024).<sup>15</sup> We use the officially-released translations<sup>16</sup> for obtaining the results in NLLB-54B-MOE (Costa-jussà et al., 2022).<sup>17</sup>

## **B.** Details on English Benchmarking

For benchmarking performance in English, we choose ARC-Challenge (Clark et al., 2018), Boolq (Clark et al., 2019), DROP (Dua et al., 2019), GSM8K (Cobbe et al., 2021), HellaSwag (Zellers et al., 2019), MMLU (Hendrycks et al., 2021), PIQA (Bisk et al., 2019), and Winogrande (Sakaguchi et al., 2021). We use different number of shots for evaluation following Riviere et al. (2024).

Figure 11 shows the comparison between the instructiontuned FLAN model and our Franken-Adapter across various sizes of Gemma2. Both of our Franken-Adapter variants exhibit performance regressions across all tasks compared

<sup>16</sup>https://github.com/facebookresearch/ fairseq/tree/nllb

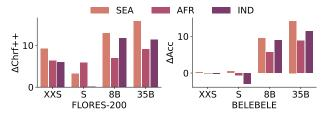


Figure 12. Language Adaptation on PaLM2 (XXS, S) and Aya23 (8B, 35B). Absolute gains over the pre-trained models are reported.

to the FLAN model, although the performance gap closes as model capacity scales up. We believe that these minor regressions are justifiable in light of the substantial gains achieved in zero-shot cross-lingual transfer.

## **C. Additional Main Results**

#### C.1. Language Adaptation on PaLM2 and Aya23

We evaluate the generalization ability of language adaptation on two LLMs with varying levels of multilingualism. Among them, PaLM2-S exhibits the strongest multilingual abilities while Aya23 models demonstrate limited multilingual performance. Figure 12 shows that the performance gains from language adaptation decrease as the original multilingual scope of the LLMs expand (Aya23  $\rightarrow$ PaLM2-XXS  $\rightarrow$  PaLM2-S). Moreover, larger performance improvements are observed on Aya23 models when scaling up their size, suggesting that language adaptation may be particularly effective for models with stronger English proficiency.

#### C.2. Franken-Adapter Results on PaLM2, Aya23 and Gemma2-IT

Employing the same Franken-Adapter pipeline, we observe similar patterns of performance improvement across all sizes

<sup>&</sup>lt;sup>14</sup>The results of shn\_Mymr and ory\_Orya are missing.

<sup>&</sup>lt;sup>15</sup>We copy the 1-shot results from Singh et al. (2024).

<sup>&</sup>lt;sup>17</sup>The results of min\_Arab, ful\_Latn, orm\_Latn, and kon\_Latn are missing, which are excluded when computing the average score in NLLB-54B-MOE.

Task Type	<u>-</u>		C	LASSIF	ICATIO	N				GE	NERAT	ION			
Eval. Metric	NGLISH		ELEBEI			SIB-200 ccurac		1	ORES-2 ChrF++		1	QA-IN en-F1		M-IN rF	Avg.
Model	<sup>II</sup>	SEA	AFR	Ind	SEA	Afr	Ind	SEA	Afr	Ind	IND	En	IND	En	
PaLM2-XXS-FLAN PaLM2-XXS-FA ★ LoRA-Adapt	59.7           62.6           58.9	54.5 58.0 <b>59.7</b>	40.0 <u>40.2</u> <b>43.4</b>	49.4 <u>50.9</u> <b>53.8</b>	67.2 <b>76.8</b> <u>73.7</u>	51.3 <u>62.2</u> <b>63.5</b>	70.9 <b>77.2</b> <u>76.9</u>	28.5           27.7           32.3	<u>13.9</u> 12.2 16.0	21.0 17.9 26.7	9.7 <u>10.4</u> <b>11.7</b>	42.1 <u>59.4</u> <b>64.2</b>	<b>4.8</b> <u>2.1</u> 1.0	33.7 34.2 30.7	32.8 35.9 <b>37.7</b>
PaLM2-S-FLAN PaLM2-S-FA ★ LoRA-Adapt	<b>86.3</b> 85.1 <u>85.7</u>	80.2 83.2 83.6	<u>67.4</u> 67.1 68.4	<b>82.1</b> 79.9 <u>81.8</u>	70.6 77.0 77.7	60.9 <u>66.9</u> <b>68.7</b>	74.5 <u>74.6</u> 77.8	37.6       36.1       39.3	19.3 <u>23.1</u> <b>24.1</b>	36.7 34.6 38.7	<b>21.3</b> 21.1 18.9	46.9 <u>51.8</u> <b>57.3</b>	15.8           17.3           15.2	41.1 40.1 41.2	45.4 47.1 48.2
Aya23-8B-FLAN Aya23-8B-FA ★ LoRA-Adapt	74.3 71.1 71.3	47.8 <u>56.6</u> <b>59.1</b>	34.1 <u>38.4</u> <b>39.0</b>	42.7 <u>48.0</u> <b>50.8</b>	64.3 72.4 65.6	48.5 <b>58.7</b> <u>55.3</u>	60.6 <b>71.3</b> <u>65.2</u>	22.9 28.8 <b>37.1</b>	6.0 <u>9.1</u> <b>16.9</b>	<u>16.1</u> 11.5 33.4	$\begin{array}{c c} \underline{10.5} \\ 7.8 \\ \underline{9.6} \end{array}$	58.5 61.6 56.5	<b>11.7</b> 3.9 <u>9.4</u>	<b>34.5</b> 25.7 <u>30.7</u>	32.3 34.2 <b>36.8</b>
Aya23-35B-FLAN Aya23-35B-FA ★ LoRA-Adapt	<b>83.6</b> 79.2 <u>82.0</u>	56.9 57.6 72.6	40.3 40.2 50.1	54.6 53.0 65.2	67.0 70.8 75.2	52.9 <u>53.8</u> <b>64.7</b>	67.2 <u>68.5</u> <b>74.0</b>	27.1 27.7 41.6	9.1 <u>9.5</u> <b>23.4</b>	23.6 13.9 40.1	$\begin{array}{c c} \frac{11.4}{6.8} \\ 12.6 \end{array}$	<u>64.7</u> 62.3 67.8	$\begin{array}{c c} \frac{10.4}{7.3} \\ 15.7 \end{array}$	<b>37.9</b> 22.1 <u>37.1</u>	36.5 35.2 45.1
Gemma2-2B-IT +Lang-Adapt Gemma2-2B-FA ★LoRA Adapt	55.5           54.1           55.1 <b>58.4</b>	47.5 51.2 <u>53.7</u> <b>56.4</b>	35.4 36.7 <u>37.4</u> <b>39.9</b>	45.8 42.9 <u>46.0</u> <b>50.7</b>	57.4 67.0 66.7 67.5	42.8 48.7 <u>49.5</u> <b>53.0</b>	61.2 <u>67.1</u> 64.0 <b>69.9</b>	24.2 <u>35.4</u> 27.4 <b>37.6</b>	7.3 <u>14.2</u> 11.7 <b>18.6</b>	17.7 <u>29.2</u> 27.0 <b>32.4</b>	14.9           12.3           16.7           11.7	53.0 40.2 <u>58.7</u> <b>60.5</b>	$\begin{array}{c c} \underline{10.1} \\ 7.1 \\ 13.4 \\ 9.3 \end{array}$	31.9 27.5 <b>32.0</b> 27.7	31.6 33.0 <u>35.9</u> <b>37.6</b>
Gemma2-9B-IT +Lang-Adapt Gemma2-9B-FA ★LoRA-Adapt	<b>79.9</b> 73.9 78.5 <u>79.5</u>	71.5 75.4 <b>77.4</b> <u>76.5</u>	51.4 <u>57.9</u> 54.5 <b>58.1</b>	72.5 <b>72.7</b> <u>72.6</u> 70.8	72.5       77.2 <u>78.2</u> <b>81.3</b>	57.8 <u>69.2</u> 66.1 <b>71.2</b>	79.3 <u>79.7</u> 78.5 <b>82.8</b>	32.2       39.3       33.8       41.5	14.0 <u>22.2</u> 16.6 <b>25.1</b>	31.1 <u>38.7</u> <u>18.8</u> <b>39.8</b>	24.0           23.1           21.4           18.2	64.4 <b>69.6</b> 65.2 <u>68.2</u>	16.6           17.0           9.6           15.7	<b>34.3</b> <u>33.9</u> <u>34.2</u> <u>33.0</u>	44.5 48.3 43.8 48.4
Gemma2-27B-IT +Lang-Adapt Gemma2-27B-FA ★LoRA-Adapt	82.1           81.9           79.9           82.2	74.9           81.7 <u>80.8</u> 78.8	54.6 <b>62.7</b> 59.5 <u>60.1</u>	75.9 76.0 75.9 74.3	76.2 <b>82.1</b> 81.4 <u>81.7</u>	63.1 <u>70.0</u> 68.9 <b>71.7</b>	<b>83.0</b> 81.9 <b>83.0</b> <u>82.6</u>	35.2         42.5         35.1         42.3	20.1 <u>24.8</u> <u>6.2</u> <b>25.6</b>	34.5 <u>39.3</u> 29.9 <b>40.6</b>	$\begin{array}{ c c c } 27.7 \\ \underline{26.4} \\ 20.0 \\ 24.2 \end{array}$	68.2 73.0 68.8 67.9	<b>19.0</b> <u>18.3</u> <u>15.0</u> <u>15.6</u>	<u>34.7</u> <b>35.8</b> 34.6 34.0	48.0 <b>51.1</b> 46.7 49.6

Table 6. Additional Franken-Adapter results on PaLM2, Aya23 and Gemma2-IT models. The best and second-best results are marked in **bold** and <u>underlined</u>. Red values indicate Franken-Adapter hurts the performance.

of the PaLM2 and Aya23 models, as shown in Table 6. This demonstrates the broad applicability of our method to various types of LLMs. In addition, we also show the detailed results of Gemma2-IT models, as supplementary to Figure 10. The Franken-Adapter method also performs effectively with off-the-shelf IT models that have undergone complex supervised fine-tuning and reinforcement learning. This further underscores the versatility of our proposed approach in integrating pre-trained multilingual embeddings into LLMs that have been instruction-tuned using diverse methodologies for efficient zero-shot cross-lingual transfer.

## **D.** Comparison to Continued Pre-training

We compare our Franken-Adapter approach with a standard continued pre-training (CPT) baseline. Figure 13 illustrates the training process differences between these two methods. Specifically, we first pre-train the entire model using our curated multilingual dataset,  $\mathcal{D}_{la}$ , followed by instruction tuning the model with English alignment data,  $\mathcal{D}_{mix}$ . Both stages are performed using full-parameter tuning. To ensure a fair comparison, we adopt the same customized tokenizer and embedding initialization techniques to exclude the influence of tokenization.

Figure 14 reports the results of CPT and Franken-Adapter

based on Gemma2. CPT demonstrates significant declines in English proficiency across all model scales, indicating catastrophic forgetting of knowledge. By contrast, Franken-Adapter exhibits only minor regressions, underscoring the advantages of model composition that reuses the knowledge of existing models. For zero-shot cross-lingual transfer, Franken-Adapter generally outperforms CPT on BELE-BELE and SIB-200, both of which rely on knowledge transfer from English. However, on FLORES-200, CPT achieves substantially better performance than Franken-Adapter. This outcome is unsurprising, as CPT employs full fine-tuning of the model, thereby using its greater capacity to learn from parallel data within the multilingual pretraining dataset  $\mathcal{D}_{la}$ . Besides, CPT experiences significant performance drop on GSM8K-NTL compared to Franken-Adapter (29.8% v.s. 40.4% on 9B and 41.0% v.s. 44.9% on 27B). Overall, Franken-Adapter effectively mitigates the knowledge-forgetting challenges inherent in conventional language adaptation approaches and offers a more robust solution for transferring capabilities across languages.

## **E.** Supplementary Analysis

Additional tokenization results on the customized vocabularies. We present additional results on tokenization fer-

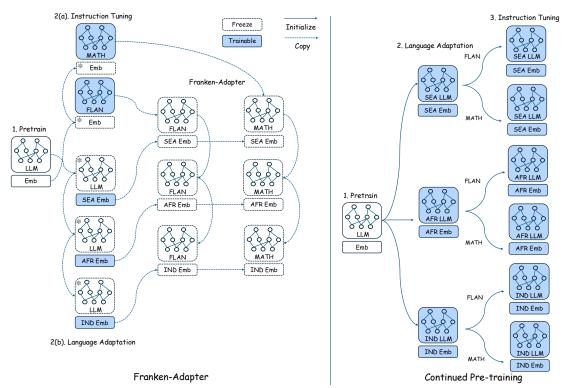


Figure 13. The difference between our Franken-Adapter and the continued pre-training (CPT) baseline for zero-shot cross-lingual transfer. The same customized tokenizers are used by CPT. For M language groups and N target skills to be adapted, our Franken-Adapter avoids redundant training through model composition, requiring only M instances of embedding tuning and N instances of transformer body tuning. By contrast, the CPT baseline requires separate adaptation for each target skill, resulting in a total number of M + M \* N instances of full-parameter tuning.

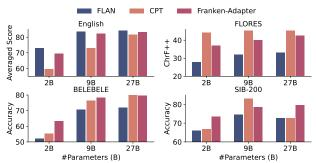


Figure 14. The performance comparison between Franken-Adapter (w/ LoRA-Adaptation) and the continued pre-training (CPT) baseline. For English, we report the average across 8 datasets. For the rest of multilingual datasets, we report scores of the SEA subsets.

tility using customized vocabularies developed for PaLM2 and Aya23. Figure 15 shows similar patterns as those reported for Gemma2, where the fertility tokenization for both MRLs and LRLs shows a substantial decrease, while the English tokenization remains roughly unchanged. This effect is particularly pronounced in Aya23, where we observe over  $\times 3$  reduction in fertility for SEA and IND languages. In Table 7, we also show a few tokenized examples for lowresource languages. We find that the customized tokenizer produces more meaningful tokens and avoids overtokenization.

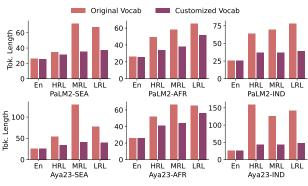
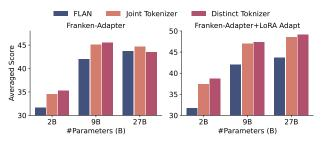


Figure 15. The tokenization comparison between using the vanilla and customized multilingual tokenizers on Gemma2. Tok. Length refers to the average number of tokens required to represent the same amount of texts.

A joint customized tokenizer for all language groups is inferior to language-group specific tokenizers. In this ablation, we examine the effects of using distinct tokenizers for each language group in our experiments. For comparison, we create a joint tokenizer for the SEA, AFR, and IND language groups by merging their tokenizer training corpora. The joint tokenizer maintains the same vocabulary size as the distinct tokenizers. We first conduct language adaptation with embedding tuning using the joint tokenizer on the combined pre-training dataset for the three language groups.



*Figure 16.* Performance comparison between employing distinct tokenizers for each language group and using a single tokenizer for all language groups (i.e., Joint Tokenizer). The averaged performance of five tasks included in Table 3 is reported.

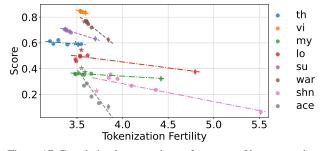


Figure 17. Correlation between the performance of language adaptation on PaLM2-XXS with tokenizer fertility. Normalized ChrF++ on FLORES-SEA are reported.  $\blacklozenge$  and  $\bigstar$  indicate the original and customized tokenizers in PaLM2.

This is followed by applying the standard Franken-Adapter method with LoRA-Adaptation. Importantly, this approach creates a single model, which is subsequently evaluated across all SEA, AFR, and IND languages.

As shown in Figure 16, the use of a joint tokenizer significantly improves the cross-lingual transfer capabilities of Gemma2 models across all model sizes. However, this approach underperforms compared to our primary setup, which employs distinct tokenizers for each language group. The performance difference is particularly pronounced in 2B models. This discrepancy arises because the use of a joint tokenizer reduces the capacity allocated to each language, as the total vocabulary size remains fixed. Consequently, this results in an approximate 10% increase in fertility across languages at all resource levels, potentially hindering language learning. This finding aligns with the trends observed in Figure 6, where smaller models are more impacted by changes in fertility.

Tokenizer fertility is also inversely correlated to downstream performance in PaLM2. We replicate the analysis shown in Figure 8 using PaLM2-XXS, with results shown in Figure 17. We observe patterns analogous to those reported for Gemma2-2B, wherein reduced tokenizer fertility is generally associated with improved downstream performance and this relationship is particularly pronounced in LRLs and languages written in non-Latin script.

Long-tail NTL and document-level data are both impor-

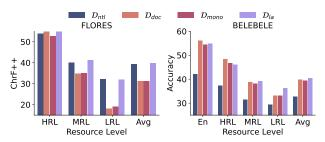


Figure 18. Pre-training data ablation for language adaptation.  $\mathcal{D}_{ntl}$ : multilingual data sampled from the NTL corpus;  $\mathcal{D}_{doc}$ : multilingual data sampled Wikipedia and mC4;  $\mathcal{D}_{la}$ : our final data mixture for language adaptation, i.e.,  $\mathcal{D}_{la} = \mathcal{D}_{ntl} \cup \mathcal{D}_{doc}$ ;  $\mathcal{D}_{mono}$ : monolingual data by excluding parallel sentences from  $\mathcal{D}_{la}$ . SEA languages results on Gemma2-2B are reported.

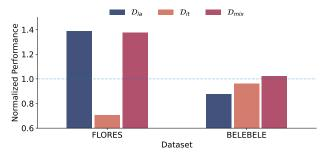


Figure 19. Training data ablation for Lora-Adaptation.  $\mathcal{D}_{la}$ : multilingual data for embedding tuning;  $\mathcal{D}_{it}$ : the FLAN mixture for instruction-tuning;  $\mathcal{D}_{mix}$ : a combination of equally sub-sampled  $\mathcal{D}_{la}$  and  $\mathcal{D}_{it}$ . Averaged SEA language results (normalized score v.s. Franken-Adapter) on Gemma 2-2B are reported.

tant for language adaptation. We perform language adaptation on Gemma2-2B in SEA languages with different data mixture. Figure 18 reveals that improved performance in long-tail languages primarily stems from the inclusion of NTL data, while document-level data plays a crucial role in preserving knowledge for high-resource languages. The significance of incorporating document-level data is further underscored by the results on BELEBELE, where the removal of  $\mathcal{D}_{doc}$  leads to a substantial performance decline across all resource levels. This finding highlights the importance of  $\mathcal{D}_{doc}$  in maintaining the ability of LLMs in processing various types of texts. In addition, excluding parallel data from the training mixture (i.e.,,  $\mathcal{D}_{mono}$ ) leads to a significant decline in performance on translation tasks. Moreover, the performance of LRLs on BELEBELE also declines substantially, indicating the critical role of parallel data in enhancing tasks beyond translation through facilitated cross-lingual transfer (Anil et al., 2023).

Both multilingual and instruction data are important for LoRA-Adaptation We investigate the impact of employing multilingual  $\mathcal{D}_{la}$  and instruction-tuning data  $\mathcal{D}_{it}$  in LoRA-Adaptation. As shown in Figure 19, the removal of either  $\mathcal{D}_{la}$  or  $\mathcal{D}_{it}$  harms the performance compared to the vanilla Franken-Adapter model on FLORES-200 or BELE-BELE, while combining both datasets enables the adapted

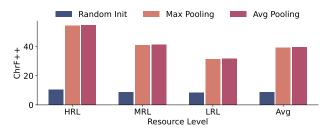
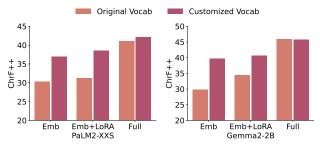


Figure 20. Ablations on embedding initialization methods. FLO-RES-SEA language performance of language adaptation on Gemma2-2B is reported. Max Pooling: for each new token in the customized vocabulary, we use the original tokenizer to tokenize it and apply max pooling over the embeddings of the corresponding subtokens as the initialization.

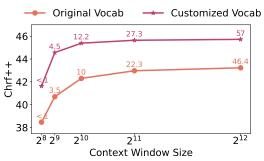


*Figure 21.* The effects of using customized vocabularies with different proportions of tuned parameters. The averaged score on SEA languages of FLORES-200 is reported.

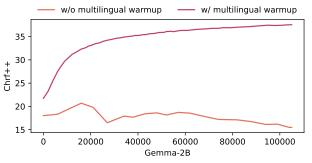
LLM to achieve the best overall results.

**Employing the original embeddings for initialization is essential to language adaptation.** In Figure 20, we show that without initializing the customized embeddings using the original embeddings from the LLM, the language adaptation does not perform well at all, yielding ChrF++ scores below 10 even for HRLs. In contrast, initializing with the original embeddings significantly improves the effectiveness of language adaptation, where the average pooling method slightly outperforms the max pooling variant.

The benefits of employing customized vocabulary decrease with more tuned parameters. We study the effects of employing customized embeddings with varying ratios of tuned parameters. As shown in Figure 21, the benefits of using customized embeddings diminish as the number of tuned parameters increases (Emb  $\rightarrow$  Emb+LoRA  $\rightarrow$  Full). Specifically, on Gemma2-2B model, customized embeddings show no advantage when full-parameter tuning is employed. This phenomenon arises because increasing the number of tuned parameters allocates greater model capacity for language adaptation, which simplifies the adaptation process compared to relying solely on embedding tuning. Nonetheless, full-parameter tuning could exacerbate the problem of catastrophic forgetting, while embedding tuning provides a safer alternative. Furthermore, the use of customized embeddings amplifies the advantages of embedding tuning, making it a promising technique.



*Figure 22.* N-shot prompting results on FLORES-SEA by varying context windows. The maximum average number of shots that fit in each window is indicated.



*Figure 23.* Learning curves of language adaptation on LLMs with limited multilingual abilities. Averaged results on SEA languages of FLORES-200 are reported.

Customized vocabulary is more inference efficient. Figure 22 indicates that employing the customized vocabulary can consistently leads to better results under varying context window sizes. Additionally, the customized vocabulary makes the model more inference and prompt efficient, achieving the same performance while needing roughly  $10 \times$  fewer in-context learning examples examples and tokens.

Multilingual warmup is necessary for language adaptation on LLMs with limited multilingual abilities. We investigate whether embedding tuning with customized embeddings is a universal technique for the language adaptation of any types of LLMs. As shown in Figure 23, simply performing language adaptation on Gemma-2B, a model with very limited multilingual capabilities, does not successfully adapt it to various languages. In contrast, when a multilingual continued pre-training process is conducted prior to language adaptation, where the document-level data  $\mathcal{D}_{doc}$  is used to warm up the LLM, we observe consistent improvements throughout the training process. This suggests that, for LLMs, a good initial multilingual ability is essential for the success of language adaptation.

## F. Results by Language

Table 8 presents an overview of languages available across our evaluation benchmarks. We show the per-language results on each task for both language adaptation (Tables 9 -11) and Franken-Adapter (Tables 12 -17).

*Table 7.* Qualitative examples for comparing tokenization using the customized vocabulary against Gemma's original one. We find that the customized tokenizer reduces overtokenization without affecting English tokenization. Sentences have been word-segmented to simplify presentation.




Table 8: Overview of languages included in each of our evaluation benchmark. H, M, L indicate high, medium, and low-resource languages, respectively.

Language name	ISO code	BELEBELE	SIB-200	FLORES-200	XORQA-IN	XSUM-IN	GSM8K-NTL
English	eng_Latn	/	1		1	1	
			SEA				
Achinese (Arabic)	ace_Arab <sup>L</sup>		1	1			
Achinese	ace_Latn <sup>L</sup>		1	$\checkmark$			
Balinese	ban_Latn <sup>L</sup>		1	$\checkmark$			
Betawi	bew_Latn <sup>M</sup>						1
Banjar (Arabic)	bjn_Arab <sup>L</sup>		1	1			
Banjar	bjn_Latn <sup>L</sup>		✓	1			
Buginese	bug_Latn <sup>L</sup>		1	1			
Cebuano	ceb_Latn <sup>M</sup>	1	1	1			
Ilocano	ilo_Latn <sup>M</sup>	1	1	✓			1
Indonesian	ind_Latn <sup>H</sup>	1	1	✓			
Javanese	jav_Latn <sup>M</sup>	1	1	✓			
Kachin	kac_Latn <sup>L</sup>	1	1				
Khmer	khm_Khmr <sup>M</sup>	1	1	1			
Lao	lao_Laoo <sup>M</sup>	1	1	✓			
Kedah Malay	meo_Latn <sup>M</sup>						1
Pattani Malay	mfa_Arab <sup>L</sup>						1
Minangkabau (Arabic)	min_Arab <sup>L</sup>		1	1			
Minangkabau	min_Latn <sup>L</sup>		1	1			1
Myanmar (Burmese)	mya_Mymr <sup>M</sup>	1	1	1			
Pangasinan	pag_Latn <sup>L</sup>		1	1			
Shan	shn_Mymr <sup>L</sup>	1	1	1			
Sundanese	sun_Latn <sup>M</sup>	1	1	1			
Tagalog	tgl_Latn <sup>H</sup>		1	✓			
Thai	tha_Thai <sup>H</sup>	1	1	✓			
Vietnamese	vie_Latn <sup>H</sup>	1	1	1			
Waray (Philippines)	war_Latn <sup>L</sup>		1	✓			
Standard Malay	zsm_Latn <sup>H</sup>		1	1			

Language name	ISO code	BELEBELE	SIB-200	FLORES-200	XORQA-IN	XSUM-IN	GSM8K-NTL
			AFR				
Afrikaans	afr_Latn <sup>H</sup>	1	1				
Twi	aka_Latn <sup>L</sup>		1				
Amharic	amh_Ethi <sup>H</sup>		✓				
Bambara	bam_Latn <sup>L</sup>	1	1				
Bemba (Zambia)	bem_Latn <sup>L</sup>		✓	1			
Chokwe	cjk_Latn <sup>L</sup>		1	1			
Dinka	din_Latn <sup>L</sup>			1			
Dyula	dyu_Latn <sup>L</sup>		1				
Efik	efi_Latn <sup>L</sup>						1
Ewe	ewe_Latn <sup>L</sup>		1	1			
Fon	fon_Latn <sup>L</sup>		1	✓			
Fulfulde	ful_Latn <sup>L</sup>			1			
Nigerian Fulfulde	fuv_Latn <sup>L</sup>	1	1				
Hausa	hau_Latn <sup>H</sup>	1	1				
Igbo	ibo_Latn <sup>H</sup>	1	1	1			
Kamba (Kenya)	kam_Latn <sup>L</sup>		1	1			
Kabiyè	kbp_Latn <sup>L</sup>		1	, ,			
Kabuverdianu	kea_Latn <sup>L</sup>	1	1	•			
Kikuyu	kik_Latn <sup>L</sup>		1	1			
Kinyarwanda	kin_Latn <sup>M</sup>	1	1	1			
Kimbundu	kmb_Latn <sup>L</sup>		· /	, ,			
Central Kanuri (Arabic)	knc_Arab <sup>L</sup>		•	· /			
Central Kanuri	knc_Latn <sup>L</sup>			, ,			
Kongo	kon_Latn <sup>L</sup>		1	1			
Krio	kri_Latn <sup>L</sup>		•	•			1
Lingala	lin_Latn <sup>L</sup>	1	1	1			v
Tshiluba (Luba-Lulua)	lua_Latn <sup>L</sup>	v	, ,	<i>v</i>			
Luganda	lug_Latn <sup>M</sup>	1	, ,	1			
Luo	luo_Latn <sup>L</sup>	1	<i>v</i>	✓ ✓			
Mossi	mos_Latn <sup>L</sup>	v	<i>v</i>	<i>v</i>			
Sepedi	nso_Latn <sup>L</sup>		<i>v</i>	v			1
Nuer	nus_Latn <sup>L</sup>	v	v	✓ ✓			v
Chichewa (Zambia)	nya_Latn <sup>L</sup>	1	<i>s</i>	✓ ✓			
Oromo	orm_Latn <sup>M</sup>	v .	V	<i>v</i>			
Nigerian Pidgin	pcm_Latn <sup>L</sup>			V			1
				/			~
Rundi	run_Latn <sup>L</sup>						
Sango	sag_Latn <sup>L</sup> sna_Latn <sup>M</sup>		<i>s</i>	<i>s</i>			
Shona				•			
Somali	som_Latn <sup>H</sup>			1			
Sesotho	sot_Latn <sup>H</sup>			5			
Swati	ssw_Latn <sup>L</sup>		<b>v</b>	v .			
Swahili Tamashag (Latin)	swa_Latn <sup>H</sup>		1	1			
Tamasheq (Latin)	taq_Latn <sup>L</sup>		<i>,</i>	1			
Tamasheq (Tifinagh)	taq_Tfng <sup>L</sup>		<i>,</i>	1			
Tigrinya	tir_Ethi <sup>M</sup>		<b>v</b>				
Tswana	tsn_Latn <sup>M</sup>		<b>v</b>	<i>,</i>			
Tsonga	tso_Latn <sup>L</sup>	1	<b>v</b>				1
Tumbuka	tum_Latn <sup>L</sup>		<b>v</b>				
Umbundu	umb_Latn <sup>L</sup>	_	✓	✓			
Wolof	wol_Latn <sup>L</sup>		✓	✓			
Xhosa	xho_Latn <sup>M</sup>		1	$\checkmark$			
Yoruba	yor_Latn <sup>H</sup>	1	1	1			
Zulu	zul_Latn <sup>H</sup>		1	$\checkmark$			

Table 8: Overview of languages included in each of our evaluation benchmark. H, M, L indicate high, medium, and low-resource languages, respectively.

Language name	ISO code	BELEBELE	SIB-200	FLORES-200	XORQA-IN	XSUM-IN	GSM8K-NTL
			Ind				
Assamese	asm_Beng <sup>M</sup>	1	1	✓	1	1	1
Awadhi	awa_Deva <sup>L</sup>		✓	1	1	1	
Bengali	ben_Beng <sup>H</sup>	1	1	1	1	1	
Bengali (Latin)	ben_Latn <sup>M</sup>	1					
Haryanvi	bgc_Deva <sup>L</sup>				1	1	
Bhojpuri	bho_Deva <sup>L</sup>		✓	$\checkmark$	1	1	1
Tibetan	bod_Tibt <sup>M</sup>	1		1	1	1	
Bodo (India)	brx_Deva <sup>L</sup>				1	1	
Dhivehi	div_Thaa <sup>M</sup>						1
Dogri	doi_Deva <sup>L</sup>						1
Dzongkha	dzo_Tibt <sup>M</sup>		$\checkmark$				1
Garhwali	gbm_Deva <sup>L</sup>				1	1	
Goan Konkani	gom_Deva <sup>L</sup>				1	1	1
Gujarati	guj_Gujr <sup>H</sup>		1	1	1	1	
Hindi	hin_Deva <sup>H</sup>	1	1	1	1	1	
Hindi (Latin)	hin_Latn <sup>M</sup>	1					
Chhattisgarhi	hne_Deva <sup>L</sup>		1	✓	1	1	
Hadothi	hoj_Deva <sup>L</sup>				1	1	
Kannada	kan_Knda <sup>H</sup>	1	1	✓	1	1	
Kashmiri	kas_Arab <sup>L</sup>		1				
Kashmiri (Devanagari)	kas_Deva <sup>L</sup>		1				
Mizo	lus_Latn <sup>M</sup>		1				
Magahi	mag_Deva <sup>L</sup>		1				
Maithili	mai_Deva <sup>L</sup>		1	✓	1	1	1
Malayalam	mal_Mlym <sup>H</sup>	1	1	✓	1	1	
Marathi	mar_Deva <sup>H</sup>	1	1	✓	1	1	
Meitei (Bengali)	mni_Beng <sup>L</sup>		1	✓	1	1	1
Malvi	mup_Deva <sup>L</sup>				1	1	
Marwari	mwr_Deva <sup>L</sup>				1	1	
Mazanderani	mzn_Arab <sup>M</sup>						1
Nepali	npi_Deva <sup>M</sup>			✓		1	
Odia	ory_Orya <sup>M</sup>	1		1	1	1	1
Punjabi	pan_Guru <sup>M</sup>	1	1	✓	1	1	
Southern Pashto	pbt_Arab <sup>M</sup>			1			
Pashto	pbu_Arab <sup>M</sup>				1	1	
Sanskrit	san_Deva <sup>M</sup>		✓	1	1	1	
Santali (Ol Chiki)	sat_Olck <sup>L</sup>		1		1	1	
Sinhala	sin_Latn <sup>L</sup>	1					
Sinhala	sin_Sinh <sup>H</sup>	1	✓				
Sindhi (Perso-Arabic)	snd_Arab <sup>M</sup>	1	1				
Tamil	tam_Taml <sup>H</sup>	1	✓	1	1	1	
Telugu	tel_Telu <sup>H</sup>	1	1	1	1	1	
Urdu	urd_Arab <sup>H</sup>	1	1	1	1	1	
Urdu	urd_Latn <sup>L</sup>	1					

Table 8: Overview of languages included in each of our evaluation benchmark. H, M, L indicate high, medium, and low-resource languages, respectively.

		Language Adaptation Results on FLORES-200 EN-XX       PaLM2     Gemma2     Aya23													
Model															
Size		XS		5	2	B	9	B	27	'B	8	B	35	5B	
Variant	Рт	LA	Рт	LA	Рт	LA	Рт	LA	Рт	LA	Рт	LA	Рт	LA	
						S	EA								
ind_Latn	65.9	65.0	70.7	69.1	64.4	64.6	68.9	68.3	69.9	68.5	73.2	69.5	71.9	68.	
tha_Thai	42.9	40.9	50.3	49.8	35.6	35.3	44.7	43.8	47.4	45.6	20.3	33.9	28.4	37.	
vie_Latn	56.4	56.4	61.7	61.6	52.1	54.2	58.7	58.3	60.0	59.8	65.7	63.5	64.9	62.	
zsm_Latn	63.0	64.6	68.0	67.4	58.4	63.1	64.6	65.6	65.6	65.9	54.2	64.6	57.4	64	
tgl_Latn	54.2	55.1	62.1	61.4	48.4	55.2	57.8	58.3	60.4	59.7	36.7	55.3	47.4	57	
mya_Mymr	22.4	26.9	40.9	37.4	12.9	27.5	25.4	33.5	30.1	33.3	6.5	23.4	7.3	29	
lao_Laoo	30.6	37.8	48.8	47.9	9.5	39.0	26.7	42.9	33.7	42.1	4.0	27.0	10.2	41	
khm_Khmr	24.7	29.0	36.7	36.4	12.7	25.9	24.3	28.0	27.4	32.0	2.2	20.6	8.7	26	
ceb_Latn	41.7	56.3	58.5	60.6	31.8	54.0	50.6	58.2	54.9	59.1	25.8	55.6	35.1	57	
jav_Latn	43.9	50.1	53.9	53.3	26.4	48.7	43.5	51.6	47.0	52.6	25.8	51.4	30.1	52	
sun_Latn	38.9	48.1	51.1	52.0	21.8	45.1	39.4	44.5	41.7	47.8	29.2	43.7	29.2	48.	
ilo_Latn	19.3	42.9	45.1	51.8	19.0	43.3	32.0	49.0	42.6	52.2	18.0	45.5	20.0	49.	
war_Latn	29.9	51.6	54.6	59.2	33.7	54.1	49.0	58.2	52.4	59.3	25.6	52.5	35.2	55	
bug_Latn	7.9	15.9	16.5	25.0	14.1	22.2	18.1	28.9	21.7	28.5	15.4	21.9	18.8	27	
pag_Latn	14.5	32.8	28.2	43.6	25.1	38.6	28.2	43.3	34.2	43.8	17.9	39.2	20.5	43	
shn_Mymr	4.4	17.7	3.0	21.0	11.6	29.6	14.9	32.4	16.2	32.7	4.6	9.2	5.0	28	
min_Latn	25.0	46.9	49.8	53.6	23.8	47.7	38.4	51.3	45.9	52.8	35.1	47.6	36.0	50	
ace_Latn	8.2	29.0	25.7	40.0	9.4	32.5	16.1	37.0	26.8	40.3	16.0	32.6	15.2	38.	
ban_Latn	13.7	41.3	39.4	42.4	21.7	44.4	30.1	46.8	37.1	47.5	21.8	45.1	24.7	47	
bjn_Latn	21.6	26.1	47.2	44.5	24.9	29.9	36.3	38.0	42.7	40.6	36.8	32.6	36.7	35.	
ace_Arab	2.7	3.5	7.9	10.1	3.0	15.7	3.9	15.7	9.3	18.0	3.9	1.6	2.2	14.	
bjn_Arab	2.7	4.5	9.8	11.3	4.7	11.0	6.5	11.9	12.0	20.6	3.9	7.3	4.1	19.	
min_Arab	3.4	5.2	10.9	16.2	5.1	20.0	6.6	17.9	10.3	20.9	5.3	1.1	2.7	18.	
Avg.	27.7	36.9	40.9	44.1	24.8	39.2	34.1	42.8	38.7	44.5	23.8	36.7	26.6	42.	
						A	FR								
swa_Latn	52.2	54.4	63.8	62.1	40.3	51.1	57.0	58.7	61.5	59.5	9.8	39.9	15.1	49.	
lin_Latn	9.0	25.7	20.6	40.8	7.9	30.2	14.7	42.2	21.0	42.1	9.9	30.8	12.1	35.	
yor_Latn	9.5	14.9	24.8	23.0	6.3	14.7	11.6	21.6	18.4	22.8	4.0	13.6	5.9	16	
ful_Latn	4.0	6.2	5.5	13.4	8.0	10.0	5.3	11.0	6.0	16.0	6.4	11.2	7.8	11	
ibo_Latn	23.2	30.1	39.0	38.9	8.7	23.8	20.5	34.4	29.6	35.9	5.0	22.6	7.0	27	
orm_Latn	4.6	8.8	12.1	24.6	8.3	14.1	9.0	25.1	11.2	25.7	9.2	12.7	9.3	15	
som_Latn	24.6	32.5	42.5	42.4	11.2	29.0	26.4	38.4	32.3	40.0	17.6	28.5	25.4	37.	
tso_Latn	9.8	20.3	16.4	38.4	9.3	20.7	16.0	37.0	26.3	40.7	7.6	17.3	9.2	18	
nya_Latn	25.5	37.5	44.8	44.6	9.0	28.1	17.9	40.1	27.5	40.2	7.7	26.5	10.9	30	
zul_Latn	27.2	39.0	49.0	47.9	10.3	25.2	24.4	39.5	32.4	40.6	8.3	22.1	7.8	26.	
kin_Latn	5.9	22.8	25.1	37.0	7.8	15.9	16.0	29.7	22.5	33.9	8.3	10.8	8.3	20.	
run_Latn	5.0	18.6	17.0	30.4	5.5	14.2	11.6	26.3	18.0	27.8	6.3	11.8	7.1	15	
sna_Latn	25.3	33.5	40.3	39.9	8.3	22.8	18.0	33.6	26.5	35.5	6.9	18.2	9.4	22	
xho_Latn	26.3	35.6	44.4	44.5	12.2	26.9	23.5	36.5	32.2	38.4	9.1	22.4	8.0	28	
tsn_Latn	10.4	26.5	34.1	42.2	7.8	21.0	17.6	39.7	30.6	42.1	8.4	19.5	10.5	24	
tir_Ethi	3.0	5.1	13.2	13.1	3.0	14.0	4.4	20.5	5.4	18.9	2.2	6.6	2.1	9.	
kik_Latn	5.9	9.0	9.6	12.6	9.1	11.0	9.5	9.0	12.0	11.2	7.1	7.8	7.0	8.	
kon_Latn	8.1	28.6	16.3	38.7	8.8	33.4	13.8	38.9	16.0	38.2	7.8	31.7	9.9	35	
lua_Latn	10.2	19.1	7.3	20.9	8.4	19.7	8.8	27.5	11.8	30.5	7.1	11.8	9.4	18	
umb_Latn	5.6	3.6	6.2	7.1	7.9	5.8	7.3	8.1	8.6	8.5	6.4	7.0	6.9	7.	
sot_Latn	21.1	35.6	50.0	50.5	7.9	30.2	21.0	42.5	34.3	42.9	8.1	29.3	10.9	31	
mos_Latn	3.8	7.7	3.5	5.6	5.7	5.4	5.9	4.6	6.9	8.3	4.7	4.3	4.3	4.	
nso_Latn	10.0	29.9	33.5	46.2	7.5	20.5	16.7	42.3	31.3	45.0	8.4	15.8	10.8	25	
knc_Latn	5.3	7.9	6.5	8.4	8.3	9.4	5.9	12.5	7.6	12.8	6.9	8.6	5.8	9.	
knc_Arab	7.9	4.5	6.1	5.5	6.2	5.9	4.4	3.9	7.8	8.9	8.2	3.5	9.0	5.	
luo_Latn	6.7	9.5	8.5	15.2	12.2	11.0	10.1	18.1	13.0	22.2	5.9	7.9	7.7	10	
bem_Latn	6.2	8.6	19.3	23.4	7.0	13.0	11.3	17.5	17.3	22.2	7.7	12.1	9.8	10	
lug_Latn	5.4	13.9	15.6	30.6	6.4	13.4	9.1	22.1	16.0	27.1	6.4	11.4	8.0	12.	

Table 9: Language Adaptation results on FLORES-200 EN-XX with 5-shot in-context learning. PT: Pre-training; LA: Language Adaptation.

			Lang	uage A	daptati	on Resu	lts on H	lores	-200 E	N-XX				
Model		Pal	LM2				Gem	ma2				Aya	a23	
Size		XS		5	2	B	9	В	27	7B	8	B	35	5B
Variant	Рт	LA	Рт	LA	Рт	LA	Рт	LA	Рт	LA	Рт	LA	Рт	LA
wol_Latn	3.3	7.4	11.9	18.9	5.5	9.9	7.3	15.0	9.2	17.0	6.9	6.1	8.0	8.9
kmb_Latn	7.7	7.4	7.5	11.6	8.0	10.8	8.8	14.9	10.8	21.3	6.9	9.4	8.2	11.3
kam_Latn	13.4	8.3	8.5	12.0	10.1	9.2	10.9	10.5	10.2	11.3	6.2	10.2	6.9	10.3
ewe_Latn	10.0	11.9	7.4	26.0	6.2	16.1	7.0	27.7	9.6	27.8	4.6	8.0	6.2	19.3
ssw_Latn	14.2	28.7	31.6	37.6	8.9	17.9	15.9	28.5	23.6	32.5	7.4	17.4	6.5	18.1
tum_Latn	9.0	24.1	23.4	33.2	7.7	18.8	11.9	27.8	16.9	31.5	6.6	17.4	8.9	18.5
fon_Latn	4.8	6.1	2.7	11.3	4.6	11.8	4.5	18.1	4.5	15.1	4.5	6.1	4.8	11.6
din_Latn	4.6	2.7	5.5	8.5	8.2	9.0	6.1	13.4	7.6	18.8	6.7	8.4	6.6	9.7
kbp_Latn	4.7	8.6	9.9	15.4	8.0	12.6	8.6	18.7	9.7	19.3	6.5	6.7	6.7	11.5
cjk_Latn	4.7	6.3	5.2	7.2	6.5	9.9	6.8	9.2	7.4	14.9	5.5	7.8	6.7	8.4
nus_Latn	3.4	5.2	4.3	8.7	8.6	13.1	6.0	17.1	6.6	16.4	5.1	7.8	6.8	11.4
taq_Latn	4.1	4.1	5.4	7.4	5.9	6.6	7.4	9.2	7.4	10.5	7.4	7.0	8.2	7.5
taq_Tfng	2.6	3.5	8.7	6.1	9.4	3.5	4.7	3.9	5.8	6.2	3.6	1.2	6.0	1.8
sag_Latn	8.0	11.3	10.4	15.1	10.2	15.5	7.9	23.0	11.3	27.8	8.0	11.5	10.4	20.8
Avg.	10.9	17.3	19.5	25.4	8.7	16.8	12.7	24.2	17.3	26.4	7.1	14.1	8.5	17.6
						I	ND							
hin Deva	50.2	50.3	60.2	58.3	47.0	50.2	54.8	54.1	55.8	54.4	60.2	48.7	59.9	53.1
ben_Beng	34.5	39.8	48.7	47.8	26.8	37.2	41.9	44.0	45.3	43.8	13.9	36.8	27.5	41.4
urd_Arab	31.8	37.9	47.8	48.3	26.8	37.0	40.8	45.5	44.8	45.5	11.3	38.7	19.5	42.4
tel_Telu	33.0	36.7	54.6	51.8	22.8	42.0	43.3	49.1	48.6	50.2	9.0	29.4	13.9	42.3
tam_Taml	33.7	37.0	54.4	52.4	27.0	38.3	45.7	48.9	49.8	48.9	19.0	31.7	32.6	41.6
mar_Deva	31.2	35.1	47.7	46.3	22.9	34.7	38.3	42.0	42.9	42.5	20.0	33.3	24.5	35.9
mai_Deva	24.8	38.1	47.2	49.4	23.4	38.5	35.7	44.6	41.8	46.2	32.3	35.5	37.7	41.8
bho_Deva	26.7	33.7	39.9	41.7	25.5	34.9	34.3	40.8	37.6	40.1	32.5	37.0	36.2	34.8
pbt_Arab	15.6	24.2	32.6	33.2	6.0	18.2	14.6	24.9	15.9	27.4	2.9	24.5	4.6	25.9
	27.6	36.8	49.6	49.2	22.5	40.2	41.8	46.4	46.1	47.0	11.9	37.4	23.0	41.6
kan_Knda	30.6	34.0	50.8	49.2	21.7	40.4	40.9	47.2	45.6	46.2	9.1	32.7	18.9	39.9
awa_Deva	33.4	35.9	45.6	46.5	32.2	36.4	39.6	43.5	41.2	44.4	39.0	39.3	42.4	41.1
ory_Orya	14.8	19.8	46.3	44.5	10.1	24.9	21.3	39.6	27.7	35.7	4.6	5.8	9.1	14.3
mal_Mlym	27.3	29.9	52.4	49.1	24.1	35.2	42.1	45.5	47.1	45.4	3.3	23.8	5.1	34.4
pan_Guru	26.1	36.3	48.2	48.6	21.0	37.5	41.4	45.7	46.1	45.7	7.2	33.7	11.9	38.7
hne_Deva	30.2	40.5	48.2	50.4	29.8	40.5	40.8	47.9	44.0	46.9	39.8	39.5	42.4	43.7
npi_Deva	34.6	43.1	52.3	51.3	27.1	41.3	44.0	46.9	47.5	46.8	25.4	38.5	30.0	40.2
asm_Beng	13.5	26.3	36.9	36.4	13.3	25.0	27.8	31.7	33.3	33.4	8.4	18.2	15.4	26.9
mni_Beng	3.9	6.8	8.1	20.0	7.3	19.4	8.8	31.7	10.7	27.3	7.0	14.4	8.6	18.2
bod_Tibt	12.7	12.1	26.8	24.6	9.0	13.8	14.4	18.8	16.3	17.0	9.0	6.9	8.3	9.6
san_Deva	11.2	20.1	27.6	28.8	11.3	20.8	21.5	26.5	26.2	27.3	14.0	20.0	19.4	23.2
Avg.	26.1	32.1	44.1	44.2	21.8	33.6	34.9	41.2	38.8	41.0	18.1	29.8	23.4	34.8

Table 9: Language Adaptation results on FLORES-200 EN-XX with 5-shot in-context learning. PT: Pre-training; LA: Language Adaptation.

Table 10: Language Adaptation results on GSM8K-NTL with 5-shot in-context learning. PT: Pre-training; LA: Language Adaptation.

	Language Adaptation Results on GSM8K-NTL													
Model		Pa	aLM2			Aya23								
Size	S				9	9B		27B		8B		5B		
Variant	Рт	NTL	CALM	LA	Рт	LA	Рт	LA	Рт	LA	Рт	LA		
asm_Beng	5.2	4.0	9.2	17.2	14.8	29.2	15.6	29.6	0.8	3.6	2.0	10.4		
bew_Latn	33.6	33.6	34.8	33.6	33.6	42.8	48.4	50.4	33.6	31.6	45.6	42.4		
bho_Deva	23.6	22.8	29.2	26.0	19.6	35.6	29.2	40.0	14.8	12.0	21.6	24.0		
doi_Deva	17.2	21.6	22.4	26.8	12.0	33.2	17.2	30.0	9.6	9.6	18.8	24.0		
div_Thaa	11.2	13.2	14.8	19.2	6.8	26.8	8.0	21.2	1.6	3.2	1.2	14.0		

			Language	Adapt	ation R	esults o	n GSM	8K-NT	Ĺ			
Model		Pa	aLM2			Gem	ma2			Aya	a23	
Size			S		9	В	27	7B	8	В	35	5B
Variant	Рт	NTL	CALM	LA	Рт	LA	Рт	LA	Рт	LA	Рт	LA
dzo_Tibt	0.8	0.0	0.4	7.6	1.2	15.2	2.8	8.8	0.4	0.0	0.0	1.2
efi_Latn	14.8	14.0	18.0	22.0	10.8	26.0	16.4	31.2	4.0	5.2	4.0	18.4
gom_Deva	22.4	22.8	25.2	30.0	18.8	36.4	26.8	33.6	8.4	8.0	9.2	20.4
ilo_Latn	14.8	14.0	16.8	18.8	18.0	27.6	23.6	34.8	5.6	9.6	9.2	16.0
kri_Latn	12.4	20.0	18.8	18.8	20.4	25.2	21.6	34.4	8.0	8.8	13.2	11.6
mai_Deva	22.8	21.2	24.8	25.6	19.6	29.2	25.2	30.4	15.6	12.8	29.2	26.4
meo_Latn	28.8	33.2	34.0	28.4	28.4	42.0	45.6	46.4	28.8	29.2	41.2	39.6
mfa_Arab	14.0	20.4	17.6	22.4	6.0	34.8	5.2	38.8	4.0	16.8	4.4	27.2
min_Latn	25.2	24.8	23.6	24.8	13.6	34.8	30.0	39.2	9.2	19.2	17.2	32.0
mni_Beng	2.8	6.0	4.4	9.6	3.2	19.6	2.8	15.6	1.6	2.8	1.2	7.6
mzn_Arab	31.6	27.6	36.4	36.8	33.2	40.8	44.0	38.4	30.4	18.8	41.2	34.0
nso_Latn	8.4	9.6	8.4	13.2	6.4	18.4	14.0	22.0	2.8	6.0	5.2	8.4
ory_Orya	9.6	12.0	12.4	24.0	6.4	30.4	12.0	27.6	1.2	1.6	2.8	10.0
pcm_Latn	34.4	31.6	33.6	30.0	43.2	44.0	47.6	51.2	28.8	26.0	41.2	38.8
tso_Latn	7.2	11.6	10.0	10.0	10.8	15.2	11.2	20.0	3.2	5.2	4.8	8.8
Āvg.	17.0	18.2	19.7	22.2	16.3	30.4	22.4	32.2	10.6	11.5	15.7	20.8

Table 10: Language Adaptation results on GSM8K-NTL with 5-shot in-context learning. PT: Pre-training; LA: Language Adaptation.

Table 11: Language Adaptation results on BELEBELE with 5-shot in-context learning. PT: Pre-training; LA: Language Adaptation.

			]	Langua	ge Ada	ptation	Results	on BE	LEBELI	E				
Model		Pal	LM2				Gem	ma2				Aya	a23	
Size		XS		5	2	B	9	В	27	'B	8	B	35	5B
Variant	Рт	LA	Рт	LA	Рт	LA	Рт	LA	Рт	LA	Рт	LA	Рт	LA
						S	EA							
eng_Latn	23.8	28.0	85.9	86.8	61.2	54.9	90.6	91.3	92.3	91.6	82.4	80.0	91.4	89.6
ind_Latn	25.9	26.4	80.7	80.0	49.3	45.6	84.2	84.1	87.8	87.0	73.7	71.7	84.2	80.8
tha_Thai	27.2	26.6	77.9	78.2	44.1	40.0	78.4	76.7	82.8	81.8	44.6	56.9	65.0	68.2
vie_Latn	25.9	25.8	82.1	80.6	46.3	43.9	84.3	84.7	88.1	86.6	73.3	71.3	84.2	81.1
mya_Mymr	25.8	25.9	75.7	71.2	32.6	38.1	68.0	72.6	65.7	75.2	27.9	48.8	36.2	61.7
lao_Laoo	29.1	27.0	70.3	67.7	28.7	36.7	60.6	69.6	59.1	73.4	27.4	47.1	29.4	61.6
khm_Khmr	27.1	26.9	77.4	70.1	30.6	38.6	64.7	72.1	65.2	75.6	25.9	47.0	33.8	64.4
ceb_Latn	25.2	25.8	74.7	75.1	38.2	41.2	76.0	79.4	78.7	81.6	44.1	55.8	55.0	71.2
jav_Latn	27.4	27.2	74.9	73.7	37.9	42.0	73.0	76.1	75.6	77.0	44.8	57.6	56.3	71.7
sun_Latn	26.3	26.2	71.0	70.1	35.9	38.8	68.6	73.2	70.1	76.0	37.0	59.2	47.6	68.1
ilo_Latn	27.9	28.0	64.6	67.3	34.7	39.0	60.9	69.9	63.8	74.6	36.9	45.2	39.9	56.1
war_Latn	26.4	27.2	77.0	77.3	36.9	41.4	70.7	79.3	73.3	81.4	43.9	56.3	50.1	69.3
shn_Mymr	27.4	26.2	28.9	40.6	25.2	31.2	32.0	47.9	33.0	49.8	23.6	32.4	26.4	39.2
kac_Latn	24.9	27.1	33.4	43.2	27.6	35.3	33.1	48.1	29.3	48.7	31.0	33.9	28.6	43.4
Avg.	26.5	26.7	69.6	70.1	37.8	40.5	67.5	73.2	68.9	75.7	44.0	54.5	52.0	66.2
						Α	FR							
eng_Latn	23.8	26.8	85.9	86.7	61.2	50.9	90.6	90.7	92.3	92.1	82.4	82.1	91.4	88.4
afr_Latn	26.8	27.6	82.8	81.0	46.4	40.9	87.4	86.4	88.6	88.0	61.3	71.9	78.4	81.3
hau_Latn	29.6	26.8	65.6	61.0	35.0	33.3	63.9	65.0	65.8	70.2	29.3	41.2	29.8	49.0
lin_Latn	26.6	25.8	44.7	47.4	30.0	33.8	36.6	51.8	39.8	51.6	30.9	37.6	30.4	40.7
yor_Latn	28.3	27.3	50.8	48.4	28.9	31.0	41.6	48.7	40.6	46.7	26.7	32.8	26.8	36.6
ibo_Latn	25.2	27.9	54.4	49.0	29.8	30.4	48.1	51.2	49.4	54.2	30.0	36.8	30.1	41.8
amh_Ethi	28.2	25.8	75.3	68.1	32.8	35.9	57.8	70.6	57.3	67.4	29.2	40.4	27.3	48.4
som_Latn	27.3	28.7	60.8	56.3	30.8	30.3	49.6	56.3	51.8	58.0	30.8	36.1	32.9	42.4
bam_Latn	27.9	27.4	35.7	38.6	27.4	28.6	34.9	40.4	33.0	39.2	32.4	33.7	30.3	36.2
tso_Latn	24.7	26.8	44.4	51.4	29.7	32.1	43.7	56.1	44.9	57.9	32.0	39.2	33.2	41.9

			]	Langua	ge Ada	ptation	Results	on BE	LEBELI	E				
Model		Pal	LM2				Gem	ma2				Aya	a23	
Size		XS		5	2	В	9	В	27	'B	8	В	35	5B
Variant	Рт	LA	Рт	LA	Рт	LA	Рт	LA	Рт	LA	Рт	LA	Рт	LA
nya_Latn	28.2	26.8	54.7	53.4	29.9	30.2	47.0	54.1	50.1	54.9	28.6	33.2	31.4	40.2
zul_Latn	27.2	27.1	54.6	56.9	29.9	32.2	55.3	61.8	55.4	61.2	30.4	37.4	31.3	44.3
fuv_Latn	23.8	28.8	28.9	30.4	25.3	27.3	30.0	30.8	29.6	30.8	28.7	27.9	27.4	28.1
kin_Latn	25.9	24.3	54.3	54.0	32.6	33.8	51.0	60.0	55.2	59.9	30.7	37.7	33.9	38.3
sna_Latn	25.8	28.7	62.4	60.9	34.0	35.7	57.7	62.1	59.8	66.8	32.0	38.6	35.6	46.7
xho_Latn	28.7	26.9	59.8	56.3	32.4	31.0	56.0	63.3	54.3	61.9	29.8	37.3	32.8	41.1
tsn_Latn	28.2	27.4	54.6	56.8	31.0	32.7	46.9	58.3	46.8	54.4	28.2	35.6	33.3	42.3
tir Ethi	27.6	26.3	56.8	52.6	26.9	31.1	37.6	55.8	35.3	51.9	28.4	33.3	27.0	36.2
sot_Latn	29.1	27.9	57.4	57.3	31.6	32.7	51.6	62.2	50.2	58.9	29.9	39.7	31.7	43.4
nso_Latn	27.1	25.4	47.6	53.3	28.8	33.2	45.8	55.9	45.4	51.3	29.0	36.2	32.6	42.1
luo Latn	25.1	27.4	34.6	33.2	29.4	27.8	34.9	36.8	33.8	35.9	29.4	33.8	32.2	33.2
lug Latn	27.1	25.7	42.9	41.7	27.0	27.6	38.8	44.1	38.3	42.9	27.4	33.0	31.3	32.7
wol Latn	27.3	25.7	36.0	34.8	26.3	28.1	34.0	35.7	33.6	33.8	27.3	30.7	27.8	30.2
ssw Latn	26.1	26.4	48.2	48.2	29.0	29.9	46.2	51.0	43.0	51.3	28.4	34.6	32.4	35.6
kea_Latn	27.3	27.1	65.1	63.4	36.4	31.3	54.8	47.3	58.6	52.4	43.6	40.0	50.2	41.9
Avg.	26.9	26.9	54.3	53.7	32.1	32.5	49.7	55.9	50.1	55.7	33.5	39.2	36.1	43.3
	1		1		1	I	ND		1		1		1	
eng Latn	23.8	27.6	85.9	86.0	61.2	49.8	90.3	90.8	92.3	92.0	82.4	84.2	91.4	89.9
hin Deva	26.3	25.0	75.7	73.2	40.8	40.0	77.0	72.3	80.1	76.3	60.6	64.8	73.8	70.9
ben_Beng	27.1	28.1	76.0	73.6	41.1	39.2	76.7	73.6	78.6	77.6	36.1	54.1	48.7	67.7
urd Arab	27.3	27.8	77.0	73.8	41.4	39.3	76.6	75.2	79.8	78.9	39.2	53.8	49.2	68.3
tel Telu	27.2	27.7	71.7	69.6	38.1	36.1	71.3	69.4	75.2	73.0	31.6	43.1	34.6	58.8
tam Taml	28.4	26.1	75.2	72.6	42.3	40.6	75.7	73.6	77.9	76.3	40.3	51.2	61.0	64.7
mar Deva	25.6	24.8	77.1	73.3	38.1	36.0	76.7	73.1	79.2	75.7	39.1	51.8	52.3	65.4
kan Knda	28.6	23.6	78.1	73.0	40.3	41.1	74.7	73.9	77.1	78.2	28.9	52.2	41.1	68.7
ory Orya	26.9	27.0	77.6	72.3	30.9	36.6	60.9	70.4	63.1	74.0	30.6	30.0	40.8	49.6
mal_Mlym	26.8	29.2	79.7	75.9	42.6	39.6	76.1	75.2	80.1	77.1	35.3	44.2	51.6	60.9
pan_Guru	28.6	27.9	76.8	72.1	36.8	35.2	77.0	74.3	77.4	74.1	29.6	49.2	33.0	65.2
snd Arab	26.6	26.2	68.4	68.4	32.4	34.9	59.0	66.4	64.9	69.4	32.3	44.1	39.6	59.7
sin Latn	26.6	24.1	35.1	34.9	28.2	26.8	38.3	36.8	38.9	38.3	30.9	28.9	34.3	32.8
sin Sinh	26.2	28.1	76.9	75.7	35.0	39.9	70.9	74.3	71.4	73.2	30.2	50.3	38.0	61.4
asm_Beng	28.7	24.4	75.9	72.3	36.0	32.8	67.9	70.8	73.3	71.1	34.0	41.3	40.9	58.8
hin Latn	26.7	29.1	68.3	63.9	37.9	38.0	69.4	69.9	74.2	74.3	45.3	48.9	57.6	60.8
bod Tibt	27.3	27.8	50.2	38.7	27.3	28.4	39.1	43.0	35.0	44.8	25.7	26.3	30.1	31.8
ben Latn	28.6	26.4	52.4	51.9	29.8	30.6	49.8	54.1	55.6	57.8	32.2	34.7	38.9	40.7
urd Latn	26.8	27.7	56.3	54.8	34.2	31.8	56.8	56.8	60.0	61.7	36.6	37.8	43.6	46.6
Avg.	27.0	26.8	70.2	67.2	37.6	36.7	67.6	68.1	70.2	70.7	37.9	46.9	47.4	59.1

Table 11: Language Adaptation results on BELEBELE with 5-shot in-context learning. PT: Pre-training; LA: Language Adaptation.

Table 12: Franken-Adapter results on BELEBELE with zero-shot prompting. FL: LLMs instruction-tuned on FLAN mixture; FA: Franken-Adapter; +LR: Franken-Adapter with LoRA Adaptation.

							Frank	en-Ad	lapter	Resul	ts on ]	Belei	Bele								
Model			Pal	LM2						G	emma	2						Aya	a23		
Size		XXS			S			2B			9B			27B			8B			35B	
Variant	FL	FA	+LR	FL	FA	+LR	FL	FA	+LR	FL	FA	+LR	FL	FA	+LR	FL	FA	+LR	FL	FA	+LR
										SEA											
eng_Latn	80.9	76.0	78.9	95.7	95.9	95.8	87.7	85.9	87.4	93.9	93.9	93.6	95.4	95.0	94.0	88.9	83.4	86.4	94.2	87.0	93.2
ind_Latn	74.0	72.3	73.4	91.8	91.9	92.0	78.7	76.1	75.8	88.8	87.6	88.2	90.4	89.7	88.3	82.0	74.3	74.3	89.6	72.7	86.3
tha_Thai	66.8	65.2	65.8	88.3	88.3	88.1	70.0	67.7	68.3	83.6	83.3	82.7	85.7	85.1	85.3	57.2	59.3	63.7	73.9	60.7	79.4
vie_Latn	74.1	72.0	72.0	92.6	92.7	92.6	75.6	74.0	74.9	89.7	89.2	88.4	90.0	89.7	88.8	81.9	75.9	74.6	90.2	75.6	87.6
mya_Mymr	52.0	56.1	56.7	86.8	85.1	85.7	36.3	62.1	60.8	69.7	76.1	77.9	65.2	78.2	78.2	34.0	51.1	56.2	38.1	49.2	69.0
lao_Laoo	44.9	55.9	57.3	81.2	82.3	83.1	43.3	60.9	61.4	61.4	77.3	75.9	59.7	77.1	77.3	31.8	50.6	51.9	38.8	49.2	66.4

Table 12: Franken-Adapter results on BELEBELE with zero-shot prompting. FL: LLMs instruction-tuned on FLAN mixture; FA: Franken-Adapter; +LR: Franken-Adapter with LoRA Adaptation.

							Frank	en-Ac	lapter	Resu	lts on [	BELE	Bele								
Model			Pal	LM2						Ģ	Gemma	2						Ауа	a23		
Size		XXS		Ι	S			2B		l	9B			27B		l	8B			35B	
Variant	Fl	FA	+LR	FL	FA	+LR	FL	FA	+Lr	FL	FA	+LR	Fl	FA	+LR	Fl	FA	+LR	Fl	FA	+LR
khm_Khmr	51.9	52.6	55.8	86.3	84.6	86.7	45.1	65.0	62.6	69.2	78.6	78.4	68.6	81.1	79.4	26.8	46.9	51.4	43.6	51.7	71.2
ceb_Latn	52.2	61.8	62.6 62.2	88.8 86.7	90.6	90.0 87.3	52.9 48.1	64.2 59.8	65.8 64.7	79.0	82.4	84.4 80.9	82.2	84.1	85.9 81.4	45.1	59.8	60.9	57.9	59.1 58.7	77.8 77.8
jav_Latn sun_Latn	55.2	61.8 56.4	58.3	86.3	86.7 84.3	85.4	40.1	56.8	61.7	70.9	80.8 79.6	78.8	71.2	81.7 79.6	79.9	48.1	62.9 57.7	65.3 61.1	62.0 51.2	53.7	75.4
ilo_Latn	41.9	50.7	53.4	79.2	84.0	84.3	43.1	53.0	56.8	63.8	75.9	76.9		74.6	78.2	34.4	45.7	45.3	42.1	47.6	65.0
war_Latn	50.6		63.4	89.3	90.6	90.8	49.3	65.3	64.8		84.7	83.7	79.1	84.1	87.9	42.4	58.8	64.2	53.9	59.0	77.2
shn_Mymr kac_Latn	26.1	33.9 36.8	36.8 39.4	28.8 40.8	52.1 55.4	50.8 58.3	28.0 28.3	39.8 36.0	40.0 38.9		53.3 50.1	53.8 54.1	35.7	54.4 48.6	54.1 53.1	26.8 28.1	33.7 32.0	34.6 37.8	26.4	30.1 33.0	46.2 43.9
Avg.	54.5		59.7			83.6		61.9			78.1	78.4			79.4			59.1			72.6
										AFR											
eng_Latn	80.9	79.1	80.7	95.7	95.4	95.7	87.7	85.2	87.7	93.9	94.3	93.6	95.4	94.9	93.1	88.9	84.2	86.1	94.2	92.2	91.8
afr_Latn	70.4	69.8	71.6	93.3	93.8	93.1	72.4	74.9	75.3	90.1	90.6	89.4	92.1	91.1	89.4	69.6	74.9	74.4	84.0	81.9	87.3
hau_Latn	40.4	38.4	43.8	80.2	75.7	77.9	35.0	42.9	45.4		68.1	71.2	68.1	68.1	74.1	28.0	40.7	40.2	33.8	43.1	58.3
lin_Latn yor_Latn	34.2	36.7 29.7	40.7 32.7	57.1 62.7	62.9 58.9	65.7 59.9	30.2 29.7	34.4 31.9	42.3 34.4	40.9	55.0 46.4	57.3 51.8	42.0	47.6 45.3	58.8 51.9	28.1	34.0 30.4	37.2 33.4	35.7	35.7 31.2	47.0 44.6
ibo_Latn	34.7	35.6	37.2		64.7	65.8	31.4	35.1	44.2		54.8	55.7	48.8	51.7	57.2	29.7	35.6	37.1		37.0	49.1
amh_Ethi	48.7	43.4	50.4	86.9	82.2	83.0	35.7	56.6	55.9	60.3	74.2	75.6	60.3	72.3	73.7	25.2	41.9	40.8	32.8	43.6	57.8
som_Latn	39.9	37.2	39.9	73.3	70.9	72.7	33.9	38.3	41.8		59.3	60.9	52.4	58.2	63.0	29.8	34.8	34.3	36.1		49.6
bam_Latn tso_Latn	34.7	34.3 39.6	37.4 44.3	43.7	45.7 69.7	46.2 70.8	30.2 34.7	30.6 41.1	35.6 45.8		40.8 54.7	41.1 62.6	36.8	40.7 58.3	43.7 62.3	32.6	32.6 36.4	30.8 37.0	36.2	32.6 37.0	38.3 52.6
nya_Latn	38.4	38.8	40.7		67.1	70.1	30.1	34.3	39.2	46.7	55.3	58.1		53.4	59.6	27.1	34.7	34.3	32.1	35.6	46.3
zul_Latn	41.2		46.7	76.2	72.0	75.0	33.7	41.3	42.9	57.4	66.0	69.6	58.2	62.7	68.9	33.0	36.9	37.6	38.8	40.8	52.3
fuv_Latn	30.7	28.0	27.9	31.0	31.9	32.1	29.0	27.3	28.0	28.2	29.8	31.0	29.7	31.2	29.9	27.4	25.7	26.7	31.0	28.1	29.3
kin_Latn sna_Latn	37.1	41.3 44.1	44.3 50.3	68.9 77.6	71.8 75.7	73.8 77.9	35.3 32.4	37.2 42.6	41.0 46.4		64.2 67.0	67.2 69.4	62.3	59.6 65.0	68.4 68.9	32.0	35.3 39.0	34.9 42.2	37.3	36.0 42.7	46.8 56.0
xho_Latn		42.4	47.0	76.6	74.1	76.2	35.4	40.3	44.1	58.4		68.3	60.2	65.3	70.2	30.3	36.9	38.2	38.2	39.9	52.0
tsn_Latn	35.4	38.8	44.6		69.9	70.8	31.8	37.1	43.1	48.8	57.4	63.4	53.3	55.8	61.4	32.3	35.4	36.6	36.6	35.7	49.2
tir_Ethi		38.1	40.9 42.2	70.2	71.9 76.0	71.6 77.9	29.3 29.4	41.6 38.7	44.3 42.9		59.1	60.4 66.9		51.9	57.7 66.8	27.4	33.3 37.4	32.9 37.1	31.6	29.7 39.1	45.1 53.3
sot_Latn nso_Latn	38.1	40.4 38.3	42.2	65.3	69.8	70.7	31.3	35.7	42.9	44.0	64.6 57.6	63.1	51.4	60.6 58.1	63.3	30.0	34.2	35.7	35.8	35.8	47.2
luo_Latn	33.6	31.1	34.4		42.2	42.7	30.0	29.7	32.7	34.1	34.6	36.0		37.0	36.7	27.9	32.1	32.0	34.0	33.0	36.9
lug_Latn	31.6		34.8	51.8	54.9	57.9	29.9	29.7	33.0	38.8	45.0	47.0	40.0	43.9	47.4	29.8	32.2	32.1	35.2	28.9	39.3
wol_Latn ssw_Latn	31.4	32.3 36.3	31.8 41.0	44.0 63.2	38.7 61.3	39.2 66.2	29.2 29.2	26.4 33.9	29.4 38.0	30.2	30.4 51.7	35.3 57.1	31.9 46.8	34.9 51.9	34.2 56.1	28.2	28.9 33.1	29.6 32.7	32.4	30.3 31.6	32.0 41.7
kea_Latn	41.9	37.7	38.8	84.9	79.3	80.6	42.4	37.1	37.4		51.3	52.3		47.0	52.8	46.6	40.1	40.2	57.4	44.9	48.4
Āvg.	40.0	40.2	43.4	67.4	67.1	68.5	36.0	40.2	43.7		57.5				60.4		38.4	39.0	40.3	40.1	50.1
										Ind											
eng_Latn	80.9	81.8	82.7	95.7	94.9	95.3	87.7	86.1	86.9	93.9	93.3	93.0	95.4	94.9	94.2	88.9	85.7	88.1	94.2	92.6	93.1
hin_Deva	62.3		61.3	86.7	86.4	86.9	64.0				78.1	79.0	81.4				65.9	66.9	79.1		76.2
ben_Beng urd_Arab	59.1 57.8	59.6 54.9	61.8 59.4	89.1 89.4	86.9 87.4	87.8 88.7	59.7 60.7	65.0 62.7		79.0	77.3 78.2	78.6 79.0		81.4 80.0	82.3 79.9	42.8	58.0 61.3	59.0 65.0	58.8 65.3	60.3 65.6	74.8 76.7
tel_Telu			51.0		81.1			57.2			75.0		77.0	76.0	76.8					54.3	
tam_Taml		59.0			84.2			59.7			77.4		79.8	78.3	79.8	49.4	53.0	56.4	68.1	55.0	
mar_Deva		61.7			86.4			59.2			78.8	80.7			80.6		56.3 50.3		64.2		71.9
kan_Knda ory_Orya		55.1 44.1			88.0 85.6	88.6 88.9		61.3 51.9			79.2 76.4	80.1 76.8		79.9 77.7			34.6			60.7 37.4	
mal_Mlym		56.6			87.3	89.3	57.8	60.3	60.6		81.9		81.4	78.4		44.9	44.9	51.0		52.7	
pan_Guru		50.6			85.3			57.3			76.6				78.8		49.1			56.3	
snd_Arab sin_Latn		47.2 32.2			83.6 42.0	86.1 43.2		52.7 30.1			68.9 36.2		67.7	73.1 39.8	73.3 38.2		48.7 26.0			53.3 32.1	
sin_Lau		55.7			42.0 87.3			57.8			77.1			75.9			47.6			53.2	
asm_Beng	47.2	49.2	53.9	88.2	86.1	87.8	45.6	54.4	56.4	67.1	72.3	75.2	73.9	73.8	74.9	35.4	41.9	46.1	41.8	46.2	66.3
hin_Latn		47.2			80.2			50.3			70.9				76.4		49.8			57.6	
bod_Tibt ben Latn		29.4 38.3			48.1 66.9			32.4 34.9			45.4 53.1			41.9 60.7			25.8 31.7			24.6 37.2	
urd_Latn			39.0			73.3			39.3			60.7			63.4			37.9		41.4	
Avg.	49.4	50.9	53.8	82.1	79.9	81.8	50.2	54.5	55.8	68.9	71.2	73.1	72.9	73.1	74.3	42.7	48.0	50.8	54.6	53.0	65.2

Table 13: Franken-Adapter results on SIB-200 with zero-shot prompting. FL: LLMs instruction-tuned on FLAN mixture; FA: Franken-Adapter; +LR: Franken-Adapter with LoRA Adaptation.

							Frai	ıken-A	Adapte	er Res	ults or	n Sib-	200								
Model			Pal	LM2						Ģ	Gemma	2						Ауа	a23		
Size		XXS			S			<b>2B</b>			9B			27B			8B			35B	
Variant	FL	FA	+LR																		
										SEA											
eng_Latn	85.3		82.4			77.9	82.4	82.4	79.9		81.4	80.4		81.9	82.4		80.8	79.8	82.8	80.8	79.8
ace_Arab ace_Latn	27.9	51.5 78.4	47.1 71.6	53.4	70.1 80.9	67.6 77.0	37.7 62.3	45.6 68.6	50.5 74.0	53.4 73.5	64.2 76.5	65.2 79.9	46.6	62.7 73.0	67.6 81.9	37.4 63.6	46.5 74.7	38.4 61.6	39.4 68.7	51.5 73.7	65.7 76.8
ban_Latn	75.0	80.9	76.5	73.0	77.0	77.9	68.6	74.0	76.0	81.4	78.4	78.9	81.9	77.5	81.4	70.7	75.8	66.7	71.7	70.7	75.8
bjn_Arab	17.2	43.6	47.1	55.4	63.7	62.3	31.4	42.2	48.0		59.8	62.3	44.1	59.3	64.7	36.4	42.4	39.4	40.4	48.5	58.6
bjn_Latn bug_Latn	73.0	78.9 67.2	75.0 71.1	76.5 63.7	79.4 74.0	81.4 72.5	67.6 57.4	71.6 62.3	71.1 64.2	80.4	78.9 69.6	79.9 69.1	63.2	78.9 68.6	79.9 70.1	55.6	73.7 66.7	60.6 54.5	65.7	70.7 69.7	71.7 75.8
ceb_Latn	79.4	84.3	79.4	79.9	77.9	77.0	75.5	79.4	77.9	85.3	84.3	79.9	83.8	84.3	85.3	73.7	77.8	75.8	77.8	76.8	79.8
ilo_Latn	68.6	81.9	80.4	72.5	80.9	81.9	73.5	79.4	81.4	78.9	83.8	82.4	79.9	85.3	82.4	68.7	78.8	73.7	66.7	76.8	81.8
ind_Latn jav_Latn	85.8	83.8 81.4	80.4 77.9	77.5	80.4 76.5	80.9 76.5	84.8 73.0	83.3 76.0	80.9 75.5	83.8 82.4	83.3 81.4	83.3 79.9	82.8	80.9 81.4	83.3 81.4	84.8	78.8 76.8	74.7 67.7	80.8 79.8	77.8 73.7	78.8 77.8
kac_Latn	41.2	64.7	66.7	42.2	70.6	70.1	35.8	63.7	67.6	50.0	71.6	76.5	49.0	70.6	74.5	48.5	62.6	60.6	45.5	60.6	72.7
khm_Khmr	82.4	85.3	79.9	80.9	77.9	77.9	71.6	79.9	76.0	83.8	81.4	83.3	77.0	82.8	83.8	55.6	73.7	70.7	62.6	74.7	74.7
lao_Laoo min_Arab	79.9	86.8 40.7	80.4 45.1	78.4	82.8 68.1	83.8 68.6	69.6 32.4	81.4 44.1	78.4 51.0	76.5 44.6	81.4 60.3	81.4 59.3	73.0	82.8 59.8	82.8 62.3	55.6	75.8 43.4	66.7 30.3	58.6	74.7 41.4	77.8 54.5
min_Latn	76.0	81.9	77.0	76.5	78.9	81.9	70.1	75.5	77.0	81.9	85.3	83.8	77.5	83.3	82.4	66.7	78.8	71.7	73.7	77.8	79.8
mya_Mymr	78.9	83.3	78.4	77.9	79.9	81.9	65.2	79.9	77.5	80.4	84.3	83.3	78.9	81.9	80.9	40.4	72.7	66.7	56.6	63.6	74.7
pag_Latn shn_Mymr	67.6	83.3 76.5	78.9 79.4	76.0	80.4 78.9	82.4 80.4	67.6 42.6	76.0 76.0	77.5 80.9	77.0	80.4 79.9	81.9 81.4	72.5	85.3 78.4	83.8 78.9	65.7 53.5	73.7 70.7	69.7 66.7	68.7	71.7 71.7	75.8 74.7
sun_Latn	77.0	82.8	79.4	76.5	78.9	81.4	74.0	78.4	79.4	80.4	81.4	80.9	80.4	80.9	82.4	72.7	77.8	72.7	71.7	73.7	82.8
tgl_Latn	83.3	81.9	77.9	78.4	77.0	80.4	77.9	77.0	76.5	85.3	83.3	81.9	83.3	80.4	82.8	79.8	82.8	77.8	81.8	79.8	77.8
tha_Thai vie_Latn	84.8	85.8 85.8	79.4 78.9	76.5	78.4 77.9	79.9 79.9	82.8 81.9	81.4 81.4	77.0 80.9	80.4 81.9	83.3 82.8	82.4 82.4	81.9	82.4 82.4	81.9 81.9	85.9	73.7 83.8	66.7 72.7	75.8	75.8 76.8	75.8 79.8
war_Latn	75.0	80.9	75.0	72.5	77.9	77.9	77.5	81.4	78.4		81.9	79.9	81.9	83.3	83.3	79.8	83.8	82.8	78.8	77.8	78.8
zsm_Latn	85.3	83.3	77.0	77.0	79.4	81.9	83.8	80.9	80.9	85.3	85.8	82.4	86.8	84.3	85.3	80.8	82.8	70.7	79.8	79.8	78.8
Avg.	67.2	76.7	73.7	70.6	77.0	77.6	65.9	72.9	73.5	74.4	78.6	78.5	72.6	78.1	79.5	64.3	72.4	65.6	66.9	70.8	75.2
										AFR											
eng_Latn	85.3	83.3 82.4	79.9 79.9		77.5	80.9		83.3 81.4	66.7 65.2	83.3 82.8	82.8 82.4	80.9		82.8 82.4	83.8 84.3	1	83.8 80.8	73.7 71.7	82.8 78.8	76.8	79.8
afr_Latn aka_Latn	81.9	60.3	65.2	76.0 64.7	79.4 72.1	80.4 72.5	80.4 43.6	56.9	46.6	63.2	82.4 74.5	79.4 74.5	82.4	82.4 65.7	84.5 74.0	75.8	80.8 65.7	59.6		73.7 54.5	76.8 67.7
amh_Ethi	75.5	77.0	76.0	80.4	79.4	82.8	55.9	76.5	57.8	75.5	84.3	80.9	78.4	80.9	80.9	29.3	69.7	63.6	29.3	63.6	78.8
bam_Latn	38.7 49.5	51.5 56.9	52.9 58.3	51.0 69.1	58.3 68.1	58.3 69.1	35.3	49.0 49.0	40.7 41.7	53.9 57.8	61.3	63.7 69.1		57.8 61.8	61.3 67.6	43.4	48.5 57.6	48.5 52.5	51.5 52.5	40.4 51.5	51.5 58.6
bem_Latn cjk_Latn	49.5	30.9 49.5	50.0	41.2	44.6	49.5	44.6	49.0 39.7	38.2	50.5	66.2 51.5	50.5	59.3 47.5	48.0	47.1	45.5	43.4	32.3 39.4	46.5	40.4	58.0 50.5
dyu_Latn	41.7	43.6	51.5	48.5	48.0	54.4	44.1	47.1	41.7	54.9	51.0	53.9	51.5	52.5	50.5	38.4	43.4	42.4	45.5	36.4	52.5
ewe_Latn	37.7	55.9	60.3		64.7	66.2	34.3	47.5	42.2		62.3	72.5		60.8	68.1	48.5	49.5	50.5	48.5	41.4	67.7
fon_Latn fuv_Latn	35.3	45.1 52.9	51.5 56.9	38.2 50.5	53.9 57.4	50.0 58.8	36.8 45.1	43.1 50.0	39.2 40.7	51.0 52.5	60.3 60.3	61.3 59.3	46.1	55.9 52.9	55.9 52.5	48.5	53.5 57.6	53.5 57.6	50.5	39.4 52.5	58.6 67.7
hau_Latn	73.5	71.1	72.5	78.4	80.9	80.9	47.5	68.6	57.4	77.0	78.4	76.5	77.9	79.9	83.3	48.5	77.8	70.7	47.5	67.7	83.8
ibo_Latn		73.5	72.1		77.5	80.9		65.7			78.9			78.4	79.9		66.7			59.6	68.7
kam_Latn kbp_Latn		50.5 58.8			54.4 65.7			42.6 58.3	40.7 49.5		52.9 69.6	54.9 73.0		51.0 61.3			49.5 49.5			50.5 41.4	
kea_Latn	71.6	69.6	66.7	74.5	77.9	83.3	66.7	63.7	51.5	80.9	76.0	76.0	75.5	71.1	76.0		69.7		78.8	64.6	71.7
kik_Latn		52.5		1	61.3			53.9			59.8 81.9			52.0			44.4			41.4	
kin_Latn kmb_Latn		72.1 51.5			80.9 52.0			44.6	57.4 39.2	1	54.9			78.4 49.0			61.6 49.5			59.6 47.5	
kon_Latn		76.0		57.8	75.0	76.5	53.4	67.2	56.4	57.4	79.4	81.9	59.8	77.0	77.9		66.7			63.6	
lin_Latn		71.6			74.5			67.2			77.0 72.1			74.0			68.7			59.6	
lua_Latn lug_Latn		61.8 60.3			67.6 69.1			49.5 49.5	46.1		67.6				68.6 68.6		56.6 57.6			57.6 48.5	
luo_Latn	45.6	55.9	62.3	52.0	61.3	64.7	47.1	52.0	40.7	49.5	57.8	63.7	52.5	57.4	63.2	47.5	48.5	45.5	46.5	45.5	59.6
mos_Latn		41.7			42.2		1		36.8		47.5				52.0	1	49.5			40.4	
nso_Latn nus Latn		71.1 41.2			74.0 54.9				47.5 36.8		76.5 60.3				79.4 54.4		69.7 42.4			60.6 36.4	
nya_Latn		76.0			79.4		49.0	67.2	51.5	71.1	77.9	75.5	71.1	78.9	78.9	43.4	65.7			73.7	
run_Latn		73.5		1	74.5				54.4		74.5				76.5		57.6			58.6	
sag_Latn sna_Latn		54.4 74.0			62.3 78.4	62.7 76.0			40.7 56.4		66.2 76.0	68.6 76.5			66.7 82.8		56.6 58.6			48.5 67.7	
som_Latn	61.3	73.0	72.5	75.5	77.5	78.4	54.4	66.2	56.4	73.5	79.9	75.5	72.1	79.4	77.5	48.5	71.7	68.7	62.6	56.6	68.7
sot_Latn	57.4	72.5	74.5	73.0	74.0	76.5	49.5	69.1	52.9	68.6	77.5	77.0	67.2	78.9	79.9	51.5	60.6	61.6	44.4	63.6	69.7

Table 13: Franken-Adapter results on SIB-200 with zero-shot prompting. FL: LLMs instruction-tuned on FLAN mixture; FA: Franken-Adapter; +LR: Franken-Adapter with LoRA Adaptation.

							Frai	ıken-A	Adapte	er Res	ults or	n Sib-	200								
Model			Pal	LM2						G	emma	2						Aya	a23		
Size		XXS			S			<b>2B</b>			9B			27B			8B			35B	
Variant	FL	FA	+LR	FL	FA	+LR	FL	FA	+LR	FL	FA	+LR	FL	FA	+LR	FL	FA	+LR	FL	FA	+LR
ssw_Latn	52.5	74.0	73.5	70.1	76.0	77.0	48.0	67.2	52.0	68.6	77.5	76.5	63.7	72.1	75.5	42.4	64.6	59.6	48.5	56.6	69.7
taq_Latn	46.6	49.0	47.5	49.5	51.5	58.3	44.1	48.5	43.6	51.5	55.9	51.5	52.0	52.0	52.5	48.5	56.6	50.5	58.6	50.5	56.6
taq_Tfng	11.3	27.0	27.5	21.6	23.0	25.0	26.5	27.0	25.0	22.1	27.5	26.5	32.4	27.0	25.5	30.3	26.3	27.3	30.3	15.2	27.3
tir_Ethi	53.9	63.2	68.1	73.5	75.0	76.5	44.6	69.1	51.5	62.7	80.9	82.4	59.3	76.5	75.5	30.3	62.6	54.5	31.3	47.5	66.7
tsn_Latn	44.6	66.2	69.6	66.7	74.5	74.5	45.6	64.2	51.5	63.2	77.9	79.4	63.2	74.0	79.4	51.5	65.7	61.6	57.6	64.6	74.7
tso_Latn	39.7	61.8	70.1	64.2	76.0	77.0	46.1	59.8	47.5	56.9	74.0	75.5	58.3	72.5	77.9	45.5	60.6	60.6	53.5	60.6	72.7
tum_Latn	60.3	77.9	74.0	68.1	74.5	75.0	44.1	62.7	53.9	68.6	78.4	79.9	63.2	74.0	77.5	52.5	58.6	62.6	57.6	61.6	66.7
umb_Latn	38.7	48.0	47.1	40.2	45.6	46.1	37.3	38.7	37.3	50.5	49.0	50.0	50.0	47.1	45.1	44.4	45.5	45.5	51.5	40.4	48.5
wol_Latn	52.9	52.0	54.4	61.3	66.2	66.7	49.0	57.4	51.0	59.3	59.3	63.2	59.3	63.7	59.8	51.5	57.6	60.6	55.6	53.5	62.6
xho_Latn	69.6	78.4	77.9	76.0	77.0	80.4	54.9	71.1	54.4	73.5	81.9	79.4	77.0	79.4	83.3	47.5	67.7	58.6	57.6	62.6	74.7
yor_Latn	64.2	63.7	67.2	70.6	72.5	75.5	52.0	56.4	44.6	66.7	73.5	72.1	62.7	68.1	69.1	47.5	56.6	57.6	60.6	54.5	66.7
zul_Latn	63.2	78.9	73.0	75.5	78.9	79.9	52.5	73.0	53.9	70.6	81.9	78.4	70.6	82.4	81.4	53.5	66.7	61.6	63.6	68.7	72.7
Ävg.	51.3	62.2	63.5	60.9	66.9	68.7	47.3	57.9	47.8	61.0	68.8	69.2	60.2	66.1	68.3	48.5	58.7	55.3	52.9	53.8	64.7
	1			1			1			IND			1						1		
				1 - < 0																	
eng_Latn	85.3	84.8	84.3	76.0	75.0	78.4	82.4	81.4	81.4	83.3	81.4	81.4	83.3	82.4	84.3		85.9	77.8	82.8	79.8	76.8
asm_Beng	73.0	80.9	79.4	77.0	78.4	79.9	69.6	73.0	68.6	82.8	83.8	82.4	79.4	82.4	79.4	56.6	65.7	62.6	61.6	68.7	72.7
awa_Deva	80.9	84.8	82.4	79.4	78.9	79.9	77.5	74.5	73.5	80.9	80.9	80.4	78.9	79.9	82.4	81.8	78.8	72.7	83.8	79.8	80.8
ben_Beng	81.9	84.8	79.9	80.9	78.9	81.4	77.9	80.4	76.0	83.8	84.3	82.4	84.3	82.4	84.3	61.6	80.8	72.7	70.7	76.8	77.8
bho_Deva	76.5	81.4	80.4	75.5	78.9	77.9	74.0	73.5	74.0	79.9	83.8	82.4	77.0	80.9	83.8	74.7	82.8	72.7	76.8	77.8	77.8
dzo_Tibt	40.2	71.6	68.1	63.7	75.5	77.0	23.5	60.8	56.9	60.8	74.5	77.5	49.0	60.8	67.2	26.3	33.3	32.3	28.3	38.4	59.6
guj_Gujr	77.5	82.4	82.4	78.4	79.9	81.9	74.5	79.4	77.5	81.4	85.8	84.8	81.9	81.4	85.3	55.6	80.8	69.7	67.7	74.7	77.8
hin_Deva	81.9	83.3	83.8	82.8	74.5	80.9	83.3	80.9	77.9	86.8	84.8	83.3	82.4	84.3	82.8	81.8	82.8	75.8	81.8	75.8	77.8
hne_Deva	78.9	84.3	83.8	77.9	75.0	80.4	74.5	73.0	77.5	82.4	81.4	79.9	78.4	81.4	80.4	77.8	83.8	72.7	78.8	79.8	79.8
kan_Knda	77.5	83.8	81.9	79.9	77.5	78.9	74.0	77.5	73.5	84.3	81.4	83.3	83.3	84.8	86.3	52.5	70.7	69.7	68.7	73.7	73.7
kas_Arab	64.7	69.6	70.1	77.0	79.4	82.4	63.7	63.7	66.2	74.5	75.5	74.0	70.6	75.0	77.5	52.5	68.7	64.6	63.6	67.7	70.7
kas_Deva	56.9	61.3	64.2	74.5	71.6	79.4	51.0	53.9	57.8	64.7	69.1	73.0	63.2	69.1	66.7	62.6	59.6	56.6	63.6	56.6	62.6
lus_Latn	58.3	78.4	75.5	59.8	72.1	77.9	61.8	71.1	70.6	77.9	80.9	80.9	78.4	82.4	81.9	54.5	65.7	67.7	54.5	66.7	76.8
mag_Deva	81.9	81.4	79.4	78.9	74.5	78.4	77.5	74.5	76.0	82.8	79.9	80.9	79.9	84.8	81.9	77.8	81.8	68.7	81.8	73.7	75.8
mai_Deva	83.8	83.8	82.8	77.0	77.5	81.9	76.0	74.5	76.0	80.4	83.8	82.8	78.9	82.4	81.4	76.8	81.8	71.7	79.8	78.8	79.8
mal_Mlym	77.0	79.4	83.8	80.9	77.9	80.9	73.5	72.1	76.5	83.8	81.4	80.9	80.4	83.3	84.8	66.7	70.7	66.7	73.7	71.7	76.8
mar_Deva	82.4	80.4	81.9	78.4	79.4	79.9	75.5	75.5	77.0	83.3	82.4	83.8	78.4	85.3	87.3	73.7	78.8	70.7	75.8	74.7	79.8
mni_Beng	34.8	55.9	64.2	57.4	72.5	77.0	44.6	52.5	54.9	56.4	76.0	75.5	50.5	69.1	77.9	27.3	59.6	51.5	40.4	52.5	72.7
pan_Guru	75.5	80.4	78.9	76.5	75.5	80.9	72.1	78.4	74.5	85.3	84.3	84.3	83.3	81.9	83.8	44.4	67.7	61.6	63.6	70.7	76.8
san_Deva	71.6	76.0	75.5	76.0	75.5	77.9	66.2	65.2	67.2	78.4	77.9	79.4	69.6	73.5	77.5	68.7	68.7	60.6	75.8	67.7	71.7
sat_Olck	13.7	23.0	24.5	37.7	26.5	28.4	34.8	24.5	29.9	69.6	43.6	48.0	67.6	36.3	41.2	26.3	26.3	27.3	26.3	14.1	35.4
sin_Sinh	78.9	81.9	82.4	77.0	74.0	75.5	61.3	73.5	76.0	83.8	82.4	83.8	77.5	81.4	81.4	46.5	74.7	70.7	65.7	67.7	78.8
snd_Arab	72.1	81.4	80.9	77.9	76.5	79.9	63.7	70.6	70.1	77.0	82.8	83.3	80.4	80.9	84.8	54.5	74.7	72.7	63.6	74.7	80.8
tam_Taml	79.4	82.8	79.4	80.4	78.9	80.9	77.9	76.5	77.0	82.4	83.8	83.8	82.4	83.3	83.3	69.7	70.7	66.7	76.8	72.7	73.7
tel_Telu	77.9	85.3	84.3	79.4	78.4	82.8	78.9	77.0	77.0	85.8	84.3	85.8	83.3	86.8	87.3	60.6	77.8	67.7	63.6	71.7	77.8
urd_Arab	79.9	83.3	84.8	77.0	77.5	80.9	73.5	74.0	74.5	84.3	85.3	84.3	83.8	85.3	84.8	61.6	80.8	71.7	76.8	73.7	79.8
Avg.	70.9	77.2	76.9	74.5	74.6	77.8	67.8	70.5	70.7	79.1	79.8	80.1	76.4	78.5	80.0	60.6	71.3	65.2	67.2	68.5	74.0

Table 14: Franken-Adapter results on FLORES-200 with zero-shot prompting. FL: LLMs instruction-tuned on FLAN mixture; FA: Franken-Adapter; +LR: Franken-Adapter with LoRA Adaptation.

						I	ranke	en-Ad	apter	Result	s on F	LORE	s-200								
Model			Pal	LM2						G	emma	2						Aya	a23		
Size		XXS			S			2B			9B			27B			8B			35B	
Variant	FL	FA	+LR	FL	FA	+LR	FL	FA	+LR	FL	FA	+LR	FL	FA	+LR	FL	FA	+LR	FL	FA	+LR
										SEA											
ind_Latn																				54.2	
tha_Thai	44.0	38.4	42.3	48.2	40.6	44.6	37.4	37.6	35.1	42.4	42.4	41.9	43.6	41.8	42.4	23.4	29.0	35.1	29.3	18.9	39.2
vie_Latn	57.0	56.4	57.2	60.5	59.7	59.6	49.4	49.9	50.3	57.1	57.3	56.5	57.2	56.8	58.0	61.8	62.4	60.0	61.8	57.3	60.9
zsm_Latn	62.6	63.8	64.8	67.9	66.8	67.0	56.6	59.6	60.7	63.1	65.1	64.5	64.6	63.6	65.1	50.5	62.6	63.9	54.2	46.0	64.9
tgl_Latn	55.2	55.4	56.4	59.5	59.1	59.4	51.4	52.1	54.2	54.9	56.6	57.0	55.2	54.1	57.7	37.1	52.0	55.7	47.2	50.2	56.7

Table 14: Franken-Adapter results on FLORES-200 with zero-shot prompting. FL: LLMs instruction-tuned on FLAN mixture; FA: Franken-Adapter; +LR: Franken-Adapter with LoRA Adaptation.

						I	Franke	en-Ad	apter	Result	s on F	LORE	s-200								
Model			Pal	LM2						G	emma	2						Aya	a23		
Size		XXS			S			2B			9B			27B			8B			35B	
Variant	FL	FA	+LR	FL	FA	+LR	FL	FA	+LR	FL	FA	+LR	FL	FA	+LR	FL	FA	+LR	FL	FA	+LR
mya_Mymr	9.3	2.6	21.8	37.1	29.6	32.8	12.9	13.3	23.8	14.7	33.2	27.8	16.0	16.9	31.1	3.6	9.3	24.3	7.0	20.4	28.1
lao_Laoo khm_Khmr	29.9	30.8 25.0	39.9 31.0	40.5	27.6 32.5	38.0 33.1	27.3 22.6	26.7 19.5	34.3 28.5	24.3	40.9 32.7	40.1 31.3	25.0	1.2 26.5	41.7 31.3	9.6 8.6	26.0 15.2	31.1 26.0	17.0	25.4 17.4	37.5 30.1
ceb_Latn	35.4	37.4	56.5	57.0		58.8	34.1		53.7	37.0	48.0	57.7	46.9	52.4	58.0	27.0	46.0	55.9	32.3	34.2	56.7
jav_Latn	30.3	19.3	46.7	49.8	48.3	49.7	30.4	30.8	46.7	36.2	33.1	50.6	37.7	38.9	51.0	19.4	45.2	48.5	29.0	37.4	50.4
sun_Latn ilo_Latn	32.7	42.4 18.7	42.2 22.1	45.2	43.9 50.5	46.1 51.6	30.4 24.3	31.5 26.8	41.5 45.6	33.8 26.8	42.1 39.4	43.9 51.3	36.3	40.9 45.2	43.4 52.3	26.8	24.1 31.0	43.8 47.1	31.0	34.9 26.1	43.6 51.4
war_Latn	15.4	31.3	31.9	38.3	43.2	54.3	28.8	30.5	52.9	32.8	37.8	57.0		51.5	58.5	23.8	34.1	55.3	27.6	27.5	58.0
bug_Latn	21.7	21.8	24.7	23.4	25.3	27.5	13.5	17.3	23.9	25.7	25.7	26.6	25.5	25.2	27.1	9.1	16.0	23.0	23.8	17.4	26.7
pag_Latn shn_Mymr	25.7	23.0 5.8	23.9 1.6	26.3	28.1 5.0	28.6 6.4	25.8 4.0	26.7 2.2	40.7 29.5	27.9	28.5 6.3	42.5 30.0	26.5	36.4 0.7	43.6 31.4	21.0	26.6 2.7	42.4 26.0	24.7	21.9 16.5	43.8 28.7
min_Latn	28.1	19.6	17.9	46.1	48.9	52.5	35.1	34.4	47.1	37.3	43.0	50.7	37.6	45.2	52.5	34.2	43.1	50.0	35.6	35.5	52.2
ace_Latn ban_Latn	16.8	22.9 29.6	28.7 31.8	28.8	28.5 34.4	36.7 38.3	11.1 29.8	7.8 29.0	33.1 42.0	28.6 32.6	32.9 38.4	37.5 44.2	28.1	32.9 40.9	37.9 45.5	2.3	19.2 38.1	35.5 42.5	1.0	24.7 34.2	39.0 44.9
bin_Latn	20.3	29.0 9.4	16.0	36.5	30.9	35.1	35.2	30.9	42.0 23.5	37.0	35.8	26.6	36.6	40.9 34.0	45.5 32.9	28.8	9.1	42.5	34.3	30.3	32.0
ace_Arab	10.2	6.2	4.6	8.8	1.8	5.5	8.3	1.7	11.7	10.6	1.6	6.8	10.2	1.6	13.4	9.9	0.9	2.3	9.4	1.4	13.5
bjn_Arab	10.5	7.5 5.5	8.0 7.5	5.0 3.5	4.6 1.1	10.3 1.1	6.6 2.7	1.7 2.6	10.2 1.9	10.9	9.8 9.2	8.3 1.2	10.3 6.9	1.6 0.9	17.9 18.2	10.1 8.3	1.3 1.0	8.4 2.6	10.0	3.6 1.4	20.6 11.2
min_Arab Avg.	28.5	27.7	<b>32.3</b>	37.6	36.1	<b>39.3</b>	27.8	2.0	<b>37.1</b>	32.0	9.2 35.9	<b>40.0</b>	33.2		<b>42.5</b>	22.9	28.8	<b>37.1</b>	27.1	27.7	<b>41.6</b>
	1			1			1			AFR			1						1		
swa_Latn	51.1	47.0	52.7	61.0	58.4	59.0	30.8	38.1	45.0		55.2	56.6	55.7	52.2	57.9	9.0	30.7	41.7	11.0	29.4	52.0
lin_Latn	16.4	10.2	10.9	17.0	32.3	31.2	8.4	10.6	34.0	13.5	19.9	39.5	13.6	17.7	41.7	7.4	16.0	37.5	10.4	11.7	41.8
yor_Latn	16.6	8.6	12.1	25.9	22.8	23.1	18.9	10.8	16.9	10.5	12.1	18.7	10.1	8.3	18.6	7.0	5.9	16.4	10.7	4.9	18.5
ful_Latn ibo_Latn	13.1 27.9	16.5 20.8	11.2 29.2	6.1 34.4	13.4 35.5	12.3 36.9	8.3 21.8	9.5 20.4	13.4 27.9	8.1 23.2	9.9 29.5	14.4 33.7	11.3	8.8 13.0	15.7 34.0	4.8	8.3 17.0	13.0 27.0	10.3	6.2 15.3	15.4 33.9
orm_Latn	1.7	5.7	7.5	11.7	16.0	22.1	9.1	13.1	15.6	9.8	9.1	24.8	10.7	11.1	24.6	9.2	4.1	13.4	10.8	10.0	23.3
som_Latn	27.0	30.6	34.4	40.7	40.3	40.6	19.3	24.2	29.7	21.0	31.3	36.3	20.1	23.6	36.2	16.6	26.0	27.4	20.4	26.4	35.3
tso_Latn nya_Latn	15.3	12.7 14.4	11.5 34.8	17.1 43.5	29.1 43.3	36.7 43.1	10.2 9.4	12.1 13.0	25.6 28.5	11.1	14.8 30.7	37.7 37.2	13.0	14.4 25.5	40.7 37.9	6.2 5.4	8.4 13.5	24.1 26.9	8.7	8.9 14.7	34.0 34.5
zul_Latn	14.2	15.3	36.4	48.6	47.5	48.3	13.9	17.0	27.4	14.6	25.9	36.0	18.9	25.2	38.1	7.3	10.1	26.8	9.7	11.6	37.5
kin_Latn	12.4	11.7	17.2	18.4	33.3	34.9	8.8	11.3	15.7		22.1	26.8		19.6	29.7	7.3	10.4	13.5	8.2	10.2	24.6
run_Latn sna_Latn	14.3	14.0 15.4	15.6 29.6	16.5 39.4	28.0 39.6	30.1 39.9	9.9 7.9	11.9 14.9	15.9 26.7	10.0	19.2 26.9	24.6 34.3	12.8 19.8	17.6 26.2	26.5 35.7	6.8 4.8	11.0 14.9	15.9 24.7	8.8 7.9	10.2 11.5	21.7 32.4
xho_Latn	25.3	14.8	30.5	43.3	43.2	44.4	16.3	17.0	29.9	14.9	27.0	35.8	20.7	25.4	37.4	7.5	12.0	27.1	9.7	11.8	35.8
tsn_Latn	10.1	5.6	17.4	30.2	40.9 7.8	43.2	8.6	12.6 0.4	29.5 13.5	10.5	21.1 7.6	40.0	17.3	24.0 2.9	41.9	5.5	8.8	29.5 10.2	7.9	9.4	38.0 15.8
tir_Ethi kik_Latn	0.9	0.6 11.1	1.0 16.0	7.1	7.8 17.5	10.8 13.7	0.4 13.6	0.4 11.7	7.8	4.2	18.2	19.4 14.5	1.9	12.9	19.1 15.2	4.9	3.7 7.5	4.2	7.1	2.7 9.7	15.8 15.4
kon_Latn	14.0	9.6	9.9	14.6	20.5	28.7	8.1	10.0	33.5	10.9	19.4	41.8	15.5	11.5	41.3	7.2	11.0	37.0	8.5	10.5	42.0
lua_Latn umb_Latn	15.2	8.6 12.2	19.9 14.3	10.4	25.1 16.1	25.3 16.0	6.8 9.4	10.3 11.5	22.7 7.3	8.9 12.7	14.9 8.6	26.7 8.2	16.0	7.3 3.4	30.8 11.2	5.8 6.4	11.3 7.6	21.0 5.6	7.3	7.5 8.0	24.8 10.5
sot_Latn	11.4	12.2	30.9	43.9	43.2	45.8	9.4	11.5	34.9	10.8	25.2	40.7	20.1	26.1	41.5	6.1	10.9	32.7	8.1	10.4	39.8
mos_Latn		12.4	15.3		14.1	14.7	12.9	10.2	8.8	13.3	7.3	7.9		13.2	9.6	3.0	11.2	2.9	11.1	7.8	6.5
nso_Latn knc_Latn	12.3	15.4 8.2	14.5 8.5	28.4	34.4 7.0	39.1 6.7	8.7 8.0	11.2 7.6	26.8 9.5	9.5	18.0 13.0	39.4 15.9	17.9	24.6 5.2	42.1 14.4	6.2 5.3	8.2 7.4	29.3 9.2	8.5 8.7	10.9 8.7	36.3 14.1
knc_Arab	7.2	0.8	0.6	6.9	6.3	5.8	3.9	0.9	1.0	7.5	3.2	1.1	7.4	2.3	2.1	7.0	0.5	0.2	6.8	0.5	0.7
luo_Latn	16.0	12.9	16.8		12.8	9.8	11.2	9.4	12.3		17.5	13.1	11.7	4.6	13.4	5.4	11.2	6.1	7.3	8.5	12.1
bem_Latn lug_Latn	11.3 8.3	7.6 14.1	9.9 11.0		19.7 29.2	16.7 30.2	8.5 8.0	9.1 11.2	6.1 15.6	9.7 9.1	13.4 17.3	10.5 25.5		10.2 16.3	13.6 27.2	5.5	1.9 8.8	0.7 12.3	7.6	8.8 9.1	15.2 22.0
wol_Latn	9.1		11.0		15.9		9.0	10.3	7.4	14.8	8.8	23.3 9.2	16.1	7.6	11.8	5.4	8.8 5.0	5.5	13.7	9.1 8.2	9.2
kmb_Latn	12.7	2.3	12.0	14.7	15.6	15.6	7.8	7.1	14.4	14.0	11.3	21.2	14.7	3.8	23.6	7.3	9.7	15.6	11.6	7.7	20.2
kam_Latn ewe_Latn	6.9	10.3 14.9	15.1 10.0	19.9 3.8	19.4 10.6	14.3 11.0	11.5 6.2	9.9 9.0	12.3 16.9	22.2	22.4 9.9	18.1 28.3	21.0	9.7 5.4	19.3 29.7	5.7	2.5 6.3	0.3 18.2	8.5 5.3	12.3 6.4	14.0 27.4
ssw_Latn		14.9		14.9		34.1	1.7	12.9	21.5	9.2	9.9 19.9	28.3		20.4	31.3	2.9	0.3 9.1	17.6	8.5	0.4 9.4	27.4
tum_Latn	9.0	12.3	25.3	24.2	32.0	33.0	8.4	10.8	23.1	13.9	18.6	29.4		15.8	30.2	5.6	11.4	20.8	8.6	10.7	26.2
fon_Latn din_Latn	10.9	10.2 5.1	5.1 7.7	10.0	9.2 8.6	12.7 10.4	8.4 5.8	5.3 7.4	12.1 9.3	7.7 6.7	7.0 7.5	18.3 15.9	11.1	3.7 8.0	19.2 15.3	6.6 5.5	5.2 6.0	14.4 11.3	6.9 9.4	3.6 5.7	18.1 14.9
kbp_Latn	9.3	4.7	7.5		11.1	15.6	6.7	6.1	9.5 13.7	5.8	7.1	19.4	10.4	3.7	21.3	3.6	5.1	12.2	6.8	6.6	19.2
cjk_Latn	14.1	6.1	12.1	16.1	13.2	14.3	8.0	9.2	12.2	15.1	8.8	14.2	15.6	8.8	14.9	6.6	6.9	11.1	7.7	7.7	13.3
nus_Latn taq_Latn	9.6	9.9 16.8	7.8 4.4	1.7 4.6	2.1 8.0	2.8 7.6	4.8 7.9	5.0 7.5	13.4 8.8	4.5 8.5	6.9 8.3	17.8 13.3	8.9 14.1	4.6 5.1	17.2 13.9	2.7	3.7 6.5	12.4 7.3	8.1 8.7	5.0 8.8	17.0 10.1
taq_Latif taq_Tfng	2.1	2.5	1.0	1.1	1.1	0.8	0.3	0.3	0.2	0.8	0.8		1.2	0.2	1.3	0.7	0.4	0.1	3.5	0.9	0.9

Table 14: Franken-Adapter results on FLORES-200 with zero-shot prompting. F	FL: LLMs instruction-tuned on FLAN mixture; FA: Franken-Adapter;
+LR: Franken-Adapter with LoRA Adaptation.	-

						ŀ	ranke	en-Ad	apter	Result	s on F	LORE	s-200								
Model			Pal	LM2						G	emma	2						Aya	a23		
Size		XXS			S			2B			9B			27B			8B			35B	
Variant	FL	FA	+LR	FL	FA	+LR	FL	FA	+LR												
sag_Latn Avg.	15.8 13.9	15.7 12.2	13.0 <b>16.0</b>	9.5 19.3	13.7 23.1	15.0 <b>24.1</b>	7.4 9.6	7.5 10.9	22.0 <b>18.3</b>			31.6 <b>24.4</b>	15.0	6.4 13.2	33.2 <b>25.7</b>	3.7	7.8 9.1	28.2 16.9	14.4 9.1	10.4 9.5	32.1 23.4
0	1			I			I			IND			1			1			1		
	62.4	50.0	54.0	50 7	5( )	50.1	45.0	27.6	40.0		52.0	54.1	50.1	40.0	52.0	664	24.6	40.6	510	20.5	541
hin_Deva	53.4	50.8	54.0 39.8	58.7	56.2 41.9	58.1 44.8	45.2		49.2	51.1		54.1	50.1	48.2	53.8	55.4	24.6 7.7	49.6	54.6 23.1	38.5 18.6	
ben_Beng urd Arab	32.7	29.5 38.5	39.8 42.8	43.5 48.2	41.9	44.8 48.4	25.0 27.2	24.6 30.5	36.7 40.1	32.1 37.2	35.9 42.7	42.4 44.5	35.5 39.8	26.7 39.4	44.2 44.7	17.7	13.3	39.1 38.3	25.1	18.0	43.1 45.3
tel Telu	35.1	33.5	41.5	43.1	43.7	43.8	29.9	25.8	40.1		35.5	44.5	39.0	27.3	44.7	18.4	19.1	39.9	26.5	14.1	47.5
tam Taml	35.1	40.0	42.9	50.4	47.7	48.0	29.9	23.8	35.5	37.5	39.5	46.9	39.1	19.6	49.0	21.1	19.1	39.9	31.9	22.3	47.2
mar Deva	33.4	35.2	38.5	44.1	41.0	43.1	29.2	24.5	36.2	30.3	35.2	40.9	30.2	31.6	41.1	20.0	17.3	36.9	26.5	17.5	41.4
mai Deva	12.5	2.3	0.7	30.0	4.5	38.2	17.4	11.7	36.1	29.0	26.3	43.7	31.1	35.6	44.8	17.9	0.3	40.6	30.0	4.3	44.8
bho Deva	18.2	8.0	25.2	34.2	34.8	38.0	24.1	16.7	34.5	29.8	31.6	39.4	29.0	31.5	39.1	25.1	3.2	37.7	27.8	9.9	39.7
pbt_Arab	8.1	2.6	18.3	29.1	28.3	31.0	9.5	10.7	22.5	12.4	21.4	29.3	10.9	16.4	27.3	6.5	13.1	17.7	9.2	3.2	29.8
guj Gujr	35.4	4.1	9.7	48.5	39.4	45.6	29.9	25.8	41.9	35.9	40.9	47.0	39.2	33.6	45.9	16.7	14.6	42.1	29.2	12.8	46.0
kan Knda	28.1	25.2	36.1	47.1	44.6	46.5	10.5	9.5	37.1	27.8	36.4	45.6	37.6	22.7	46.0	9.2	24.1	39.3	15.4	20.4	46.4
awa Deva	2.9	11.0	38.6	35.7	40.5	39.1	30.2	13.8	34.9	38.5	40.1	42.3	37.6	37.1	42.5	8.4	11.4	39.5	36.1	9.5	42.3
ory Orya	11.7	3.2	8.5	34.4	21.7	25.8	14.2	7.7	17.9	13.0	26.4	37.2	15.3	6.6	35.7	12.1	3.8	11.0	11.0	4.4	31.0
mal Mlym	25.6	21.1	28.4	40.8	38.0	40.1	23.8	15.9	30.7	29.4	30.8	41.6	31.0	7.5	44.3	18.0	3.6	34.3	25.0	16.8	44.0
pan_Guru	20.0	14.3	28.0	46.0	43.8	45.8	22.3	19.4	37.7	32.9	38.2	44.7	37.9	10.4	44.6	13.5	23.5	38.0	27.2	22.7	44.3
hne Deva	2.5	21.0	36.9	33.4	40.1	43.4	16.2	15.9	37.8	34.6	29.7	47.2	37.2	33.3	46.5	18.4	20.4	41.4	33.7	13.2	46.3
npi Deva	33.4	27.4	37.1	49.3	46.1	48.4	26.7	27.1	40.1	36.1	42.7	46.0	37.6	38.5	46.5	19.7	3.6	40.3	28.2	21.6	45.8
asm Beng	2.3	6.3	21.7	32.9	31.7	35.0	11.0	8.5	23.6	15.1	24.5	32.6	21.7	17.0	33.7	2.5	6.1	26.7	11.2	10.0	33.4
mni Beng	0.4	1.2	6.6	0.8	7.2	17.9	0.5	1.5	21.7	4.6	3.8	31.0	0.9	0.1	30.6	0.4	10.1	22.6	0.2	2.4	29.1
bod_Tibt	2.2	1.0	0.7	0.5	5.2	7.8	0.8	3.6	10.2	1.1	7.2	19.0	2.5	1.0	18.5	3.6	4.7	9.6	4.6	4.5	15.2
san_Deva	13.8	0.6	4.2	20.0	23.4	24.1	16.5	5.3	16.7	18.1	19.0	26.0	18.0	17.0	25.7	15.8	0.4	20.3	17.7	5.4	25.6
Āvg.	21.0	17.9	26.7	36.7	34.6	38.7	20.7	17.2	32.5	27.8	31.4	40.5	29.6	23.9	40.6	16.1	11.5	33.4	23.6	13.9	40.1

Table 15: Franken-Adapter results on GSM8K-NTL with zero-shot prompting. FL: LLMs instruction-tuned on FLAN mixture; IT: LLMs aligned
with supervised fine-tuning and reinforcement learning with human feedback; MH: LLMs instruction-tuned on the WebInstruct math dataset; FA:
Franken-Adapter;

						Franke	en-Ada	pter Re	sults or	n GSM8	3K-NTI	L								
Model			Gen	ma2					Gen	ma2			Gemma2							
Size	2B		2B 9B		27B		2B		9B		27B		2B		9B		27	7B		
Variant	FL	FA	FL	FA	FL	FA	Іт	FA	Ιт	FA	Іт	FA	Мн	FA	Мн	FA	Мн	FA		
asm_Beng	11.2	14.4	30.8	26.4	34.8	35.2	15.6	12.4	48.0	42.4	53.2	48.0	20.4	29.2	46.0	28.0	43.2	36.0		
bew_Latn	28.4	24.8	48.4	46.4	48.8	50.4	41.6	30.0	58.0	57.6	62.4	53.2	51.6	42.0	70.0	68.8	71.6	68.8		
bho_Deva	16.4	17.2	29.2	35.6	38.0	35.6	23.2	19.2	48.4	48.0	50.8	51.6	29.2	36.4	51.2	48.8	49.6	49.6		
doi_Deva	11.2	14.0	19.6	34.0	26.4	33.6	13.6	19.6	32.4	44.0	37.6	46.0	17.6	25.2	36.4	36.4	29.2	37.6		
div_Thaa	6.8	10.4	9.6	23.2	18.8	26.8	2.8	12.4	15.6	36.8	22.0	32.8	2.8	15.6	17.2	26.4	13.2	12.0		
dzo_Tibt	2.0	2.8	6.8	12.8	10.4	8.4	0.4	3.6	10.0	14.0	14.0	20.4	0.8	3.6	11.6	6.4	8.8	4.0		
efi_Latn	8.0	10.4	13.2	27.6	16.0	30.8	5.2	5.6	17.2	31.6	24.8	20.8	6.8	20.0	21.6	48.0	19.6	38.0		
gom_Deva	15.2	15.6	25.2	35.6	28.4	37.2	13.6	14.4	37.2	48.4	44.0	49.2	11.6	30.4	38.4	47.6	36.4	41.6		
ilo_Latn	8.4	15.6	24.8	35.2	28.8	39.2	10.4	11.2	30.8	46.4	41.2	44.8	12.8	22.4	42.8	57.2	43.6	56.4		
kri_Latn	10.8	8.0	23.2	26.0	28.8	29.6	12.0	8.4	32.0	34.8	36.0	36.4	19.2	22.8	43.2	43.6	40.0	42.8		
mai_Deva	13.6	14.4	29.2	35.2	37.2	38.8	23.6	17.6	47.2	48.4	48.8	52.0	25.2	32.4	46.8	50.8	46.0	47.2		
meo_Latn	24.4	24.4	46.0	45.2	45.2	47.2	37.6	30.0	58.4	56.4	60.0	56.4	58.4	40.8	74.8	71.6	72.0	68.0		
mfa_Arab	6.4	10.8	6.8	37.2	9.2	42.8	3.6	18.0	12.0	52.0	8.8	49.2	3.2	25.2	7.2	54.8	7.2	48.0		
min_Latn	12.0	18.8	32.4	38.0	35.6	44.8	15.6	22.0	42.8	52.8	49.6	44.4	22.0	29.2	45.2	58.0	54.8	53.6		
mni_Beng	4.8	5.2	4.8	16.8	8.8	17.6	1.6	6.0	5.2	20.8	8.4	25.2	5.6	10.0	4.8	17.6	8.0	4.8		
mzn_Arab	21.6	20.0	40.0	42.8	46.8	48.4	29.2	19.2	56.4	56.4	60.0	59.6	33.6	32.8	65.6	59.2	61.2	52.4		
nso_Latn	4.4	10.8	14.8	26.0	21.2	24.0	4.4	7.2	19.2	26.8	25.6	13.6	7.2	10.8	24.4	36.4	22.4	23.2		
ory_Orya	10.0	12.8	19.2	26.4	24.8	27.2	2.8	11.6	29.6	34.8	37.2	42.4	6.4	21.6	33.6	26.4	27.2	23.6		
pcm_Latn	28.0	23.6	46.8	43.2	48.4	50.0	43.6	36.0	60.0	60.0	61.6	51.6	61.2	62.8	77.6	72.4	77.6	74.4		
tso_Latn	8.8	9.6	12.4	16.4	17.2	20.4	4.0	5.2	14.4	24.8	22.4	10.0	7.6	8.8	19.6	24.8	17.6	20.0		
Avg	12.6	14.2	24.2	31.5	28.7	34.4	15.2	15.5	33.7	41.9	38.4	40.4	20.2	26.1	38.9	44.2	37.5	40.1		

Table 15: Franken-Adapter results on GSM8K-NTL with zero-shot prompting. FL: LLMs instruction-tuned on FLAN mixture; IT: LLMs aligned with supervised fine-tuning and reinforcement learning with human feedback; MH: LLMs instruction-tuned on the WebInstruct math dataset; FA: Franken-Adapter;

	Franken-Adapter Results on GSM8K-NTL														
Model		Gemma2			Gemma2		Gemma2								
Size	2B	9B	27B	2B	9B   271	B 2B	9B	27B							
Variant	FL FA	FL FA	FL FA	It Fa	IT FA IT	FA MH FA	MH FA	Mh Fa							

Table 16: Franken-Adapter results on XSUM-IN with zero-shot prompting. FL: LLMs instruction-tuned on FLAN mixture; FA: Franken-Adapter; +LR: Franken-Adapter with LoRA Adaptation.

							Fran	ken-A	dapte	r Resi	ılts on	XSU	M-IN								
Model			Pal	LM2						G	emma	2				Aya23					
Size		XXS S			2B		9B			27B		8B			35B						
Variant	FL	FA	+LR	FL	FA	+LR	FL	FA	+LR	FL	FA	+LR	FL	FA	+LR	FL	FA	+LR	FL	FA	+LR
eng_Latn	33.7	34.2	30.7	41.1	40.7	41.2	36.6	34.1	31.9	37.5	37.1	37.0	37.6	36.8	36.9	34.5	25.7	30.7	37.9	22.1	37.1
asm_Beng	0.3	0.3	0.3	25.5	16.1	6.3	2.7	1.3	7.6	13.7	16.5	20.1	17.8	11.3	21.3	5.0	1.3	4.6	6.7	6.7	19.4
awa_Deva	0.1	0.1	0.1	6.6	20.5	11.1	5.2	5.9	14.2	19.0	17.3	17.2	13.7	17.3	17.6	0.2	0.0	4.5	9.4	8.8	17.1
bgc_Deva	0.2	0.2	0.2	5.6	3.2	4.3	0.2	0.7	11.8	16.5	0.9	16.1	12.1	15.6	16.2	16.1	0.2	0.4	3.1	8.4	16.4
bho_Deva	0.1	0.1	0.1	19.3	21.6	18.5	2.0	6.9	9.9	19.1	18.0	16.7	14.2	15.8	18.1	16.3	0.0	7.5	3.7	12.8	18.1
ben_Beng	16.7	2.2	0.1	29.8	28.3	25.9	6.7	14.4	16.9	22.4	23.9	21.6	25.5	20.0	22.0	16.9	11.3	17.2	17.0	14.5	22.2
bod_Tibt	0.2	0.2	0.1	10.8	9.2	9.8	0.2	0.9	5.7	0.5	3.4	8.8	0.8	0.8	7.4	4.6	2.5	6.0	3.7	4.0	8.6
brx_Deva	0.2	0.2	0.2	0.3	1.0	3.5	0.2	0.7	1.5	0.2	1.3	5.2	0.3	11.4	14.8	4.5	0.0	0.7	0.2	0.4	8.4
gbm_Deva	4.5	3.8	3.7	7.7	19.5	18.0	4.6	4.0	6.8	14.1	8.2	12.8	16.6	14.3	14.8	14.8	0.2	6.5	8.2	7.9	12.3
gom_Deva	0.2	0.2	0.2	0.2	7.3	3.7	0.4	5.0	10.3	14.2	14.9	17.5	12.1	17.4	18.5	13.2	0.3	10.5	0.4	6.4	15.2
guj_Gujr	11.8	0.4	0.4	25.1	24.4	20.4	6.7	11.8	16.0	18.8	21.1	19.4	22.1	16.3	19.7	13.5	11.2	16.3	16.8	0.2	19.1
hin_Deva	22.1	1.3	2.4	31.2	30.5	27.6	4.7	14.3	19.2	24.2	24.4	24.9	23.6	18.6	23.7	26.4	11.2	18.2	27.3	17.7	26.3
hne_Deva	0.2	0.2	0.3	3.5	20.1	20.5	2.2	2.8	5.8	20.2	18.3	17.9	13.3	16.5	18.4	18.7	0.0	2.0	8.6	10.3	17.2
hoj_Deva	0.2	0.2	0.1	0.6	0.5	0.5	1.1	1.0	0.5	1.9	14.9	15.7	3.1	4.6	12.8	0.8	0.1	9.8	0.3	0.1	0.7
kan_Knda	4.4	2.7	0.7	28.6	28.3	28.9	7.9	4.9	14.9	17.9	21.1	23.4	24.0	8.5	24.3	8.2	7.2	15.8	13.4	12.4	22.1
mai_Deva	0.1	0.1	0.1	13.7	19.1	17.3	2.4	1.6	4.0	19.0	18.2	17.6	19.1	15.2	17.1	14.5	0.1	11.8	3.4	5.3	15.7
mal_Mlym	13.5	2.1	2.0	27.2	27.1	27.7	5.0	8.6	15.4	21.2	21.5	22.4	23.4	4.0	22.4	16.9	3.2	14.1	19.2	10.9	21.2
mni_Beng	0.2	0.2	0.2	0.2	8.3	4.9	0.1	1.7	3.1	4.9	1.4	8.7	0.1	0.0	10.6	0.8	1.8	3.0	1.3	0.3	8.6
mar_Deva	16.6	10.9	1.0	30.5	28.9	27.4	13.7	14.1	16.7	19.7	19.1	20.7	21.2	21.8	19.9	17.6	5.1	16.1	21.5	11.2	21.0
mup_Deva	0.3	0.3	0.3	0.4	0.4	0.5	0.5	0.4	2.8	2.5	9.6	14.9	9.3	14.5	16.0	8.5	0.0	0.3	2.3	3.0	0.9
mwr_Deva	0.2	0.2	0.2	0.3	1.4	1.9	0.8	1.5	2.7	19.2	8.3	18.8	9.3	17.4	18.6	9.2	0.1	0.2	3.4	1.0	12.7
npi_Deva	2.3	0.0	0.0	29.1	23.9	5.3	9.3	15.4	17.3	21.5	24.1	22.8	11.1	23.5	20.2	18.5	3.5	16.5	20.7	12.7	19.5
ory_Orya	0.6	0.6	0.6	23.8	18.8	22.2	3.4	8.5	12.9	13.6	14.8	17.7	24.6	5.7	16.8	12.8	2.6	3.7	14.2	5.0	13.8
pan_Guru	7.9	1.3	0.2	21.5	23.3	22.6	3.7	11.8	12.4	17.4	18.8	18.3	16.2	1.6	21.0	8.2	9.7	15.8	14.5	9.4	20.4
pbu_Arab	0.2	0.2	0.2	6.2	13.5	4.3	1.8	7.2	10.1	11.4	15.3	18.0	16.4	11.0	18.3	7.6	11.7	15.2	5.7	3.1	18.2
san_Deva	0.1	0.1	0.1	19.8	17.7	19.3	2.4	5.4	11.7	16.3	15.3	16.1	8.8	15.1	15.8	16.4	0.0	4.2	15.9	3.6	8.1
sat_Olck	0.1	0.1	0.1	0.0	0.1	0.1	0.1	0.1	0.1	0.0	0.0	0.0	15.3	0.0	0.1	0.0	0.0	0.0	0.1	0.0	0.0
tam_Taml	7.0	12.7	1.0	35.5	34.5	35.3	4.3	10.0	9.0	27.2	28.0	26.7	0.0	12.4	27.2	21.7	11.5	18.9	25.2	16.8	26.6
tel_Telu	16.2	12.5	12.2	26.3	26.1	26.7	13.4	13.9	13.5	20.5	18.6	21.6	28.9	7.6	22.5	14.5	8.9	13.5	17.2	11.4	21.3
urd_Arab	12.8	6.3	2.3	29.1	28.8	26.5	1.9	17.1	14.9	20.5	24.1	24.0	22.6	21.6	24.8	13.6	8.8	19.7	16.9	7.4	25.0
Ävg.	5.8	3.1	2.0	16.6	18.1	16.1	4.8	7.5	10.6	15.8	15.9	18.1	17.6	13.2	18.6	12.5	4.6	10.1	11.3	7.8	16.4

Table 17: Franken-Adapter results on XORQA-IN with zero-shot prompting. FL: LLMs instruction-tuned on FLAN mixture; FA: Franken-Adapter; +LR: Franken-Adapter with LoRA Adaptation.

							Frank	en-A	lapter	Resu	lts on [	XorQ	A-IN								
Model			Pal	LM2						G	emma	Aya23									
Size	XXS				S			2B			9B			27B			8B			35B	
Variant	FL	FA	+LR	FL	FA	+LR	FL	FA	+LR	FL	FA	+LR	FL	FA	+LR	Fl	FA	+LR	FL	FA	+LR
									Ansv	WER I	n En										
eng_Latn																					
asm_Beng																					
awa_Deva	48.4	64.0	64.6	49.7	52.9	57.7	49.6	54.2	57.9	63.2	66.3	68.1	63.3	58.8	70.7	68.3	64.9	63.2	77.1	67.6	72.9

Table 17: Franken-Adapter results on XORQA-IN with zero-shot prompting. FL: LLMs instruction-tuned on FLAN mixture; FA: Franken-Adapter; +LR: Franken-Adapter with LoRA Adaptation.

							Frank	ken-Ao	lapter	Resu	lts on	XorQ	)A-In								
Model			Pal	LM2						Ģ	emma	2						a23	3		
Size		XXS			S			<b>2B</b>			9B			27B			8B			35B	
Variant	FL	FA	+LR	FL	FA	+LR	FL	FA	+LR	FL	FA	+LR	FL	FA	+LR	FL	FA	+LR	FL	FA	+LR
bgc_Deva	43.4	61.1	67.0	52.9	59.5	58.1	45.1	53.0	60.4	57.9	68.6	70.9	60.8	57.1	73.7	70.1	69.0	66.4	74.6	67.9	71.1
bho_Deva	50.8	64.8	69.7	47.4	58.5	58.5	50.4	57.5	59.4	63.8	67.2	67.0	62.0	60.8	72.8	68.8	67.2	65.8	73.2	65.1	69.4
ben_Beng	57.3	62.5	71.0 17.5	52.0 23.5	58.5	63.1 38.5	59.8 11.4	64.1 36.0	67.7 40.9	27.5	74.2 41.7	72.6 33.8	65.9	64.9 44.7	73.7 60.8	68.4 32.0	69.0 30.1	63.1 23.5	76.6	68.6 36.4	70.2 30.6
bod_Tibt brx Deva	5.2	2.6 45.6	58.1	25.5	12.4 57.6	58.5 61.7	11.4	40.9	40.9	19.6	56.5	61.2	43.5	44.7	60.8	28.2	47.4	23.3 52.4	28.0	46.3	63.4
gbm_Deva	40.9	59.1	66.1	53.0	53.6	60.1	46.3	51.1	57.6	56.0	66.0	68.4	56.0	56.6	71.6	61.3	64.6	64.5	66.3	62.8	68.8
gom_Deva	38.7	64.8	69.5	50.4	67.3	66.9	33.8	54.6	63.0	58.8	69.2	69.8	60.7	55.6	71.3	44.1	65.8	61.6	51.0	62.9	72.1
guj_Gujr	45.1	70.3	72.7	44.0	43.5	54.8	60.4	61.6	67.4	67.9	70.3	59.8	72.4	66.8	75.2	57.1	68.2	64.4	73.4	70.2	75.6
hin_Deva hne_Deva	61.8 49.0	72.5 61.8	73.2 66.9	55.0 47.3	47.5 58.5	52.1 58.3	68.8 45.2	66.7 51.6	68.7 59.8	72.6	71.8 65.8	64.9 67.8	65.5 65.8	57.7 59.3	75.4 71.4	65.6	70.4 67.6	67.0 61.2	76.8	71.5 64.2	76.8 70.4
hoj_Deva	40.1	56.7	60.9	48.6	50.8	56.2	41.3	48.5	54.3	54.7	60.7	64.7	56.8	61.0	70.7	59.5	62.0	56.9	69.0	61.0	68.6
kan_Knda	45.0	66.7	69.6	44.9	53.9	57.9		63.3	68.2	69.8	71.2	63.4	70.1	63.3	70.1	60.6	68.3	61.6	66.6	71.4	75.1
mai_Deva	49.0	71.9	72.8	49.3	50.9	55.2	50.2	59.4	63.9	63.6	69.2	69.6	64.9	58.1	72.7	67.0	68.4	64.7	69.8	66.7	72.1
mal_Mlym	51.8	69.9	71.0	56.8	57.1	63.7	68.1	69.2	72.5		71.2	67.7	70.3	63.3	74.4	71.8	66.9	61.2	78.0	74.0	76.9
mni_Beng	9.8	28.6	40.2	37.0	46.6	56.5	20.6	27.3	31.6		43.2	48.9	33.6	47.8	50.2	30.8	39.3	34.7	32.1	36.8	44.7
mar_Deva mup_Deva	55.8	68.1 66.4	71.5 68.8	43.6 50.9	50.0 50.4	55.4 57.5	57.9 56.5	61.6 52.7	65.2 59.2		71.3 67.7	67.0 65.2	62.1	55.7 59.1	71.8 69.6	63.8 66.3	65.0 63.3	58.4 60.3	73.6	65.6 63.7	71.6 69.7
mwr_Deva	46.5	64.8	65.6	51.6	52.8	57.0	42.0	51.3	58.1		63.6	66.8	61.3	59.1	70.1	63.4	62.3	58.1	72.6	59.0	67.2
ory_Orya	25.1	57.5	68.3	45.0	43.8	55.4	34.3	48.2	58.2		64.8	66.4	62.6	58.4	69.0	56.4	45.5	37.6	71.0	60.8	64.7
pan_Guru	41.4	69.4	71.4	42.7	39.8	51.8	61.7	62.8	70.1	67.3	69.2	60.3	70.1	67.3	73.7	59.9	70.6	63.0	71.1	69.4	75.1
pbu_Arab	46.9	60.4	68.1	71.3	67.3	64.6	31.1	49.0	61.1	59.3	67.8	62.3	63.6	68.2	74.0	39.9	65.5	60.0	43.2	61.8	70.8
san_Deva	43.9	61.3	67.3	56.4	58.5	64.5	41.0		61.1	62.5	66.8	66.1		51.1	71.6	52.2	63.7	52.0	61.3	63.3	66.3
sat_Olck tam Taml	0.8	5.3 69.1	13.3 73.3	8.9 41.4	24.9 56.0	29.7 57.5	18.3 64.2	20.7 63.1	35.6 66.3	48.6	37.1 65.0	46.0 61.6	59.1	48.6 56.1	47.6 73.3	31.8	19.3 69.2	9.0 61.5	31.0	30.8 71.6	32.1 75.4
tel_Telu	45.9	71.0	72.4	36.7	45.0	53.2	65.4		71.1	72.1	70.1	67.4	72.8	63.8	74.5	62.7	66.6	59.0	73.3	68.9	76.5
urd_Arab	56.1	67.2	68.3	48.2	53.1	56.1	61.2		63.6	65.7	68.3	66.4	68.4		71.6	66.0	66.6	58.6	72.2	63.5	68.7
Avg.	42.1	59.4	64.2	46.9	51.8	57.3	47.8	54.1	60.5	60.3	65.2	64.1	61.7	59.3	70.1	58.5	61.6	56.5	64.7	62.3	67.8
									Ansv	VER II	n Ind										
asm_Beng	2.6	1.9	3.1	15.0	6.8	5.6	0.6	0.2	1.7	1.0	4.3	3.6	15.3	7.9	13.4	1.8	2.6	5.8	0.8	0.7	8.0
awa_Deva	5.7	15.3	16.5	25.2	30.7	33.1	6.8	6.6	8.0	6.8	6.3	9.9	23.7	20.0	16.9	14.8	2.3	8.8	15.8	7.1	10.9
bgc_Deva	11.8	9.4	9.8	21.2	14.3	13.3	10.8	11.2	12.4	11.6	13.2	12.2	20.7	18.1	19.4	17.0	7.9	13.1	18.2	9.0	16.3
bho_Deva	5.8	3.4	5.3	20.4	22.1	17.7	1.6	3.7	2.8	1.5	2.0	2.3	16.8	13.4	9.0	5.5	2.6	2.6	7.3	2.1	8.8
ben_Beng bod_Tibt	7.4	2.5 0.9	0.6 0.7	7.5 7.2	16.6 4.6	9.6 7.3	0.8 1.1	1.1 5.3	1.8 6.3	1.8 3.8	1.8 5.7	1.4 4.0	13.5	9.3 4.9	5.0 5.3	0.7	6.2 0.6	4.3 1.1	0.7	1.8 1.1	3.2 4.3
brx_Deva	0.2	13.8	17.7	15.0	22.5	22.7	3.1	15.4	17.9	6.5	18.0	19.9	9.3	15.8	20.0	6.4	11.0	16.9	6.6	7.0	18.5
gbm_Deva	10.4	0.9	2.5	20.2	8.3	8.5	11.5	12.9	13.3	12.3	13.4	13.3	18.1	15.1	17.4	16.3	6.7	13.1	16.2	7.6	16.2
gom_Deva	1.4	1.6	3.1	9.2	7.8	2.5	1.1	2.9	2.2	1.6	6.0	5.9	14.9	11.2	8.8	5.7	2.6	3.7	2.3	1.8	5.4
guj_Gujr	15.6	12.3	20.4	33.8	25.6	26.2	9.8	11.6	13.1	17.0	18.7	17.2	26.6	16.8	19.5	10.2	12.9	10.6	15.5	7.1	13.4
hin_Deva	40.7	28.1	35.2	59.5	51.4	51.0	23.0	25.3	25.6	25.3	27.3	28.5	45.0	37.6	37.9	21.4	22.1	21.8	22.7	18.1	25.4
hne_Deva hoj_Deva	15.9	20.6 16.4	20.7 17.6	29.3 28.3	30.2 28.6	28.2 25.4	13.5 14.8	13.5 17.9	13.9 18.4	16.0	18.3 20.8	17.6 20.6	31.9	25.8 30.4	25.3 29.3	21.0	9.0 17.7	14.1 18.4	23.5	10.3 13.8	19.6 20.6
kan_Knda	10.8	11.6	10.4	28.3		18.2	11.3	8.8	12.3	11.8	14.2	18.1	32.2	15.6	25.0	8.4	10.3	10.4		11.9	20.0
mai_Deva	9.4	1.6	4.3		26.9				11.6		18.9		1	23.0		18.0	7.1	13.8	14.1	8.0	16.3
mal_Mlym	21.8	25.5	27.4		41.1	37.7	20.6	18.6	21.8		26.3			19.7	32.7		19.2	19.3	26.1	15.1	25.7
mni_Beng	0.8	0.3	0.2	1.1	10.3	4.2	0.6	0.1	0.3	0.7	0.6	0.6	1.5	0.4	2.0	1.6	1.1	2.3	0.4	0.2	3.6
mar_Deva	31.1	30.6	32.9		43.2		22.3	22.4	25.6		27.2			31.0			17.7	20.8		19.6	25.9
mup_Deva	4.6	16.9	16.4		21.5 12.1		5.3	5.8	5.4	5.9	6.4 8 7	7.3			10.0	6.9	3.9	5.0	5.8	3.6	6.2
mwr_Deva ory_Orya	2.4	1.6 5.6	3.3 6.1		12.1	9.7 11.6	1.6 6.6	1.7 6.5	2.4 9.9	4.2	8.7 12.0	5.8 17.0		11.7 12.4	10.8 17.4	6.7 10.9	2.2 6.4	5.8 8.1	6.0 16.0	2.0 8.9	4.0 12.4
pan_Guru	8.6	7.1	10.8			11.5	4.7	5.8	7.0	7.4		12.8	21.9	7.2	16.4	5.3	12.3	11.0	7.0	5.6	12.7
pbu_Arab	3.8	6.9	6.8	8.2	8.1	7.5	1.2	2.9	3.6	3.2	5.1	3.5	7.4	8.8	6.0	3.2	4.5	4.9	3.9	3.5	8.1
san_Deva	3.1	4.9	5.1				1.3	2.7	3.5	7.6		11.4	1	11.1	11.8	10.3	1.7	4.4	7.8	3.0	10.3
sat_Olck	1.3	0.2	0.1	7.2	0.2	0.4	0.0	0.0	0.1	0.0	0.0	2.2	0.0	0.0	0.6	0.8	0.6	1.0	0.3	0.0	0.8
tam_Taml	16.8	20.5	19.0 23.1	23.8	32.7		13.9	12.8	15.0			17.7		16.8 12.9	22.6 18.1	14.5	14.1	12.3	17.5	11.8	17.3
tel_Telu urd_Arab	10.7	23.6 6.7	23.1 9.3		38.6 22.7		12.4 1.7	12.3 2.5	14.5 3.5	4.1	15.5 11.3	4.1		12.9	18.1 9.3	14.0 4.3	11.0 2.9	12.6 3.3	14.0	8.8 1.9	15.2 4.0
Avg.	9.7		11.7				7.6	8.6	9.8			12.1			16.4		7.8	9.6	11.4		12.6
8.	1			1 - 110		- 5.7	1	2.0	- •••	1			1 = 3.1			1 - 500			1 • •	2.0	