Purely Electronic Chirality without Structural Chirality

Takayuki Ishitobi^{1,2} and Kazumasa Hattori¹

¹Department of Physics, Tokyo Metropolitan University,

1-1, Minami-osawa, Hachioji, Tokyo 192-0397, Japan

²Advanced Science Research Center, Japan Atomic Energy Agency, Tokai, Ibaraki 319-1195, Japan

(Dated: February 21, 2025)

We introduce the concept of purely electronic chirality, which arises in the absence of structural chirality. In condensed matter physics and chemistry, chirality has conventionally been understood as a mirror-image asymmetry in crystal or molecular structures. We demonstrate that certain electronic orders exhibit chirality-related properties without atomic displacement. Specifically, we investigate quadrupole orders to realize such purely electronic chirality with handedness that can be tuned by magnetic fields. As a representative example, we analyze a model featuring 120° antiferro quadrupole orders on a distorted kagomé lattice, predicting various chirality-related responses in the nonmagnetic ordered phase of URhSn. Furthermore, as a phonon analog, chiral phonons can emerge in achiral crystals through coupling with the pEC order. Our results provide a distinct origin of chirality and a fundamental basis for exploring the interplay between electronic and structural chirality.

Introduction.—Chirality, grounded in the asymmetry between an object and its mirror image, manifests across diverse fields of natural science [1]. Since Pasteur's seminal discovery of the connection between optical activity and molecular chirality [2], this concept has evolved to encompass phenomena such as parity symmetry breaking in particle physics [3, 4] and the double-helix structure of DNA [5, 6]. In materials science, chirality is typically understood as the mirror asymmetry of atomic positions, whereas in particle physics, it is defined through the internal degrees of freedom in elementary particles. This raises the fundamental question: can the concept of chirality in materials science exist independently of mirror asymmetry in atomic positions?

Recently, it has been shown that the order parameter of chirality is the electric toroidal monopole (ETM)[7, 8], a time-reversal even pseudoscalar [9, 10] in electronic degrees of freedom. Since then, the ETM has attracted significant attention, linking it to the chirality of Dirac electrons [11], possible antiferroic ordering of the atomic chirality [12], and first-principle evaluation of ETM [13, 14]. However, despite these advancements, the source of orderings of the electronic chirality has been considered due to the structural origin.

In this Letter, we show that the electronic chirality can emerge solely from electronic orderings, *without* structural chirality. This phenomenon occurs in achiral systems through the chiral symmetry breaking while preserving the original achiral structure. We call it *purely* electronic chirality (pEC). We outline a way to construct the chirality from electric quadrupole moments of electrons, as the electric quadrupole moments are active in various systems with orbital degrees of freedom.

The most straightforward approach to constructing the ETM G_0 is to take the inner product of polar and axial vectors: $G_0 \propto \mathbf{G} \cdot \mathbf{Q}$, where $\mathbf{Q} = (Q_x, Q_y, Q_z)$ represents the electric dipole moment, and $\mathbf{G} = (G_x, G_y, G_z)$

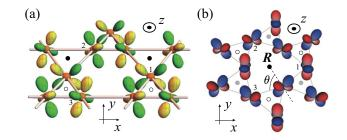


FIG. 1. Examples of purely electronic chirality in achiral crystals due to quadrupole moments. (a) breathing kagomé and (b) distorted kagomé structures. The sublattice labels are indicated as n = 1, 2, 3. Circles indicate three-fold rotation axes. The filled, open, and grey circles represent inequivalent axes. In (b), the position of the unit cell is taken at the center of the distorted hexagon and denoted as \mathbf{R} . θ is the distortion angle parameter; $\theta = 60^{\circ}$ for regular kagomé structure.

denotes the electric toroidal dipole moment. In the following, we denote time-reversal even polar (axial) tensors as Q's (G's) [15]. To construct G_0 via the relation $G_0 \propto \boldsymbol{G} \cdot \boldsymbol{Q}$, both \boldsymbol{G} and \boldsymbol{Q} must be present as microscopic degrees of freedom, whereas they need not be finite in the bulk. We note that rotational symmetry prohibits finite bulk \boldsymbol{G} and \boldsymbol{Q} perpendicular to the rotational axis, while it imposes no restrictions on the scalar G_0 . A quantum mechanical expression of the axial vector **G** is $\mathbf{G} = \mathbf{l} \times \boldsymbol{\sigma}$, where \mathbf{l} and $\boldsymbol{\sigma}$ are the orbital and spin angular momentum operators for the electron, respectively [15]. A key observation is that certain quadrupole moments $Q_{\mu\nu}$ ($\mu, \nu = x, y, z$) and \boldsymbol{G} are hybridized by uniaxial crystalline electric fields (CEF) $O_{20} \propto 3l_z^2 - l(l+1)$ in two-dimensional systems. This hybridization enables the realization of pEC through simple quadrupole orders in layered systems. Consider the coupling between the spin-orbital hybridized electric quadrupole $Q_{yz(zx)}^{\text{hyb}} \propto l_z \sigma_{y(x)} + l_{y(x)} \sigma_z$ and the electric toroidal dipole $G_{x(y)} \propto l_z \sigma_{y(x)} - l_{y(x)} \sigma_z$ moments; A straightforward calculation shows $\operatorname{Tr}[Q_{yz(zx)}^{\text{hyb}}G_{x(y)}O_{20}] \neq$ 0, while $\operatorname{Tr}[Q_{yz(zx)}^{\text{hyb}}G_{x(y)}] = 0$, where Tr denotes summation over a given rotationally-symmetric multiplet with the orbital angular momentum l and the spin- $\frac{1}{2}$ manifold.

We now describe our setup and present examples of pEC. To ensure the order manifests pEC, the equilibrium atomic positions $\mathbf{r}_n (n = 1, 2, \cdots)$ inside the unit cell must remain unchanged by the ordering. Here, \mathbf{r}_n 's are the positions of atoms where the electric quadrupoles are defined. This condition is equivalent to the absence of an induced local electric field in the symmetry-broken phase. In the above discussion, the local electric dipole moment \mathbf{Q} is intact except for its overall magnitude.

To illustrate these concepts, we show simple uniform $(\mathbf{q} = \mathbf{0})$ orders in two-dimensional kagomé type structures in Fig. 1; (a) breathing and (b) distorted kagomé structures. Here, the "breathing" and "distorted" are the key features enabling pEC, which allow finite electric fields, e.g., at the position \mathbf{r}_1 , $\sim Q_y$ in (a) and Q_x in (b). The two-fold rotational symmetry along the y and x axis ensures that the atomic positions remain unchanged for (a) and (b), respectively, thereby ensuring the pEC feature. Additional examples, including quadrupole orders in breathing square, breathing honeycomb, and tetragonal diamond lattices, and several cubic examples are provided in the Supplementary Materials (SM) [16].

Chirality in distorted kagomé systems.—We now discuss the pEC orders in more detail, taking the distorted kagomé system [Fig. 1(b)] as a representative example. We demonstrate that a simple 120-degree order of the electric quadrupole $\{Q_{yz}, Q_{xz}\}$ is a pEC order. This state has a realistic manifestation and excels in distinguishing the sign of chirality (left- and right-handedness). The chirality couples to the magnetic field, rendering the positive and negative chirality domains inequivalent. As an ideal platform to explore the electronic chirality, we propose a promising candidate URhSn [17–23] later in this Letter.

We introduce the chirality order parameter consisting of three quadrupole moments of the localized electrons in a unit cell at \mathbf{R} of the distorted kagomé structure. See Fig. 1(b). We label the three sublattices by n = 1, 2, 3 and denote their positions $\mathbf{r}_n \equiv \ell(\cos \frac{2(n-1)\pi}{3}, \sin \frac{2(n-1)\pi}{3}, 0)$ with $\ell > 0$ being a distance of the atomic position from the center of the distorted hexagon at \mathbf{R} . We express the local degrees of freedom at \mathbf{R} as a direct product of the quadrupole and sublattice parts. The quadrupole moments are written as $\{Q_{yz}^{\mathbf{R}}, Q_{xz}^{\mathbf{R}}\}$. The local electric dipoles for the sublattice degrees of freedom are defined as $\hat{Q}_{\mu} = \sum_{n=1,2,3} (\hat{\mathbf{r}}_n)_{\mu} \hat{P}_n$ with $\hat{\mathbf{r}}_n = \mathbf{r}_n / |\mathbf{r}_n|$ and \hat{P}_n being the projection operator to the states at the *n*th sublattice. The chirality at the unit cell \boldsymbol{R} , is defined as

$$C_{\boldsymbol{R}} \equiv \sum_{\mu,\nu=x,y} \epsilon_{\mu\nu z} \hat{Q}_{\mu} Q_{\nu z}^{\boldsymbol{R}}, \qquad (1)$$

where $\epsilon_{\mu\nu\lambda}$ is the totally antisymmetric tensor. $C_{\mathbf{R}}$ is a rank-2 axial tensor, electric toroidal quadrupole moment G_{zz} , and transforms as G_0 in the presence of uniaxial anisotropy Q_{zz} : $\text{Tr}[G_0G_{zz}Q_{zz}] \neq 0$.

The chirality generated by $Q_{\mu z}^{\mathbf{R}}$ can couple with conduction electrons in metallic systems. Consider a twoorbital itinerant model with $\{p_x, p_y\}$, $\{d_{zx}, d_{yz}\}$, or $\{d_{x^2-y^2}, d_{xy}\}$ orbitals under the pEC order in distorted kagomé structure. Since the orbital angular momentum of the conduction electrons $l_{x,y}^{\mathbf{R}}$ is not active in the twoorbital model, the active electric quadrupoles at \mathbf{R} are $l_z^{\mathbf{R}} \sigma_{y(x)}^{\mathbf{R}}$, which couple with the local electric quadrupole $Q_{y_{z(xz)}}^{\mathbf{R}}$. Here, $l_z^{\mathbf{R}}(\sigma_{\mu}^{\mathbf{R}})$ is the orbital (spin) angular momentum at \mathbf{R} . Then, the local quadrupole-quadrupole coupling in the presence of $\mathbf{q} = \mathbf{0}$ chirality order $\langle C_{\mathbf{R}} \rangle = \bar{C}$ is given by

$$\sum_{n} \sum_{\mu=x,y} \hat{P}_n \langle Q_{\mu z}^{\mathbf{R}} \rangle \sigma_{\mu}^{\mathbf{R}} l_z^{\mathbf{R}} = -g(\hat{Q}_x \sigma_y^{\mathbf{R}} - \hat{Q}_y \sigma_x^{\mathbf{R}}) l_z^{\mathbf{R}} \equiv V_{\mathbf{R}},$$
(2)

where g is a phenomenological coupling constant proportional to \overline{C} , and \hat{P}_n now operates also on the conduction electron Hilbert space. Equation (2) gives rise to phenomena characteristic of chirality even in the absence of structural changes, as discussed below.

To illustrate such phenomena, we consider a toy model involving the spin-independent nearest-neighbor (NN) hopping H_0 and $V_{\mathbf{R}}$, which exhibits spin-splitting dispersion characteristic of chiral systems. The Hamiltonian is given by $H = H_0 + \sum_{\mathbf{R}} (V_{\mathbf{R}} - \mu_c N_{\mathbf{R}})$, where $N_{\mathbf{R}}$ is the number operator at \mathbf{R} , and μ_c is the chemical potential. H_0 includes the σ - and π -bonds hoppings: t_{σ} and t_{π} , respectively. In the Fourier space, $H = \sum_{\mathbf{k}} H_{\mathbf{k}}$ and the Bloch Hamiltonian $H_{\mathbf{k}}$ has twelve eigenvalues $\epsilon_{\mathbf{k}}$'s at each wavenumber $\mathbf{k} = (k_x, k_y)$. Detail of the model is shown in the SM [16]. Figures 2(a) and (b) show the single-particle energy $\epsilon_{\mathbf{k}}$ and Fermi surfaces (FSs). In Fig. 2(b), one can clearly see the Bloch band spin $\sigma_{\mathbf{k}} \parallel \mathbf{k}$ due to the (anti-) hedgehog-type spin-splitting $\sim \mathbf{k} \cdot \boldsymbol{\sigma}$ on the FSs, even in the absence of structural chirality.

Let us consider the microscopic origin of the hedgehog type spin splitting. Even if $H_{\mathbf{k}}$ does not explicitly contain the $\mathbf{k} \cdot \boldsymbol{\sigma}$ terms, one can investigate whether such terms exist in the eigenvalues $\epsilon_{\mathbf{k}}$ by examining the *p*th power of the Hamiltonian $H_{\mathbf{k}}^{p}(p \geq 2)$ expressed in the symmetry-adapted basis [24]. The technique has been applied to elucidate microscopic mechanisms underlying various phenomena such as anomalous Hall effects and spin splittings in the Bloch states [25–27]. As the chiral order parameter \overline{C} must be essential for the emergence of the hedgehog-type spin-momentum locking, we examine the symmetric product of $V_{\mathbf{R}}$ and $\mathbf{k} \cdot \boldsymbol{\sigma}$ and obtain

$$\{(\hat{Q}_x\sigma_y - \hat{Q}_y\sigma_x)l_z, \boldsymbol{k}\cdot\boldsymbol{\sigma}\} = 2(k_x\hat{Q}_y - k_y\hat{Q}_x)l_z.$$
 (3)

This expression represents a sublattice-dependent orbital Rashba coupling [28] and should appear in H_k^p for generating the spin-splittings. In fact, the product of the real part ($\propto k^0$) and imaginary part $\propto k^1$ of the NN hoppings includes Eq. (3). See the SM [16] for the details. This means that the hedgehog-type spin splitting in ϵ_k originates from H_k^3 and is proportional to \overline{C} .

The spin-momentum locking leads to a finite currentinduced magnetization, commonly known as the Edelstein effect [29]. Figure 2(c) shows the magnetoelectric coefficient $\alpha_{\mu\nu}$, where the distortion is controlled by the angle parameter θ defined in Fig. 1(b). $\alpha_{\mu\nu}$ is analyzed by the conventional Boltzmann transport theory $\alpha_{\mu\nu} = -\tau^* \sum_{\mathbf{k}} (\boldsymbol{\sigma}_{\mathbf{k}})_{\mu} \frac{\partial \epsilon_{\mathbf{k}}}{\partial k_{\nu}} \frac{\partial \alpha_{\mathbf{k}}}{\partial \epsilon_{\mathbf{k}}}$, where the summation runs over the all bands, $n_{\mathbf{k}}$ is the fermi distribution for $\epsilon_{\mathbf{k}}$, and τ^* is the phenomenological relaxation time. α 's vanish for the regular kagomé system ($\theta = 60^\circ$). As mentioned above, the spin-momentum locking $\mathbf{k} \cdot \boldsymbol{\sigma}$ leads to the longitudinal response $\alpha_{xx} = \alpha_{yy} \neq 0$ and $\alpha_{xy} = \alpha_{yz} = 0$. Note that this effect occurs without the structural chirality of crystal.

Chirality-induced couplings.—To obtain the qualitative understanding of the electronic chirality order, we perform a Landau theoretical analysis for the uniform $\boldsymbol{q} = \boldsymbol{0}$ chirality order with $\langle \mathcal{C}_{\boldsymbol{R}} \rangle = \bar{\mathcal{C}}$. In contrast to the structural degrees of freedom, the electronic degrees of freedom can couple strongly to magnetic degrees of freedom. For example, the chirality couples to the magnetic field $\boldsymbol{h} = (h_x, h_y, h_z)$ as

$$F_h = -g_h h_z (h_y^3 - 3h_y h_x^2) \bar{\mathcal{C}},\tag{4}$$

where g_h is a coupling constant. This coupling can be understood as follows. The chirality C is given by Eq. (1): $C = \hat{Q}_x Q_{yz} - \hat{Q}_y Q_{xz}$. Here, the electric dipole operators (\hat{Q}_x, \hat{Q}_y) in the sublattice degrees of freedom can be exactly rewritten in terms of the electric quadrupoles $(\hat{Q}_{x^2-y^2}, -\hat{Q}_{2xy})$, where $\hat{Q}_{\mu\nu} \equiv \sum_{n=1}^{3} (\hat{r}_n)_{\mu} (\hat{r}_n)_{\nu} \hat{P}_n$, $\hat{Q}_{x^2-y^2} = \hat{Q}_{xx} - \hat{Q}_{yy}$, and $\hat{Q}_{2xy} = 2\hat{Q}_{xy}$. This formulation explicitly demonstrates that the chirality C transforms as the electric hexadecapole moment $Q_{z(y^3-3yx^2)}$:

$$\mathcal{C} = \hat{Q}_{x^2 - y^2} Q_{yz} + \hat{Q}_{2xy} Q_{xz} \equiv Q_{z(y^3 - 3yx^2)}.$$
 (5)

Thus, C can couple to the magnetic field as described in Eq. (4). The linear coupling F_h indicates that the conjugate fields $h_z(h_y^3 - 3h_yh_x^2)$ can control the domain of chirality \overline{C} , hardly achievable for the structural chirality of crystals.

Since C originates from the electric quadrupole $Q_{yz,xz}$ of localized electrons, it couples with the magnetic dipole moment $\mathbf{M} = (M_x, M_y, M_z)$ as

$$F_{\rm hyb} = -g_{\rm hyb}(\bar{Q}_{zx}\bar{M}_x + \bar{Q}_{yz}\bar{M}_y)\bar{M}_z = -g_{\rm hyb}\bar{\mathcal{C}}\bar{\mathcal{T}}\bar{M}_z, \quad (6)$$

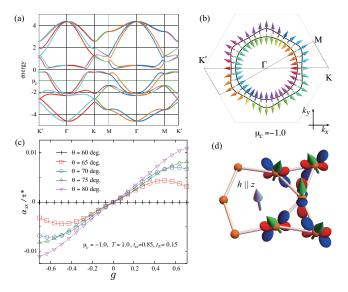


FIG. 2. (a) Dispersion $\varepsilon_{\mathbf{k}}$ along the path K'- Γ -K-M- Γ -M-K' for $k_x k_y \geq 0$ indicated by the line in (b) for $g = 1/\sqrt{2}$, $t_{\sigma} =$ 0.85, $t_{\pi} = 0.15$, and $\theta = 75$ deg. with the other parameters being indicated in (c). Color represents the direction of spin $\sigma_{\mathbf{k}}$ for the Bloch state on the xy plane as illustrated in (b). (b) Fermi surfaces for $\mu_c = -1$. $\sigma_{\mathbf{k}}$'s are on the xy plane and indicated by arrows. (c) $\alpha_{xx}(=\alpha_{yy})$ as a function of g for $\mu_c = -1$, T = 1.0 and for several values of distortion angle θ . $\theta = 60$ deg. corresponds to the regular kagomé. (d) A schematic configuration of quadrupole and magnetic moments under magnetic fields along the z direction inside the chiral phase or the FM state with the chiral quadrupole order. Green arrows are the magnetic moments that tilt toward the quadrupole principal axis, and this induces a finite scalar spin chirality for the triangular plaque.

where $g_{\rm hyb}$ is a coupling constant, $\bar{M} = \langle M \rangle$, and $Q_{yz(xz)} = \langle Q_{yz(xz)} \rangle$. Here, we define the magnetic toroidal dipole moment $\overline{\mathcal{T}} \equiv \langle \hat{Q}_x M_y - \hat{Q}_y M_x \rangle$. As a result, magnetic field $h \parallel z$ induces a non-coplanar magnetic configuration involving the magnetic toroidal dipole moment. The schematic illustration of the resulting magnetic moment configuration is shown in Fig. 2(d). $\overline{\mathcal{T}}$ induces several intriguing phenomena, such as the transverse magnetoelectric (ME) effect, characterized by $\alpha_{xy} = -\alpha_{yz} \neq 0$, and nonreciprocal transport (NRT) along the z axis. Notably, the transverse ME effect contrasts with the longitudinal response $\alpha_{xx} = \alpha_{yy}$ induced by the chirality order. Furthermore, such a non-coplanar magnetic configuration can generate a large anomalous Hall effect due to the presence of finite scalar spin chirality.

Candidate: URhSn.—We now discuss URhSn as an example of a system exhibiting the pEC order. In URhSn, the U sites form a distorted kagomé structure [Fig. 1(b)]. This compound shows a ferromagnetic (FM) transition with the z-axis magnetization at $T_c = 16$ K, similar to other U-based isostructural compounds [18, 21, 30–32], and a second-order phase transition at $T_o = 54$ K

[17–23]. Mössbauer effect [21] and NMR [33] measurements suggest that this is a non-magnetic transition. Since the entropy estimated at $T \sim T_o = 54$ K is approximately $R \ln 3$, where R being the gas constant [22], the phase transition can be modeled by the localized f-electrons. We propose that the chiral order of the felectrons' quadrupole moments is realized below T_o in URhSn, which is consistent with various experimental data; (i) The increasing transition temperature under $h \parallel z$ and the negative Curie-Weiss temperature for the in-plane magnetic susceptibility [22] are consistent with the antiferro (Q_{yz}, Q_{zx}) type orders. (ii) The three-fold symmetry in the thermal expansion measurement [22] suggests 120° orders. (iii) The canted magnetic moments in the FM phase [34], the NMR measurement [33, 35, 36], the early neutron scattering [20], and the recent resonant x-ray scattering [37] experiments all support the q = 0order of chirality \mathcal{C} . These facts strongly indicate that the order parameter below T_o is the electronic chirality discussed in this Letter. A mean-field analysis of a minimal localized model for URhSn is also presented in the SM. It is noteworthy not only that URhSn realizes an electronic chirality order but also that the ferromagnetic order below T_c is accompanied by the emergence of a magnetic toroidal dipole $\overline{\mathcal{T}}$ due to the coupling F_{hyb} [Eq. (6)]. The temperature-field dependences of $\bar{\mathcal{T}}$ -related phenomena, such as the ME effect, NRT, and the anomalous Hall effect, are particularly intriguing due to the presence of crossover effects from the ferromagnetic phase with $\bar{\mathcal{T}}$ at zero field to the chiral phase at finite magnetic field $h \parallel z$. These crossover effects manifest in various observables, providing further evidence of the chirality order.

Discussions.—We have introduced the concept of pEC, which originates from the internal degrees of freedom of electrons. Here, we discuss the characteristics of pEC in comparison with chirality as studied in previous works. One of the earliest measures of chirality is Lipkin's Zilch [38], $\boldsymbol{E} \cdot (\boldsymbol{\nabla} \times \boldsymbol{E}) + \boldsymbol{B} \cdot (\boldsymbol{\nabla} \times \boldsymbol{B})$, which represents the chirality of electromagnetic fields. In chiral crystals or molecules, the structural chirality gives rise to finite $\boldsymbol{E} \cdot (\boldsymbol{\nabla} \times \boldsymbol{E})$, and the electronic chirality $\boldsymbol{p} \cdot \boldsymbol{\sigma}$, where \boldsymbol{p} is the momentum of electrons, becomes finite in the bulk through the spin-orbit coupling $\propto E \cdot (p \times \sigma)$ [13, 14]. In magnetically ordered crystals, magnetic structural chirality generates $\boldsymbol{B} \cdot (\boldsymbol{\nabla} \times \boldsymbol{B})$, leading to, e.g., a spinmomentum locking of the form $k \cdot \sigma$ in helimagnets [39]. In contrast, the pEC introduced in this work is neither induced by $\boldsymbol{E} \cdot (\boldsymbol{\nabla} \times \boldsymbol{E})$ nor $\boldsymbol{B} \cdot (\boldsymbol{\nabla} \times \boldsymbol{B})$, but it emerges under the electronic ordering via Eq. (1) ~ $r \cdot (l \times \sigma)$. Here, \boldsymbol{r} is the electrons' position. The form $\boldsymbol{r} \cdot (\boldsymbol{l} \times \boldsymbol{\sigma})$ indeed appears in the exact quantum mechanical operator expression of $\boldsymbol{p} \cdot \boldsymbol{\sigma}$ [40].

While structural chirality induces electronic chirality, the reverse is not necessarily true. In candidate pEC systems, no irreducible mode of lattice displacement transforms as G_0 . With regard to dynamical chirality of lattices, however, the pEC can affect phonons, generating truly chiral phonons [1, 41, 42]. In the case of the distorted kagomé lattice, the chirality-related term $\propto \bar{C}(\hat{Q}_x\{L_y, L_z\} - \hat{Q}_y\{L_z, L_x\})$ similar to Eq. (1) emerges in the dynamical matrix due to electron-phonon couplings, where L represents angular momentum of phonons. The dynamical matrix also includes the term $\propto (k_x \hat{Q}_y - k_y \hat{Q}_x)L_z$, which is similar to Eq. (3) and independent of electron-phonon couplings. The presence of these two terms leads to the momentum-angular momentum coupling $\propto \bar{C}(k_x L_x + k_y L_y)$ in the optical modes, which gives rise to the truly chiral phonons. The emergence of truly chiral phonons in an achiral crystal serves as an analog of pEC and occurs exclusively in pEC systems.

From the perspective of chirality manipulation, controlling the domain of chirality order has been achieved only via the control of simultaneously emerging ferroelectric and ferroelastic order parameters [43–49]. In contrast, the domain control in our model can be achieved by magnetic field via the electric hexadecapole $Q_{z(y^3-3yx^2)}$ coupled to $h_z(h_y^3 - 3h_yh_x^2)$. Such domain control by magnetic field for an electric quadrupole order was recently reported [50], and domain control of the electronic chirality originating from the electric quadrupoles will also be achievable by magnetic fields. For the candidate compound URhSn, the enantiomer separation can be observed by the Sn-NMR measurement under the magnetic field in the yz plane [33, 35]. Regarding the lattice displacements in the chiral phase of URhSn, the Rh ions at the 2d Wyckoff position of space group $P\bar{6}2m$ may move along the z direction, while the U ions at the distorted kagomé sites remain stationary. Thus, the chirality order in URhSn is not purely electronic but a composite one with the structural chirality. This fact, in turn, calls to mind that even structural chirality can be controlled by the magnetic field coupled to the electronic chirality. As a consequence of this, the Flack parameter in x-ray diffraction [51], which reflects the domain ratio of structural chirality, can be tuned to 0 or 1 by magnetic fields, which is hardly achievable in chiral crystals or chiral ferroelectrics.

Summary.—We have introduced the concept of nonstructural, purely electronic chirality. As a representative example, we consider an electric quadrupole order with a 120° structure on a distorted kagomé lattice. This system exhibits a $\mathbf{k} \cdot \boldsymbol{\sigma}$ -type spin-momentum locking despite the absence of structural chirality. To explore potential realizations in real materials, we analyze the chirality order in URhSn and demonstrate the possibility of manipulating the chiral domain via magnetic fields. Furthermore, couplings between pEC and lattices give rise to truly chiral phonons in achiral crystals, which represent a phonon analog of pEC. The concept of purely electronic chirality opens up an avenue for distinguishing the origins of chirality, which will contribute to a deeper understanding of its underlying principles and application development.

Acknowledgement.—The authors thank C. Tabata, Y. Tokunaga, Y. Shimizu, and H. Kusunose for fruitful discussions. This work was supported by JSPS KAKENHI (Grant No. JP21H01031, JP23H04869, JP23K20824) from the Japan Society for the Promotion of Science.

- [1] L. D. Barron, Chirality 24, 879 (2012).
- [2] L. Pasteur, Ann. Chim. 24, 451 (1848).
- [3] T. D. Lee and C. N. Yang, Phys. Rev. **104**, 254 (1956).
- [4] C. S. Wu, E. Ambler, R. W. Hayward, D. D. Hoppes, and R. P. Hudson, Phys. Rev. 105, 1413 (1957).
- [5] J. D. Watson and F. H. Crick, Nature **171**, 737 (1953).
- [6] L. D. Barron, Space Sci. Rev. **135**, 187 (2008).
- [7] R. Oiwa and H. Kusunose, Phys. Rev. Lett. **129**, 116401 (2022).
- [8] J.-I. Kishine, H. Kusunose, and H. M. Yamamoto, Isr. J. Chem. 62, 10.1002/ijch.202200049 (2022).
- [9] S. Hayami and H. Kusunose, J. Phys. Soc. Jpn. 87, 033709 (2018).
- [10] H. Kusunose, R. Oiwa, and S. Hayami, J. Phys. Soc. Jpn. 89, 104704 (2020).
- [11] S. Hoshino, M.-T. Suzuki, and H. Ikeda, Phys. Rev. Lett. 130, 256801 (2023).
- [12] S. Hayami and H. Kusunose, J. Phys. Soc. Jpn. 92, 113704 (2023).
- [13] T. Miki, H. Ikeda, M.-T. Suzuki, and S. Hoshino, arXiv:2410.23549 (2024).
- [14] A. Inda, R. Oiwa, S. Hayami, H. M. Yamamoto, and H. Kusunose, J. Chem. Phys. 160, 184117 (2024).
- [15] S. Hayami, M. Yatsushiro, Y. Yanagi, and H. Kusunose, Phys. Rev. B 98, 165110 (2018).
- [16] Supplemental materials provide a detailed description of the hopping Hamiltonian, an extended analysis of the microscopic origin of spin-momentum locking in the conduction electron model, results from mean-field analyses of a microscopic localized model for URhSn, and additional examples of pEC orders in other systems.
- [17] T. T. M. Palstra, G. J. Nieuwenhuys, R. F. M. Vlastuin, J. van den Berg, J. A. Mydosh, and K. H. J. Buschow, J. Magn. Magn. Mater. 67, 331 (1987).
- [18] V. H. Tran and R. Troć, J. Magn. Magn. Mater. 102, 74 (1991).
- [19] V. H. Tran, R. Troć, and D. Badurski, J. Alloys Compd. 219, 285 (1995).
- [20] F. Mirambet, B. Chevalier, L. Fournés, J. F. da Silva, M. Frey Ramos, and T. Roisnel, J. Magn. Magn. Mater. 140-144, 1387 (1995).
- [21] R. Kruk, R. Kmiec-acute, K. Lotka, K. Tomala, R. Trocacute, and V. H. Tran, Phys. Rev. B 55, 5851 (1997).
- [22] Y. Shimizu, A. Miyake, A. Maurya, F. Honda, A. Nakamura, Y. J. Sato, D. Li, Y. Homma, M. Yokoyama, Y. Tokunaga, M. Tokunaga, and D. Aoki, Phys. Rev. B 102, 134411 (2020).
- [23] A. Maurya, D. Bhoi, F. Honda, Y. Shimizu, A. Nakamura, Y. J. Sato, D. Li, Y. Homma, M. Sathiskumar, J. Gouchi, Y. Uwatoko, and D. Aoki, Phys. Rev. B 104, 195119 (2021).
- [24] H. Kusunose, R. Oiwa, and S. Hayami, Phys. Rev. B 107, 195118 (2023).

- [25] S. Hayami, Y. Yanagi, and H. Kusunose, Phys. Rev. B. 101, 10.1103/physrevb.101.220403 (2020).
- [26] R. Oiwa and H. Kusunose, J. Phys. Soc. Jpn. 91, 014701 (2022).
- [27] S. Hayami and H. Kusunose, J. Phys. Soc. Jpn. 93, 072001 (2024).
- [28] S. R. Park, C. H. Kim, J. Yu, J. H. Han, and C. Kim, Phys. Rev. Lett. **107**, 156803 (2011).
- [29] V. Edelstein, Solid State Commun. 73, 233 (1990).
- [30] V. Sechovsky, L. Havela, F. R. De Boer, J. J. M. Franse, P. A. Veenhuizen, J. Sebek, J. Stehno, and A. V. Andreev, Physica B+ C 142, 283 (1986).
- [31] N. V. Mushnikov, T. Goto, K. Kamishima, H. Yamada, A. V. Andreev, Y. Shiokawa, A. Iwao, and V. Sechovsky, Phys. Rev. B 59, 6877 (1999).
- [32] D. Aoki, T. Combier, V. Taufour, T. D. Matsuda, G. Knebel, H. Kotegawa, and J. Flouquet, J. Phys. Soc. Jpn. 80, 094711 (2011).
- [33] Y. Tokunaga, JPS Spring Meeting (2023), 25aH1-12.
- [34] C. Tabata *et al.*, unpublished.
- [35] H. Kusunose and J. Kikuchi, J. Phys. Soc. Jpn. 93, 074701 (2024).
- [36] H. Harima, SciPost Phys. Proc. 11, 006 (2023).
- [37] C. Tabata, JPS Annual Meeting (2022), 16pGB32-13.
- [38] D. M. Lipkin, J. Math. Phys. 5, 696 (1964).
- [39] B. Brekke, P. Sukhachov, H. G. Giil, A. Brataas, and J. Linder, Phys. Rev. Lett. 133 (2024).
- [40] H. Kusunose, J.-I. Kishine, and H. M. Yamamoto, Appl. Phys. Lett. **124**, 260501 (2024).
- [41] J. Kishine, A. S. Ovchinnikov, and A. A. Tereshchenko, Phys. Rev. Lett. **125**, 245302 (2020).
- [42] K. Ishito, H. Mao, Y. Kousaka, Y. Togawa, S. Iwasaki, T. Zhang, S. Murakami, J.-I. Kishine, and T. Satoh, Nat. Phys., 1 (2022).
- [43] H. Iwasaki and K. Sugii, Appl. Phys. Lett. 19, 92 (1971).
- [44] H. Iwasaki, K. Sugii, N. Niizeki, and H. Toyoda, Ferroelectrics 3, 157 (1972).
- [45] J. Kobayashi, K. Uchino, H. Matsuyama, and K. Saito, J. Appl. Phys. 69, 409 (1991).
- [46] D. D. Khalyavin, R. D. Johnson, F. Orlandi, P. G. Radaelli, P. Manuel, and A. A. Belik, Science 369, 680 (2020).
- [47] A. Sawada, Y. Ishibashi, and Y. Takagi, J. Phys. Soc. Jpn. 43, 195 (1977).
- [48] T. Hayashida, K. Kimura, D. Urushihara, T. Asaka, and T. Kimura, J. Am. Chem. Soc. 143, 3638 (2021).
- [49] Z. Zeng, M. Först, M. Fechner, M. Buzzi, E. B. Amuah, C. Putzke, P. J. W. Moll, D. Prabhakaran, P. G. Radaelli, and A. Cavalleri, Science **387**, 431 (2025).
- [50] M. Manago, A. Ishigaki, H. Tou, H. Harima, H. Tanida, and H. Kotegawa, Phys. Rev. B 108, 085118 (2023).
- [51] H. D. Flack, Acta Crystallogr. A 39, 876 (1983).
- [52] T. Ishitobi and K. Hattori, J. Phys. Soc. Jpn. 88, 063708 (2019).

Supplementary Materials: Purely Electronic Chirality without Structural Chirality

Takayuki Ishitobi^{1,2} and Kazumasa Hattori¹

¹Department of Physics, Tokyo Metropolitan University, 1-1, Minami-osawa, Hachioji, Tokyo 192-0397, Japan ²Advanced Science Research Center, Japan Atomic Energy Agency, Tokai, Ibaraki 319-1195, Japan

HOPPING HAMILTONIAN FOR DISTORTED KAGOMÉ LATTICE

Here, we present the nearest-neighbor (NN) hopping model for $\{p_x, p_y\}$ orbital or equivalently $\{d_{xz}, d_{yz}\}$ one. The model includes two hopping terms: the σ -bond t_{σ} and the π -bond t_{π} . We denote the annihilation operator for the p_{λ} electron at the site *i* as $p_{\lambda i}$ with $\lambda = x, y$, where *i* represents both the sublattice index n = 1, 2, 3 and the unit cell position **R** for notational simplicity. Throughout this section, we omit the spin indices since we focus on the spin-independent hoppings. Using the vector notation $\mathbf{p}_i = (p_{xi}, p_{yi})^{\mathrm{T}}$, we write the hopping Hamiltonian in the form

$$H_0 = \sum_{i,j \in \mathrm{NN}} \boldsymbol{p}_i^{\dagger} H_{ij} \boldsymbol{p}_j, \tag{S1}$$

where the summation runs over the NN bonds and the hopping matrix H_{ij} is given by

$$H_{ij} = t_{\sigma} \begin{pmatrix} c_{\phi}^2 & c_{\phi} s_{\phi} \\ c_{\phi} s_{\phi} & s_{\phi}^2 \end{pmatrix} + t_{\pi} \begin{pmatrix} s_{\phi}^2 & -c_{\phi} s_{\phi} \\ -c_{\phi} s_{\phi} & c_{\phi}^2 \end{pmatrix}.$$
 (S2)

Here, we have introduced the shorthand notation $c_{\phi} = \cos \phi_{ij}$ and $s_{\phi} = \sin \phi_{ij}$, where ϕ_{ij} represents the angle of the bond i-j measured counterclockwise from the x-axis. Next, we introduce the Pauli matrices for the orbital space τ_{μ} ($\mu = 0, x, y, z$), and symmetrized hopping parameters $t_1 = (t_{\sigma} + t_{\pi})/2$ and $t_2 = (t_{\sigma} - t_{\pi})/2$. Then, H_{ij} is expressed as

$$H_{ij} = t_1 \tau_0 + t_2 \Big((c_{\phi}^2 - s_{\phi}^2) \tau_z + 2c_{\phi} s_{\phi} \tau_x \Big).$$
(S3)

By summing over all the NN bonds and applying the Fourier transformation, the Bloch Hamiltonian in the sublattice $n, n' = \{1, 2, 3\}$ bases is given by

$$(H_{0k})_{nn'} = t_1 \tau_0 f_{nn'}^+(k) + t_2 \cos(2\delta) \Big[\cos(2\omega_{nn'})\tau_z + \sin(2\omega_{nn'})\tau_x \Big] f_{nn'}^+(k) + t_2 \sin(2\delta) \Big[\sin(\omega_{nn'})\tau_z + \cos(\omega_{nn'})\tau_x \Big] f_{nn'}^-(k),$$
(S4)

where $\omega_{12} = \omega_{21} + \pi = 4\pi/3$, $\omega_{23} = \omega_{32} + \pi = 0$, $\omega_{31} = \omega_{13} + \pi = 2\pi/3$, and the *k*-dependent function $f_{nn'}^{\pm}$ is defined as

$$f_{nn'}^{\pm}(\mathbf{k}) = e^{ik_n} \pm e^{-ik_{n'}},\tag{S5}$$

where $k_1 = k_x$, $k_2 = -(1/2)k_x + (\sqrt{3}/2)k_y$, $k_3 = -(1/2)k_x - (\sqrt{3}/2)k_y$, and $f_{nn'}^{\pm} = 0$ for n = n'. Here, we have introduced the distorted-angle parameter $\delta = \theta - \pi/3$ with θ being the angle shown in Fig. 1(b). Note that $\delta = 0$ corresponds to the regular kagomé lattice.

MULTIPOLE BASES AND MICROSCOPIC ORIGIN OF THE SPIN–MOMENTUM LOCKING

For analyzing which terms are relevant in the spin-splittings of the band electrons, it is useful to express H_{0k} in the symmetry-adapted multipole bases [24]. As written in the main text, the operators representing the intra-sublattice degrees of freedom can be expressed by the trivial identity and two polar vectors \hat{Q}_x^{cl} and \hat{Q}_y^{cl} , where we label these intra-sublattice cluster multipoles with the superscript 'cl' to distinguish them from the bond degrees of freedom introduced below. Similarly, the inter-sublattice degrees of freedom can be described by bond and current multipoles, where bond multipoles are electric and symmetric with respect to the sublattice interchange, while current multipoles are magnetic and antisymmetric. The matrix expressions of the sublattice multipoles in the bases $\{1, 2, 3\}$ are given

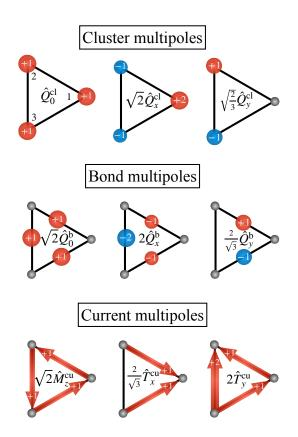


FIG. S1. Multipole basis set for the sublattice degrees of freedom in the distorted kagomé lattice. The red and blue spheres represent the positive and negative charge, respectively. The arrows represent the directions of the current. Numbers on the spheres and arrows denote the values of the charge and current, respectively, which correspond to the matrix element in Eq. (S6).

by

$$\hat{Q}_{0}^{\text{cl}} = \begin{pmatrix} 1 & 0 & 0 \\ 0 & 1 & 0 \\ 0 & 0 & 1 \end{pmatrix}, \quad \hat{Q}_{x}^{\text{cl}} = \frac{1}{\sqrt{2}} \begin{pmatrix} 2 & 0 & 0 \\ 0 & -1 & 0 \\ 0 & 0 & -1 \end{pmatrix}, \quad \hat{Q}_{y}^{\text{cl}} = \sqrt{\frac{3}{2}} \begin{pmatrix} 0 & 0 & 0 \\ 0 & 1 & 0 \\ 0 & 0 & -1 \end{pmatrix}, \\
\hat{Q}_{0}^{\text{b}} = \frac{1}{\sqrt{2}} \begin{pmatrix} 0 & 1 & 1 \\ 1 & 0 & 1 \\ 1 & 1 & 0 \end{pmatrix}, \quad \hat{Q}_{x}^{\text{b}} = \frac{1}{2} \begin{pmatrix} 0 & 1 & 1 \\ 1 & 0 & -2 \\ 1 & -2 & 0 \end{pmatrix}, \quad \hat{Q}_{y}^{\text{b}} = \frac{\sqrt{3}}{2} \begin{pmatrix} 0 & 1 & -1 \\ 1 & 0 & 0 \\ -1 & 0 & 0 \end{pmatrix}, \\
\hat{M}_{z}^{\text{cu}} = \frac{1}{\sqrt{2}} \begin{pmatrix} 0 & i & -i \\ -i & 0 & i \\ i & -i & 0 \end{pmatrix}, \quad \hat{T}_{x}^{\text{cu}} = \frac{\sqrt{3}}{2} \begin{pmatrix} 0 & -i & -i \\ i & 0 & 0 \\ i & 0 & 0 \end{pmatrix}, \quad \hat{T}_{y}^{\text{cu}} = \frac{1}{2} \begin{pmatrix} 0 & i & -i \\ -i & 0 & -2i \\ i & 2i & 0 \end{pmatrix}. \quad (S6)$$

We have denoted the electric multipole as Q's and the magnetic (magnetic toroidal) ones as M's (T's) and expressed the bond and current multipoles with the superscript 'b' and 'cu', respectively. These sublattice multipoles are schematically illustrated in Fig. S1 for intuitive understanding.

The Bloch Hamiltonian H_{0k} expressed in the multipole basis consists of eighteen terms: three bond and current multipoles for the sublattice degrees of freedom and $\tau_{0,z,x}$ for the orbital ones. As the expression of H_{0k} in the symmetry-adapted multipole basis is equivalent to Eq. (S4), we do not write down all the *k*-dependent coefficients of eighteen bases. However, we emphasize that using the multipole basis makes it clear which terms contribute to the spin-momentum locking. As discussed in the main text, the spin splitting originates from the sublattice-dependent orbital Rashba effect $\propto (k_x \hat{Q}_y^{cl} - k_y \hat{Q}_x^{cl}) \tau_y$, which corresponds to Eq. (3). We here show that this term appears in H_{0k}^2 . An important fact is that the orbital angular momentum $\tau_y = l_z$ does not appear in H_{0k} , but arises in the antisymmetric product of orbital quadrupoles $[\tau_z, \tau_x] = 2i\tau_y$. The other key fact is that the cluster multipoles $\hat{Q}_{x,y}^{cl}$.

are also absent in H_{0k} and arise in the antisymmetric products of bond and current multipoles;

$$[\hat{Q}_x^{\rm b}, \hat{T}_x^{\rm cu}] - [\hat{Q}_y^{\rm b}, \hat{T}_y^{\rm cu}] \propto i \hat{Q}_x^{\rm cl} + \cdots,$$
 (S7)

$$[\hat{Q}_x^{\mathrm{b}}, \hat{T}_y^{\mathrm{cu}}] - [\hat{Q}_y^{\mathrm{b}}, \hat{T}_x^{\mathrm{cu}}] \propto i\hat{Q}_y^{\mathrm{cl}} + \cdots, \qquad (S8)$$

$$[\hat{Q}_x^{\rm b}, \hat{M}_z^{\rm cu}] \propto i \hat{Q}_y^{\rm cl} + \cdots, \qquad (S9)$$

$$[\hat{Q}_{y}^{\mathrm{b}}, \hat{M}_{z}^{\mathrm{cu}}] \propto i\hat{Q}_{x}^{\mathrm{cl}} + \cdots.$$
(S10)

Although the Clebsh-Gordan coefficients in the right-hand side of Eqs. (S7)–(S10) depend on system-specific details, it is straightforward to analyze which types of multipole basis appear in the right-hand side just by considering the symmetrized multipole types. For example, the left-hand side of Eq. (S7) represents $x^2 - y^2$ -type anisotropy, and the right-hand side does so. Thus, \hat{Q}_x^{cl} , which also represents the $x^2 - y^2$ -type anisotropy as discussed in the main text, appears in the right-hand side. The left-hand side of Eqs. (S7)–(S10) appear in $H_{0\mathbf{k}}^2$, and expanding the \mathbf{k} -dependent coefficients of the multipole basis up to the first order in \mathbf{k} leads to the sublattice-dependent orbital Rashba term

$$\propto \sin(4\delta)(k_x \hat{Q}_y^{\rm cl} - k_y \hat{Q}_x^{\rm cl})\tau_y. \tag{S11}$$

As discussed in the main text, the symmetric product of this term and the order parameter leads to the hedgehog-type spin–momentum coupling

$$\{\mathcal{C}, \sin(4\delta)(k_x\hat{Q}_y^{\rm cl} - k_y\hat{Q}_x^{\rm cl})\tau_y\} = \{(\hat{Q}_x^{\rm cl}\sigma_y - \hat{Q}_y^{\rm cl}\sigma_x)\tau_y, \sin(4\delta)(k_x\hat{Q}_y^{\rm cl} - k_y\hat{Q}_x^{\rm cl})\tau_y\}$$

$$\propto \sin(4\delta)(k_x\sigma_x + k_y\sigma_y). \tag{S12}$$

Here, we have used Eq. (1) in the first line. Note that the sublattice-dependent orbital Rashba coupling and resulting hedgehog-type spin-momentum coupling terms vanish in the regular kagomé lattice with $\delta = 0$.

A LOCALIZED MODEL FOR URhSn

We now introduce and analyze a localized model for URhSn. We have two aims in this section. First, we aim to demonstrate the possibility of the two-stage transition at $T_o \simeq 54$ K and $T_c \simeq 16$ K at zero magnetic field. We also investigate the emergence of a non-coplanar magnetic configuration due to the chirality order, as discussed in the main text [Eq. (6)]. Second, we seek to explain the enhancement of T_o under the z-axis magnetic field as observed experimentally [22].

We introduce a spin-1 model, which can describe the q = 0 120° electric quadrupole order and also the low-T ferromangetic (FM) one observed experimentally in URhSn. The spin-1 model accords with the experimental observation of the entropy ~ $R \ln 3$ above the transition temperature T_o , where R is the gas constant. This residual entropy suggests the presence of well-localized pseudo triplet crystal-field states. The Hamiltonian under the z-axis magnetic field h_z consists of the spins $S_{\perp} = (S_x, S_y), S_z$, and the quadrupoles $\mathbf{Q} = (Q_{yz}, Q_{zx}) = (S_y S_z + S_z S_y, S_x S_z + S_z S_x)/2$ and is given as

$$H = -h_{z} \sum_{\boldsymbol{r}} S_{z}(\boldsymbol{r}) - J_{z} \sum_{\langle \boldsymbol{r}, \boldsymbol{r}' \rangle} S_{z}(\boldsymbol{r}) S_{z}(\boldsymbol{r}') + \sum_{\langle \boldsymbol{r}, \boldsymbol{r}' \rangle} \left[J_{\perp} \boldsymbol{S}_{\perp}(\boldsymbol{r}) \cdot \boldsymbol{S}_{\perp}(\boldsymbol{r}') + K \boldsymbol{Q}(\boldsymbol{r}) \cdot \boldsymbol{Q}(\boldsymbol{r}') \right] + \delta \sum_{\boldsymbol{r}} \left\{ \left[\boldsymbol{S}_{\perp}(\boldsymbol{r}) \cdot \boldsymbol{t}_{\boldsymbol{r}} \right]^{2} - \left[\boldsymbol{S}_{\perp}(\boldsymbol{r}) \cdot \boldsymbol{n}_{\boldsymbol{r}} \right]^{2} \right\},$$
(S13)

where \mathbf{r} represents both position of sublattice \mathbf{r}_n (n = 1, 2, 3) and the unit cell \mathbf{R} . We define sublattice-dependent unit vectors $\mathbf{t}_r = \hat{\mathbf{r}}_n$ and $\mathbf{n}_r = \hat{\mathbf{z}} \times \hat{\mathbf{r}}_n$ when \mathbf{r} locates at the *n*-th sublattice, where $\hat{\mathbf{r}}_n$ is the unit vector directed to the position of *n*-th sublattice measured from the center of the distorted hexagon, as defined in the main text. The magnetic field h_z is scaled by the actual magnitude of the dipole moments. For discussing $\mathbf{q} = \mathbf{0}$ orders, it is sufficient to consider the NN interactions as indicated by $\langle \mathbf{r}, \mathbf{r}' \rangle$. Although the symmetry allows more terms representing anisotropic interactions, it is sufficient for us to use the XY type when discussing the uniform chirality order, and assume that J_{\perp} and K are both antiferroic. The pseudo-triplet state should split due to the in-plane uniaxial anisotropy at the U sites with C_{2v} symmetry, and we have introduced δ , which controls the anisotropy along

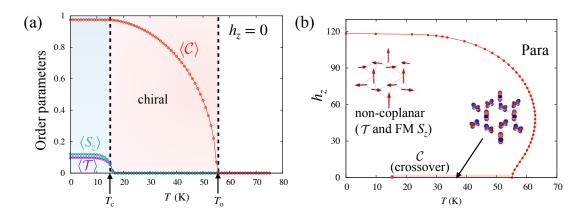


FIG. S2. (a) T dependence of the order parameters for h = 0. The arrows indicate the transition temperatures $T_{o,c}$. (b) $T-h_z$ phase diagram for $h = (0, 0, h_z)$, $J_z = 4.5$ K, $J_\perp = 37$ K, K = 44 K, and $\delta = 5$ K. Schematic order parameter configurations are depicted for chirality and the non-coplanar ferromagnetic orders. The value of h_z includes the size of the dipole moment.

the local coordinates t_r and n_r . Due to the local anisotropy, the ground state favors the q = 0 120° order without frustration.

The mean-field approximation is sufficient to discuss the qualitative consistency between the chirality order and the experimental data for URhSn. We assume interactions between different kagomé planes are ferroic, the specific values of which do not qualitatively influence the following results, and we will use the two-dimensional model. We set $J_z = 4.5$ K and $J_{\perp} = 37$ K, which are chosen to reproduce the observed Curie-Weiss temperature [22]. We set the other parameters to K = 44 K and $\delta = 5$ K, which reproduce the mean-field transition temperature $T_o \sim 54$ K.

Figure S2(a) shows the *T* dependence of the expectation values of C, \mathcal{T} , and S_z . Here, the chirality C and toroidal moment \mathcal{T} are defined in the present notation as $C = \frac{1}{3} \sum_{\mathbf{r}} Q(\mathbf{r}) \cdot \mathbf{n}_{\mathbf{r}}$ and $\mathcal{T} = \frac{1}{3} \sum_{\mathbf{r}} S_{\perp}(\mathbf{r}) \cdot \mathbf{n}_{\mathbf{r}}$, respectively, where the summation in \mathbf{r} is taken over three sites in a unit cell.

The chirality order takes place at $T_o \simeq 54$ K followed by the FM one $(\langle S_z \rangle \neq 0)$ at $T_c \simeq 15$ K. Note that in addition to $\langle S_z \rangle$, a finite $\langle \mathcal{T} \rangle$ appears in the FM phase owing to the coupling with $\langle \mathcal{C} \rangle$, which causes non-coplanar magnetic configurations as discussed in the main text. See Eq. (6) and Fig. 2(d).

Figure S2(b) shows the $T-h_z$ phase diagram. $T_o(h_z)$ at a finite h_z initially increases as h_z increases, which is consistent with the experimental observation [22] and reaches ~ 65 K. This is naturally explained by the hybridization between the chirality and toroidal moment under finite h_z as discussed in the main text. The antiferroic interaction between 120°-ordered S_{\perp} gains the energy when the magnetic toroidal moment is finite, and thus T_o increases in the presence of the magnetic field. Since the FM transition becomes crossover at finite h_z , the entire region with $T < T_o(h_z)$ is indistinguishable from the FM state at $h_z = 0$.

To close this section, we briefly discuss the high-pressure phase of URhSn above 6 GPa [23]. The chirality order is realized in the present model with setting $\delta > 0$. For $\delta < 0$, the order parameters Q and S_{\perp} are rotated by 90°. In this case, the order parameter at T_o becomes polar one $\mathcal{P} = \hat{Q}_x^{cl} Q_{xz} + \hat{Q}_y^{cl} Q_{yz}$, and that below T_c includes a finite magnetic monopole $\mathcal{M} = \hat{Q}_x^{cl} M_x + \hat{Q}_y^{cl} M_y$. An unusual feature of the pressure-induced transition is that the T_o has a kink at the critical pressure $P = P_c \sim 6$ GPa; T_o decreases with increasing the pressure below P_c , while it increases above P_c . The δ dependence of T_o in our model shows a similar kink at $\delta = 0$ since increasing $|\delta|$ enhances the local susceptibility of C-type mode for $\delta > 0$ and \mathcal{P} -type one for $\delta < 0$. This fact leads to a prediction that a chiral-polar transition may occur at $P = P_c$. As there is no experimental data for the order parameter in the high-pressure phase, it is useful to summarize the differences between the chiral and polar phases and between the toroidal- and monopoleordered phases. Table S1 shows the conjugate field, the anisotropic properties in the magnetoelectric (ME) effect and non-reciprocal transport for each phase. This will be helpful in experimentally unveiling the order parameter in the high-pressure phase.

EXAMPLES OF pEC

In the main text, we introduced quadrupole orders in the distorted and the breathing kagomé lattices as examples of purely electronic chirality (pEC). Here, we present additional examples of pEC. In two-dimensional systems, simple honeycomb and breathing honeycomb lattices also support pEC through quadrupole orders similar to the kagomé

TABLE S1. q = 0 order parameters (OPs) in the distorted kagomé lattice, conjugate field, feature in magneto-electric effect (ME), and conditions for the nonreciprocal transport (NRT), respectively.

OP	conjugate field	ME	NRT
	$h_z(h_y^3 - 3h_y h_x^2)$		
\mathcal{P}	$h_z(h_x^3 - 3h_x h_y^2)$	$\alpha_{xy} = -\alpha_{yx}$	$m{h} \perp m{j} \perp \hat{z}$
\mathcal{T}	$h_y^3 - 3h_y h_x^2$	$\alpha_{xy} = -\alpha_{yx}$	$oldsymbol{j}\parallel\hat{z}$
\mathcal{M}	$h_x^3 - 3h_x h_y^2$	$\alpha_{xx} = \alpha_{yy}$	$m{h} \perp m{j} \perp \hat{z}$

systems. The configurations of quadrupole moments are illustrated in Fig. S3(a), where the breathing honeycomb case is shown. Another two-dimensional example is breathing square lattice depicted in Fig. S3(b). Unlike the breathing and distorted kagomé lattice, breathing honeycomb and square lattices retain global inversion symmetry, which is broken by the quadrupole orders. For other lattices, if the atomic positions where the electric quadrupole orders develop are polar, the electric dipole is included in the multipole basis for the sublattice degrees of freedom. Then, chirality can be created by $\sum_{\mu\nu} \epsilon_{\mu\nu z} \hat{Q}_{\mu} Q_{\nu z}$ [Eq. (1)].

For three-dimensional systems, the quadrupole order of $Q_{x^2-y^2}$ type in the diamond structure [52] is one of simplest examples for the pEC as shown in Fig. S3(c). Figure S3(d) presents a more complex quadrupole order in a unit cell of an icosahedral cluster, which is assumed to form a cubic Bravais lattice. This state preserves the cubic symmetry. The chirality can be defined as

$$\mathcal{C} = \epsilon_{\mu\nu\lambda} Q^{\text{CEF}}_{\mu\rho} Q^{\text{OP}}_{\rho\nu} \hat{Q}_{\lambda}, \tag{S14}$$

where the repeated indices are assumed to be summed over hereafter, $Q_{\mu\rho}^{\text{CEF}} \propto l_{\mu}l_{\rho} + l_{\rho}l_{\mu}$ with l being the orbital angular momentum is the crystalline electric field at the sites with finite $\hat{Q}_{\mu\rho}$, $Q_{\rho\nu}^{\text{OP}}$ denotes the quadrupole order parameter, and \hat{Q}_{λ} is the cluster electric dipole in the sublattice degrees of freedom. Here, the electric dipole and quadrupole in the sublattice degrees of freedom are defined by

$$\hat{Q}_{\mu} = \sum_{\boldsymbol{r}} (\boldsymbol{r})_{\mu} \hat{P}_{\boldsymbol{r}},\tag{S15}$$

$$\hat{Q}_{\mu\nu} = \sum_{\boldsymbol{r}} (\boldsymbol{r})_{\mu} (\boldsymbol{r})_{\nu} \hat{P}_{\boldsymbol{r}}, \qquad (S16)$$

where \mathbf{r} is the position of the atom in the icosahedron measured from its center, and $\hat{P}_{\mathbf{r}}$ is the projection to \mathbf{r} . Equation (S14) is a straightforward extension of the two-dimensional case [Eq. (1)], and the difference is that the principal axes for the dipoles and quadrupoles are site-dependent. Note that $\epsilon_{\mu\nu\lambda}Q^{\text{CEF}}_{\mu\rho}Q^{\text{OP}}_{\rho\nu} \sim G_{\lambda}$, and $\hat{Q}_{\lambda}G_{\lambda} \sim G_{0}$, as discussed in the main text for the two-dimensional case with $\mu = \rho = z$. As for the chirality in the diamond structure, where no electric dipole \hat{Q}_{μ} exists in the cluster multipole, is more complex and given by

$$\mathcal{C} = \epsilon_{\mu\nu\lambda} Q^{\text{CEF}}_{\mu\rho} Q^{\text{OP}}_{\nu\kappa} \hat{Q}_{\rho\kappa\lambda}.$$
(S17)

One can confirm that Eq. (S17) represents chirality through $\epsilon_{\mu\nu\lambda}Q^{\text{CEF}}_{\mu\rho}Q^{\text{OP}}_{\nu\kappa} \sim G_{\rho\kappa\lambda}$ and $G_{\rho\kappa\lambda}\hat{Q}_{\rho\kappa\lambda} \sim G_0$. In the case of the diamond structure, the cluster octupole \hat{Q}_{xyz} represents the staggered intra-sublattice component, while Q^{CEF}_{zz} emerges due to the uniform tetragonal distortion induced by the quadrupole order $Q^{\text{OP}}_{x^2-y^2}$ [52]. Note that in systems belonging to nonsymmorphic space groups, cluster multipoles cannot be represented by position operators. Nevertheless, these cluster multipoles are uniquely determined even in such cases [24].

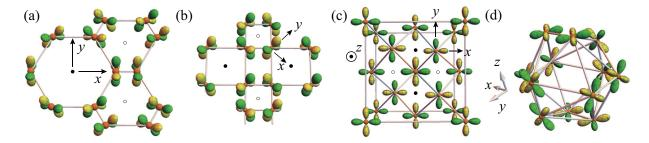


FIG. S3. Examples of pEC caused by quadrupole orders. The sites are drawn by orange spheres, and the quadrupole moments are colored green/yellow. $\{Q_{yz}, Q_{xz}\}$ type quadrupole order in (a) breathing honeycomb lattice and (b) breathing square lattice. (c) Antiferroic $Q_{x^2-y^2}$ quadrupole order in the tetragonal diamond structure. (d) Quadrupole order of icosahedron unit cell, which preserves cubic symmetry. The icosahedra is assumed to form a cubic Bravais lattice. In (a), the filled (open) circle is the C₆ (C₃) rotation axis. In (b), the filled (open) circle is the C₄ rotation axis at the center of a larger (smaller) square. In (c), the filled (open) circles are 4_1 screw (4_3 screw) axes.