# Reflection on Data Storytelling Tools in the Generative AI Era from the Human-AI Collaboration Perspective

HAOTIAN LI, Microsoft Research Asia, China

YUN WANG, Microsoft Research Asia, China

HUAMIN QU, The Hong Kong University of Science and Technology, China

Human-AI collaborative tools attract attentions from the data storytelling community to lower the barrier of expertise and streamline the workflow. The recent advance in large-scale generative AI techniques, *e.g.*, large language models (LLMs) and text-to-image models, has the potential to enhance data storytelling with their power in visual and narration generation. After two years since these techniques were publicly available, it is important to reflect our progress of applying them and have an outlook for future opportunities. To achieve the goal, we compare the collaboration patterns of the latest tools with those of earlier ones using a dedicated framework for understanding human-AI collaboration in data storytelling. Through comparison, we identify persistent collaboration patterns, *e.g.*, human-creator + AI-assistant, and emerging ones, *e.g.*, AI-creator + human-reviewer. The benefits of these AI techniques and other implications to human-AI collaboration are also revealed. We further propose future directions to hopefully ignite innovations.

A browser of our collected tools is available at https://human-ai.notion.site/data-storytelling-dec-2024.

#### CCS Concepts: • Human-centered computing $\rightarrow$ Visualization.

Additional Key Words and Phrases: Data storytelling, human-AI collaboration

#### 1 Introduction

Data storytelling is considered as one of the major research directions in visualization research [23]. To lower the barrier of telling appealing and effective stories, researchers have spent considerable efforts to build AI-powered tools to facilitate their creation and communication with different strategies of human-AI collaboration [29]. In these tools, AI collaborators are often powered by heuristic-based methods [57], traditional machine learning models [13], or smaller-scale deep learning models [36].

Compared to the previous techniques for AI collaborators, the recently emerging large-scale generative AI models, including the text-to-image models [62] and large language models (LLMs) [69], can achieve better performance on various data storytelling-related tasks, such as data analysis [20] and text generation [72], and enhance the communication between humans and AI with conversations. These advantages indicate their potentials to be game-changers in the research direction of human-AI collaboration for data storytelling, including improving the experience of collaborating with AI and diversifying the collaboration patterns between humans and AI [29]. After two years of the public access of these models, it is a critical time point to reflect how this research discipline progresses in the new era of large-scale generative AI models and identify future opportunities. To achieve the goal, it is essential not only to focus on how these generative AI techniques are applied in existing tools, as explored in a previous survey [17], but more importantly, to **compare the human-AI collaboration patterns in the latest tools in the generative AI era with those in earlier ones**. Only through this comparison can we understand the shift in human-AI collaboration paradigms, identify the value of these powerful techniques in enhancing human-AI collaboration, and propose future research directions.

Authors' Contact Information: Haotian Li, Microsoft Research Asia, Beijing, China, haotian.li@microsoft.com; Yun Wang, Microsoft Research Asia, Hong Kong SAR, China, wangyun@microsoft.com; Huamin Qu, The Hong Kong University of Science and Technology, Hong Kong SAR, China, huamin@cse.ust.hk.

To perform the comparison, the foundation is a fine-grained and technique-agnostic framework to delineate human-AI collaboration patterns in the tools both before and in the era of generative AI. We notice that the framework by Li *et al.* [29] can fulfill the requirement. The framework breaks down the human-AI collaboration in data storytelling tools to two dimensions, the **stages** in the workflow (*e.g.*, planning and implementation) and the **roles** of human and AI collaborators (*e.g.*, creator and optimizer), which are both disentangled from the AI techniques applied in tools. The authors further leveraged the framework to conduct a comprehensive survey of related tools before mid-2023. Based on the framework and previously surveyed tools, our work reviews the latest 27 data storytelling tools and compares their human-AI collaboration patterns with those of earlier tools before the public availability of these large-scale AI models.

Through the comparison, we find patterns that remain popular in the new era, such as the mode where AI assists human creators, and emerging patterns, such as human as reviewers to AI-created content. Then, we discuss their implications to human-AI collaboration, such as the advantages of these models, the necessity and suitable scenarios of both human-AI collaborative and fully automatic tools, and noteworthy research opportunities, such as the dependency of roles in different stages. By reflecting on the progress so far and exploring future directions, we hope this paper serves as a cornerstone for investigating the collaboration between humans and large-scale generative AI.

# 2 Related Surveys

To review data storytelling tools, there were several previous surveys for different focuses. The first group of surveys [37, 53, 71] reviews tools from the aspect of how they support narrative techniques, such as data story structures [53] and components [43, 71]. The second group focuses on the application of automation techniques, such as AI, in data storytelling tools. Schröder *et al.* [38] only grouped AI-powered automatic tools based on their functions and genres. Chen *et al.* [4] further categorized AI-powered tools into manual, mixed-initiative, and automatic types. Li *et al.* [29] proposed a more fine-grained framework to explicitly understand the collaboration mechanism between human and AI through their collaboration stages and roles. Recently, motivated by the advancement of generative AI models, He *et al.* [17] reviewed their usage in tools based on tasks, such as insight identification and narration generation.

Under the second category, our paper aims to identify the insights about how human-AI collaboration in data storytelling tools is advanced in the era of generative AI models. It serves as a sequel to the work by Li *et al.* [29] to refresh our understanding through comparing the human-AI collaboration patterns of the latest tools with the patterns of earlier tools in their work. Moreover, unlike the survey by He *et al.* [17] and others at the intersection of large-scale generative AI models and visualization [63, 65], we focus less on the technical perspective of applying these models but emphasize the advancement of higher-level human-AI collaboration patterns of data storytelling tools.

### 3 Method and Overview of Tools

Following Li *et al.* [29], we review the recent data storytelling tools after June 2023 and compare their collaboration patterns with those of earlier ones. This section introduces our detailed method and an overview of tools. For brevity, we denote the tools after June 2023 as the *latest tools* in the era of generative AI and the tools before as *earlier tools*.

#### 3.1 Tool Collection

In our paper, we focus on the tools in the academia since their designs are often described with more details. To collect the corpus, we searched tools between June 2023 and Dec. 2024 in related premier human-computer interaction venues, including CHI, UIST, and IUI, and visualization venues, including VIS, PacificVis, EuroVis, and TVCG, with keywords "narrative visualization" and "data storytelling". Finally, we collected 27 tools, as shown in Table 1.

Table 1. This table presents the human-AI collaboration patterns of our collected tools with the framework of stages and roles by Li *et al.* [29] and the applied generative AI techniques. The collaborators' roles are shown in abbreviation: H-C, H-A, H-O, H-R are the creator, assistant, optimizer, and reviewer roles performed by humans; A-C, A-A, A-O, A-R are the corresponding roles by AI. The techniques are denoted with the icons: \* refers to LLMs, such as GPT-4 [34] and # refers to text-to-image models, such as diffusion models [62]. The tools are sorted according to their covered stages and collaboration patterns.

Year	Tool	Analysis	Planning	Implementation	Communication
2023	SwimFlow [64]	N/A	N/A	H-C	N/A
2024	Epigraphics [74]	N/A	N/A	H-C A-A *#	N/A
2024	AnalogyMate [6]	N/A	N/A	H-C A-A *#	N/A
2024	Emoji Encoder [2]	N/A	N/A	H-C A-A	N/A
2024	CAST+ [45]	N/A	N/A	H-C A-A	N/A
2024	Cai et al. [3]	N/A	N/A	H-C A-A	N/A
2023	DataTales [51]	N/A	N/A	A-C * H-O	N/A
2024	VisTellAR [54]	N/A	H-C	H-C A-A	N/A
2024	WonderFlow [56]	N/A	H-C	H-C A-A	N/A
2024	VisConductor [12]	N/A	H-C	H-C	H-C A-A
2023	Data Player [44]	N/A	H-C	A-C *	N/A
2024	Data Playwright [41]	N/A	H-C	A-C * H-O	N/A
2023	ChartSpark [59]	H-C A-A	N/A	H-C A-A #	N/A
2023	InkSight [32]	H-C	N/A	A-C * H-O	N/A
2024	OutlineSpark [55]	H-C	H-C A-A *	A-C * H-O	N/A
2024	LEVA [70]	H-C A-A *	H-C	A-C *	N/A
2024	CoInsight [27]	H-C A-A	H-C A-A	A-C	N/A
2024	Data Director [42]	A-C *	A-C *	A-C *	N/A
2024	Shi et al. [46]	A-C	A-C	A-C	N/A
2024	Live Charts [67]	A-C *	A-C *	A-C *	A-C *
2024	Sportify [25]	A-C *	A-C *	A-C *	A-C *
2024	AiCommentator [1]	A-C	A-C	A-C *	A-C
2023	Calliope-Net [5]	A-C H-O	A-C H-O	A-C H-O	N/A
2024	DG Comics [21]	A-C H-O	A-C H-O	A-C * H-O	N/A
2024	SNIL [7]	A-C * H-O	A-C H-O	A-C * H-O	N/A
2023	Socrates [27]	A-C H-R	A-C H-R	A-C	N/A
2024	Han and Isaacs [16]	N/A	N/A	N/A	H-C A-A *

After a careful consideration, we decided to compare human-AI collaboration patterns of the latest tools after June 2023 with those of earlier tools to study the research trend of human-AI collaborative tool in the era of generative AI. First, the dates of public access to two representative large-scale generative AI techniques, ChatGPT and Stable Diffusion, are Nov. 30, 2022 [33] and Aug. 22, 2022 [49], respectively. Considering the delay led by tool development and paper publishing, the research tools to apply them and other similar techniques might only be available in mid-2023. Then, we examined the corpus of Li *et al.* [29], which includes tools published before June 2023. Their corpus do not have extensive application of these large-scale generative models, while the authors have discussed the potentials to apply them. It also supports our decision. Our surveyed tools further verify the decision: there were pioneering ones that apply text-to-image models [59] and LLMs [32, 44, 51] published in the VIS 2023 conference in Oct. 2023.

# 3.2 Pattern Coding

After collecting all tools, we coded their human-AI collaboration patterns with the framework proposed by Li *et al.* [29]. The framework has two dimensions: **the roles of human and AI collaborators** (*i.e.*, **human-creator** and **AI-creator** to complete the majority of tasks in each stage, **human-assistant** and **AI-assistant** to help creators on designated tasks in a stage, **human-optimizer** and **AI-optimizer** to improve the quality of the output of one task or the entire stage autonomously, and **human-reviewer** and **AI-reviewer** to provide suggestions for the output from a task or stage) and **their collaboration stages** (*i.e.*, *analysis* stage to derive data insights and knowledge from datasets, *planning* stage

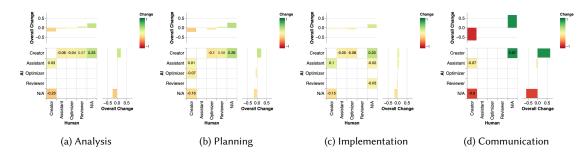


Fig. 1. The change of human-AI collaboration pattern frequencies between the latest and earlier tools in four stages. In a subfigure, the color of blocks and numbers in the heatmap encodes the change of pattern frequencies in the stage. A pattern is represented by a human role on the horizontal axis and an AI role on the vertical axis. Green and positive numbers mean that the pattern is more frequent in the latest tools while red and negative numbers indicate that the pattern is less frequent. A number in brown means that the pattern is newly identified in the latest tools. An empty white cell means that the pattern has not emerged in any tools. Two bar charts on the right and the top of the heatmap show the frequency change of one role between the latest and earlier tools.

to decide how to convey analytical findings through a data story, *implementation* stage to create data story content following the plan, and *communication* stage to share data stories directly with audiences). One author coded all tools after understanding the coding principles and the coded tools by Li *et al.* comprehensively. During the coding process, the results were also calibrated with previously coded tools as references. The final results are presented in Table 1 and an online browser: https://human-ai.notion.site/data-storytelling-dec-2024. To facilitate comparison, we computed and visualized the changes in the *relative frequencies*<sup>1</sup> of collaboration patterns in Figure 1. The frequency of a pattern *p* in a stage *s* is computed as  $f = Occurrence_{p \text{ in } s}/NumTool_s$  and the frequency change between the latest tools and earlier tools is  $f_{latest} - f_{earlier}$ . Therefore, a positive change in Figure 1 means that the pattern is gaining popular while a negative one shows the frequency is declining. Figures 3 and 4 show the frequencies of earlier and the latest tools.

We decided to apply the framework for a series of reasons. First, the framework provides a more fine-grained approach to distinguish the collaboration patterns of human and AI in the storytelling workflow than others (*e.g.*, [4]). Furthermore, the framework was summarized based on an empirical interview study [28] that envisions the potential usage and challenges of AI collaborators after these large-scale AI models were released. Checking the alignment between existing tools and user expectations can help us reflect and identify opportunities. Another advantage is that the framework is technique-agnostic, which allows us to compare the collaboration patterns without interference led by the differences in techniques. Lastly, earlier tools examined with the framework by Li *et al.* [29] can be easily re-used for comparison. The results were verified through peer review and thus provide solid foundation for our research.

## 3.3 Overview of Tools

Combining the results of ours and Li *et al.* [29], we notice *a considerable growth in the number of data storytelling tools in 2024* (Figure 2). Compared to the 11 tools published in 2023, the 20 tools in 2024 nearly double the previous number, reaching a historic high. Furthermore, 16 out of the 27 latest tools apply generative AI models, where 13 tools use LLMs merely, one tool uses text-to-image models merely, and two tools use both (Table 1). These models are most frequently used in the implementation stage (15/27), following up by the analysis (5/27), the planning (4/27), and the communication stages (3/27). The findings reveal that *large-scale generative AI models has been widely applied across the whole storytelling workflow*, reinforcing our motivation of understanding changes in the generative AI era.

<sup>&</sup>lt;sup>1</sup>All frequencies refer to relative frequencies in this paper to accommodate the different numbers of tools in each stage in earlier and the latest tools.

#### 4 Findings

Based on Figure 1, this section introduces insights about the change of collaboration patterns, including the continuously popular patterns (Section 4.1), the new patterns (Section 4.2), and the patterns that attract more attention (Section 4.3).

#### 4.1 What pattern remains popular?

The most popular patterns with both humans' and AI's participation in earlier tools are human-creator + AI-assistant<sup>2</sup> and AI-creator + human-optimizer since they allow humans to control the content while lowering the barrier of creation through automation [29]. In the latest tools, *their frequency only has limited fluctuation, suggesting that they are still welcomed.* We noticed two noteworthy advancements brought by generative AI models when applying the patterns.

First, in the communication stage, we identify an innovative usage of AI-assistant, which may lead to future research opportunities. The usage of AI-assistant in the communication stage was to support individual users in live presentations, such as retrieving and presenting charts based on sketch [24] and supporting interaction with charts with gesture recognition [15]. Building on LLMs' ability to understand and generate texts, Han and Isaacs [16] proposed an AI-assistant to record the communication process between human-creators around charts and create an interactive data document with texts, visualizations, and annotations from the conversation. The work has more implications beyond identifying a new function of AI-assistants powered by generative AI models. It demonstrates a new collaborative data story creation mode, where humans freely express their insights around data in conversations and AI documents and organizes humans' ideas into a more structured data story. It is interesting to examine the benefit of this collaboration mode and explore other potentials. For example, will it be possible to ask AI to interview humans and write data stories or generate engaging data videos like talk shows based on humans' conversations around data? Furthermore, from the human-AI collaboration perspective, this AI-assistant has a notable difference with others. It serves as a third-party collaborator to document multiple humans' communication, while not collaborating with individual humans and contributing to their creation or presentation (e.g., AI-assistants in VizFlow [50] and SketchStory [24]). We should further investigate the potentials of human-AI collaboration to support multiple humans' work in data storytelling [8].

Second, the application of large-scale generative AI can improve the collaboration experience from several perspectives. The first perspective is to *increase AI collaborators' output space significantly*. In our corpus, we notice that Epigrahics [74], AnalogyMate [6], and ChartSpark [59] follow a similar design in the implementation stage. Their AI-assistants apply generative models to create visual components and provide design inspirations to support human-creators for authoring static or animated infographics. The similar design exists in earlier tools, such as Vistylist [48], Chartreuse [9] and DataQuilt [68]. However, they can only support re-using existing visual elements, greatly limiting the potential space of creation. The AI collaborators powered by retrieval-based algorithms also suffer from the issue , such as AI-creators in Retrieve-then-Adapt [36] and Text-to-Viz [10]. Compared to these earlier work, the latest tools powered by generative AI models are more flexible to create new visual elements beyond existing examples. Additionally, *the interaction between collaborators can be more natural and closer to humans' habits*. Besides direct text instructions [59, 70], OutlineSpark [55] allows humans to input a structured outline which guides AI-creator to select cells from notebooks and generate structured slides. In Data Playwright [41], users write annotated narrations to specify expected animation effect and timing along with narrations. In both tools, users' intent are conveniently expressed to enhance their agency, and their efforts are reduced through more AI automation. The last advantage is *output quality improvement*. For example, LLMs are applied to enhance template-based text generation [21, 32].

<sup>&</sup>lt;sup>2</sup>The plus sign indicates the two roles collaborate with each other in a specific stage.

#### 4.2 What pattern has newly appeared?

We are happy to see that there are new collaboration pattern appearing in the latest tools: *the usage of human-reviewers in the analysis and the planning stages and AI-creators in the communication stage.* 

The collaboration pattern of Al-creator + human-reviewer has been discussed as a potential strategy to enhance AI automation and human agency [29]. Compared to human-optimizers, human-reviewers can control the data story with feedback on AI-created content and thus save the effort to revise the content manually. In our surveyed tools, Socrates [58] allows human-reviewer to provide feedback to the direction of data analysis (*e.g.*, what attributes in datasets to be included in the data story) and the narrative structure (*e.g.*, highlight a data fact using the strategy of contrasting it with another one). Specifically, the AI-creator, powered by a heuristic-based algorithm, will generate questions and ask for human-reviewer to rate, compare, or select options. Then, the AI-creator can leverage the results to create a data story that aligns with the intent of human-reviewer. Though they do not explicitly compare the efforts spent with their tool and another with human-optimizer, *i.e.*, Calliope [47], their results show that the created stories with Socrates match the intent better, which also implies that humans might save efforts for further adjustment. *The study results preliminarily verify the advantages of human-reviewer to achieve more AI automation and more human agency than human-optimizer, when collaborating with an AI-creator.* In addition to the authors' suggestion of exploring free-form feedback, future research can further explore the design and application of human-reviewers, such as understanding the pros and cons explicitly and providing feedback to visual channels in data stories.

Another new pattern is the application of AI-creators for communicating data stories automatically. As revealed in a previous interview study [28], data workers often prefer not to ask AI to perform the creator role in the communication since they may diminish the underlying value of human-human communication, such as building trust. Therefore, we are particularly interested in the design of these AI-creators in the latest tools. Among the four AI-creators, Sportify [25] and AiCommentator [1] leverage AI-creators to communicate automatically identified data insights in sports games to humans. Ying *et al.* [67] and Shi *et al.* [46] support chart and dataset understanding with AI-creators who communicate insights to humans with animations and narrations. Comparing these cases with the interview study, we can notice that *the AI-creator communicate stories in these tools rather than presenting human-created stories as their proxies.* It implies whether AI-creators can be accepted by humans in the communication stage may depend on AI's roles in the previous stages. If the story is fully created by the AI collaborator in previous stages and reflect little human opinions, the role of AI-creators is more acceptable. On the other hand, when the story serves for the purpose of human-human communication and carries intensive information from human storytellers, the usage of AI-creators as a human proxy might raise concerns. Beyond its implication to AI-creators, the observation also has reveals that *the application of different roles across stages can be dependent on each other.* It can be interesting to further understand the factors that lead to the dependency and explore whether the dependency of roles exists in other domains.

### 4.3 What pattern is getting more popular?

Across all four stages, we notice *the growing interest of the* <u>AI-creator</u>-only pattern, where various fully automatic tools across multiple stages emerge [1, 25, 42, 67]. We consider that the observation is led by the capability of large-scale generative models, such as the power of analyzing data [20] and generating corresponding text explanation [11]. One might question if the trend contradicts with the argument that human-AI collaboration in data storytelling would gain more interests [29]. Furthermore, does the advancement of AI capability mean that we should try to automate everything with AI in data storytelling and thus the research on human-AI collaboration is no longer needed?

Inspired by the discussion where collaboration patterns can be affected by tool usage scenarios [29], we dive into the scenarios of these fully automatic tools to figure out why they are designed to be AI-creators -only. In the usage scenarios of Sportify [25] and AiCommentator [1], sports fans issue targeted queries about matches for desired information, such as tactics or player performances. Then, AI collaborators create tailored and casual data stories based on the queries and communicate them to humans automatically. Compared to other scenarios, this one *emphasizes the need of being customized and real-time while tolerating that the quality might not be perfect due to the casual nature of the scenario.* When telling data stories to the public [39], the goal is often set by the authors and thus the stories are not tailored for a reader. In the scenario of Sportify and AiCommentator, data stories are told based on an individual user's intent, implying that they have to be customized. Furthermore, making serious data stories for the public requires considerable time to polish them [8], while real-time processing might be prioritized in casual and low-stake scenarios [1, 25].

To fulfill the requirements of customization and high responsiveness, *the creation and communication of data stories can hardly be intervened by human-creators or human-assistants*, who are likely to take longer time and higher financial cost to finish tasks [28]. The traditional AI algorithms may also have limited flexibility for those highly customized data stories. The emergence of the latest large-scale AI models can fill the gap due to their ability of consuming free-form input to describe audiences' goals and generating and communicating data stories (Section 4.1). They can serve as **AI-creators** to automate the whole workflow. Furthermore, since the scenarios are casual and low-stake, careful examination and quality improvement by **human-optimizers** or **human-reviewers** might not be needed.

The scenario of Live Charts [67] and the work by Shi *et al.* [46] impose similar requirements to storytellers. The authors propose to animate static charts and support them with narration to facilitate understanding. The generated data stories should help user to interpret promptly but their designs do not need to be polished. Considering the high cost of humans further, a fully automatic pipeline is more suitable. Another similar audience-oriented scenario is to enhance text-only data story understanding by generating visuals [29], where automatic tools [14, 19, 40] are designed.

After examining these cases, we can attempt to answer the question about the necessity and potential future research direction of human-AI collaboration. First, led by the outstanding capability of large-scale generative AI models, it is a natural and irresistible trend that the application of AI-creators will be wider. To cope with the trend, we should actively experiment with these models [29] and learn how to apply them smartly, such as effective prompt design [42]. Furthermore, we should realize that the application of AI-creators is not only related to their performance but the scenario as well. The scenarios of fully automatic tools share common features, such as low-stake scenarios that require real-time generation of personalized stories. Additionally, there can be considerations regarding human-human communication (Section 4.2). In other scenarios, fully automatic tools might not be the suitable choice. For example, in contrast to the aforementioned tools [1, 25], SNIL [7] is designed for the scenario where data journalists create serious content for the public. As a result, though SNIL can generate data articles for basketball games, it emphasizes the collaboration between AI-creators and data journalists as human-optimizers. Furthermore, in scenarios requiring creativity, the research of human-AI collaborative tools is also booming (e.g., [6, 59, 74]). More research is needed to understand the relationship between the needs for different AI collaborators and the characteristics of scenarios. Then, in those scenarios requiring human-AI collaboration, designing suitable collaboration patterns should be studied. Finally, though these tools appears lack of human-AI collaboration from the data storytelling perspective, they support human-AI collaboration from a broader angle. For example, AI-created data stories help sports fans to understand tactics [25] and assist novices to comprehend charts [67]. To conclude, we believe that human-AI collaboration remains an important topic to investigate and there will be even more opportunities to apply data storytelling for broader human-AI collaboration in data-related tasks.

#### 5 Discussion

Section 4 presents exciting research progress in the era of generative AI, including new human-AI collaboration patterns and interactions in data storytelling tools. Meanwhile, we realize that it is not the end of this direction. There are plenty of needs and opportunities to continue our research, *e.g.*, understanding these new patterns and investigating under-explored patterns (Figure 1). This section provides suggestions for advancing this field with powerful AI models.

Large-scale Generative AI Models as Universal Engines with Unified Interfaces. In addition to the benefits in Section 4.1, a more valuable characteristic of these generative AI models, especially LLMs, is to *provide universal engines and interfaces for various roles and stages.* Earlier tools often equip an AI collaborator with a specialized algorithm in one stage, *e.g.*, fact mining and organization [31, 57]. Next, an interface, or "shared representation" [18] is required to support the communication among AI collaborators in different stages and even between AI and humans [29], *e.g.*, chart or insight specification [22, 52]. Existing research shows that LLMs can support these stages as different roles with appropriate prompt design [25, 70]. Furthermore, they can leverage natural languages as a unified interface for communication, with supplementary ways of programming languages. Therefore, these models can reduce tool development cost led by specialized algorithms and release the constraint of communication channels. Researchers can apply them to investigate expected but overlooked patterns, *e.g.*, AI-optimizer + human-optimizer [29] and human-creator + AI-reviewer [28], conveniently. Furthermore, it will be exciting to explore fluid human-AI collaboration with user-configured patterns.

**Guidelines for Applying AI Models.** Though powerful, these large-scale generative AI models have downsides, such as long response time [30], and even risks like hallucination [26]. As a result, their usage requires *more research at a meta level to summarize when, where, and how they should be leveraged to achieve more benefit while mitigating their issues in data storytelling.* For example, it is necessary to consider how to decompose tasks and design prompts [42] and balance its usage with traditional algorithms to enhance the processing speed, accuracy, reliability, and *etc.* An design trade-off discussed by Socrate authors [58] is the usage of LLMs to extract intent for free-form feedback input by human-reviewers or only supporting limited input types but receiving more direct preferences. It will be interesting to propose AI application guidelines based on techniques, usage scenarios (Section 4.3), and collaboration patterns.

**Necessity for Continuous Reflection.** In the generative AI era, we are witnessing a fast growth of data storytelling tools (Section 3.3). The research progress should be reflected continuously and more regularly to summarize lessons and identify opportunities. For example, Li *et al.* only discussed the existence of the relationship between collaboration patterns and usage scenarios with an example of AI-creators to support data story understanding [29]. Powered by generative AI, more AI-creator-only scenarios emerges, allowing us to summarize their common characteristics, such as the casual and audience-oriented nature (Section 4.3). These findings greatly enrich our knowledge about the effect of usage scenarios on tool design. The example advises that human-AI collaboration evolves with technical advancements. Therefore, we must refresh our understanding continuously to gather useful experiences and keep them up-to-date.

### 6 Conclusion

The application of large-scale generative AI models has pushed forward the frontier of research in data storytelling tools. In this paper, we reflected the research progress through discussing the emerging and persistent human-AI collaboration patterns and their implications. We also identified the opportunities to advance this field. Due to space limit, this paper cannot discuss all exciting collaboration opportunities between humans and these AI models, such as applying video generation models (*e.g.*, Sora [35]) for cinematic effects [60, 61] or animated glyphs [66] and leveraging multi-agent systems [42]. Additionally, more roles of human and AI are worth exploration [73]. We hope this paper can ignite future discussion about effective human-AI collaboration for data storytelling in the large-scale generative AI era.

Reflection on Data Storytelling Tools in the Generative AI Era from the Human-AI Collaboration Perspective

#### References

- [1] Peter Andrews, Oda Elise Nordberg, Stephanie Zubicueta Portales, Njål Borch, Frode Guribye, Kazuyuki Fujita, and Morten Fjeld. 2024. AiCommentator: A Multimodal Conversational Agent for Embedded Visualization in Football Viewing. In Proceedings of the 29th International Conference on Intelligent User Interfaces. 14–34.
- [2] Matthew Brehmer, Vidya Setlur, Michael Correll, et al. 2024. The Data-Wink Ratio: Emoji Encoder for Generating Semantically-Resonant Unit Charts. In Proceedings of the 2024 IEEE VIS Workshop on Data Storytelling in an Era of Generative AI. IEEE, 1–3.
- [3] Xiwen Cai, Di Weng, Taotao Fu, Siwei Fu, Yongheng Wang, and Yingcai Wu. 2024. Linking Text and Visualizations via Contextual Knowledge Graph. IEEE Transactions on Visualization and Computer Graphics (2024).
- [4] Qing Chen, Shixiong Cao, Jiazhe Wang, and Nan Cao. 2023. How Does Automation Shape the Process of Narrative Visualization: A Survey of Tools. IEEE Transactions on Visualization and Computer Graphics (2023).
- [5] Qing Chen, Nan Chen, Wei Shuai, Guande Wu, Zhe Xu, Hanghang Tong, and Nan Cao. 2023. Calliope-Net: Automatic Generation of Graph Data Facts via Annotated Node-Link Diagrams. *IEEE Transactions on Visualization and Computer Graphics* 30, 1 (2023), 562–572.
- [6] Qing Chen, Wei Shuai, Jiyao Zhang, Zhida Sun, and Nan Cao. 2024. Beyond Numbers: Creating Analogies to Enhance Data Comprehension and Communication with Generative AI. In Proceedings of the 2024 CHI Conference on Human Factors in Computing Systems. 1–14.
- [7] Liqi Cheng, Dazhen Deng, Xiao Xie, Rihong Qiu, Mingliang Xu, and Yingcai Wu. 2024. SNIL: Generating Sports News From Insights With Large Language Models. *IEEE Transactions on Visualization and Computer Graphics* (2024).
- [8] Fanny Chevalier, Melanie Tory, Bongshin Lee, Jarke van Wijk, Giuseppe Santucci, Marian Dörk, and Jessica Hullman. 2018. From Analysis to Communication: Supporting the Lifecycle of a Story. In Data-Driven Storytelling. AK Peters/CRC Press, 151–183.
- [9] Weiwei Cui, Jinpeng Wang, He Huang, Yun Wang, Chin-Yew Lin, Haidong Zhang, and Dongmei Zhang. 2021. A Mixed-Initiative Approach to Reusing Infographic Charts. IEEE Transactions on Visualization and Computer Graphics 28, 1 (2021), 173–183.
- [10] Weiwei Cui, Xiaoyu Zhang, Yun Wang, He Huang, Bei Chen, Lei Fang, Haidong Zhang, Jian-Guan Lou, and Dongmei Zhang. 2019. Text-to-Viz: Automatic Generation of Infographics from Proportion-Related Natural Language Statements. *IEEE Transactions on Visualization and Computer Graphics* 26, 1 (2019), 906–916.
- [11] Victor Dibia. 2023. LIDA: A Tool for Automatic Generation of Grammar-Agnostic Visualizations and Infographics using Large Language Models. In Proceedings of the 61st Annual Meeting of the Association for Computational Linguistics (Volume 3: System Demonstrations). 113–126.
- [12] Temiloluwa Paul Femi-Gege, Matthew Brehmer, and Jian Zhao. 2024. VisConductor: Affect-Varying Widgets for Animated Data Storytelling in Gesture-Aware Augmented Video Presentation. Proceedings of the ACM on Human-Computer Interaction 8, ISS (2024), 133–154.
- [13] Xin Fu, Yun Wang, Haoyu Dong, Weiwei Cui, and Haidong Zhang. 2019. Visualization Assessment: A Machine Learning Approach. In Proceedings of the 2019 IEEE Visualization Conference. IEEE, 126–130.
- [14] Tong Gao, Jessica R Hullman, Eytan Adar, Brent Hecht, and Nicholas Diakopoulos. 2014. NewsViews: An Automated Pipeline for Creating Custom Geovisualizations for News. In Proceedings of the 2014 CHI Conference on Human Factors in Computing Systems. 3005–3014.
- [15] Brian D Hall, Lyn Bartram, and Matthew Brehmer. 2022. Augmented Chironomia for Presenting Data to Remote Audiences. In Proceedings of the 35th Annual ACM Symposium on User Interface Software and Technology. 1–14.
- [16] Chang Han and Katherine E Isaacs. 2024. A Deixis-Centered Approach for Documenting Remote Synchronous Communication Around Data Visualizations. *IEEE Transactions on Visualization and Computer Graphics* 31, 01 (2024), 930–940.
- [17] Yi He, Shixiong Cao, Yang Shi, Qing Chen, Ke Xu, and Nan Cao. 2024. Leveraging Foundation Models for Crafting Narrative Visualization: A Survey. arXiv preprint arXiv:2401.14010 (2024).
- [18] Jeffrey Heer. 2019. Agency Plus Automation: Designing Artificial Intelligence into Interactive Systems. Proceedings of the National Academy of Sciences 116, 6 (2019), 1844–1850.
- [19] Jessica Hullman, Nicholas Diakopoulos, and Eytan Adar. 2013. Contextifier: Automatic Generation of Annotated Stock Visualizations. In Proceedings of the 2013 CHI Conference on Human Factors in Computing Systems. 2707–2716.
- [20] Jeevana Priya Inala, Chenglong Wang, Steven Drucker, Gonzalo Ramos, Victor Dibia, Nathalie Riche, Dave Brown, Dan Marshall, and Jianfeng Gao. 2024. Data Analysis in the Era of Generative AI. arXiv preprint arXiv:2409.18475 (2024).
- [21] Joohee Kim, Hyunwook Lee, Duc M Nguyen, Minjeong Shin, Bum Chul Kwon, Sungahn Ko, and Niklas Elmqvist. 2024. DG Comics: Semi-Automatically Authoring Graph Comics for Dynamic Graphs. IEEE Transactions on Visualization and Computer Graphics 31, 01 (2024), 973–983.
- [22] Younghoon Kim and Jeffrey Heer. 2021. Gemini<sup>2</sup>: Generating Keyframe-Oriented Animated Transitions Between Statistical Graphics. In Proceedings of the 2021 IEEE Visualization Conference. IEEE, 201–205.
- [23] Robert Kosara and Jock Mackinlay. 2013. Storytelling: The Next Step for Visualization. Computer 46, 5 (2013), 44-50.
- [24] Bongshin Lee, Rubaiat Habib Kazi, and Greg Smith. 2013. SketchStory: Telling More Engaging Stories with Data through Freeform Sketching. IEEE Transactions on Visualization and Computer Graphics 19, 12 (2013), 2416–2425.
- [25] Chunggi Lee, Tica Lin, Hanspeter Pfister, and Chen Zhu-Tian. 2024. Sportify: Question Answering with Embedded Visualizations and Personified Narratives for Sports Video. IEEE Transactions on Visualization and Computer Graphics (2024).
- [26] Peter Lee, Sebastien Bubeck, and Joseph Petro. 2023. Benefits, Limits, and Risks of GPT-4 as an AI Chatbot for Medicine. New England Journal of Medicine 388, 13 (2023), 1233–1239.

#### Haotian Li, Yun Wang, and Huamin Qu

- [27] Guozheng Li, Runfei Li, Yunshan Feng, Yu Zhang, Yuyu Luo, and Chi Harold Liu. 2024. CoInsight: Visual Storytelling for Hierarchical Tables with Connected Insights. IEEE Transactions on Visualization and Computer Graphics (2024).
- [28] Haotian Li, Yun Wang, Q Vera Liao, and Huamin Qu. 2023. Why is AI not a Panacea for Data Workers? An Interview Study on Human-AI Collaboration in Data Storytelling. arXiv preprint arXiv:2304.08366 (2023).
- [29] Haotian Li, Yun Wang, and Huamin Qu. 2024. Where Are We So Far? Understanding Data Storytelling Tools from the Perspective of Human-AI Collaboration. In Proceedings of the 2024 CHI Conference on Human Factors in Computing Systems. 1–19.
- [30] Haotian Li, Lu Ying, Leixian Shen, Yun Wang, Yingcai Wu, and Huamin Qu. 2025. Composing Data Stories with Meta Relations. arXiv preprint arXiv:2501.03603 (2025).
- [31] Haotian Li, Lu Ying, Haidong Zhang, Yingcai Wu, Huamin Qu, and Yun Wang. 2023. Notable: On-the-fly Assistant for Data Storytelling in Computational Notebooks. In Proceedings of the 2023 CHI Conference on Human Factors in Computing Systems. 1–16.
- [32] Yanna Lin, Haotian Li, Leni Yang, Aoyu Wu, and Huamin Qu. 2023. InkSight: Leveraging Sketch Interaction for Documenting Chart Findings in Computational Notebooks. IEEE Transactions on Visualization and Computer Graphics 30, 01 (2023), 944–954.
- [33] OpenAI. 2022. Introducing ChatGPT. Retrieved January 11, 2025 from https://openai.com/index/chatgpt
- [34] OpenAI. 2023. GPT-4 Technical Report. arXiv preprint arXiv:2303.08774 (2023).
- [35] OpenAI. 2024. Sora System Card. Retrieved January 11, 2025 from https://openai.com/index/sora-system-card/
- [36] Chunyao Qian, Shizhao Sun, Weiwei Cui, Jian-Guang Lou, Haidong Zhang, and Dongmei Zhang. 2020. Retrieve-Then-Adapt: Example-based Automatic Generation for Proportion-related Infographics. *IEEE Transactions on Visualization and Computer Graphics* 27, 2 (2020), 443–452.
- [37] Pengkun Ren, Yi Wang, and Fan Zhao. 2023. Re-understanding of Data Storytelling Tools from a Narrative Perspective. Visual Intelligence 1, 1 (2023), 11.
- [38] Kay Schröder, Wiebke Eberhardt, Poornima Belavadi, Batoul Ajdadilish, Nanette van Haften, Ed Overes, Taryn Brouns, and André Calero Valdez. 2023. Telling Stories with Data–A Systematic Review. arXiv preprint arXiv:2312.01164 (2023).
- [39] Edward Segel and Jeffrey Heer. 2010. Narrative Visualization: Telling Stories with Data. IEEE Transactions on Visualization and Computer Graphics 16, 6 (2010), 1139–1148.
- [40] Zekai Shao, Leixian Shen, Haotian Li, Yi Shan, Huamin Qu, Yun Wang, and Siming Chen. 2025. Narrative Player: Reviving Data Narratives with Visuals. IEEE Transactions on Visualization and Computer Graphics (2025).
- [41] Leixian Shen, Haotian Li, Yun Wang, Tianqi Luo, Yuyu Luo, and Huamin Qu. 2024. Data Playwright: Authoring Data Videos with Annotated Narration. IEEE Transactions on Visualization and Computer Graphics (2024).
- [42] Leixian Shen, Haotian Li, Yun Wang, and Huamin Qu. 2024. From Data to Story: Towards Automatic Animated Data Video Creation with LLM-based Multi-Agent Systems. In Proceedings of the 2024 IEEE VIS Workshop on Data Storytelling in an Era of Generative AI. IEEE, 20–27.
- [43] Leixian Shen, Haotian Li, Yun Wang, and Huamin Qu. 2025. Reflecting on Design Paradigms of Animated Data Video Tools. In Proceedings of the 2025 CHI Conference on Human Factors in Computing Systems. ACM, 1–21.
- [44] Leixian Shen, Yizhi Zhang, Haidong Zhang, and Yun Wang. 2023. Data Player: Automatic Generation of Data Videos with Narration-Animation Interplay. IEEE Transactions on Visualization and Computer Graphics 30, 1 (2023), 109–119.
- [45] Yuancheng Shen, Yue Zhao, Yunhai Wang, Tong Ge, Haoyan Shi, and Bongshin Lee. 2024. Authoring Data-Driven Chart Animations. IEEE Transactions on Visualization and Computer Graphics (2024).
- [46] Danqing Shi, Antti Oulasvirta, Tino Weinkauf, and Nan Cao. 2024. Understanding and Automating Graphical Annotations on Animated Scatterplots. In Proceedings of the 2024 IEEE Pacific Visualization Conference. IEEE, 212–221.
- [47] Danqing Shi, Xinyue Xu, Fuling Sun, Yang Shi, and Nan Cao. 2020. Calliope: Automatic Visual Data Story Generation from a Spreadsheet. IEEE Transactions on Visualization and Computer Graphics 27, 2 (2020), 453–463.
- [48] Yang Shi, Pei Liu, Siji Chen, Mengdi Sun, and Nan Cao. 2022. Supporting Expressive and Faithful Pictorial Visualization Design with Visual Style Transfer. IEEE Transactions on Visualization and Computer Graphics 29, 1 (2022), 236–246.
- [49] Stability.ai. 2023. Celebrating One Year(ish) of Stable Diffusion ... And What A Year It's Been! Retrieved January 11, 2025 from https://stability.ai/ news/celebrating-one-year-of-stable-diffusion
- [50] Nicole Sultanum, Fanny Chevalier, Zoya Bylinskii, and Zhicheng Liu. 2021. Leveraging Text-Chart Links to Support Authoring of Data-Driven Articles with VizFlow. In Proceedings of the 2021 CHI Conference on Human Factors in Computing Systems. 1–17.
- [51] Nicole Sultanum and Arjun Srinivasan. 2023. DataTales: Investigating the use of Large Language Models for Authoring Data-Driven Articles. In Proceedings of the 2023 IEEE Visualization and Visual Analytics Conference. IEEE, 231–235.
- [52] Bo Tang, Shi Han, Man Lung Yiu, Rui Ding, and Dongmei Zhang. 2017. Extracting Top-K Insights from Multi-dimensional Data. In Proceedings of the 2017 ACM International Conference on Management of Data. 1509–1524.
- [53] Chao Tong, Richard C. Roberts, Rita Borgo, Sean P. Walton, Robert S. Laramee, Kodzo Wegba, Aidong Lu, Yun Wang, Huamin Qu, Qiong Luo, and Xiaojuan Ma. 2018. Storytelling and Visualization: An Extended Survey. *Information* 9, 3 (2018), 65.
- [54] Wai Tong, Kento Shigyo, Lin-Ping Yuan, Mingming Fan, Ting-Chuen Pong, Huamin Qu, and Meng Xia. 2024. VisTellAR: Embedding Data Visualization to Short-form Videos Using Mobile Augmented Reality. *IEEE Transactions on Visualization and Computer Graphics* (2024).
- [55] Fengjie Wang, Yanna Lin, Leni Yang, Haotian Li, Mingyang Gu, Min Zhu, and Huamin Qu. 2024. OutlineSpark: Igniting AI-powered Presentation Slides Creation from Computational Notebooks through Outlines. In Proceedings of the 2024 CHI Conference on Human Factors in Computing Systems. 1–16.

- [56] Yun Wang, Leixian Shen, Zhengxin You, Xinhuan Shu, Bongshin Lee, John Thompson, Haidong Zhang, and Dongmei Zhang. 2024. WonderFlow: Narration-Centric Design of Animated Data Videos. *IEEE Transactions on Visualization and Computer Graphics* (2024).
- [57] Yun Wang, Zhida Sun, Haidong Zhang, Weiwei Cui, Ke Xu, Xiaojuan Ma, and Dongmei Zhang. 2019. DataShot: Automatic Generation of Fact Sheets from Tabular Data. IEEE Transactions on Visualization and Computer Graphics 26, 1 (2019), 895–905.
- [58] Guande Wu, Shunan Guo, Jane Hoffswell, Gromit Yeuk-Yin Chan, Ryan A Rossi, and Eunyee Koh. 2023. Socrates: Data Story Generation via Adaptive Machine-Guided Elicitation of User Feedback. IEEE Transactions on Visualization and Computer Graphics 30, 1 (2023), 131–141.
- [59] Shishi Xiao, Suizi Huang, Yue Lin, Yilin Ye, and Wei Zeng. 2023. Let the Chart Spark: Embedding Semantic Context into Chart with Text-to-Image Generative Model. IEEE Transactions on Visualization and Computer Graphics 30, 1 (2023), 284–294.
- [60] Xian Xu, Aoyu Wu, Leni Yang, Zheng Wei, Rong Huang, David Yip, and Huamin Qu. 2023. Is It the End? Guidelines for Cinematic Endings in Data Videos. In Proceedings of the 2023 CHI Conference on Human Factors in Computing Systems. 1–16.
- [61] Xian Xu, Leni Yang, David Yip, Mingming Fan, Zheng Wei, and Huamin Qu. 2022. From 'Wow' to 'Why': Guidelines for Creating the Opening of a Data Video with Cinematic Styles. In Proceedings of the 2022 CHI Conference on Human Factors in Computing Systems. 1–20.
- [62] Ling Yang, Zhilong Zhang, Yang Song, Shenda Hong, Runsheng Xu, Yue Zhao, Wentao Zhang, Bin Cui, and Ming-Hsuan Yang. 2023. Diffusion Models: A Comprehensive Survey of Methods and Applications. *Comput. Surveys* 56, 4 (2023), 1–39.
- [63] Weikai Yang, Mengchen Liu, Zheng Wang, and Shixia Liu. 2024. Foundation Models Meet Visualizations: Challenges and Opportunities. Computational Visual Media (2024), 1–26.
- [64] Lijie Yao, Romain Vuillemot, Anastasia Bezerianos, and Petra Isenberg. 2023. Designing for Visualization in Motion: Embedding Visualizations in Swimming Videos. IEEE Transactions on Visualization and Computer Graphics 30, 3 (2023), 1821–1836.
- [65] Yilin Ye, Jianing Hao, Yihan Hou, Zhan Wang, Shishi Xiao, Yuyu Luo, and Wei Zeng. 2024. Generative AI for Visualization: State of the Art and Future Directions. Visual Informatics (2024).
- [66] Lu Ying, Xinhuan Shu, Dazhen Deng, Yuchen Yang, Tan Tang, Lingyun Yu, and Yingcai Wu. 2022. MetaGlyph: Automatic Generation of Metaphoric Glyph-based Visualization. IEEE Transactions on Visualization and Computer Graphics 29, 1 (2022), 331–341.
- [67] Lu Ying, Yun Wang, Haotian Li, Shuguang Dou, Haidong Zhang, Xinyang Jiang, Huamin Qu, and Yingcai Wu. 2024. Reviving Static Charts into Live Charts. IEEE Transactions on Visualization and Computer Graphics (2024).
- [68] Jiayi Eris Zhang, Nicole Sultanum, Anastasia Bezerianos, and Fanny Chevalier. 2020. DataQuilt: Extracting Visual Elements from Images to Craft Pictorial Visualizations. In Proceedings of the 2020 CHI Conference on Human Factors in Computing Systems. 1–13.
- [69] Wayne Xin Zhao, Kun Zhou, Junyi Li, Tianyi Tang, Xiaolei Wang, Yupeng Hou, Yingqian Min, Beichen Zhang, Junjie Zhang, Zican Dong, et al. 2023. A Survey of Large Language Models. arXiv preprint arXiv:2303.18223 (2023).
- [70] Yuheng Zhao, Yixing Zhang, Yu Zhang, Xinyi Zhao, Junjie Wang, Zekai Shao, Cagatay Turkay, and Siming Chen. 2024. LEVA: Using large language models to enhance visual analytics. *IEEE Transactions on Visualization and Computer Graphics* (2024).
- [71] Zhenpeng Zhao and Niklas Elmqvist. 2023. The Stories We Tell About Data: Surveying Data-Driven Storytelling Using Visualization. IEEE Computer Graphics and Applications (2023).
- [72] Lianmin Zheng, Wei-Lin Chiang, Ying Sheng, Siyuan Zhuang, Zhanghao Wu, Yonghao Zhuang, Zi Lin, Zhuohan Li, Dacheng Li, Eric Xing, Hao Zhang, Joseph E. Gonzalez, and Ion Stoica. 2023. Judging LLM-as-a-Judge with MT-Bench and Chatbot Arena. Advances in Neural Information Processing Systems 36 (2023), 46595–46623.
- [73] Jiayi Zhou, Renzhong Li, Junxiu Tang, Tan Tang, Haotian Li, Weiwei Cui, and Yingcai Wu. 2024. Understanding Nonlinear Collaboration between Human and AI Agents: A Co-design Framework for Creative Design. In Proceedings of the 2024 CHI Conference on Human Factors in Computing Systems. 1–16.
- [74] Tongyu Zhou, Jeff Huang, and Gromit Yeuk-Yin Chan. 2024. Epigraphics: Message-Driven Infographics Authoring. In Proceedings of the 2024 CHI Conference on Human Factors in Computing Systems. 1–18.

# A Visualizing the Trend of Data Storytelling Tools

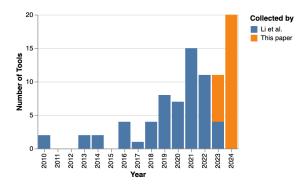


Fig. 2. The number of data storytelling tools between 2010 and 2024  $% \left( {{{\rm{D}}} \right)^{2}} \right)$ 

# **B** Visualizing the Relative Frequencies of Human-AI Collaboration Patterns




Fig. 3. The human-AI collaboration pattern frequencies of earlier tools.

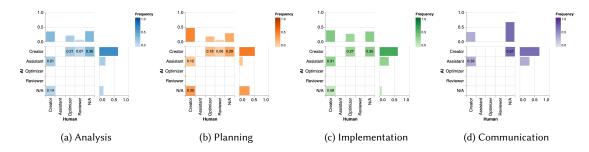


Fig. 4. The human-AI collaboration pattern frequencies of the latest tools.

12