Nearly a Decade of Groundbreaking Speckle Interferometry at the International Gemini Observatory

STEVE B. HOWELL ^{[D], 1} CLARA E. MARTÍNEZ-VÁZQUEZ ^{[D], 2} ELISE FURLAN ^{[D], 3} NICHOLAS J. SCOTT ^{[D], 4} RACHEL A. MATSON ^{[D], 5} COLIN LITTLEFIELD ^{[D], 6, 1} CATHERINE A. CLARK ^{[D], 3} KATHRYN V. LESTER ^{[D], 7} ZACHARY D. HARTMAN ^{[D], 1} DAVID R. CIARDI ^{[D], 3} AND SARAH J. DEVENY ^{[D]6, 1}

¹NASA Ames Research Center, Moffett Field, CA 94035, USA

²International Gemini Observatory/NSF NOIRLab, 670 N. A'ohoku Place, Hilo, HI 96720, USA

³NASA Exoplanet Science Institute, Caltech/IPAC, Mail Code 100-22, 1200 E. California Blvd., Pasadena, CA 91125, USA

⁴ The CHARA Array, Mt. Wilson, CA 91023, USA

⁵U.S. Naval Observatory, 3450 Massachusetts Avenue NW, Washington, D.C. 20392, USA

⁶Bay Area Environmental Research Institute, Moffett Field, CA 94035, USA

⁷Mount Holyoke College, South Hadley MA 01075, USA

Submitted to PASP

ABSTRACT

Since its inception, speckle interferometry has revolutionized high-resolution astronomical imaging, overcoming atmospheric challenges to achieve the diffraction limits of telescopes. Almost a decade ago, in 2018, a pair of speckle cameras – 'Alopeke and Zorro – were installed at the twin 8.1-meter Gemini North and South telescopes, two of the largest apertures in the world, in Hawai'i and Chile. Equipped with dual blue and red channels, 'Alopeke and Zorro deliver high-resolution imaging across optical bandpasses from 350 to 1000 nm, which has led to crucial discoveries in both stellar multiplicity and exoplanetary science. Furthermore, the broad and nonrestrictive access to these instruments, given by each Gemini Observatory partner and via the US NOIRLab open skies policy, has allowed our community to expand the applications of the instruments, supporting a wide range of scientific investigations from Solar System bodies, to morphological studies of stellar remnants, to evolved stars, to transient phenomena. This paper reviews the instrument technology and observational capabilities, and highlights key scientific contributions and discoveries of 'Alopeke and Zorro, emphasizing the enduring importance of speckle interferometry in advancing modern observational astronomy and expanding the frontiers of astronomical research.

Keywords: Binary Stars (154), Direct Imaging (387), Exoplanet Detection (489), Exoplanets (498), Planet Hosting Stars (1242), Speckle Interferometry (1552), Astronomical Techniques (1684), High Angular Resolution (2167), High Contrast Techniques (2369)

Corresponding author: Steve B. Howell steve.b.howell@nasa.gov

1. INTRODUCTION

Speckle interferometry, as a technique for highresolution optical imaging, began in 1970 with the work of Labeyrie (1970), using ideas put forward mainly by Fried (1966). Labeyrie (1970) showed that taking short exposures removed the effects of seeing-induced fluctuations that were causing distortions in the wavefront from a distant star. Removing these distortions allowed the diffraction limit of the telescope to be reached.

Speckle cameras initially used photographic plates, but continued with the various detectors of the day, such as photomultiplier tubes, video tubes, and reticons (e.g., Bonneau & Foy 1980; McAlister et al. 1987; Weigelt & Baier 1985; Horch et al. 1992; Balega et al. 1993). More recently, speckle image reconstructions using digital data and Fourier analysis have produced more detailed image reconstructions (e.g., Howell et al. 2011; Hope et al. 2022). While initial studies mainly focused on bright binary stars using 1- to 4-meter telescopes and repeated imaging to produce precise stellar orbits (e.g. McAlister et al. 1989), Fourier-based data reduction and image reconstructions (Horch et al. 2012, 2015) are enhanced using the bispectrum technique developed by Weigelt (1977) and Lohmann et al. (1983). This technique obtains phase information, and the usual Fourier 180 degree ghost ambiguity is overcome.

Significant advances in astronomical detectors, in particular the more quantum efficient charge-coupled devices (CCDs), provided the next leap forward in this field, allowing for photon intensification, digital outputs, and higher signal-to-noise (S/N) observations to be obtained (e.g., McAlister et al. 1989; Mason et al. 1997; Hartkopf et al. 2000; Horch et al. 2000). In recent years, the introduction of the electron-multiplying CCD (EMCCD) as a detector (Tokovinin & Cantarutti 2008; Horch et al. 2011) has been a game-changer. With ultrafast readout, essentially zero read noise, near-perfect quantum efficiency, optical flatness, and ease of use, EM-CCDs have revolutionized the field of speckle imaging.

This renaissance in speckle imaging has led to the development of new dedicated speckle instruments (e.g., Maksimov et al. 2009; Tokovinin et al. 2010; Howell et al. 2021d; Clark et al. 2020; Pedichini et al. 2016) placed on some of the largest telescopes in the world. A summary of former and current speckle imagers in astronomy is presented in Scott et al. (2021). Speckle imaging is no longer limited to bright star astrometry; it has expanded into many areas of point source and non-point source imagery (e.g., Salinas et al. 2020; Scott et al. 2021; Shara et al. 2022). Fainter astronomical targets can now be observed (Howell et al. 2021a), the overall data quality and S/N ratio of the observations are greater, and the final reconstructed images have more fidelity (e.g., Howell & Furlan 2022a).

In contrast to infrared (IR) adaptive optics (AO) systems, optical speckle imaging on 8-meter-class telescopes routinely achieves an inner working angle (IWA) at the diffraction limit of the telescope (e.g., 0.02'' at 600 nm; Lester et al. 2021), uses far less expensive instrumentation, and does not require a (laser) guide star, so the observational efficiency is much higher. Speckle imaging performed in the optical bandpass (350 - 1000 nm) provides the highest angular resolution available today on any single telescope, delivering ~4 times better angular resolution than IR AO observations in the K-band.

This paper presents a summary of the first eight years of astronomical imaging observations using the highest resolution, deepest contrast speckle instruments available, 'Alopeke and Zorro, which are mounted on the twin 8.1-meter Gemini North and South telescopes in Hawai'i and Chile (Scott et al. 2021; Howell & Furlan 2022a). We review the major advances and scientific results obtained using these instruments since their introduction in 2018.

2. ZORRO AND 'ALOPEKE: VISITING SPECKLE INSTRUMENTS AT GEMINI

'Alopeke and Zorro (the 'olelo Hawai'i and Spanish words for "fox") are identical instruments that use iXon Ultra 888 EMCCD cameras to provide simultaneous speckle imaging in two band passes, yielding highresolution reconstructed images of the observed sources. These imagers are used with one of two fields-of-view: speckle mode $(6.7 \times 6.7 \text{ arcseconds})$ or wide-field mode $(60 \times 60 \text{ arcseconds})$. The standard data reduction pipeline (Horch et al. 2001; Howell et al. 2011) provides robust 5σ magnitude contrast limits on stellar companion or circumstellar material detections (e.g., Howell et al. 2016). The left panel of Figure 1 shows 'Alopeke with the covers removed, revealing the tightly packed innards that contain two filter wheels, the optical elements, and the two ANDOR EMCCD cameras extending from the box. The right panel of Figure 1 shows Zorro in its permanent mount location, attached underneath the Gemini South 8.1-meter primary mirror along the calibration unit port. A more detailed description of these two visiting Gemini instruments can be found in Scott et al. (2021).

'Alopeke and Zorro proposal demand at Gemini varies semester by semester, but on average it is 5-10%, exceeding GSAOI demand and nearing the demand for other visiting instruments (e.g., IGRINS), or even facility instruments (e.g., GNIRS). Any user can request time on these instruments using the regular Call for Proposals,




Figure 1. Left: The 'Alopeke main instrument components were visible during a routine maintenance inspection at the Gemini North base facility. The ANDOR EMCCD cameras are seen extending from the main enclosure. *Right:* Zorro mounted on the Gemini South telescope. The black box contains the instrument, while the white box contains the electronic power supplies and instrument computer.

or Director's Discretionary Time (DDT) when needed. Principal Investigators (PIs) from Gemini partner countries can also propose for 'Alopeke and Zorro time using Fast Turnaround (FT) proposals (depending on the Gemini instrument schedule¹).

3. OBSERVATIONS, DATA REDUCTION, AND IMAGE RECONSTRUCTION

Speckle instrumentation is fairly simple, inexpensive, and small compared to other instruments mounted on large-aperture telescopes. 'Alopeke and Zorro are roughly the size of a carry-on suitcase. The most difficult aspect of speckle observing is the quantity and short length of the exposures, which is managed easily by the fast readout capabilities of the EMCCDs. Speckle imaging of a target requires many thousands of short exposures (10 to 60 milliseconds in length) to be obtained and processed. This large number of images is required to build up sufficient S/N, especially at contrasts greater than four or five magnitudes ($\sim 10^{-2}$), at very close angular separations, and/or for fainter targets. Although this large number of exposures may seem daunting, at tens of milliseconds per image, typical speckle observations last only a few minutes per target (Hope et al. 2019; Howell et al. 2021d). Stars with V magnitudes from 1 to ~ 12 require only ~5 minutes of observation time, during which 3,000 to 5,000 thousand exposures are collected. However, targets as faint as R = 19 can be observed using ~ 50 minutes of on-source time. In a typical night, 40 to 50 sources are observed. Scott et al. (2021) and Howell & Furlan (2022b) provide additional details on the relation between source magnitude, filter, and sky conditions to total on-source time. In Section 4, we list the total on-source times and filters used for each observation.

Nearly all currently used speckle image reconstruction software packages are based on Fourier speckle interferometric methods (e.g., Labeyrie 1970; Lohmann et al. 1983; Horch et al. 2001, 2015). The results presented in this paper and all fully reduced data in the archives are based on our implementation of these methods as described in Howell et al. (2011) and Horch et al. (2012). Fourier speckle deconvolution techniques are computationally efficient but require the routine observation of stars taken from the HR or HD catalogs that are known or assumed to be single based on past spectroscopic or imaging observations. These are called PSF standards, and are assigned to each target by the imaging team prior to the scheduled observations. They are observed

¹ https://www.gemini.edu/observing/schedules-and-queue/

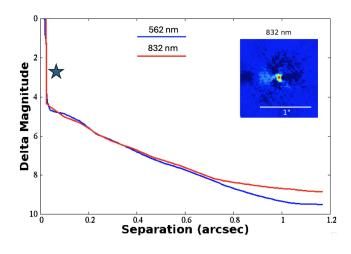


Figure 2. A typical speckle imaging result for an 8th magnitude star. The red and blue curves show the 5σ contrasts achieved as a function of angular separation, from the diffraction limit out to 1.2 arcseconds. The star symbol shows the properties of the companion, and the inset shows the reconstructed image for the 832 nm observation; a scale bar is included for reference. Our speckle observations revealed that the target star is binary, with a very close (0.06 arcsecond separation) companion that is 2.4 magnitudes fainter than the primary.

near in time to the targets and with similar sky locations. Each PSF standard observation requires an additional ~ 3 minutes of observing time. Modern image reconstruction methods that are based on blind deconvolution techniques and can reach deeper contrasts and provide more accurate astrophysical results are beginning to be used as well (e.g., Howell et al. 2024).

Figure 2 presents a typical speckle imaging result for a point source (a star), and the discovery of a very close stellar companion that is 2.4 magnitudes fainter than the primary (Scott et al. 2021; Howell & Furlan 2022a). Additional raw and fully-reduced archival data from Zorro and 'Alopeke can be found in the Gemini Observatory (Hirst & Cardenes 2017)² or Exoplanet Follow-up Observing Program³ archives.

4. A PANOPLY OF SCIENTIFIC APPLICATIONS AND RESULTS

In this section, we discuss various scientific investigations that have been carried out using observations from 'Alopeke and/or Zorro. Most of these observations were obtained as test cases or engineering studies (un-

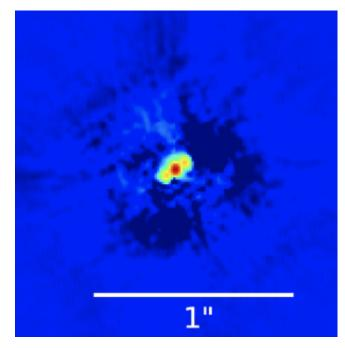


Figure 3. The microlens source Kojima-1Lb observed with 'Alopeke at Gemini North. This SDSS i band image was obtained using 35 minutes of on-source time and detected both the lens and source separated by 0.058 arcsec with a magnitude difference of 3.7.

less otherwise noted) and as such, many have not been published previously. These studies allowed researchers to assess the potential for using speckle imaging to accomplish their scientific goals, and have formed the basis for a number of stand-alone proposals targeting the detailed study of single objects, or larger sample collection to enable more global results.

4.1. Stars

Stars have been the predominant targets of our speckle imaging campaigns. In this section, we explore the varied results from these observations.

4.1.1. Exoplanet-Hosting Stars

Several large observing programs aimed at surveying exoplanet host stars have been in place at Gemini for many years. These programs have targeted transiting exoplanet candidates from Kepler, K2, TESS, and other NASA missions (e.g., Lester et al. 2021; Howell et al. 2021b,c; Clark et al. 2022; Matson et al. 2025). Such surveys aim to identify close-in stellar companions that either induce false positive signals or contaminate the light curves of planets, leading to underestimated planetary radii (Ciardi et al. 2015; Furlan & Howell 2017). Figure 2 is an example of an 8th magnitude TESS exoplanet host star observed at Gemini South with Zorro. Observations of exoplanet host stars continue for mis-

² https://archive.gemini.edu/searchform/ZORRO, https://archive.gemini.edu/searchform/ALOPEKE

³ https://exofop.ipac.caltech.edu/tess/

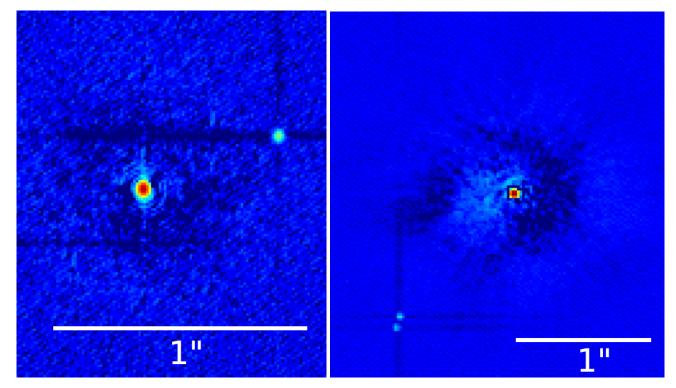


Figure 4. Left: The late M star WISE J133734.15-371100.2 as observed by Zorro. This 9th magnitude star was observed for 30 minutes at 832 nm. Note the close companion at a separation of 0.6 arcsec that is 3 magnitudes fainter. At a distance of 34 pc, the two stars are 20 au apart and have masses of 0.23 and 0.09 M_{\odot} respectively. *Right:* The planet hosting star TOI-697 was discovered to be triple using Gemini speckle observations. The primary star harbors a 2.6 R_{\oplus} planet in a 8.6 day orbit and is itself orbited by a close binary pair 5 magnitudes fainter at a separation of 1.15 arcsec. This 832 nm observation used 5 minutes of Gemini time.

sions such as TESS, Roman, Ariel, and the Habitable Worlds Observatory. As the Roman space telescope prepares for launch, microlensing observations will reach a new high as numerous free-floating planets will be discovered via observations pointed toward the Galactic bulge. Speckle observations will play a large role in resolving the lens from the target star, as was done for the microlens event Kojima-1Lb (Figure 3).

4.1.2. Stellar Multiplicity

Surveys investigating the multiplicity of various types of stars have been carried out at Gemini Observatory. These include low-mass stars (e.g., Winters et al. 2021; Clark et al. 2022), halo stars (e.g., Hartman et al. 2022), and higher-order multiplicity in known binaries (e.g., Tokovinin 2023). Figure 4 shows the faint L-dwarf companion to an M star, as well as a newly discovered, planet-hosting triple star system. High-resolution imaging of triple star systems has also been proposed as a robust test of modified gravity (Manchanda et al. 2023).

The space missions Kepler/K2 and TESS were designed to detect transiting exoplanets, but have also catalyzed a wealth of astrophysical discoveries. These findings include the detection of very high multiplicity stellar systems whose orbital planes are all edge-on to our line-of-sight. The speckle instruments at Gemini Observatory identified component stars in some of these doubly eclipsing quadruple systems and triply eclipsing triple systems (Kostov et al. 2024).

4.1.3. Angular Diameters

Because speckle imaging allows the diffraction limits of the telescopes to be achieved, stars with large angular diameters are resolved. 'Alopeke on Gemini North was used to observe Betelgeuse during its "Great Dimming Event" in February 2020. At the time, Betelgeuse had a V magnitude of 1.4. Figure 5 shows a 562 nm speckle image of the star (Howell et al., 2024, in prep.). Its disk is resolved with an apparent angular diameter of 40 mas.

4.1.4. Stellar Eclipses

Figure 6 shows an 832 nm eclipse observation of ZFT J0220, which allowed the very short, 90-second duration eclipse to be examined in detail. A 562 nm simultaneous light curve was also obtained, providing robust information on the radii of the two stars.

4.1.5. Evolved Stars and Stellar Remnants

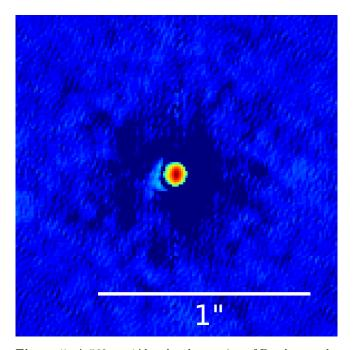


Figure 5. A 562 nm 'Alopeke observation of Betelgeuse obtained in February 2020, during the "Great Dimming Event." Betelgeuse, V = 1.4, is resolved with an angular diameter of 37 mas. This observation took a total of 12 minutes of Gemini time.

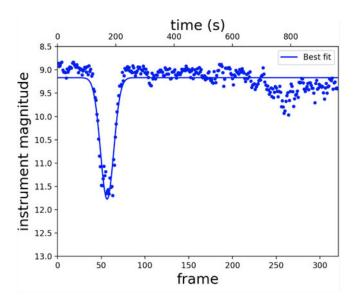


Figure 6. Photometric eclipse light curve of the white dwarf ZTFJ0220 + 2141. The time series consisted of 340×3 second exposures that were used to provide ingress and egress details for the short, 90 second eclipse. Adapted from Scott et al. (2021).

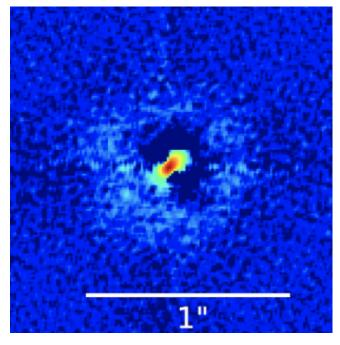


Figure 7. Speckle image of a hot accretion disk in a nearby interacting binary star. The disk was observed in H-alpha and required 45 minutes of Gemini time.

As stars end their lives, they often eject material into space either as soft puffs of atmospheric material or the rapid energetic explosion of a supernova. These sources often consist of a central point-source-like object surrounded by symmetric or very asymmetric material outflows (see e.g., Huang et al. 2023). Evolved stars – such as interacting binary systems, common envelope pairs, and symbiotic stars – can often show resolved features as well.

Speckle observations allow for the measurement of winds from Wolf-Rayet stars (Shara et al. 2023), accretion disks in interacting binaries (Figure 7), stellar mergers (Mobeen et al. 2024), nova shells (Figure 8), supernovae (Van Dyk et al. 2024) and well-known specific targets such as R Aqr (Liimets et al. 2025, in prep.) and Eta Carinae (Figure 9).

4.2. Solar System Bodies

Speckle imaging is also useful for objects in our own backyard. This section presents observations of Solar System objects.

4.2.1. Angular Diameters

Many objects in our Solar System are large enough to be resolved. Speckle images of Pluto and Charon provided measurements of their diameters, and were the highest resolution images of the (dwarf) planets until the New Horizons fly-by (Howell et al. 2012). Asteroids have also been targets of the Gemini speckle imagers. During

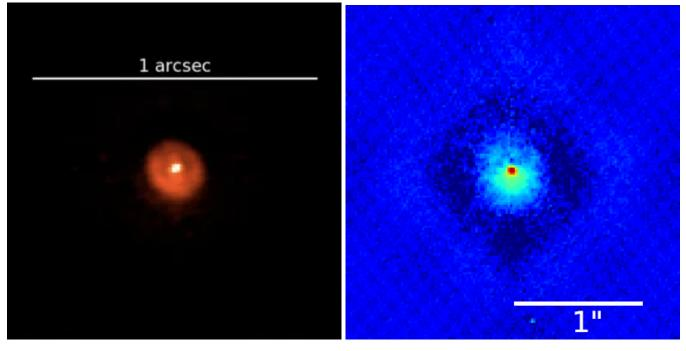


Figure 8. Speckle images of resolved nova shells. *Left:* Nova V906 Car observed in November 2020, 978 days after its explosion. The image was taken at 832 nm and shows a resolved nova shell with a radius of 90 mas. *Right:* The classical nova V603 Aql (Nova Aql 1918) shows an asymmetric shell at 832 nm. Each of these observations used 20 minutes of Gemini time.

its close approach, the asteroid Phaethon (1983TB) was found to be 59 mas in angular size, corresponding to a physical size of 4.1 km (Wooden et al. 2018). Pereira et al. (2023) observed a stellar occultation by the Trans-Neptunian object Quaoar with the aim of improving its shape model and physical parameters and searching for additional material around the body. Figure 10 shows five frames from a 5.3-hour speckle imaging observation sequence of the asteroid 433 Eros. Eros is the second largest near-Earth asteroid. It has an elongated shape and a volume equivalent diameter of ~17 km. This time series covered a single rotation period of the asteroid, and the apparent shape of the non-spherical body is seen changing with time.

4.2.2. Occultations

Pluto, asteroids, Kuiper Belt Objects, and other Solar System bodies have also had occultations observed by the Gemini speckle imagers, providing simultaneous high-speed two-color photometry (e.g., Sickafoose et al. 2023). Other studies have observed target stars in advance of an occultation to assess whether they are single or multiple (e.g., Schindler et al. 2019).

4.3. Extragalactic Sources and Eruptive Events

This last section presents several Gemini speckle imaging programs related to celestial objects that "go bang in the night" and require fast action to observe the start of their eruptions, and/or fast sampling to reveal rapidly evolving structures in their light curves.

4.3.1. Crowded Fields

The black hole binary V4641 Sgr is in an extremely crowded field (Figure 11). Speckle observations provided not only a precise location of the source, but unblended photometric measurements as well. Speckle imaging has also been used in crowded regions of the Magellanic Clouds to search for binaries and resolve the core of R136 (Kalari et al. 2022, 2024).

4.3.2. Dual Quasars

Observation of a 19th magnitude dual quasar candidate was resulted in the detection of both binary black hole nuclei, and required only 50 minutes of Gemini time (Howell et al. 2021e).

4.3.3. X-ray Binary Outbursts

Outbursts of X-ray binaries offer opportunities to measure quasi-periodic oscillations during the accretion process, yielding insights into the underlying disks. Tetarenko et al. (2022) used speckle imaging to perform an optical fast timing study of various X-ray binaries. The simultaneous two-color data collected enabled the examination of disk energetics and jet physics. Furthermore, Scott et al. (2018) showed that the ability to detect pulse shape and period in two optical colors at the

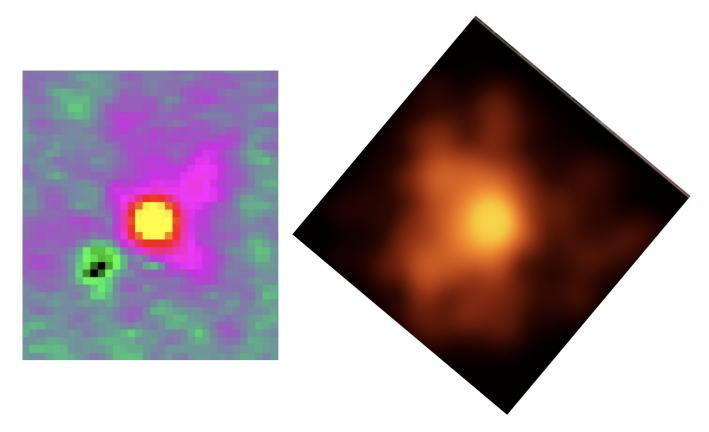


Figure 9. Two images of the famous star Eta Carina. Left: A false color composite composed of speckle images in the SDSS u, 562 nm, and 832 nm filters. These observations used 40 minutes of Gemini time. This image is 0.34 arcseconds on a side. Right: A similar view of the innermost part of the Eta Carinae system, but in the infrared. This Very Large Telescope Interferometer (Weigelt et al. 2016) image was rotated to the same orientation on the sky and zoomed to a similar angular size. The central star and nebular blobs are visible in both images.




Figure 10. Selected frames from a speckle imaging time series of the asteroid Eros that covered roughly one rotation period (5.3 hours). These 832 nm data were obtained in February 2020 at the Gemini South telescope using Zorro, and the time series data were reduced as 25 reconstructed images, each using five sets of 1000×60 millisecond exposures and requiring ~ 12 minutes of Gemini time. During the series, the apparent shape of the non-spherical body is seen changing with time.

same time allows precise identification of the pulsational modes involved in the pulsating white dwarf HL Tau.

4.3.4. Fast Radio Bursts

Fast radio bursts (FRB) are mysterious transient sources. FRB 20180916B repeats with a known period, making it a useful test case. Kilpatrick et al. (2024) used 'Alopeke to observe FRB 20180916B simultaneously in the SDSS r and SDSS i bands, requiring 20 minutes of Gemini time. No optical burst was detected at the time of the radio burst, allowing certain FRB models to be ruled out.

5. SUMMARY

The 'Alopeke and Zorro speckle cameras are permanent visitor instruments at the Gemini North and South telescopes in Hawai'i and Chile. One can request to use these instruments for general queue proposals, DDT and




Figure 11. V4641 Sgr, a $V \sim 14$, high-mass black hole binary, is easily isolated from its very crowded field in our speckle images. Left: A DSS image showing a 4×4 arcminute region around V4641 Sgr (from SIMBAD). Right: Simultaneous SDSS g and SDSS z speckle images for which photometry can be performed without issues of crowding. These images were obtained using 'Alopeke and 12 minutes of Gemini time.

FT proposals, Long and Large Proposals, and soon Target of Opportunity proposals as well. Note that the oversubscription rate of the Gemini telescopes hovers near 3, as compared to 6-7 for HST, Chandra, and JWST.

Optical speckle imaging has the advantage of darker skies (than the IR), no need for AO natural or laser guide stars, inexpensive and simple instrumentation, and easy setup and use. Speckle observations can be made from 400 nm to 1000 nm using, yielding a spectral energy distribution across the optical bandpass for any detected companion. Additionally, speckle imaging is indifferent to whether the target star is single or multiple; the observations and data reduction processes are uniformly applied regardless of the target's multiplicity. This is not an ability shared by coronagraphic instruments.

The applications of speckle imaging have broadened greatly since 'Alopeke and Zorro were first installed at Gemini Observatory. While first used to observe stars at high angular resolution to search for stellar companions, speckle imaging is now employed to decipher the shape of Solar System bodies, study the outflows and ejected material of supernova, observe extragalactic eruptive events, and investigate other exciting astrophysical phenomena.

As the world of ground-based observational astronomy moves into the era of 30-meter-class telescopes, speckle imagers should be one of the first facility instruments available. Speckle imagers are inexpensive, simple to construct, small in format, and easy to operate, and they obtain fast time series observations and use straightforward software for data reduction. They can also serve as guiders or wavefront sensors. Reaching the optical diffraction limit on a 30-meter-class telescope would provide, at 400 nm, an spectacular angular resolution of 4 mas. This would be an unprecedented, allowing a multitude of new astrophysical science to be performed.

ACKNOWLEDGEMENTS

We would like to acknowledge the staff at the international Gemini Observatory for their many hours of support, help, and friendship that allowed this highresolution imaging to be possible. Science Operation Specialists, contact scientists, and queue coordinators have been particularly supportive and patient with us during our programs. We also appreciate the allocations of engineering time that allowed us to test various observational modes and increase community service. An especially big thanks to Mark Everett, Dave Mills, Rebecca Gore, Sergio Fajardo-Acosta, Andy Adamson, Jeong-Eun Heo, Atsuko Nitta, Fredrik Rantakyro, Joanna Thomas-Osip, Venu Kalari, Ricardo Salinas, Andrew Stephens, and John White.

The authors also thank the American Astronomical Society for organizing meetings with poster and freetime community gatherings that promote friendly and productive conversations that can turn into interesting research and publications such as this paper.

The observations in this paper made use of the High-Resolution Imaging instruments 'Alopeke and Zorro. 'Alopeke and Zorro were funded by the NASA Exoplanet Exploration Program and built at the NASA Ames Research Center by Steve B. Howell, Nic Scott, Elliott P. Horch, and Emmett Quigley. 'Alopeke and Zorro are mounted on both 8.1-m telescopes of the international Gemini Observatory, a program of NSF NOIR-Lab, which is managed by the Association of Universities for Research in Astronomy (AURA) under a cooperative agreement with the U.S. National Science Foundation, on behalf of the Gemini partnership: the National Science Foundation (United States), National Research Council (Canada), Agencia Nacional de Investigación y Desarrollo (Chile), Ministerio de Ciencia, Tecnología e Innovación (Argentina), Ministério da Ciência, Tecnologia, Inovações e Comunicações (Brazil), and Korea Astronomy and Space Science Institute (Republic of Korea). This research has made use of the NASA Exoplanet Archive and ExoFOP, which are operated by the California Institute of Technology, under contract with the National Aeronautics and Space Administration under the Exoplanet Exploration Program. Additional information was obtained from the SIMBAD database, operated at CDS, Strasbourg, France. We acknowledge support from AFOSR awards FA9550-14-1-0178 (DAH and SMJ) and FA9550-21-1-0384 (SMJ).

Facilities: Gemini - 'Alopeke, Zorro

REFERENCES

- Balega, I. I., Balega, Y. Y., Belkin, I. N., Vasyuk, V. A., & Maksimov, A. F. 1993, Bulletin of the Special Astrophysics Observatory, 35, 9
- Bonneau, D., & Foy, R. 1980, A&A, 86, 295
- Ciardi, D. R., Beichman, C. A., Horch, E. P., & Howell, S. B. 2015, ApJ, 805, 16,
 - doi: 10.1088/0004-637X/805/1/16
- Clark, C. A., van Belle, G. T., Ciardi, D. R., et al. 2022, AJ, 163, 232, doi: 10.3847/1538-3881/ac6101
- Clark, C. A., van Belle, G. T., Horch, E. P., et al. 2020, in Society of Photo-Optical Instrumentation Engineers (SPIE) Conference Series, Vol. 11446, Society of Photo-Optical Instrumentation Engineers (SPIE) Conference Series, 114462A, doi: 10.1117/12.2563055
- Fried, D. L. 1966, Journal of the Optical Society of America (1917-1983), 56, 1372
- Furlan, E., & Howell, S. B. 2017, AJ, 154, 66, doi: 10.3847/1538-3881/aa7b70
- Hartkopf, W. I., Mason, B. D., McAlister, H. A., et al. 2000, AJ, 119, 3084, doi: 10.1086/301402
- Hartman, Z. D., Lépine, S., & Medan, I. 2022, ApJ, 934, 72, doi: 10.3847/1538-4357/ac72a0
- Hirst, P., & Cardenes, R. 2017, in Astronomical Society of the Pacific Conference Series, Vol. 512, Astronomical Data Analysis Software and Systems XXV, ed. N. P. F. Lorente, K. Shortridge, & R. Wayth, 53

Hope, D., Jefferies, S., Li Causi, G., et al. 2019, in Advanced Maui Optical and Space Surveillance Technologies Conference, ed. S. Ryan, 3

- Hope, D. A., Jefferies, S. M., Li Causi, G., et al. 2022, ApJ, 926, 88, doi: 10.3847/1538-4357/ac2df3
- Horch, E., Franz, O. G., & Ninkov, Z. 2000, AJ, 120, 2638, doi: 10.1086/316826
- Horch, E., Morgan, J. S., Giaretta, G., & Kasle, D. B. 1992, PASP, 104, 939, doi: 10.1086/133078
- Horch, E., Ninkov, Z., & Franz, O. G. 2001, AJ, 121, 1583, doi: 10.1086/319423

- Horch, E. P., Howell, S. B., Everett, M. E., & Ciardi, D. R. 2012, AJ, 144, 165, doi: 10.1088/0004-6256/144/6/165
- Horch, E. P., van Altena, W. F., Howell, S. B., Sherry,
 W. H., & Ciardi, D. R. 2011, AJ, 141, 180,
 doi: 10.1088/0004-6256/141/6/180
- Horch, E. P., van Altena, W. F., Demarque, P., et al. 2015, AJ, 149, 151, doi: 10.1088/0004-6256/149/5/151
- Howell, S. B., Everett, M. E., Horch, E. P., et al. 2016, ApJL, 829, L2, doi: 10.3847/2041-8205/829/1/L2
- Howell, S. B., Everett, M. E., Sherry, W., Horch, E., & Ciardi, D. R. 2011, AJ, 142, 19, doi: 10.1088/0004-6256/142/1/19
- Howell, S. B., & Furlan, E. 2022a, Frontiers in Astronomy and Space Sciences, 9, 871163, doi: 10.3389/fspas.2022.871163
- —. 2022b, Frontiers in Astronomy and Space Sciences, 9, 871163, doi: 10.3389/fspas.2022.871163
- Howell, S. B., Horch, E. P., Everett, M. E., & Ciardi, D. R. 2012, PASP, 124, 1124, doi: 10.1086/668405
- Howell, S. B., Martinez, A. O., Hope, D. A., et al. 2024, AJ, 167, 258, doi: 10.3847/1538-3881/ad3df2
- Howell, S. B., Matson, R. A., Ciardi, D. R., et al. 2021a, AJ, 161, 164, doi: 10.3847/1538-3881/abdec6
- Howell, S. B., Scott, N. J., Matson, R. A., et al. 2021b, Frontiers in Astronomy and Space Sciences, 8, 10, doi: 10.3389/fspas.2021.635864
- —. 2021c, Frontiers in Astronomy and Space Sciences, 8, 10, doi: 10.3389/fspas.2021.635864
- Howell, S. B., Shen, Y., Furlan, E., Gnilka, C. L., & Stephens, A. W. 2021d, Research Notes of the American Astronomical Society, 5, 210, doi: 10.3847/2515-5172/ac26c8
- —. 2021e, Research Notes of the American Astronomical Society, 5, 210, doi: 10.3847/2515-5172/ac26c8
- Huang, C. D., Karovska, M., Hack, W., et al. 2023, ApJ, 947, 11, doi: 10.3847/1538-4357/acc068

- Kalari, V. M., Horch, E. P., Salinas, R., et al. 2022, ApJ, 935, 162, doi: 10.3847/1538-4357/ac8424
- Kalari, V. M., Salinas, R., Zinnecker, H., et al. 2024, ApJ, 972, 3, doi: 10.3847/1538-4357/ad5bd9
- Kilpatrick, C. D., Tejos, N., Andersen, B. C., et al. 2024, ApJ, 964, 121, doi: 10.3847/1538-4357/ad2687
- Kostov, V. B., Rappaport, S. A., Borkovits, T., et al. 2024, ApJ, 974, 25, doi: 10.3847/1538-4357/ad7368
- Labeyrie, A. 1970, A&A, 6, 85
- Lester, K. V., Matson, R. A., Howell, S. B., et al. 2021, AJ, 162, 75, doi: 10.3847/1538-3881/ac0d06
- Lohmann, A. W., Weigelt, G., & Wirnitzer, B. 1983, ApOpt, 22, 4028, doi: 10.1364/AO.22.004028
- Maksimov, A. F., Balega, Y. Y., Dyachenko, V. V., et al. 2009, Astrophysical Bulletin, 64, 296, doi: 10.1134/S1990341309030092
- Manchanda, D., Sutherland, W., & Pittordis, C. 2023, The Open Journal of Astrophysics, 6, E2, doi: 10.21105/astro.2210.07781
- Mason, B. D., ten Brummelaar, T., Gies, D. R., Hartkopf,
 W. I., & Thaller, M. L. 1997, AJ, 114, 2112,
 doi: 10.1086/118630
- Matson, R. A., Gore, R., Howell, S. B., et al. 2025, AJ, 169, 76, doi: 10.3847/1538-3881/ad9923
- McAlister, H. A., Hartkopf, W. I., Hutter, D. J., Shara, M. M., & Franz, O. G. 1987, AJ, 93, 183, doi: 10.1086/114297
- McAlister, H. A., Hartkopf, W. I., Sowell, J. R., Dombrowski, E. G., & Franz, O. G. 1989, AJ, 97, 510, doi: 10.1086/115001
- Mobeen, M. Z., Kamiński, T., Matter, A., et al. 2024, A&A, 686, A260, doi: 10.1051/0004-6361/202347322
- Pedichini, F., Ambrosino, F., Centrone, M., et al. 2016, in Society of Photo-Optical Instrumentation Engineers (SPIE) Conference Series, Vol. 9908, Ground-based and Airborne Instrumentation for Astronomy VI, ed. C. J. Evans, L. Simard, & H. Takami, 990832, doi: 10.1117/12.2232375

- Pereira, C. L., Sicardy, B., Morgado, B. E., et al. 2023, A&A, 673, L4, doi: 10.1051/0004-6361/202346365
- Salinas, R., Hajdu, G., Prudil, Z., Howell, S., & Catelan, M. 2020, Research Notes of the American Astronomical Society, 4, 143, doi: 10.3847/2515-5172/abb022
- Schindler, K., Bosh, A. S., Levine, S. E., et al. 2019, in AGU Fall Meeting Abstracts, Vol. 2019, P42C–08
- Scott, N. J., Howell, S. B., Horch, E. P., & Everett, M. E. 2018, PASP, 130, 054502, doi: 10.1088/1538-3873/aab484
- Scott, N. J., Howell, S. B., Gnilka, C. L., et al. 2021, Frontiers in Astronomy and Space Sciences, 8, 138, doi: 10.3389/fspas.2021.716560
- Shara, M. M., Howell, S. B., Furlan, E., et al. 2023, MNRAS, 525, 3195, doi: 10.1093/mnras/stad2482
- —. 2022, MNRAS, 509, 2897, doi: 10.1093/mnras/stab2666
- Sickafoose, A., Person, M., Zuluaga, C., et al. 2023, in AAS/Division for Planetary Sciences Meeting Abstracts, Vol. 55, AAS/Division for Planetary Sciences Meeting Abstracts #55, 308.02
- Tetarenko, A., Maccarone, T., Vincentelli, F., et al. 2022, in 44th COSPAR Scientific Assembly. Held 16-24 July, Vol. 44, 1750
- Tokovinin, A. 2023, AJ, 165, 180, doi: 10.3847/1538-3881/acc464
- Tokovinin, A., & Cantarutti, R. 2008, PASP, 120, 170, doi: 10.1086/528809
- Tokovinin, A., Cantarutti, R., Tighe, R., et al. 2010, PASP, 122, 1483, doi: 10.1086/657903
- Van Dyk, S. D., Srinivasan, S., Andrews, J. E., et al. 2024, ApJ, 968, 27, doi: 10.3847/1538-4357/ad414b
- Weigelt, G., & Baier, G. 1985, A&A, 150, L18
- Weigelt, G., Hofmann, K. H., Schertl, D., et al. 2016, A&A, 594, A106, doi: 10.1051/0004-6361/201628832
- Weigelt, G. P. 1977, Optics Communications, 21, 55, doi: 10.1016/0030-4018(77)90077-3
- Winters, J. G., Charbonneau, D., Henry, T. J., et al. 2021, AJ, 161, 63, doi: 10.3847/1538-3881/abcc74
- Wooden, D. H., Dotson, J. L., Howell, S. B., & Horch, E. P. 2018, in 49th Annual Lunar and Planetary Science Conference, Lunar and Planetary Science Conference, 1919