ON TURBULENT RECONNECTION

EUN-JIN KIM and P. H. DIAMOND

Department of Physics, University of

California at San Diego, La Jolla, CA 92093,

USA

Received _____;

accepted _____

ABSTRACT

as the explanation of large scale magnetic energy release in space, astrophysical, and

We examine the dynamics of turbulent reconnection in 2D and 3D reduced MHD by calculating the effective dissipation due reconnection is thought to play an integral tions and large-scale magnetic fields. Sweet-Parker type balance relations are then used to calculate the global reconnection rate. Two approaches are employed quasi-linear closure and an eddy-damped fluid model. Results indicate that despite the presence of turbulence, the reconnection rate remains inversely proportional to $\sqrt{R_m}$, as in the Sweet-Parker result by a factor of magnetic Mach number. These results are the consequences of the consection rate is shown to be enhanced over the Sweet-Parker result by a factor of magnetic Mach number. These results are the consequences of the constraint imposed on the global reconconsection rate by the requirement of mean square magnetic potential balance. The incompatibility of turbulent fluid-magnetic en**Gray basic period** is the Sweet-Parker (called

Subject headings: MHD — magnetic fistersheretafters)epaceblem (Parker 1957; Sweet

1. INTRODUCTION

Magnetic reconnection is the process whereby large scale magnetic field energy is dissipated and magnetic topology is altered in MHD fluids and plasmas (for instance, see, Vasyliunas 1975; Parker 1979; Forbes & Priest 1984; Biskamp 1993; Wang, Ma, & Bhattacharjee 1996 and references therein). Reconnection is often invoked 1958), in which a steady inflow velocity advects oppositely directed magnetic field lines ($\pm \mathbf{B}$) together, resulting in current sheet formation and, thus, reconnection (see Fig. 1). The current sheet has thickness Δ and length L, so that imposition of continuity $(v_r L = v_0 \Delta)$, momentum balance $(v_0 = v_A)$ and magnetic energy balance $(v_r B = \eta B/\Delta)$ constrains the inflow, or "reconnection", velocity to be $v_r = v_A/\sqrt{S} \propto v_A/\sqrt{R_m}$. Here v_0 is the outflow velocity; v_A is the Alfvén speed associated with **B**; $S \equiv v_A L/\eta$ is the Lundquist number; $R_m = ul/\eta$ is the magnetic Reynolds number, with uand l being the characteristic amplitude and length scale of the velocity — S is called the magnetic Reynolds number R_m in some literatures. Note that the SP process forms strangely anisotropic current sheets since $\Delta/L = \sqrt{S}$ and $S \gg 1$. Note also the link between sheet anisotropy and the reconnection speed v_r , i.e., $v_r/v_A = \Delta/L = 1/\sqrt{S}$. Finally, it should be noted that v_r is a measure of the global reconnection rate, in that it parameterizes the mean inflow velocity to the layer.

The SP Picture is intrinsically appealing, on account of its simplicity and dependence only upon conservation laws. Moreover, the SP prediction has been verified by laboratory experiments (Ji, Yamada, & Kulsrud 1998). However, since R_m is extremely large in most astrophysical applications of interest (i.e. $R_m \sim 10^{13}$ in the solar corona), the SP reconnection speed is pathetically slow. Hence, there have been many attempts to develop models of *fast* reconnection.

For example, in 1964 Petschek proposed a fast reconnection model involving shock formation near the reconnection layer, which predicted $v_r = v_A / \ln S$. Unfortunately, subsequent numerical (Biskamp 1986) and theoretical (Kulsrud 2000) study has indicated that Petschek's model is internally inconsistent. While research on fast, laminar reconnection continues today (i.e., Kleva, Drake, & Waelbroeck 1995) in the context of two-fluid models, the failure of the Petschek scenario has sparked increased interest in turbulent reconnection (Matthaeus & Lamkin 1986) in which turbulent transport coefficients (which can be large for large Reynolds number) act as effective dissipation coefficients, and so are thought to facilitate fast reconnection (i.e., Diamond et al. 1984; Strauss 1988). Interest in turbulent reconnection has also been stimulated by the fact that many instances of reconnection occur in systems where turbulence is ubiquitous, i.e., coronal heating of turbulent accretion disks, the dynamo in the sun's convection zone, and turbulent tokamak plasmas during disruptions.

Recently, Lazarian and Vishniac (1999) (referred to hereafter as LV) presented a detailed discussion of turbulent reconnection. LV took a rather novel approach to the problem by considering the interaction of two slabs of oppositely directed, chaotic magnetic fields when advected together. LV modeled the effects of turbulence by treating the slabs' surfaces as rough, where the roughness was symptomatic of a chaotic turbulent magnetic field structure. This 'rough surface' model naturally led LV to decompose the reconnection process into an ensemble of local, 'micro'-reconnection events, which interact to form a net 'global' reconnection process. LV argue that microreconnection events occur in small scale 'layers', with dimensions set by the structure of the underlying Alfvénic MHD turbulence (i.e., the k_{\perp}^{-1} and k_{\parallel}^{-1} , as set by the Goldreich–Sridhar model). The upper bound for the micro-reconnection rate obtained by LV is $v_r = v_A (u/v_A)^2 = v_A (b/B_H)^2$, where B_H is the mean, reconnection field, and u and b are small-scale velocity and magnetic field. While the LV arguments

concerning micro-reconnection are at least plausible, their assertion that the global reconnection rate can be obtained by effectively superposing micro-reconnection events is unsubstantiated and rather dubious, in that it neglects dynamical interactions between micro-layers. Such interactions are particularly important for enforcing topological conservation laws. Since the process of turbulent reconnection is intimately related to the rate of flux dissipation, and the latter is severely constrained by mean square magnetic potential conservation, it stands to reason that such a topological conservation law will also constrain the rate of *global* magnetic reconnection. In particular, for a mean *B*-field with strength in excess of $B_{\rm crit} \sim \sqrt{\langle u^2 \rangle / R_m}$, the flux 2D was shown to be suppressed by a factor

$$\frac{1}{1 + R_m \langle B \rangle^2 / \langle u^2 \rangle},\tag{1}$$

where $\langle B \rangle$ is the large-scale magnetic field and $\langle u^2 \rangle$ the turbulent kinetic energy (Cattaneo & Vainshtein 1991; Gruzinov & Diamond 1994); The above expression implies that even a weak magnetic field (i.e, one far below the equipartition value $\langle b^2 \rangle \sim \langle u^2 \rangle$) is potentially important. The origin of this suppression is ultimately linked to the conservation of mean square potential (see Das & Diamond 2000 for flux diffusion in EMHD). Hence, it is natural to investigate the effect of such constraints on reconnection, as well.

In turbulent reconnection, fluctuating magnetic fields are dynamically coupled to a large–scale magnetic field so that a similar suppression of energy transfer is expected to occur. In other words, fluctuating magnetic fields will inhibit the energy transfer from large-scale to small-scale magnetic fields (responsible for turbulent diffusion), even when the latter is far below equipartition value. This link between small and large scale magnetic field dynamics is indeed the very feature that is missing in LV, where a global reconnection rate is considered to be a simple sum of local reconnection events, without depending on either $\langle B \rangle$ or R_m . That is, even if one local reconnection event may proceeds fast, the energy transfer

from large–scale to small–scale is suppressed inversely with R_m , preventing many local reconnection events for a large R_m and fixed large–scale field strength. Thus, the global reconnection rate is very likely to be reduced for large R_m .

The purpose of this paper is to determine the global reconnection rate by treating the dynamics of large and small-scale magnetic fields in a consistent way. The key idea is to compute the effective dissipation rate of a large-scale magnetic field (turbulent diffusivity) by taking into account small-scale field backreaction and then to use Sweek-Parker type balance relations to obtain the global reconnection rate. Since magnetic fields across current sheets are not always strictly antiparallel in real systems, we assume that only one component of the magnetic field (e.g., poloidal or horizontal field) changes its sign across the current sheet (see Fig. 2). The other component (e.g., axial field) is assumed to be very strong compared to the poloidal component. A strong axial magnetic field avoids the null point problem

inherent in SP slab model, justifying the assumption of incompressibility of the flow in the poloidal (horizontal) plane. Such a magnetic configuration is ideal for the application of so-called 3D reduced MHD (3D RMHD) (Strauss 1976). In 3D RMHD, the conservation of the mean square potential is linearly broken due to the propagation of Alfvén waves along an axial field, but preserved by the nonlinearity. As we shall show later, the latter effect introduces additional suppression in the effective dissipation of a large–scale magnetic field compared to 2D MHD. We also discuss the 2D MHD case which can be recovered from our results simply by taking the limit $B_0 \to 0$, where B_0 is a axial magnetic field.

To be able to obtain analytic results, we adopt the following two methods. The first is a quasi-linear closure together using τ approximation by assuming the same correlation time for fluctuating velocity and magnetic fields employing unity magnetic Prandtl number. The second is an eddydamped fluid model, based on large viscosity (Kim 1999), which may have relevance in

Galaxy where $\nu \gg \eta$. In this model, the nonlinear backreaction can be incorporated consistently, without having to invoking the presence of fully developed MHD turbulence, or assumptions such as a quasi-linear closure or τ approximation. In both models, the isotropy and homogeneity of turbulence is assumed in the horizontal (poloidal) plane since the reduction in effective dissipation of a large-scale poloidal magnetic field is likely to occur when its strength is far below the equipartition value. The effect of hyper-resistivity is incorporated in our analysis. This can potentially accelerate the dissipation of a large-scale poloidal magnetic field.

The paper is organized in the following way. In §2, we set up our problem in 3D RMHD and provide the quasi-linear closure using τ approximation where the flux is estimated in a stationary case. Section 3 contains a similar analysis for an eddy-damped fluid model. The global reconnection rate for both models is presented in §4. Our main conclusion and discussion is found in §5.

2. QUASI-LINEAR MEAN FIELD EQUATIONS

We assume that a strong constant axial magnetic field B_0 is aligned in the z direction and that a poloidal (horizontal) magnetic field \mathbf{B}_H lies in the horizontal x-yplane, as shown in Fig. 2. The subscript H denotes horizontal direction. The total magnetic field is then expressed as $\mathbf{B} = B_0 \hat{z} + \mathbf{B}_H = B_0 \hat{z} + \nabla \times \psi \hat{z}, \text{ in terms of}$ a parallel component of the vector potential ψ (i.e., $\mathbf{B}_H = \nabla \times \psi \hat{z}$). According to the RMHD ordering, the flow in the horizontal plane \mathbf{u} is incompressible and therefore can be written using a scalar potential ϕ as $\mathbf{u} = \nabla \times \phi \hat{z}$. Then, the equations governing 3D RMHD are (see Strauss 1976):

term $B_0 \partial_z \phi$, which reflects the propagation of Alfvén wave along the axial magnetic field $B_0 \hat{z}$. Due to this additional term, the conservation of the mean square potential is broken in 3D RMHD, albeit only linearly. In other words, the nonlinear term in equation (2) conserves $\langle \psi^2 \rangle$ since $\langle \mathbf{u} \cdot \nabla \psi^2 \rangle = \nabla \cdot \langle \mathbf{u} \psi^2 \rangle = 0$, assuming that boundary terms vanish (cf. Blackman & Field 2000). Similarly, the momentum equation contains an additional term $B_0 \partial_z \nabla^2 \psi$. These additional terms are proportional to the wavenumber k_z along $B_0\hat{z}$. Thus, the 2D case can be recovered by taking $k_z \to 0$ or $B_0 \to 0$. Note that due to a strong axial field $B_0 \hat{z}$, the vertical wavenumber k_z is much smaller than horizontal wavenumber $\mathbf{k}_H = k_x \hat{x} + k_y \hat{z};$ (2) specifically, the 3D RMHD ordering implies $\partial_t \nabla^2 \phi + \mathbf{u} \cdot \nabla \nabla^2 \phi = \nu \nabla^2 \nabla^2 \phi + \mathbf{B} \cdot \nabla \nabla^2 \phi$, that $k_z / k_H \sim B_H / B_0 \sim \epsilon \ll 1$.

where η and ν are Ohmic diffusivity and viscosity, respectively. For the quasi-linear closure, unity magnetic Prandtl number $(\eta = \nu)$ will implicitly be assumed. In comparison with 2D MHD, the equation for the vector potential contains an additional

 $\partial_t \psi + \mathbf{u} \cdot \nabla \psi = \eta \nabla^2 \psi + B_0 \partial_z \psi$

We envisage a situation where largescale magnetic fields with a horizontal component $\mathbf{B}_H = \langle \mathbf{B}_H \rangle = \nabla \times \langle \psi \rangle \hat{z}$ are embedded in a turbulent background. The turbulence can be generated by an external forcing, for instance. The horizontal component of a large-scale magnetic field $\langle \mathbf{B}_H \rangle$ flows to form a current sheet of thickness Δ in the horizontal plane, so $\langle \mathbf{B}_H \rangle$ changes sign across the current sheet. As reconnection proceeds, small-scale flows as well as magnetic fields are generated within the current sheet. It is reasonable to model the physical processes within a current sheet as well as the background turbulence by an (approximately) isotropic and homogeneous turbulence with fluctuating velocity \mathbf{u} and magnetic field $\mathbf{b} = \nabla \times \psi' \hat{z}$. Here the assumption of isotropy is justified since $\langle B_H \rangle^2 \ll \langle u^2 \rangle$, i.e. the reconnecting field is taken to be weak.

Outside the reconnection region, there are large–scale inflow and outflow in addition to the background turbulence. Thus, to obtain SP-like balance relations, small–scale flow as well as large–scale flow should be incorporated. However, since small–scale velocity is assumed to be homogeneous and isotropic, there is no net contribution from the fluctuating velocity to mass continuity. Effectively, the small–scale velocity does not appear in the momentum balance either. However, Ohm's law (magnetic energy balance) now contains an additional term due to the correlation between fluctuating fields $\langle \mathbf{u} \times \mathbf{b} \rangle$, leading to turbulent diffusitivy (effective dissipation rate), which then effectively changes the Ohmic diffusivity to the sum of Ohmic diffusivity and turbulent diffusivity inside current sheet. Therefore, similar balance relations to the original SP hold in our case as long as the Ohmic diffusivity is replaced by the total diffusivity.

To recapitulate, homogeneous and isotropic turbulence is assumed to be present with magnetic fields $\mathbf{B}_H = \langle \mathbf{B}_H \rangle + \mathbf{b}$ $(\langle \mathbf{b} \rangle = 0)$ and small-scale velocity \mathbf{u} $(\langle \mathbf{u} \rangle = \langle \phi \rangle = 0)$. Once the effective dissipation rate of $\langle \mathbf{B}_H \rangle$ within the reconnection zone is computed, it will be used to determine the reconnection velocity v_r through SP balance relations by using the total diffusivity in place of Ohmic diffusivity.

2.1. Mean Field Equation

The evolution equation for ψ is obtained by taking the average of the above equation as:

$$\partial_t \langle \psi \rangle + \langle \mathbf{u} \cdot \nabla \psi' \rangle = \eta \nabla^2 \langle \psi \rangle.$$
 (4)

Note that although equation (4) does not exhibit an explicit dependence on B_0 , it does depend on B_0 through the flux $\Gamma_i \equiv \langle u_i \psi' \rangle$. To compute the flux Γ_i , we first do a quasi-linear closure of $\langle \mathbf{u} \cdot \nabla \psi' \rangle$.

The effect of the backreaction can be incorporated in the flux Γ_i by considering the change in flux Γ_i to be due to the change in the velocity as well as the fluctuating magnetic field. That is, we can rewrite the flux as

$$\Gamma_i = \epsilon_{ij3} \langle \partial_j \phi \psi' \rangle = \epsilon_{ij3} \langle \partial_j \phi \delta \psi' - \delta \phi \partial_j \psi' \rangle$$

where unity magnetic Prandtl number is assumed for the equal splitting between $\langle \partial_j \phi \delta \psi' \rangle$ and $\langle \delta \phi \partial_j \psi' \rangle$; the latter essentially takes the backreaction to be as important as the kinematic contribution.

2.2. Fluctuations

¿From equations (2) and (3), we can write the equation for the fluctuations in the following form.

$$\begin{aligned} (\partial_t + \mathbf{u} \cdot \nabla)\psi' - \langle \mathbf{u} \cdot \nabla\psi' \rangle &= -\mathbf{u} \cdot \nabla\langle\psi\rangle + \eta\nabla^2\psi' + B \\ (\partial_t + \mathbf{u} \cdot \nabla)\nabla^2\phi - \langle \mathbf{u} \cdot \nabla\nabla^2\phi \rangle &= \nu\nabla^2\nabla^2\phi + B_0\partial_z\nabla^2\psi' + B \end{aligned}$$

Here we have assumed that there is no large-scale flow in the current sheet. To estimate $\delta\phi$ and $\delta\psi'$ in equation (5), we introduce a correlation time τ that represents the overall effect of inertial and advection terms on the left hand side of the above equations. That is, we approximate $(\partial_t + \mathbf{u} \cdot \nabla)\psi' - \langle \mathbf{u} \cdot \nabla\psi' \rangle \equiv \tau^{-1}\psi'$, and $(\partial_t + \mathbf{u} \cdot \nabla)\nabla^2\phi - \langle \mathbf{u} \cdot \nabla\nabla^2\phi \rangle \equiv \tau^{-1}\nabla^2\phi$, where the same correlation time τ is assumed for both the fluctuating flow and magnetic field due to unity magnetic Prandtl number. Then, $\delta\phi$ and $\delta\psi'$ in equation (5) can be estimated from the above equations as follows:

$$\delta \psi' = \tau \left[B_0 \partial_z \phi' - \epsilon_{ij3} \partial_j \phi' \partial_i \langle \psi \rangle \right],$$

$$\delta \nabla^2 \phi = \tau \left[B_0 \partial_z \nabla^2 \psi' + \epsilon_{ij3} \partial_j \langle \psi \rangle \partial_i \nabla^2 \psi' + \epsilon_{ij3} \partial_j \psi' \partial_i \nabla^2 \langle \psi \rangle \right],$$

In Fourier space, the above equations take the following form:

$$\delta \psi'(\mathbf{k}) = \tau [B_0 i k_z \phi(\mathbf{k}) + \epsilon_{ij3} \int d^3 k' k'_j \phi(\mathbf{k}') (k - k')_i \langle \psi(\mathbf{k} - \delta \phi(\mathbf{k})) = i \tau \Big[B_0 k_z \psi'(\mathbf{k}) + i \epsilon_{ij3} \frac{1}{k^2} \int d^3 k' \Big[(k - k')_j k'_i k'^2 + k' \Big] \Big]$$

Note that in principle, the correlation time can be a function of the spatial scale, or the wavenumber, i.e., $\tau = \tau_{\mathbf{k}}$. Nevertheless, for the notational simplicity, we have taken τ to be a constant by assuming that the variation of $\tau_{\mathbf{k}}$ in \mathbf{k} is small or that the small–scale fields possess a characteristic scale with a small spread in \mathbf{k} . Our final result will not fundamentally change when the scale dependence of τ is incorporated.

The flux Γ_i can readily be computed once the statistics of small-scale magnetic field and the velocity are specified. As mentioned earlier, the statistics of both fluctuations are assumed to be homogeneous and isotropic in the *x-y* plane. We further assume that the former is homogeneous and reflectionally symmetric in the *z* direction with no cross correlation between horizontal and vertical components, thereby eliminating a helicity term. The absence of helicity terms rules out a possibility of a mean field dynamo in our model. Note that due to the presence of a strong axial field $B_0\hat{z}$, the correlation

 \times fup(fkionk') into be everywhere isotroppic. Specifically, the correlation functions at equal time t are taken to have the form:

$$\langle \psi'(\mathbf{k}_1, t)\psi'(\mathbf{k}_2, t)\rangle = \delta(\mathbf{k}_1 - \mathbf{k}_2)\overline{\psi}(k_{1H}, k_{1D})$$

$$\langle \phi(\mathbf{k}_1, t)\phi(\mathbf{k}_2, t)\rangle = \delta(\mathbf{k}_1 - \mathbf{k}_2)\overline{\phi}(k_{1H}, k_{1D}),$$

where $\overline{\psi}(k_{1H}, k_{1z})$ and $\overline{\phi}(k_{1H}, k_{1z})$ are the power spectra of ψ' and ϕ , respectively. These depend on only the magnitude of horizontal wavenumber $k_{1H} = \sqrt{k_{1x}^2 + k_{1y}^2}$ and vertical wavenumber k_{1z} . Finally, we assume that $\langle \phi \psi' \rangle = 0$, which can be shown to be equivalent to excluding the generation of a large–scale flow by the Lorentz force.

Straightforward but tedious algebra using equations (8)–(11) in equation (5) leads to the following expression for the flux (the details are given in Appendix A):

$$\Gamma_{i} = -\frac{\tau}{2} \left[(\langle u^{2} \rangle - \langle b^{2} \rangle) \partial_{i} \langle \psi \rangle - \langle \psi'^{2} \rangle \partial_{i} \nabla^{2} \langle \psi \rangle \right] 2 \rangle$$
where $\langle u^{2} \rangle = \int d^{3}k k^{2} \overline{\phi}(\mathbf{k}), \ \langle \psi'^{2} \rangle =$
 $\int d^{3}k \overline{\psi}(\mathbf{k}), \ \text{and} \ \langle b^{2} \rangle = \int d^{3}k k^{2} \overline{\psi}(\mathbf{k}).$ The first term on the right hand side of equation (12) represents the kinematic turbulent diffusion by fluid advection of the flux; the second represents the flux coalescence

due to the backreaction of small-scale magnetic fields with the (negative) diffusion coefficient proportional to the small-scale magnetic energy $\langle b^2 \rangle$. The third term is the hyper-resistivity, reflecting the contribution to Γ_i due to the gradient of a large-scale current $\langle J \rangle = -\nabla^2 \langle \psi \rangle$. $(J\hat{z} = \nabla \times \mathbf{B}_H)$. Note that the value of hyper-resistivity, being proportional to mean square potential, is related to the small–scale magnetic energy as $\langle \psi'^2 \rangle = L_{bH}^2 \langle b^2 \rangle$, where L_{bH} is the typical horizontal scale of **b**. Thus, the negative magnetic diffusion (second) term and hyper-resistivity (third) term are closely linked through the small–scale magnetic energy $\langle b^2 \rangle$. Indeed, the negative diffusivity and hyper-resistivity together conserve total $\langle \psi'^2 \rangle$, while shuffling the $\langle \psi'^2 \rangle$ spectrum toward large scales. We now put equation (12) in the following form:

$$\langle b^2 \rangle = \frac{2\Gamma_i/\tau + \langle u^2 \rangle \partial_i \langle \psi \rangle}{\partial_i \langle \psi \rangle + L_{bH}^2 \partial_i \nabla^2 \langle \psi \rangle}, \quad (13)$$

2.3. Stationary Case:
$$\partial_t \langle \psi'^2 \rangle = 0$$

To compute the flux Γ_i , we need an additional relation between $\langle b^2 \rangle$ and Γ_i besides equation (13). This can be attained by imposing a stationarity condition on $\langle \psi'^2 \rangle$. The stationarity of fluctuations is achieved in a situation where the energy transfer from large–scale fields balances the dissipation of fluctuations locally, as is usually the case in the presence of an external forcing and dissipation. To obtain this relation, we multiply the equation for ψ' by ψ' and then take the average

$$\frac{1}{2}\partial_t \langle \psi'^2 \rangle + \epsilon_{ij3} \langle \partial_j \phi \psi' \rangle \partial_i \langle \psi \rangle = -\eta \langle (\partial_i \psi')^2 \rangle + B_0 \langle \psi' \partial_i \phi \rangle$$

Here, the integration by parts was used assuming that there are no boundary terms. We note that either when the stationarity condition is not satisfied or when boundary terms do not vanish, there will be a correction to our results (Blackman & Field 2000). When $\langle \psi'^2 \rangle$ is stationary, the first term on the left hand side of equation (14) vanishes, simplifying the equation that where no summation over the index *i* occurs. relates $\langle b^2 \rangle$ to $\Gamma_i = \langle u_i \psi' \rangle = \epsilon_{ij3} \langle \partial_i \phi \psi' \rangle$ to

the form:

Insertion of equation (17) into (15) gives us

$$\langle (\partial_i \psi')^2 \rangle = \langle b^2 \rangle = \frac{1}{\eta} \left[-\Gamma_i \partial_i \langle \psi \rangle + B_0 \langle \psi' \partial_z \phi \rangle \right] \langle b^2 \rangle = \frac{1}{\eta} \left[-\Gamma_i \partial_i \langle \psi \rangle + \tau \xi_v B_0^2 \langle u^2 \rangle \right] / \left(1 + \frac{\tau \xi_b}{\eta} B_0^2 \right)$$

Note that in 2D MHD $(B_0 = 0)$, the flux is proportional to $\eta \langle b^2 \rangle$. This balance reflects the conservation of $\langle \psi^2 \rangle$, which is damped only by Ohmic diffusion. The second term on the right hand side of equation (15) can be evaluated in a similar way as for Γ_i , i.e., by writing

$$\langle \psi' \partial_z \phi \rangle = \langle \delta \psi' \partial_z \phi - \partial_z \psi' \delta \phi \rangle, \quad (16)$$

and then by using equations (8)–(11). Omitting the intermediate steps (see Appendix A for details), the final result is

$$\langle \psi' \partial_z \phi \rangle = \tau B_0 [\xi_v \langle u^2 \rangle - \xi_b \langle b^2 \rangle].$$
 (17)

Here

$$\xi_{v} \equiv \int d^{3}k k_{z}^{2} \overline{\phi}(\mathbf{k}) / \int d^{3}k k_{H}^{2} \overline{\phi}(\mathbf{k}) , (18)$$

$$\xi_{b} \equiv \int d^{3}k k_{z}^{2} \overline{\psi}(\mathbf{k}) / \int d^{3}k k_{H}^{2} \overline{\psi}(\mathbf{k}) , (19)$$

and $k_H^2 = k_x^2 + k_y^2$. If the characteristic horizontal and vertical scales of **u** are L_{vH} and L_{vz} , and if those of **b** are L_{bH} and L_{bz} , then ξ_v and ξ_b can be expressed in terms of these characteristic scales as:

$$\xi_v = \frac{L_{vH}^2}{L_{vz}^2}, \qquad \xi_b = \frac{L_{bH}^2}{L_{bz}^2}.$$
 (20)

Thus, from equations (13) and (21), we obtain

$$\Gamma_{i} = -\frac{\tau}{2} \langle u^{2} \rangle \frac{1 + \frac{\tau}{\eta} B_{0}^{2}(\xi_{b} - \xi_{v}) + \frac{\tau L_{bH}^{2}}{\eta} \xi_{v} B_{0}^{2} |\frac{\partial_{i} \nabla^{2} \langle \psi \rangle}{\partial_{i} \langle \psi \rangle}|}{1 + \frac{\tau}{\eta} \left[\frac{1}{2} \langle B_{H} \rangle^{2} + \xi_{b} B_{0}^{2} - \frac{L_{bH}^{2}}{2} \langle J \rangle^{2} \right]} \partial_{i} \langle \psi \rangle$$

where $J\hat{z} = \nabla \times \mathbf{B}_H$ and the integration by part is used to express $\partial_i \langle \psi \rangle \partial_i \nabla^2 \langle \psi \rangle =$ $-(\nabla^2 \langle \psi \rangle)^2 = -\langle J \rangle^2 < 0$. Note the last term in the numerator and denominator in equation (22) comes from the hyperresistivity. Equation (22) is the flux in 3D RMHD, which generalizes the 2D MHD result (Cattaneo & Vainshtein 1991; Gruzinov & Diamond 1994). Several aspects of this result are of interest. First, in the limit as $\mathbf{B}_0 \to 0$ and $\langle \mathbf{B}_H \rangle \to 0 \; (\langle J \rangle \to 0),$ the flux reduces to the kinematic value $\Gamma_i = -\eta_k \partial_i \langle \psi \rangle$, with the kinematic turbulent diffusivity $\eta_k = \tau \langle u^2 \rangle / 2$. This corresponds to the 2D hydrodynamic result where the effect of the Lorentz force is neglected. The full 2D MHD result can be obtained by taking the limit $\mathbf{B}_0 \to 0$ in equation (22), which will reproduce equation (1). This agrees with

the well-known result on the suppression of flux diffusion in 2D (Cattaneo & Vainshtein 1991; Gruzinov & Diamond 1994).

Another interesting case may be the limit $\langle \mathbf{B}_H \rangle \to 0$. In fact, this limit can be shown to be consistent with the ordering of 3D RMHD as follows. First, note that 3D RMHD ordering $(k_z/k_H \sim$ $B_H/B_0 \sim \epsilon < 1)$ requires $\xi_b B_0^2 \sim \langle B_H^2 \rangle$. Since $\langle B_H \rangle^2 \ll \langle B_H^2 \rangle \sim \langle b^2 \rangle$, we expect that $\xi_b B_0^2 \sim \langle b^2 \rangle \gg \langle B_H \rangle^2$. Furthermore, $L_{bH}^2 \langle J \rangle^2 \sim (L_{bH}/L_{BH})^2 \langle B_H \rangle^2 < \langle B_H \rangle^2$, where L_{BH} is the characteristic scale of $\langle B_H \rangle$. Thus, the dominant term in the square brackets in the denominator of equation (22) is $\xi_b B_0^2 \sim \langle b^2 \rangle$. That is, the effect of B_0 seems to be stronger than that of $\langle \mathbf{B}_H \rangle$ in 3D RMHD.

Finally, to determine whether \mathbf{B}_0 enhances the flux or not, we note that $\xi_v - \xi_b$ in equation (22) can be taken to be zero, since the scales for **b** and **u** are likely to be comparable in this model, which employs unity magnetic Prandtl number. Then, we estimate the last term in the numerator, due to hyper-resistivity, to be $\tau \langle b^2 \rangle L_{bH}^2 / (\eta L_{BH}^2) \sim (L_{bH}/L_{BH})^2 R_m$ where $\xi_b B_0^2 \sim \langle b^2 \rangle$ and $\langle b^2 \rangle \sim \langle u^2 \rangle$ are used. If $(L_{bH}/L_{BH})^2 \sim R_m^{-1}$, this term will be of order unity. Note $R_m = ul/\eta$ is the magnetic Reynolds number, with u and l being the characteristic amplitude and length scale of the velocity. Therefore, equation (22) indicates that the flux is reduced on account of the strong axial magnetic field B_0 as well as the horizontal reconnecting field $\langle \mathbf{B}_H \rangle$. The above analyses will be used in §4.1 in order to estimate the effective dissipation and global reconnection rate.

3. EDDY-DAMPED FLUID MODEL

The analysis performed in the previous section introduced an arbitrary correlation time τ that is assumed to be the same for both small–scale velocity and small–scale magnetic fields. Moreover, the quasi–linear closure is valid strictly only when the small–scale fields remain weaker than the large–scale fields. In order to compensate for these shortcomings, we now consider an

eddy-damped fluid model which is based a large viscosity (Kim 1999). In this model, the fluid motion is self-consistently generated by a forcing with a prescribed statistics as well as by the Lorentz force, without having to assume the presence of fully developed MHD turbulence, to invoke a quasi-linear closure, or to introduce an arbitrary correlation time for the fluctuating fields. This is the simplest model within which the nonlinear effect of the back-reaction can rigorously be treated. Even though this model has limited applicability to a system with a large viscosity, it could be quite relevant to small scale fields in Galaxy where $\nu \gg \eta$. As shall be shown later, this model gives rise to an effective correlation time for the fluctuating magnetic fields that is given by the viscous time $\tau_{\nu} = l_{bH}^2 / \nu$, where l_{bH} is the typical scale of the magnetic fluctuations in the horizontal plane (cf eqs. [22] and [32]). Thus, in comparison with the τ approximation in the previous section, this model is equivalent to replacing τ by τ_{ν} despite the fact that some of detailed results for the two models are not the same.

3.1. Splitting of Velocity

In a high viscosity limit with the fluid kinetic Reynolds number $Re = ul/\nu < 1$, the nonlinear advection term as well as inertial term in the momentum equation can be neglected. Then, the linearity of the remaining terms in the momentum equation enables us to split the velocity into two components; the first — random velocity is solely governed by the random forcing, and the second — induced velocity — is governed by the Lorentz force only. Specifically, we express the total velocity \mathbf{u} as $\mathbf{u} = \mathbf{v} + \mathbf{v}'$, where \mathbf{v} and \mathbf{v}' are the random and induced velocity, respectively, and introduce velocity potential ϕ_0 and ϕ_I as $\mathbf{v} = \nabla \times \phi_0 \hat{z}$ and $\mathbf{v}' = \nabla \times \phi_I \hat{z}$. Then, the equations for these potentials are:

$$0 = \nu \nabla^2 \phi_0 + F, \qquad (23)$$

$$0 = \nu \nabla^2 \phi_I + \mathbf{B} \cdot \nabla \nabla^2 \psi, \qquad (24)$$

where the nonlinear advection term as well as the inertial term is neglected since Re < 1 is assumed. In equation (23), F is a prescribed forcing with known statistics. Instead of solving equation (23) for ϕ_0 , we can equivalently prescribe the statistics of the random velocity ϕ_0 (or **v**). Therefore, we assume that the statistics of random component satisfies homogeneity and isotropy in the horizontal plane and homogeneity and reflectional symmetry in the z direction, respectively. Furthermore, we assume that it is delta correlated in time. The correlation function is then given by:

$$\langle \phi_0(\mathbf{k}_1, t_1)\phi_0(\mathbf{k}_2, t_2) \rangle = \delta(\mathbf{k}_1 - \mathbf{k}_2)\delta(t_1 - t_2)$$

where $\overline{\phi}_0(k_{1H}, k_{1z})$ is the power spectrum of ϕ_0 . Note that $\tau_0 \langle \phi_0^2 \rangle = \int d^3 k \overline{\phi}(\mathbf{k})$ and $\tau_0 \langle v^2 \rangle = \int d^3 k k^2 \overline{\phi}(\mathbf{k})$, where τ_0 is the correlation time of **v** that is assumed to be short.

On the other hand, the induced velocity can be constructed by solving equation (24) for ϕ_I in terms of **B**. This can easily be done in Fourier space as:

$\phi_{I}(\mathbf{k}) = \frac{i}{\nu k^{2} k_{H}^{2}} \left[B_{0} k^{2} k_{H}^{2} + i \epsilon_{ij3} \int d^{3} k' (k - k'_{c)j} k'_{H} k'^{2} \psi(\mathbf{k} - \mathbf{k}') \psi(\mathbf{k}') \delta_{0}^{2} \psi(\mathbf{k} - \mathbf{k}') \psi(\mathbf{k}') \psi(\mathbf{k}'$

where $B_{Hi}(\mathbf{k}) = i\epsilon_{ij3}k_j\psi(\mathbf{k})$ is used. Note that the ψ in the above equation contains both mean and fluctuating parts.

3.2. Magnetic Field

isotropic in the x-y plane and homogeneous and reflectionally symmetric in the zdirection, satisfying the same correlation function as equation (10).

To obtain equations for $\langle \psi \rangle$ and $\langle \psi^2 \rangle$, we utilize the delta-correlation in time of **v** and iterate equation (2) for small time intervals δt . Specifically, we use $\langle v_i(t_1)B(t)_j \rangle = 0$ for $t_1 > t$ and $v \sim O((\delta t)^{-1/2})$ since $\langle v_i(t_1)v_j(t_2) \rangle \propto \delta(t_1 - t_2) \sim 1/\delta t$, where $\delta t = t_1 - t_2$. Then, for $\delta t \ll 1$, equation (2) $k'_{ij}k'_{k'}k''_{j}\psi(\mathbf{k} - \mathbf{k}')\psi(\mathbf{k}') = 0$ for $O(\delta t)$ as:

$$\psi(t+\delta t) = \psi(t) + \delta t \eta \nabla^2 \psi(t) + \int_t^{t+\delta t} dt_1 \left[\epsilon_{ij3} \partial_j \psi(t) \partial_i \phi(t_1) + B_0 \right]$$

where ψ and ϕ are to be evaluated at the same spatial position **x**.

The mean field equation is obtained by substituting equation (26) in (27), by taking the average with the help of equations (10) and (25), and then by taking the limit $\delta t \rightarrow 0$. The derivation is tedious and is outlined in Appendix B. Here, we give the final result

$$\partial_t \langle \psi \rangle = \eta \nabla^2 \langle \psi \rangle + \left[\frac{\tau_0}{4} \langle v^2 \rangle - \frac{1}{2\nu} G \right] \nabla^2 \langle \psi \rangle + \left[(\eta + \eta_M) \nabla^2 \langle \psi \rangle - \mu \nabla^2 \nabla^2 \langle \psi \rangle \right].$$

Here τ_0 is the short correlation time of random velocity **v** and

$$\begin{split} \eta_M &\equiv \frac{\tau_0}{4} \langle v^2 \rangle - \frac{1}{2\nu} G \equiv \eta_k - \frac{1}{2\nu} G \,, \\ \mu &\equiv \frac{F}{\nu} \,, \\ G &\equiv \int d^3 k \frac{k_H^2}{k^2} \overline{\psi}(\mathbf{k}) \simeq \langle \psi'^2 \rangle \equiv \kappa \langle b^2 \rangle \,, \\ F &\equiv \int d^3 k \frac{k_H^2 k_z^2}{k^6} \overline{\psi}(\mathbf{k}) \simeq \frac{L_{bH}^4}{L_{bz}^2} G \equiv \gamma G \,, \end{split}$$

where $\eta_k = \tau_0 \langle v^2 \rangle / 4$ is the kinematic diffusivity; $\kappa \equiv L_{bH}^2$ and $\gamma \equiv L_{bH}^4 / L_{bz}^2 = \kappa \xi_b$. The above equation implies that the flux $\Gamma_i = \langle u_i \psi' \rangle$ is given by

$$\Gamma_i = -\eta_M \partial_i \langle \psi \rangle + \mu \partial_i \nabla^2 \langle \psi \rangle . \quad (29)$$

the kinematic turbulent diffusivity and backreaction. Note that the kinematic diffusivity $\eta_k = \tau_0 \langle v^2 \rangle / 4$ now comes only from the random velocity, with τ_0 being its correlation time that can be prescribed. The backreaction term is proportional to $\langle \psi'^2 \rangle$, not $\langle b^2 \rangle$ (cf. eq. [11]) and inversely proportional to the viscosity ν . It is because the cutoff scale of the magnetic field l_n is smaller than that of the velocity l_{ν} in $-\frac{t \operatorname{Fis} \operatorname{prodel} }{\nabla \nabla \mathcal{V}} \stackrel{\text{so that for a larger }}{\vee} \nu$, there are magnetic modes over a larger interval of (28)scale l between l_{η} and l_{ν} (i.e. $l_{\eta} < l < l_{\nu}$) where the velocity is absent due to viscous damping. That is, the induced velocity (Lorentz force) cannot be generated on this scale $(l_{\eta} < l < l_{\nu})$ due to viscous damping, thereby weakening the overall effect of backreaction (see eq. [48]). Now, the last term in equation (29) is the contribution from the hyper-resistivity μ . It is interesting to see that μ is inversely proportional to L_{bz}^2 and thus vanishes as $L_{bz} \to \infty$ (or $\gamma \to 0$) which corresponds to the 2D limit. Therefore, in this eddy-damped fluid model,

the hyper-resistivity term vanishes in two dimensions. It should be contrasted to the case considered in the previous section where the hyper-resistivity, being proportional $\langle \psi'^2 \rangle$, survives in 2D MHD limit (see eq. [12]).

For use later, we solve equation (29) for $\langle b^2 \rangle$ yielding

$$\langle b^2 \rangle = \frac{\Gamma_i + \eta_k \partial_i \langle \psi \rangle}{\frac{\kappa}{2\nu} \partial_i \langle \psi \rangle + \frac{\kappa \gamma}{\nu} \partial_i \nabla^2 \langle \psi \rangle}, \quad (30)$$

where again the summation over the index i is not implied.

3.3. Stationary Case: $\partial_t \langle \psi'^2 \rangle = 0$

The additional relation between the flux Γ_i and magnetic energy $\langle b^2 \rangle$ is obtained for the case of stationary $\langle \psi'^2 \rangle$. To derive an equation for $\langle \psi^2 \rangle$, we multiply equation (27) by itself, take average, and then take the limit of $\delta t \to 0$. After considerable algebra (see Appendix B), we obtain the following equation

$$\partial_t \langle \psi'^2 \rangle + \partial_t \langle \psi \rangle^2 - 2\eta \left[-\langle (\partial_i \psi)^2 \rangle + \langle \psi \rangle \nabla^2 \langle \psi \rangle \right]$$

where

$$\overline{G} \equiv \int d^3k \frac{k_z^2}{k^2} \overline{\psi}(\mathbf{k}) \sim \frac{L_{bz}^2}{L_{bH}^2} G = \xi_b G \,,$$

In a stationary case, equations (28), (30),

and (31) lead us to the following expression for the flux:

$$\begin{split} \Gamma_i &= -\frac{\tau_0}{4} \langle v^2 \rangle \frac{1 + \frac{\kappa}{\eta \nu} B_0^2 (\xi_b - \xi_v) + \frac{2\kappa \gamma}{\eta \nu} \xi_v B_0^2 \left| \frac{\partial_i \nabla^2 \langle \psi \rangle}{\partial_i \langle \psi \rangle} \right|}{1 + \frac{\kappa}{\eta \nu} \left[\xi_b B_0^2 + \frac{1}{2} \langle B_H \rangle^2 - \gamma \langle J \rangle^2 \right]} \partial_i \langle \langle \psi \rangle \rangle \end{split}$$
where $J\hat{z} = \nabla \times \mathbf{B}_H$, and $\partial_i \nabla^2 \langle \psi \rangle \partial_i \langle \psi \rangle = -(\nabla^2 \langle \psi \rangle)^2 = -\langle J \rangle^2 < 0$ is used. When the characteristic scales of fluctuating velocity and magnetic field are comparable, or when only the ratios of vertical to horizontal scales of the fluctuating velocity and magnetic fields are comparable, ξ_v can be taken to be equal to ξ_b , simplifying the above expression.

It is worth considering a few interesting limits of equation (32). First, in the limit $B_0 \to 0$ and $B_H \to 0$, equation (32) again recovers the 2D hydrodynamic result with the kinematic diffusivity $\eta_k = \tau_0 \langle v^2 \rangle / 4$. The limit $B_0 \to 0$ leads to 2D MHD case where the suppression of the turbulent diffusion arises from $\langle \mathbf{B}_H \rangle$. In 3D RMHD, the dominant suppression in the flux comes $from B_{00}^{\mathbf{B}_0}[\bigvee_{v} \psi^{\mathbf{B}_0} \rangle \xi_v \stackrel{2}{=} \underbrace{\overline{\phi}}_{\nu} 1$, as discussed in §2.3.

We note that the last term in the numerator and denominator is due to the hyper-resistivity, which comes with a multiplicative factor $\gamma = L_{bH}^2/L_{bz}^2 \ll 1$. Therefore, the effect of hyper-resistivity can be neglected as compared to other terms in equation (32). Since $\gamma \to 0$ in 2D MHD, there is no contribution from the hyper-resistivity to the flux in 2D in this model. The estimate of the effective dissipation in this model is provided in §4.2.

It is very interesting to compare equation (32) with (22). We recall that in order to derive equation (22), the same correlation time τ was assumed for both fluctuating magnetic field and velocity, which appears in front of the mean magnetic fields B_0 and $\langle \psi \rangle$ in equation (22). In contrast, τ_0 in equation (32) is the correlation time of the random component of the velocity, which can be arbitrarily prescribed. Moreover, τ in front of mean magnetic fields in equation (22) is now replaced by viscous time scale $\tau_{\nu} = \kappa/\nu = L_{bH}^2/\nu$ in equation (32). The latter represents the viscous time scale across the typical horizontal scale of fluctuating magnetic fields. Thus, as noted at the beginning of this section, this viscous time τ_{ν} replaces τ in the quasi-linear closure, which

was assumed to be a parameter.

4. RECONNECTION RATE

In previous sections, the flux Γ_i was derived by using a quasi-linear closure and an eddy-damped fluid model. Assuming the flux Γ_i has a form proportional to $\partial_i \langle \psi \rangle$ in both cases (see eqs. [22] and [32]), it can be expressed in terms of the effective dissipation rate (or, turbulent diffusivity) η_{eff} as follows:

$$\Gamma_i = -\eta_{eff} \partial_i \langle \psi \rangle \,. \tag{33}$$

Upon using equation (33), the mean field equation (4) then becomes

$$\partial_t \langle \psi \rangle = (\eta + \eta_{eff}) \nabla^2 \langle \psi \rangle \equiv \eta_T \nabla^2 \langle \psi \rangle (34)$$

where $\eta_T \equiv \eta + \eta_{eff}$ is the total dissipation rate of the mean field. The effective dissipation rate is the quantity that represents the overall decay rate of a large– scale magnetic field due to both small–scale motions and magnetic fluctuations. That is, the dynamical system consisting of both small and large scale fields can be represented by the evolution of a large–scale field only when the effect of small–scale fields is absorbed in this turbulent coefficient.

In order to determine a global reconnection rate, we now invoke the original SP type balance equations and use the total dissipation rate in place of the Ohmic diffusivity (see §2):

$$v_r = \frac{v_A}{\sqrt{v_A L/\eta_T}}.$$
 (35)

Note that we have neglected a multiplicative correction factor to the reconnection rate in the eddy-damped model since its dependence on ν is weak with 1/4 power (for instance, see, Biskamp 1993). In the following subsections, we assume $\xi_v = \xi_b$ for simplicity and estimate the reconnection rate via equation (35). Then, we briefly comment on the implication for reconnection assuming 'Alfvénic turbulence', as Lazarian and Vishniac (1999) did.

4.1. Using the Quasi-linear Result

The effective dissipation rate follows from equations (22) and (32):

$$g_{eff} \simeq \frac{\tau}{2} \langle u^2 \rangle \frac{1 + \frac{\tau L_{bH}^2}{\eta} \xi_v B_0^2 |\frac{\partial_i \nabla^2 \langle \psi \rangle}{\partial_i \langle \psi \rangle}|}{1 + \frac{\tau}{\eta} \left[\frac{1}{2} \langle B_H \rangle^2 + \xi_b B_0^2 - \frac{L_{bH}^2}{2} \langle J \rangle^2 \right]}$$
(36)

after using $\xi_v = \xi_b$. As shown in §2.3, the dominant term in the square brackets in the denominator of equation (36) is $\xi_b B_0^2 \sim \langle b^2 \rangle$, and the second term in the numerator is of order unity if $L_{BH}^2/L_{bH}^2 \sim R_m$. In that case, η_{eff} is roughly given by

 $\eta_{eff} \sim \eta_k \frac{1}{1 + \tau \langle b^2 \rangle / \eta} \sim \eta_k \frac{1}{1 + 2R_m \langle b^2 \rangle / \langle u^2 \rangle}$ where $\eta_k = \tau \langle u^2 \rangle / 2$ is the kinematic value of turbulent diffusivity in 2D and $R_m = \eta_k / \eta$. In contrast to the 2D MHD result (eq. [1])), the equation (37) reveals that the effective diffusivity in 3D RMHD is more severely reduced as $\langle b^2 \rangle \gg \langle B_H \rangle^2$ (= $\langle B \rangle^2$). To determine the leading order contribution in equation (37), we need to estimate $\langle b^2 \rangle$. To do so, we substitute equations (33) and (37) in (13) and use $L_{bH} < L_{BH}$ to obtain:

$$\langle b^2 \rangle \sim \langle u^2 \rangle - \frac{\eta}{\tau} \sim \langle u^2 \rangle \left[1 - \frac{1}{2R_m} \right]$$
(38)
where $R_m = \eta_k / \eta = \tau \langle u^2 \rangle / 2\eta$ is used.
We note that $\langle b^2 \rangle > 0$ is guaranteed since

1

 $\langle b^2 \rangle > \langle B_H \rangle^2$ (implying $R_m > 1$) was assumed to derive the above equation. Thus,

$$\frac{\tau \langle b^2 \rangle}{\eta} \sim 2R_m - 1.$$

That is, for $R_m \gg 1$, $\tau \langle b^2 \rangle / \eta \gg 1$. Insertion of the above equation in (37) then gives us

$$\eta_{eff} \sim \eta_k \frac{1}{2R_m} \sim \frac{\eta}{2}.$$
 (39)

In other words, to leading order, the effective dissipation rate is just that given by Ohmic diffusivity! Therefore, by inserting equation (39) into (35) with $\eta_T = \eta + \eta_{eff}$, the reconnection rate is found to have the original SP scaling with η , i.e.

$$v_r \sim \frac{v_A}{\sqrt{v_A L/\eta}}$$
 (40)

It is interesting to contrast this result to the 2D case where $B_0 = 0$. In that case, the dominant term in equation (36) is $\langle B_H \rangle^2$, with $\eta_{eff} \sim \eta_k \langle u^2 \rangle / R_m \langle B_H \rangle^2 \sim$ $\eta \langle u^2 \rangle / \langle B_H \rangle^2 \sim \eta u^2 / v_A^2 > \eta$, where *u* is the typical velocity. Therefore, in 2D, the global reconnection rate becomes

$$v_r \sim \frac{v_A}{\sqrt{v_A L/\eta}} \frac{u}{v_A},$$
 (41)

which is larger than SP by a factor of magnetic Mach number $M_A = u/v_A$. Note that the reduction in the effective dissipation of a large–scale magnetic field is more severe in 3D RMHD than in 2D MHD by a factor of $\langle u^2 \rangle / \langle B_H \rangle^2 \sim \langle u^2 \rangle / v_A^2$.

4.2. Using the Eddy-Damped Fluid Model Result

For an eddy-damped fluid model, equation (32) yields:

$$\eta_{eff} = \frac{\tau_0}{4} \langle v^2 \rangle \frac{1 + \frac{2\kappa\gamma}{\eta\nu} \xi_v B_0^2 \left| \frac{\partial_i \nabla^2 \langle \psi \rangle}{\partial_i \langle \psi \rangle} \right|}{1 + \frac{\kappa}{\eta\nu} \left[\xi_b B_0^2 + \frac{1}{2} \langle B_H \rangle^2 - \gamma \langle J \rangle^2 \right]}$$

after assuming $\xi_v = \xi_b$. We recall that the contribution from the hyper-resistivity comes with a multiplicative factor $\gamma = L_{bH}^2/L_{bz}^2 \ll 1$ (vanishing in the 2D MHD limit) and thus can be neglected as compared to other terms in equation (42). Then, a similar estimation as in §4.1 simplifies equation (42) to

$$\eta_{eff} \sim \eta_k \frac{1}{1 + \frac{\kappa}{\nu \eta} \langle b^2 \rangle},$$
 (43)

where $\eta_k = \tau_0 \langle v^2 \rangle / 4$ is the kinematic value of the turbulent diffusivity in 2D and $\kappa = L_{bH}^2$. To obtain the leading order behavior of equation (43), we estimate $\langle b^2 \rangle$ with the help of equation (30) to be

$$\langle b^2 \rangle \sim \frac{\eta \nu}{\kappa} (2R_m - 1), \qquad (44)$$

where $R_m = \eta_k/\eta$. By inserting equation (44) in (43), we obtain

$$\eta_{eff} \sim \frac{\eta_k}{2R_m} \sim \frac{\eta}{2}.$$
 (45)

Thus, the reconnection rate is again given by

$$v_r \sim \frac{v_A}{\sqrt{v_A L/\eta}},$$
 (46)

i.e., SP scaling with η persists!

It is interesting to estimate $\langle b^2 \rangle$ in equation (44) by using

$$\frac{\eta\nu}{\kappa} = \langle v^2 \rangle \frac{\eta}{\sqrt{\langle v^2 \rangle} L_{bH}} \frac{\nu}{\sqrt{\langle v^2 \rangle} L_{bH}} \sim \langle v^2 \rangle \frac{1}{R_m H}$$
where $R_e = \sqrt{\langle v^2 \rangle} L_{bH} / \nu$ is the fluid
Reynolds number. Thus, equation (44)
becomes

$$\langle b^2 \rangle \sim \langle v^2 \rangle \frac{1}{R_e} \left(2 - \frac{1}{R_m} \right) .$$
 (48)

The above equation clearly demonstrates that $\langle b^2 \rangle > \langle v^2 \rangle$ for our model $(R_e < 1)$ when $R_m > 1$, as pointed out near the end of §3.2.

Finally, we note that in 2D limit with $B_0 \rightarrow 0$, the dominant term in the square brackets in the denominator of equation (42)

is $\langle B_H \rangle^2$. Thus, $\eta_{eff} \sim \eta_k \langle v^2 \rangle / R_e R_m \langle B_H \rangle^2 \sim \eta \langle v^2 \rangle / R_e \langle B_H \rangle^2 \sim \eta u^2 / R_e v_A^2 > \eta$, where *u* is the typical velocity. Therefore, in 2D, the global reconnection rate becomes

$$v_r \sim \frac{1}{\sqrt{R_e}} \frac{v_A}{\sqrt{v_A L/\eta}} \frac{u}{v_A},$$
 (49)

where $u/v_A = M_A$ is the magnetic Mach number. In comparison with equation (41), the global reconnection rate in this model is thus larger in the 2D limit (recall $R_e < 1$).

4.3. Alfvénic Turbulence

In Alfvénic turbulence (Goldreich & Aβridhar 1994; 1995; 1997), the equipartition R_e between (b²) and (u²) is assumed from the start. It is to be contrasted to the present analysis in which the relation between (b²) and (u²) i.e., equations (38) and (49), follows from the condition of stationarity of (ψ'²) in the presence of B₀ and (B_H). As can be seen from equation (38), in the quasi-linear closure with unity magnetic
Prandtl number, exact equipartition is possible only for η = 0. In the eddy-damped fluid model, exact equipartition can never be satisfied since the assumption R_e < 1 implies

 $\langle b^2 \rangle > \langle v^2 \rangle$ when $R_m > 1$ (see eq. [48])! Therefore, in general, stationarity of $\langle \psi'^2 \rangle$ and exact Alfvénic equipartition cannot be simultaneously achieved. In other words, if Alfvénic turbulence is assumed, $\langle \psi'^2 \rangle$ cannot be stationary; if $\langle \psi'^2 \rangle$ is stationary, the turbulence cannot be in a state of Alfvénic equipartition.

We easily confirm this in 2D MHD by quasi-linear closure. The exact equipartition $(\langle u^2 - b^2 \rangle = 0)$ implies that the flux Γ_i in equation (12) is given by hyper-resistivity only: $\Gamma_i = -\tau \langle \psi'^2 \rangle \partial_i \nabla^2 \langle \psi \rangle / 2$. Then, if we were to impose the stationarity of $\langle \psi'^2 \rangle$, equation (15) would indicate $\langle \psi'^2 \rangle \tau \partial \langle J \rangle \langle B_H \rangle = \eta \langle b^2 \rangle$. Thus,

$$\frac{\langle B_H \rangle^2}{\langle b^2 \rangle} R_m \sim \left(\frac{l_B}{l_b}\right)^2,$$
 (50)

where l_B and l_b are the characteristic scales of $\langle \mathbf{B}_H \rangle$ and **b**, respectively. Since $\langle B_H \rangle^2 / \langle u^2 \rangle \sim 1/R_m$ (with $\langle b^2 \rangle \sim \langle u^2 \rangle$) and $(l_B/l_b)^2 \sim 1/R_m$ in 2D MHD, the relation (49) (for stationarity) cannot be satisfied.

5. CONCLUSION AND DISCUSSIONS

In view of the ubiquity of turbulence in space and astrophysical plasmas, magnetic reconnection will likely occur in an environments with turbulence. On the other hand, the reconnection itself generates small–scale fluctuation, feeding back the turbulence. Thus, it is important to treat these two processes consistently, accounting for the back reaction. Although LV argued that the local reconnection rate can be fast, they basically neglected the dynamic coupling between small and large scale fields, therefore leaving the issue of the global reconnection rate unresolved. The coupling between global and local reconnection rates should be treated self consistently. The aim of the present work was to shed some light on this issue by taking the simplest approach that is analytically tractable.

Our main strategy was to self– consistently compute the effective dissipation rate of a large–scale magnetic field within the current sheet by using stationarity of $\langle \psi'^2 \rangle$ SP type balance relations to obtain the global model, $\eta_{eff} \sim \eta_k / (1 + R_m R_e \langle B_H \rangle^2 / \langle u^2 \rangle)$. reconnection rate. To avoid the null point problem associated with a 2D slab model, we considered 3D RMHD, within which we can solidly justify the incompressibility of the fluid in the horizontal plane. To facilitate analysis, two models (methods) were employed, one being a quasi-linear closure with τ approximation and the other eddy-damped fluid model.

The effective dissipation rate η_{eff} that we obtained generalizes the 2D MHD result (Cattaneo & Vainshtein 1991; Gruzinov & Diamond 1994). The quasi-linear closure predicted $\eta_{eff} \sim \eta_k / (1 + 2R_m \langle b^2 \rangle / \langle u^2 \rangle) \sim$ $\eta/2$ (see eqs. [37]–[39]). A similar result was obtained in the eddy-damped fluid model with $\eta_{eff} \sim \eta_k/(1 + R_m R_e \langle b^2 \rangle / \langle u^2 \rangle) \sim \eta/2$ (see eqs. [43]-[45] and [47]).

The 2D result can simply be recovered from our results on the flux by taking the limit $B_0 \rightarrow 0$. In that limit, $\eta_{eff} \sim \eta_k / (1 + R_m \langle B_H \rangle^2 / \langle u^2 \rangle)$ according to the quasi-linear closure, consistent with

and then use the effective dissipation rate in previous work. In the eddy-damped fluid

Since the effective dissipation rate η_{eff} was found to be the same in both models (in 3D RMHD), the global reconnection, obtained by invoking SP balance relations, was also the same with the value $v_r \sim v_A / \sqrt{v_A L / \eta}$ in both models. This result indicates that the global reconnection rate is suppressed for large R_m as an inverse power of $R_m^{1/2}$ such that the original SP scaling with η persists. Again, this persistent η scaling results from the reduction in the effective dissipation rate of a large-scale magnetic field for large R_m mainly due to a strong axial magnetic field, with the effective dissipation rate $\eta_{eff} \sim \eta$.

Furthermore, in the 2D limit, the quasi-linear closure yielded the global reconnection rate $v_r \sim (v_A/\sqrt{v_A L/\eta})(u/v_A)$, which is enhanced over SP by a factor of $M_A = u/v_A$ (note that M_A can be large). In contrast, the eddy-damped fluid model gave $v_r \sim \sqrt{R_e}^{-1} (v_A / \sqrt{v_A L / \eta}) (u / v_A).$

The implication of these results for

the LV scenario is that no matter how fast local reconnection events proceed, there is not enough energy transfer from large–scale to small–scale magnetic fields to allow fast global reconnection. Therefore, global reconnection cannot be given by a simple sum of the local reconnection events as LV suggested. We emphasize again that the $\langle \psi'^2 \rangle$ balance played the crucial role in determining the global reconnection rate consistently. Alternatively, an accurate calculation of the global reconnection rates requires that (global) topological conservation laws be enforced.

The reduction in the effective dissipation in 2D is closely linked to the conservation of mean square magnetic potential. In 3D RMHD, the mean square of parallel component of potential is no longer an ideal invariant due to the propagation of Alfvén waves along a strong axial magnetic field. Nevertheless, the conservation of mean magnetic potential is broken only linearly, which turned out to introduce additional suppression factors, as compared to 2D. The interesting question is then how relevant

these results would be in 3D. The mean square potential is not an invariant of 3D MHD. However, its conservation is broken nonlinearly, unlike 3D RMHD. Therefore, the effective dissipation in 3D MHD may be very different from that in 3D RMHD, with the possibility that the former may not be reduced, at least, in the weak magnetic field limit (Gruzinov & Diamond 1994; Kim 1999). Moreover, in 3D, there is a possibility of a dynamo, which brings in an additional transport coefficient (the α effect) into the problem. Some insights into the problem of effective dissipation of a large-scale field in the presence of a dynamo process might be obtained by considering a simple extension of the present 3D RMHD model by allowing a large-scale dynamo in the horizontal plane. Recall that this possibility was ruled out in the present paper by assuming isotropy in the horizontal plane and reflectional symmetry in the axial direction, with no helicity term (i.e., no correlation between horizontal and vertical component of fluctuations).

Considering some of limitations of

the two models that were analyzed in the paper, such as the τ approximation, quasi-linear closure, low kinetic Reynolds number limit, etc, it will be very interesting to investigate our predictions via numerical computation. The stationarity of $\langle \psi'^2 \rangle$ can be maintained as long as there is an energy source in the system, such as an external forcing. By incorporating the proper ordering required for 3D RMHD, one can measure the decay rate of $\langle \mathbf{B}_H \rangle$ to check our predictions for $\eta_{eff} \sim \eta$ (see eqs. [40] and [46]). Ultimately, a numerical simulation with a simple reconnection configuration should be performed to measure a global reconnection rate as a function of R_m as well as B_0 and $\langle B_H \rangle$. It will also be interesting to investigate non-stationary states such as plasmoid formation (Forbes & Priest 1983; Priest 1984; Matthaeus & Lamkin 1986).

We thank E. Zweibel for bringing this problem to our attention and for many interesting discussions. We also thank E.T. Vishniac and A.S. Ware for stimulating conversations. This research was supported by U.S. DOE FG03-88ER 53275. P.H. Diamond also acknowledges partial support from the National Science Foundation under Grant No. PHY99-07949 to the Institute for Theoretical Physics at U.C.S.B., where part of this work was performed. E. Kim acknowledges partial support from HAO/NCAR where part of this work was completed.

Appendix A

In this appendix, we provide some of steps leading to equations (12) and (17). First, to derive equation (12), we let $\Gamma_i = \Gamma_i^{(1)} - \Gamma_i^{(2)}$, where $\Gamma_i^{(1)} = \epsilon_{ij3} \langle \partial_j \phi \psi' \rangle$ and $\Gamma_i^{(2)} = \epsilon_{ij3} \langle \phi \partial_i \psi' \rangle$, and begin with $\Gamma_i^{(1)}$.

$$\Gamma_{i}^{(1)} = \epsilon_{ij3} \langle \partial_{j} \phi \psi' \rangle$$

= $\epsilon_{ij3} \int d^{3}k_{1} d^{3}k_{2} i k_{1j} \langle \phi(\mathbf{k}_{1}) \delta \psi'(\mathbf{k}_{2}) \rangle \exp \{i(\mathbf{k}_{1} + \mathbf{k}_{2})(\mathbf{k}_{2})\}$

After inserting equation (8) in (A1) and using equation (11), we can easily obtain

$$\Gamma_{i}^{(1)} = -i\tau\epsilon_{ij3}\epsilon_{lm3}\int d^{3}k_{1}d^{3}kk_{1j}k_{im}k_{l}\overline{\phi}(\mathbf{k}_{1})\langle\psi(\mathbf{k})\rangle e^{i\mathbf{k}\cdot\mathbf{x}} + \tau$$
$$= -\frac{\tau}{2}\partial_{l}\langle\psi\rangle\delta_{il}\int d^{3}k_{1}k_{1}^{2}\overline{\phi}(\mathbf{k}_{1}) = -\frac{\tau}{2}\langle u^{2}\rangle\partial_{i}\langle\psi\rangle.$$

where $\langle u^2 \rangle = \int d^3k_1 k_1^2 \overline{\phi}(\mathbf{k}_1)$. To obtain the last line in equation (A2), we use the following relations

$$\int d^{3}k k_{j} k_{m} \overline{\phi}(\mathbf{k}) = \frac{1}{2} \delta_{jm} \int d^{3}k k^{2} \overline{\phi}(\mathbf{k}),$$

$$\int d^{3}k k_{j} k_{z} \overline{\phi}(\mathbf{k}) = 0, \qquad (A.3)$$

which follows from the isotropy of ϕ in the *x-y* plane, and reflectional symmetry in the *z* direction.

The second part, $\Gamma_i^{(2)}$, is calculated in a similar way.

$$\Gamma_{i}^{(2)} = \epsilon_{ij3} \langle \phi \partial_{j} \psi' \rangle$$

$$= \epsilon_{ij3} \int d^{3}k_{1} d^{3}k_{2} i k_{2j} \langle \delta \phi(\mathbf{k}_{1}) \psi'(\mathbf{k}_{2}) \rangle \exp\left\{\delta \langle \mathbf{k}' \partial_{z} \psi \mathbf{k}_{2} \rangle + \mathbf{A} \mathbf{k} \right\} \int d^{3}k_{1} d^{3}k_{2} i k_{1z} \langle \phi(\mathbf{k}_{1}) \delta \psi'(\mathbf{k}_{2}) \rangle \exp\left\{i (\mathbf{k}_{1} + \mathbf{k}_{2}) + \mathbf{A} \mathbf{k} \right\}$$

We insert equation (9) in (A4) and use (10) to obtain

Then, inserting equation (8) in (A8) and using equation (11) give us

$$\Gamma_{i}^{(2)} = i\tau\epsilon_{ij3} \Big[-iB_{0} \int d^{3}k_{1}k_{1z}k_{1j}\overline{\psi}(\mathbf{k}_{1}) \qquad \langle \delta\psi'\partial_{z}\phi \rangle = \tau \Big[\int d^{3}k_{1}k_{1z}k_{1z}B_{0}\overline{\phi}(\mathbf{k}_{1}) - \epsilon_{lm3} \int d^{3}k_{1}d^{3}k_{1z}k_{1z}k_{1z}k_{1z}k_{1z}B_{0}\overline{\phi}(\mathbf{k}_{1}) - \epsilon_{lm3} \int d^{3}k_{1}d^{3}k_{1z}k_{1z}k_{1z}k_{1z}k_{1z}B_{0}\overline{\phi}(\mathbf{k}_{1}) - \epsilon_{lm3} \int d^{3}k_{1}d^{3}k_{1z}k_{1z}k_{1z}k_{1z}k_{1z}B_{0}\overline{\phi}(\mathbf{k}_{1}) - \epsilon_{lm3} \int d^{3}k_{1}d^{3}k_{1z}k_{1z}k_{1z}k_{1z}k_{1z}k_{1z}B_{0}\overline{\phi}(\mathbf{k}_{1}) - \epsilon_{lm3} \int d^{3}k_{1}d^{3}k_{1}d^{3}k_{1z}k_{1z}k_{1z}k_{1z}k_{1z}B_{0}\overline{\phi}(\mathbf{k}_{1}) - \epsilon_{lm3} \int d^{3}k_{1}d^{3}k_{1}d^{3}k_{1}d^{3}k_{1z}k_{1z}k_{1z}k_{1z}k_{1z}B_{0}\overline{\phi}(\mathbf{k}_{1}) - \epsilon_{lm3} \int d^{3}k_{1}d^{3$$

Since $\langle \psi \rangle$ has a scale much larger than ψ' , $k_2 \gg k$ in the second integral on the right hand side. We thus expand the integrand of this second term and use the following isotropy relations:

where the isotropy and equation (18) were used to obtain the last line. Similarly, the second term on the right side of equation (16) is easily calculated (in Fourier space) by using the isotropy condition. The result is

$$\int d^{3}kk_{j}k_{m}\overline{\psi}(\mathbf{k}) = \frac{1}{2}\delta_{jm}\int d^{3}kk^{2}\overline{\psi}(\mathbf{k}), \qquad \langle \partial_{z}\psi'\delta\phi\rangle = \tau B_{0}\int d^{3}k_{1}k_{1z}^{2}\overline{\psi}(\mathbf{k}_{1}) = \tau B_{0}\xi_{0}\xi_{0}\xi_{0}^{*}\xi_{0$$

A bit of algebra then gives us

$$\Gamma_{i}^{(2)} = \frac{\tau}{2} \left[-\langle b^{2} \rangle \partial_{i} \langle \psi(\mathbf{x}) \rangle - \langle \psi'^{2} \rangle \partial_{i} \nabla^{2} \langle \psi(\mathbf{x}) \rangle \right]$$

Thus, from equations (A3) and (A7), we obtain equation (12) in the main text.

Second, to derive equation (17), we again compute the correlation function on the right hand side of equation (16) in Fourier space. The first term can be rewritten as:

Appendix B

In this Appendix, we provide some of intermediate steps used to obtain equations (28) and (31). For the mean field equation (28), we first take the average of equation (27)

Appendix B
In this Appendix, we provide some of
intermediate steps used to obtain equations
(28) and (31). For the mean field equation
(28), we first take the average of equation
(27)

$$\langle \psi(t + \delta t) \rangle - \langle \psi(t) \rangle - \delta t \eta \nabla^2 \langle \psi(t) \rangle = I_1 + I_2$$

$$\langle \psi_i(\mathbf{x}, t_1) v_j(\mathbf{x}, t_2) \rangle = \delta(t_1 - t_2) \delta_{ij} T_L(r = 0)$$
so that $T_L(0) = \tau_0 \langle v^2 \rangle / 2 = 2\eta_k$. Here
 τ_0 is the short correlation time of \mathbf{v}
and $\eta_k = \tau_0 \langle v^2 \rangle / 4$ is the kinematic
diffusivity. $\langle v_i(\mathbf{x}) v_j(\mathbf{x}) \rangle$ is obviously re-
lated to ϕ_0 by $\langle \partial_i \phi_0(\mathbf{x}, t_1) \partial_i \phi_0(\mathbf{y}, t_2) \rangle = \delta_{il} \langle v_j(\mathbf{x}, t_1) v_j(\mathbf{y}, t_2) \rangle + \langle v_i(\mathbf{x}, t_1) v_l(\mathbf{y}, t_2) \rangle$. By

 I_3 is determined to be:

where

$$I_{3} = \frac{1}{2} \delta t T_{L}(0) \nabla^{2} \langle \psi \rangle .$$
(B.4)

$$I_{1} = \int_{t}^{t+\delta t} dt_{1} [\epsilon_{ij3} \partial_{j} \psi(t) \partial_{i} \phi_{I}(t_{1})] \simeq \delta t \epsilon_{ij3} \partial_{i} \langle \partial_{j} \psi(t) \phi_{I}(t) \rangle \equiv \delta t \partial_{i} \Delta_{i} ,$$

$$I_{3} \text{ represents the kinematic turbulent}$$

$$I_{2} = \int_{t}^{t+\delta t} dt_{1} B_{0} \partial_{z} \langle \psi_{I}(t_{1}) \rangle \simeq \delta t B_{0} \partial_{z} \langle \phi_{I}(t) \rangle ,$$
diffusivity. Next, to compute I_{2} , we take the

$$I_{3} = \frac{1}{2} \epsilon_{ij3} \int_{t}^{t+\delta t} dt_{1} dt_{2} \langle \epsilon_{lm3} \partial_{i} \phi_{0}(t_{1}) [\partial_{jm} \psi(t) \partial_{l} \phi_{0}(t_{2})] + \mathcal{O}_{m} \phi_{m} \psi(t) \partial_{jl} \phi_{I}(t_{2})] \text{ of equation (26)}$$

$$+ B_{0} \partial_{i} \phi_{0}(t_{1}) \partial_{jz} \phi_{0}(t_{2}) \rangle , \text{ and then take the average. Upon neglecting}$$

$$\partial_{z} \langle \psi \rangle \sim 0, \text{ one can easily show that } I_{2} = 0.$$

where $\Delta_i \equiv \epsilon_{ij3} \langle \partial_j \psi(t) \phi_I(t) \rangle$ and the smooth variation of the induced velocity ϕ_I in time was used to approximate the time integrals in I_1 and I_2 . To compute the averages, it is convenient to express the correlation function (24) in terms of **v** in real space as:

we insert equation (26) in
$$\Delta_i$$
 to obtain

$$\Delta_i = \epsilon_{ij3} \langle \partial_j \psi(t) \phi_I(t) \rangle$$

$$= -\frac{i}{\nu} \epsilon_{ij3} \epsilon_{lm3} \int d^3 k_2 d^3 k' e^{i\mathbf{k}' \cdot \mathbf{x}} \frac{1}{(\mathbf{k} + \mathbf{k}')^2 (\mathbf{k}_H + \mathbf{k}'_H)^2} \overline{\psi}(t)$$

$$\langle v_i(\mathbf{x}, t_1) v_j(\mathbf{y}, t_2) \rangle = \delta(t_1 - t_2) \left[T_L(\mathbf{r}_H, r_z) \delta_{ij} + r_H \frac{\partial T_L}{\partial r_H} \left(\delta_{ij} - \frac{r_{Hi} r_{Hj}}{r_H^2} \right) \right] 3 \rangle$$

$$P_{jlm} \equiv -k_j \left[k_m k_l' k_H'^2 + k_l k_m' k_H^2 \right] .$$

where $\mathbf{r} \equiv \mathbf{y} - \mathbf{x}$ and \mathbf{r}_H is the horizontal component. Note that the above relation implies that at $\mathbf{r} = 0$,

For notational convenience, we introduce $\mathbf{q} = \mathbf{k}_H$ so that $q_3 = 0$. Since the

Finally, I_1 contains the backreaction as well

as hyper-resistivity. To evaluate this term,

characteristic scale of $\langle \psi \rangle$ is much larger than that of ψ' , $k' \ll k$ in equation (B5). Thus, we expand the integrand of equation (B5) to second order in (k'/k) and exploit the isotropy and homogeneity of ψ' in the x - y plane. The latter implies equation (A5) (recall $\mathbf{q} = \mathbf{k}_H$) and also the following relations

$$\int d^3kq_jq_lq_rk_n = \int d^3kq_jq_lq_rq_n,$$

$$\int d^3kq_jq_lk_zk_z = \frac{1}{2}\delta_{jl}\int d^3kq^2k_z^2 (B.6)$$

Then, a fair amount of algebra reduces equation (B5) to

$$\begin{split} \Delta_i &= -\frac{1}{2\nu} \partial_i \langle \psi \rangle \int d^3 k \frac{k_H^2}{k^2} \overline{\psi}(\mathbf{k}) - \frac{1}{\nu} \partial_i \nabla^2 \langle \psi \rangle \\ &= -\frac{G}{2\nu} \partial_i \langle \psi \rangle - \frac{F}{\nu} \partial_i \nabla^2 \langle \psi \rangle \,. \end{split}$$

Note that there is no contribution from the first order term. By inserting equation (B7) into (B1), by dividing both sides by δt , and then by taking the limit of $\delta t \rightarrow 0$, we obtain equation (28).

Next, to derive equation (31), we multiply equation (27) by ψ and then take average to obtain the following equation:

$$\langle \psi^2(t+\delta t) \rangle - \langle \psi^2(t) \rangle - 2\eta \delta t \langle \psi(t) \nabla^2 \psi(t) \rangle =$$

where

$$J_{1} \equiv \int_{t}^{t+\delta t} dt_{1} dt_{2} \Big\{ \epsilon_{ij3} \epsilon_{lm3} \langle \partial_{j} \psi(t) \partial_{m}(t) \partial_{i} \phi_{I}(t_{1}) \partial_{l} \phi_{I}(t_{2}) \rangle + \\ J_{2} = \epsilon_{ij3} \int_{t}^{t+\delta t} dt_{1} dt_{2} \langle \psi(t) \left[\partial_{i} \phi_{0}(t_{1}) \epsilon_{lm3} \partial_{j} \left[\partial_{m} \psi(t) \partial_{l} \phi_{0}(t_{2}) \right] \right] \\ J_{3} = \int_{t}^{t+\delta t} dt_{1} \langle \psi(t) \left[\epsilon_{ij3} \partial_{j} \psi(t) \partial_{i} \phi_{I}(t_{1}) + B_{0} \partial_{z} \phi_{I}(t_{1}) \right] \rangle \equiv 0$$

where $J_{31} \equiv \epsilon_{ij3} \langle \psi(t) \partial_j \psi(t) \partial_i \phi_I(t) \rangle$ and $J_{32} \equiv B_0 \langle \psi(t) \partial_z \phi_I(t) \rangle.$

First, J_1 can easily be computed by using the correlation functions as

$$J_1 = \delta t \left[T_L(0) \left[\langle b^2 \rangle + \langle B_H \rangle^2 \right] - B_0^2 \int d^3 k_z^2 \overline{\phi}(\mathbf{I} \mathbf{k}) \mathbf{l} \right] 0$$

Next, J_2 can be computed upon substituting

$$\begin{aligned} \int_{a}^{a} d^{3}k \frac{\delta_{H}^{b} k_{2}^{b}}{\langle \psi(t) \phi(t_{1}) \rangle} &= 0, \text{ with the result} \\ (B.7) \\ J_{2} &= \delta t T_{L}(0) \left[-\langle b^{2} \rangle + \langle \psi \rangle \nabla^{2} \langle \psi \rangle \right] B.11) \end{aligned}$$

For J_3 , one can first show $J_{31} = 0$ due to isotropy. To compute J_{32} , we substitute equation (26) and use $\langle \phi_I \rangle = 0$ to obtain

$$J_{32} = -B_0 \int d^3k_1 d^3k \exp\left\{i(\mathbf{k}_1 + \mathbf{k}_2) \cdot \mathbf{x}\right\} \frac{k_z}{\nu k_H^2 k^2} \\ \times \langle \psi'(\mathbf{k}_1) \left[B_0 k_z k_H^2 \psi'(\mathbf{k}) + i\epsilon_{ij3} \int d^3k' \psi(\mathbf{k} - \mathbf{k}')(k - \mathbf{k}') \right] \\ = -\frac{B_0}{\nu} \left[B_0 \int d^3k_1 \frac{k_{1z}^2}{k_1^2} \overline{\psi}(\mathbf{k}_1) \right] \\ J_1 + J_2 + (\mathbf{k}_1) \int d^3k d^3k_1 \exp\left\{i(\mathbf{k}_1 + \mathbf{k}_2) \cdot \mathbf{x}\right\} \frac{k_z}{k_H^2 k^2} Q_{ij} \overline{\psi}(\mathbf{k}_1)$$

where $Q_{ij} \equiv -k_{1j}(k+k_1)_i(\mathbf{k}_H + \mathbf{k}_{1H})^2 - k_{1i}(k+k_1)_j k_{1H}^2$. By using the definition of \overline{G} (see immediately after eq. [31]) and $\epsilon_{ij3}Q_{ij} = -\epsilon_{ij3}(k_H^2 + 2\mathbf{k}_H \cdot \mathbf{k}_H)k_ik_{1j}$, equation (B12) becomes

$$J_{32} = -\frac{B_0}{\nu} \left[B_0 \overline{G} - i\epsilon_{ij3} \int d^3 k' d^3 k e^{i\mathbf{k'}\cdot\mathbf{x}} \frac{k_z}{k_H^2 k^2} \left[k_H^2 + 2k_l (k'-k)_l \right] k_i (k'-k)_j \overline{\psi} (-\mathbf{k}+\mathbf{k'}) \langle \psi(\mathbf{k'}) \rangle \right]$$
$$= -\frac{B_0}{\nu} \left[B_0 \overline{G} - \epsilon_{ij3} \partial_j d^3 k' \int d^3 k e^{i\mathbf{k'}\cdot\mathbf{x}} \frac{k_z k_i}{k^2} \left[-1 + \frac{2k_l k_l'}{k_H^2} \right] \overline{\psi} (-\mathbf{k}+\mathbf{k'}) \langle \psi(\mathbf{k'}) \rangle \right]. \tag{B.13}$$

Now, since $k' \ll k$, we expand the integrand of equation (B13) to second order in k'/k, in order to show that there is no contribution from the second term in equation (B13) (to this order). Therefore, $J_{32} = -B_0^2 \overline{G}/\nu$. Inserting J_1 , J_2 , and J_3 in equation (B8), dividing by δt , and then taking the limit $\delta t \to 0$ finally yields equation (31).

REFERENCES

- Blackman, E.G. & Field, G.B. 2000, ApJ, 534, 984
- Biskamp, D. 1986, Phys. Fluids, 29, 1520
- Biskamp, D. 1993, Nonlinear Magnetohydrodynamics (Cambridge: Cambridge Univ. Press)
- Cattaneo, F & Vainshtein, S.I. 1991, ApJ, 376, L21
- Das, A & Diamond, P.H. 2000, Phys. Plasmas, 7, 170
- Diamond, P.H., Hazeltine, R D., An, Z.G., Carreras, B.A., & Hickes, H.R. 1984, Phys. Fluids, 27, 1449
- Kleva, R.G., Drake, J.F., & Waelbroeck, F.L. 1995, Phys. Plasmas, 2, 23
- Forbes, T., & Priest, E. 1983, J. Geophys. Res., 88, 863
- Goldreich, P. & Sridhar, S. 1994, ApJ, 432, 612
- Goldreich, P. & Sridhar, S. 1995, ApJ, 438, 763

- Goldreich, P. & Sridhar, S. 1997, ApJ, 485, 680
- Gruzinov, A.V., & Diamond, P.H. 1994, Phys. Rev. Lett., 72, 1651
- Ji, H., Yamada, S.H., & Kulsrud, R. 1998, Phys. Rev. Lett., 80, 3256
- Kim, E. 1999, Phys. Lett. A, 259, 232
- Kulsrud, R.M. 2000, Astro-ph/0007075
- Lazarian, A. & Vishniac, E. 1999, ApJ, 517, 700
- Matthaeus, W.H. & Lamkin, S.L. 1986, Phys. Fluids, 29, 2513
- Parker, E.N. 1957, J. Geophys. Res. 62, 509
- Parker, E.N. 1979, Cosmical magnetic fields (Oxford: Oxford University Press)
- Petschek, H.E. 1964, Physics of Solar Flares, AAS-NASA symposium (NASA SP-5), ed. W.N. Weiss (Greenbelt, MD:NASA), 425
- Priest, E. 1984, in Space and Laboratory Plasmas, edited by E. Hones, Jr. (American Geophysics Union, Washington, DC), p.

- Strauss, H.R. 1976, Phys. Fluids, 19, 134
- Strauss, H.R. 1988, ApJ, 326, 412

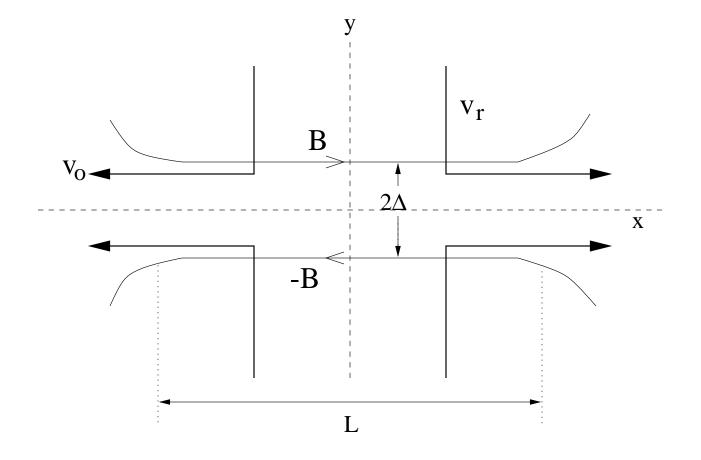
Sweet, P.A. 1958, in IAU Symp. 6, Electromagnetic Phenomena in Cosmical Plasmas, ed. B. Lehnert(New York: Cambridge Univ. Press), 123

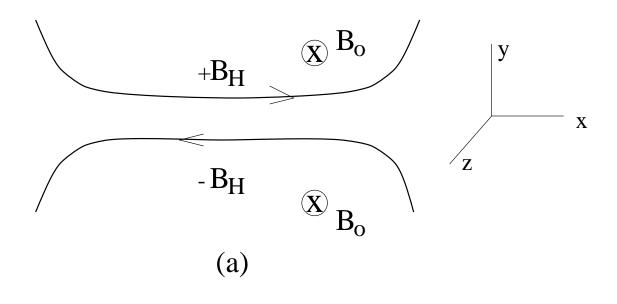
- Vasyliunas, V. 1975, Rev. Geophys. Space Phys., 13, 303
- Wang, X, Ma, Z. W., & Bhattacharjee A. 1996, Phys. Plasmas, 3, 2129

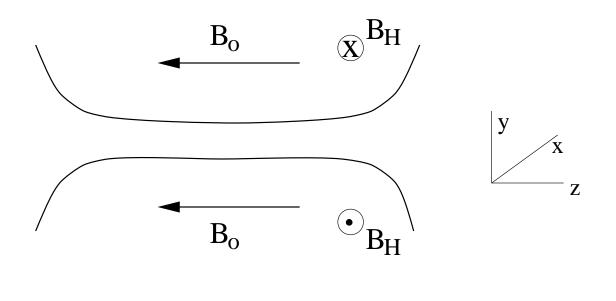
This manuscript was prepared with the AAS $\mbox{LAT}_{\mbox{E}} X$ macros v5.0.

Fig. 1.— Sweet–Parker 2D slab configuration. Δ and L are the thickness and length of the current sheet; $\pm \mathbf{B}$ are reconnecting magnetic fields; v_r and v_0 are inflow (reconnection) and outflow velocities.

Fig. 2.— Configuration in 3D RMHD. \mathbf{B}_0 is a strong axial magnetic field pointing in the zdirection, and $\pm \mathbf{B}_H$ are reconnecting (large– scale) magnetic fields in the x-y plane. Panel (a) shows the projection in the x-y plane, and Panel (b) in the y-z plane.







(b)