Ultra-compact dwarf galaxies: a new class of compact stellar system discovered in the Fornax Cluster

Michael Drinkwater

School of Physics, University of Melbourne, Victoria 3010, Australia

Kenji Bekki, Warrick Couch

School of Physics, Univ. of New South Wales, Sydney 2052, Australia

Steve Phillipps

Department of Physics, University of Bristol, Bristol BS8 1TL, UK

Bryn Jones

School of Physics, University of Nottingham, Nottingham NG7 2RD, UK

Michael Gregg

Department of Physics, University of California, Davis, CA 95616, USA

Abstract. We have used the 2dF spectrograph on the Anglo-Australian Telescope to obtain a complete spectroscopic sample of all objects in the magnitude range, $16.5 < b_J < 19.8$, regardless of morphology, in an area centred on the Fornax Cluster of galaxies. Among the unresolved targets are five objects which are members of the Fornax Cluster. They are extremely compact stellar systems with scale lengths less than 40 parsecs. These ultra-compact dwarfs are unlike any known type of stellar system, being more compact and significantly less luminous than other compact dwarf galaxies, yet much brighter than any globular cluster.

1. The Fornax Cluster Spectroscopic Survey

Our 2dF Fornax Cluster Spectroscopic Survey (FCSS; Drinkwater et al. 2000a) was designed to make the most complete census possible of low-luminosity galaxies in the Fornax Cluster. Having shown (Drinkwater & Gregg 1998) that compact, high surface brightness dwarf cluster galaxies were missed in previous work, we took the unusual step of observing all objects in each 2dF field, both resolved ("galaxies") and unresolved ("stars"). In this way we avoided any morphological bias as to what a cluster galaxy should look like. Observing the "stars" in each field greatly increases the number of targets: over 50% of objects with $16.5 < b_J < 19.8$ are stars. However the flexibility of 2dF means this only led to a small increase in total observing time as we scheduled the stars at times when we could not usefully observe galaxies, such as twilight or through cloud.




Figure 1. R-band UKST image of the central 1 degree region of the Fornax Cluster. The positions of the UCDs are shown by squares.

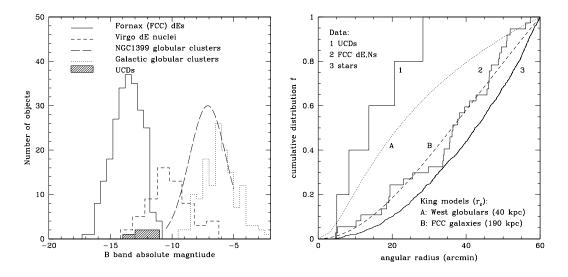


Figure 2. Left: Absolute magnitude distribution of UCDs compared to Fornax Cluster dEs (FCC, Ferguson 1989), the nuclei of Virgo Cluster dE,Ns (Binggeli & Cameron 1991), a fit to globular clusters around NGC 1399 (Bridges et al. 1991) and Galactic globular clusters (Harris 1996). Right: Cumulative radial distribution of the new compact objects compared to the predicted distribution for intra-cluster globular clusters (West et al. 1995) and the profile fit to the distribution of all FCC members. Also shown is the distribution of all nucleated dwarfs in the FCC and the stars observed in our survey.

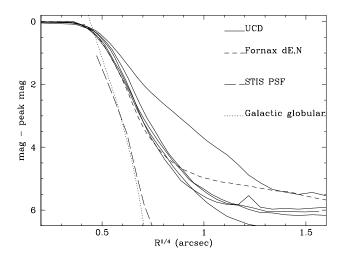
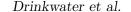


Figure 3. Radial profiles of the UCDs measured with STIS compared to the centre of a nucleated dwarf elliptical galaxy in the Fornax cluster measured with the same setup. The profiles are all normalised to their peak intensity. Also shown are the instrumental PSF from the STIS manual and the profile of a galactic globular cluster scaled to the distance of Fornax but not convolved with the PSF.

2. Properties of Ultra-compact Dwarfs

The highlight of our results to date has been the discovery of a new population of Fornax Cluster dwarf galaxies so compact they were previously mistaken for Galactic stars (Drinkwater et al. 2000b). The locations of these objects in the cluster is shown in Fig. 1. The 2dF discovery spectra of these compact objects show them to be old stellar systems—no Balmer lines are detected—but we await higher resolution spectra for more detailed classifications. These "ultracompact dwarf" (UCD) galaxies are unlike any known type of stellar system. They are smaller and more concentrated than any known dwarf galaxy, but are 2-3 magnitudes more luminous than the largest Galactic globular clusters. Their luminosities are compared with other stellar systems in Fig. 2(a). The only known objects they resemble both in luminosity and morphology are the nuclei of nucleated dwarf elliptical galaxies, but without any surrounding low surface brightness envelope. The radial distribution of the UCDs given in Fig. 2(b) shows that they are concentrated to the centre of the cluster, much more than the general population of cluster galaxies or even the nucleated dwarfs. The only distribution on the Figure that resembles that of the UCDs is that proposed for globular clusters formed in situ in the intra-cluster medium as suggested by West et al. (1995).

We have obtained high-resolution images of the UCDs with the STIS instrument on the *Hubble Space Telescope* (HST) to measure their sizes. From a preliminary analysis of our HST data we have calculated radial profiles of the UCDs shown in Fig. 3. Four of the UCDs and a dE,N nucleus we observed for comparison all have very similar profiles: they are resolved by STIS with



4

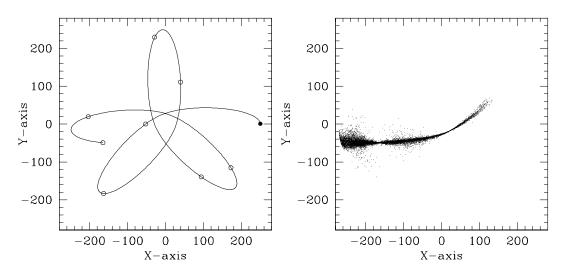


Figure 4. Numerical simulation of the formation of a UCD by tidal stripping of a nucleated dwarf elliptical in an orbit passing close to the central cluster galaxy NGC 1399 (see Bekki et al. 2001 for details). Left: The orbit of the simulated dwarf around NGC 1399 (at the origin; the scale is in units of 0.8 kpc, so the frame is 450 kpc across). The filled circle represents the initial position of the dwarf and the orbital evolution is indicated by open circles indicating successive time intervals of 4.7×10^8 yr. Right: the final mass distribution of the dwarf galaxy at a time of 3.8 Gyr. Owing to the strong tidal field of NGC 1399, the dwarf is greatly stretched and most of the outer stellar component of the dwarf is tidally stripped away. The core of the dwarf, however, remains intact.

FWHM=11–16 pc and de Vaucouleurs effective radii of $R_e \approx 10$ pc. One of the UCDs (number 3; see Fig. 1) is larger than the rest (FWHM=17 pc, $R_e \approx 300$ pc). The UCDs are all significantly larger than globular clusters, but they do have similar physical sizes and profiles to the dwarf elliptical nucleus we observed (except for number 3).

3. What are Ultra-compact Dwarf galaxies?

We are considering three hypotheses to explain the nature and origin of the UCDs. First they may simply be very massive star clusters, such as the intracluster globular clusters proposed by West et al. (1995), although their luminosities remain very high, well beyond those of galactic globular clusters. Perhaps we are seeing the very high-luminosity tail of the globular cluster population associated with NGC 1399.

Our second hypothesis is that these are the stripped nuclei of dwarf galaxies. Previous studies of the very large globular cluster population associated with central cluster galaxies like NCG 1399 in the Fornax Cluster have invoked tidal stripping of dwarf galaxies to explain the globular cluster populations. This process was simulated in some detail by Bassino et al. (1994) who predicted the

formation of even larger remnants that might resemble the UCDs. We have performed numerical simulations of tidal stripping of nucleated dwarf galaxies in close orbits around the central galaxy of the cluster, NGC 1399 (Bekki, Couch & Drinkwater 2001). The simulations show that this process is a feasible mechanism for the formation of UCDs. The result of one simulation is shown in Fig. 4. The simulations show that dwarfs in close orbits around NGC 1399 can have their outer stellar envelopes removed in a few orbits (a few Gyr), leaving just the nuclei which we have shown are of similar size to the UCDs.

Finally they may represent an entirely new type of compact galaxy. In this case they mmight be miniature compact ellipticals (like M32). The main test we plan of these different hypotheses is to measure the internal dynamics of the UCDs using high-resolution VLT spectra to measure their velocity dispersions. We will combine these with our HST measurements of their sizes to make estimates of their virial masses and hence their mass-to-light ratios (M/L). We would expect star clusters to have low M/L values, whereas compact galaxies would have higher M/L values, if we assume that they have some dark matter content—there is still no clear prediction on the existence of dark matter halos at these low mass limits.

Acknowledgments. This project has only been possible thanks to the superb performance of the 2dF facility, for which we wish to thank the many staff of the Anglo-Australian Observatory involved in its support. We also acknowledge the assistance of our colleagues in the FCSS team. Their names can be found on our web site at http://astro.ph.unimelb.edu.au/data/ where we also provide public access to the data from our first field.

References

Bassino, L.P., Muzzio, J.C., Rabolli, M. 1994, ApJ, 431, 634

Bekki K., Couch W.J., Drinkwater M.J., 2001, ApJ, 522, L105

Binggeli, B., Cameron, L.M., 1991, A&A, 252, 27

Bridges, T.J., Hanes, D.A., Harris, W.E., 1991, AJ, 101, 469

Drinkwater, M.J., Gregg, M.D., 1998, MNRAS, 296, L15

Drinkwater M.J., et al. 2000a, A&A, 355, 900

Drinkwater M.J., Jones, J.B., Gregg, M.D., Phillipps, S., 2000b, PASA, 17, 227

Ferguson H.C., 1989, AJ, 98, 367

Harris, W.E., 1996, AJ, 112, 1487

West, M.J., Cote, P., Jones, C., Forman, W., Marzke, R.O. 1995 ApJ 453 L77