A phenomenological theory giving the full statistics of the position of fluctuating pulled fronts

E. Brunet, B. Derrida, A. H. Mueller, and S. Munier^{3,4}

¹Laboratoire de Physique Statistique, École Normale Supérieure, 24 rue Lhomond, 75231 Paris cedex 05, France

²Department of Physics, Columbia University, New York, NY 10027, USA

³Centre de Physique Théorique, Unité mixte de recherche du CNRS (UMR 7644), École Polytechnique, 91128 Palaiseau, France

⁴Dipartimento di Fisica, Università di Firenze, via Sansone 1, 50019 Sesto F., Florence, Italy.

(Dated: July 11, 2018)

We propose a phenomenological description for the effect of a weak noise on the position of a front described by the Fisher-Kolmogorov-Petrovsky-Piscounov equation or any other travelling wave equation in the same class. Our scenario is based on four hypotheses on the relevant mechanism for the diffusion of the front. Our parameter-free analytical predictions for the velocity of the front, its diffusion constant and higher cumulants of its position agree with numerical simulations.

I. INTRODUCTION

The Fisher Kolmogorov-Petrovsky-Piscounov (FKPP) equation [1]

$$\partial_t h = \partial_x^2 h + h - h^2, \tag{1}$$

describes how a stable phase $(h(x,t) = 1 \text{ for } x \to -\infty)$ invades an unstable phase $(h(x,t) = 0 \text{ for } x \to +\infty)$ and how the front between these two phases builds up and travels [2]. This equation was first introduced in a problem of genetics, but equations similar to (1) appear in much broader contexts like reaction-diffusion problems[3, 4], optimization[5], disordered systems[6, 7] and even particle physics [8, 9, 10]. A remarkable example is the problem of the high energy scattering of a projectile consisting of a small color dipole on a target in the framework of quantum chromodynamics (QCD): in Ref. [8] it was recognized that the Balitsky-Kovchegov (BK) equation [9], a mean field equation for high energy scattering in QCD, is in the same class as the FKPP equation with h being the scattering amplitude, t the rapidity of the scattering and x the logarithm of the inverse projectile

It is well known[2, 11] that equations like (1) have a family of travelling wave solution of the form h(x,t) = h(z) with z = x - vt. There is a relation between the exponential decay of each solution $(h(z) \sim \exp(-\gamma z))$ for large z) and its velocity: $v = v(\gamma)$. For example, $v(\gamma) = \gamma + 1/\gamma$ for the FKPP equation (1). Other front equations would give different expressions of $v(\gamma)$. See, for example, section IV, or Refs. [12, 13].

If one starts with a steep enough initial condition, the front converges to the travelling wave with the minimal velocity. Therefore

$$v_{\text{deterministic}} = \min_{\gamma} v(\gamma) = v(\gamma_0) \text{ where } v'(\gamma_0) = 0,$$

$$h_{\text{deterministic}}(z) \approx Aze^{-\gamma_0 z}$$
. (2)

(The multiplicative factor z in $h_{\text{deterministic}}$ is present only for this slowest moving solution.)

There is a large class (the FKPP class) of equations describing the propagation of a front into an unstable state

which select the minimal velocity, as described by (2). (There exist also equations, called "pushed" or "type II" for which the velocity selected by the front is not the slowest one. The properties of these fronts are quite different[2, 14] from the properties of (1), and we will not consider them in the present paper.)

Deterministic front equations such as (1) usually occur as the limit of a stochastic reaction-diffusion model [15] when the number of particles (or bacterias, or reactants) involved becomes infinite. In a physical situation, all numbers remain finite and a small noise term should be added to (1) to represent the fluctuations at the microscopic scale. One might write, for instance[16],

$$\partial_t h = \partial_x^2 h + h - h^2 + \sqrt{h(1-h)/N} \, \eta(x,t), \quad (3)$$

where $\eta(x,t)$ is a normalized Gaussian white noise and N is the number of particles involved.

The effect of such a noise is to make the shape of the travelling wave fluctuate in time[4]. It affects also its velocity and makes the front diffuse[2, 15, 17].

For a chemical problem, N might be of the order of the Avogadro number and one could think that such a small noise term should give small corrections, of order $1/\sqrt{N}$, to the shape and position of the front. However, because the front motion is extremely sensitive to small fluctuations in the region where $h \simeq 1/N$, this is not the case. In presence of noise as in (3), the front has an exponential decay if $h(x,t) \gg 1/N$, but it vanishes much faster than this exponential in the region where h(x,t) is of order 1/N [4]. (This is obvious in a particle model, as there cannot be less than one particle at a given place.) As an approximation to understand the effect of the microscopic stochastic details of the system, it has been suggested to replace the noise term by a deterministic cutoff which makes the front vanish very quickly when $h \simeq 1/N$ [12]. For instance, for the FKPP equation (1), one way of introducing the cutoff is

$$\partial_t h = \partial_x^2 h + (h - h^2) a(Nh),$$
 with $a(r) = 1$ for $r > 1$ and $a(r) \to 0$ for $r \to 0$. (4)

In the presence of such a cutoff, the velocity and the

shape (2) become, for any equation in the FKPP class,

$$h_{\rm cutoff}(z) \approx A \frac{L}{\pi} \sin\left(\frac{\pi z}{L}\right) e^{-\gamma_0 z}$$
 where $L = \frac{1}{\gamma_0} \log N$, (5a)

$$v_{\text{cutoff}} \approx v(\gamma_0) - \frac{\pi^2 v''(\gamma_0)}{2L^2}.$$
 (5b)

(The shape (5a) is valid only in the linear region, where h is small enough for the nonlinear term h^2 to be negligible but still larger than 1/N. Note that for $z \ll L$, the shape coincides with (2). A way to interpret the sine is to say that the front moves slower than the minimal velocity $v_{\text{deterministic}} = v(\gamma_0)$ and that the decay rate becomes complex: $\gamma = \gamma_0 \pm i\pi/L$. Then, the expression of v_{cutoff} results from an expansion of $v(\gamma)$ for large $v(\gamma)$

The prediction (5) does not depend on the details of the microscopic model. It only depends on the deterministic equation and on the existence of a microscopic scale. This cutoff picture is also present in the mean field QCD context in [18], where it was introduced to avoid unitarity violating effects in the BK equation at intermediate stages of rapidity evolution. In this context, N is $1/\alpha_{\rm QCD}^2$ where $\alpha_{\rm QCD}$ is the strong coupling constant.

Extensive numerical simulations of noisy fronts have been performed over the years [3, 17], and the large correction (5b) to the velocity found in the cutoff picture seems to give the correct leading correction to the velocity of noisy fronts. (See [19] for rigorous bounds.) Being a deterministic approximation, the cutoff theory gives however no prediction for the diffusion constant of the front.

In the present paper, we develop a phenomenological description which leads to a prediction for this diffusion constant. This description tries to capture the rare relevant events which give the dominant contribution to the fluctuations in the position of the front. The prediction is that the full statistics of the front position in the noisy model depends only on the amplitude 1/N of the noise at the microscopic scale and on $v(\gamma)$, a property of the deterministic equation. For large N, all the other details of the underlying microscopic model do not contribute to the leading order. Our description leads to the following prediction for the velocity and for the diffusion constant of the front for large N:

$$v - v_{\text{cutoff}} = \pi^2 \gamma_0^3 v''(\gamma_0) \frac{3 \log \log N}{\gamma_0 \log^3 N} + \cdots$$

$$D = \pi^2 \gamma_0^3 v''(\gamma_0) \frac{\pi^2 / 3}{\gamma_0^2 \log^3 N} + \cdots$$
(6a)

Actually, our phenomenological approach also gives a prediction to the leading order for all the cumulants of the position of the front. For $n \geq 2$,

$$\frac{[n\text{-th cumulant}]}{t} = \pi^2 \gamma_0^3 v''(\gamma_0) \frac{n! \zeta(n)}{\gamma_0^n \log^3 N} + \cdots$$
 (6b)

where $\zeta(n) = \sum_{k \ge 1} k^{-n}$.

The $1/\log^3 N$ dependence of the diffusion constant was already observed in numerical simulations [17]. In the QCD context, it was proposed in [20] to identify the full QCD problem with a stochastic evolution, such as (3), and the dependence of the diffusion constant was used to suggest a new scaling law for QCD hard scattering at, perhaps, ultrahigh energies.

We do not have, at present, a mathematical proof of the results (6a) and (6b). Rather, we believe that we have identified the main effects contributing to the diffusion of the front. We present our scenario in Sec. II where we state a set of four hypotheses from which the results (6) follow. We give arguments to support these hypotheses in sections III A to III D. Finally, to check our claims, we present numerical simulations in section IV for the five first cumulants of the position of the front. These simulations match very well the predictions (6).

II. THE PICTURE AND ITS QUANTITATIVE CONSEQUENCES

To simplify the discussion, we consider, in this section, more specifically a microscopic particle model rather than a continuous stochastic model such as (3). This is merely a convenience to make our point clearer, but the discussion below could be rephrased for other models in the stochastic FKPP class.

We consider models where particles diffuse on the line and, occasionally, duplicate. If one considers, for h(x,t), the density of particles or, alternatively, the number of particles on the right of x, it is clear that it is not yet described by a front equation, because it grows exponentially fast with time; one needs to introduce a saturation rule. For instance: 1) keep the number of particles fixed by removing the leftmost particles if necessary; or 2) remove all the particles which are at a distance larger than L behind the rightmost particle; or 3) limit the density by allowing, with a small probability, that two particles meeting recombine into one single particle[4].

A. A scenario for the propagation of the front

The main picture of our phenomenological description is the following. The evolution of the front is essentially deterministic, and its typical shape and velocity are given by Eq. (5). But from time to time, a fluctuation sends a small number of particles at some distance δ ahead of the front. At first, the position of the front, determined by where most of the particles are, is only modified by a negligible amount of order 1/N by this fluctuation. However, as the system relaxes, the number of wandering particles grows exponentially and they start contributing to the position of the front. Meanwhile the bulk catches up and absorbs the wandering particles and their many offsprings; finally, the front relaxes back to its typical

shape (5a). The net effect of a fluctuation is therefore to shift the position of the front by some amount $R(\delta)$ which depends, obviously, on the size δ of the fluctuation. A useful quantity to characterize the fluctuations is the width of the front. It can easily be defined as the distance between the leading particle (where $h \approx 1/N$) and some position in the bulk of the front, for instance, where h=0.5. (Changing this reference point would change the width by a finite amount, independent of N). This width is typically of order L, where L is given by the cutoff theory (5a). During a fluctuation that sends particles at a distance δ ahead of the front, the width of the front increases quickly to $L+\delta$, and then relaxes slowly back to L.

We emphasize that, in this scenario, the effect of noise is so weak that, most of time, it can be ignored and the cutoff theory describes accurately the evolution of the front. It is only occasionally, when a rare sequence of random microscopic events sends some particles well ahead of the front that the cutoff theory is no longer valid. The way this fluctuation relaxes is, however, well described by the deterministic cutoff theory.

We shall encode this scenario in the following quantitative assumptions:

1. If we write the instantaneous fluctuating width of the front as $L + \delta$, then the probability distribution function for δ is given by

$$p(\delta) d\delta = C_1 e^{-\gamma_0 \delta} d\delta, \tag{7}$$

where C_1 is some constant. Note that we assume this form only over some relevant range of values: δ large enough (compared to 1) but much smaller than L (typically of order $\log L$). Fluctuations where δ is "too small" are frequent but do not contribute much to the front position. Fluctuations where δ is "too large" are so rare that we do not need to take them into account. Only for "moderate" values of δ do we assume the above exponential probability distribution function.

2. The long term effect of a fluctuation of size δ (assuming that there are no other fluctuations inbetween) is a shift of the front position by the quantity

$$R(\delta) = \frac{1}{\gamma_0} \log \left(1 + C_2 \frac{e^{\gamma_0 \delta}}{L^3} \right), \tag{8}$$

where C_2 is another constant.

3. The fluctuations of the position of the front are dominated by large and rare fluctuations of the shape of the front. We assume that they are rare enough that a given relevant fluctuation has enough time to relax before another one occurs.

From these three hypotheses alone, one can derive our results (6) up to a single multiplicative constant. This constant can be determined with the help of a fourth hypothesis:

4. For the aim of computing the first correction to the front velocity obtained in the cutoff theory (5), one can simply use the expression (5b) with L replaced by $L_{\rm eff}$ where

$$L_{\text{eff}} = \frac{1}{\gamma_0} \log N + \frac{3}{\gamma_0} \log \log N + \cdots$$
 (9)

It is important to appreciate that the average or typical width of the front is still L and not $L_{\rm eff}$. The latter quantity is just what should be used in (5b) to give the correct velocity.

B. How (6) follows from these hypotheses

We are now going to see how the results (6) follow from these four hypotheses.

First, we argue that the probability to observe a fluctuation of size δ during a time interval Δt can be written as $p(\delta)d\delta$ $\Delta t/\tau$, where $p(\delta)$ is the distribution (7) of the increase of the width of the front and where τ is some typical time characterizing the rate at which these fluctuations occur. Indeed, during a fluctuation of a given size, the width of the front increases to that size and then relaxes back. For a large δ , observing a front of size $L+\delta$ is very rare, but, when it happens, the most probable is that one is observing the maximum expansion of a fluctuation with a size close to δ ; the contribution from fluctuations of sizes significantly larger than δ is negligible as they are much less likely.

Second, as a fluctuation builds up at the very tip of the front where the saturation rule (see beginning of section II) can be neglected, we argue that the typical time τ introduced in the previous paragraph and the time it takes to build a fluctuation of a given size do not depend on N. (However, the relaxation time of a fluctuation depends on N as the bulk of the front is involved in the relaxation.)

Let X_t be the position of the front, δ_0 the minimal size of a fluctuation giving a relevant contribution to the position of the front and Δt a time much smaller than the time between two relevant fluctuations, but much larger than the time it takes to build up such a fluctuation and have it relax. (This is authorized by the third hypothesis.) We have

$$\begin{split} X_{t+\Delta t} &= \\ \begin{cases} X_t + v_{\text{cutoff}} \Delta t + R(\delta) & \text{proba. } \frac{\Delta t}{\tau} p(\delta) d\delta \text{ for } \delta > \delta_0, \\ X_t + v_{\text{cutoff}} \Delta t & \text{proba. } 1 - \frac{\Delta t}{\tau} \int_{\delta_0}^{\infty} p(\delta) d\delta. \end{cases} \end{split}$$

(Note that $\frac{\Delta t}{\tau} \int_{\delta_0}^{\infty} p(\delta) d\delta$ is the probability of observing a relevant fluctuation during the time Δt . By definition of Δt , this is much smaller than 1.)

One can then compute the average, denoted $\langle \cdot \rangle$, of $\exp(\lambda X_{t+\Delta t})$. One gets, for λ small enough,

$$\partial_t \log \langle e^{\lambda X_t} \rangle = \lambda v_{\text{cutoff}} + \frac{1}{\tau} \int p(\delta) \left[e^{\lambda R(\delta)} - 1 \right] d\delta.$$
 (10)

Expanding in powers of λ , one recognizes on the left-hand-side the cumulants of X_t . Therefore, one gets

$$v - v_{\text{cutoff}} = \frac{1}{\tau} \int p(\delta) R(\delta) \ d\delta,$$

$$\frac{[n\text{-th cumulant}]}{t} = \frac{1}{\tau} \int p(\delta) R^n(\delta) \ d\delta \quad \text{for } n \ge 2.$$
(11)

At this point, one can notice from the expressions of $p(\delta)$ and $R(\delta)$ that the values of δ such that $e^{\gamma_0 \delta} \gg L^3$ have a negligible contribution to the integrals giving the velocity and the cumulants. Thus appears naturally a $\delta_{\text{max}} = (3/\gamma_0) \log L$ which is exactly the effective correction to the width of the front appearing in (9).

The integrals in Eq. (11) can be evaluated, and one gets

$$\int p(\delta)R^{n}(\delta) \ d\delta = \frac{C_{1}C_{2}}{\gamma_{0}^{n+1}L^{3}} \int_{0}^{\frac{L^{3}}{C_{2}}} \log^{n} \left(1 + \frac{1}{x}\right) \ dx,$$
(12)

with $x = (L^3/C_2) \exp(-\gamma_0 \delta)$. For n = 1, this integral gives $\log(L^3/C_2)$. For $n \geq 2$, one can integrate from 0 to ∞ (the correction is at most of order $1/L^6$) and one recognizes $n!\zeta(n)$. Finally,

$$v - v_{\text{cutoff}} = \frac{C_1 C_2}{\tau \gamma_0} \frac{3 \log L}{\gamma_0 L^3},$$

$$\frac{[n\text{-th cumulant}]}{t} = \frac{C_1 C_2}{\tau \gamma_0} \frac{n! \zeta(n)}{\gamma_0^n L^3}.$$
(13)

Everything is determined up to *one* numerical constant C_1C_2/τ . As the fourth hypothesis gives the velocity, one can easily determine that constant and recover (6).

All the cumulants (except the first one) are of the same order of magnitude, as the fluctuations are due to rare big events.

III. ARGUMENTS TO SUPPORT THE HYPOTHESES

A. First hypothesis

This first hypothesis is not very surprising if one considers that $\exp(-\gamma_0 \delta)$ is the natural decay rate of the deterministic equation. A more quantitative way to understand (7) is that building up a fluctuation is an effect which is very localized at the tip of the front, where saturation effects can be neglected. We present in appendix A a calculation using this property.

Moreover, numerical simulations[21] of that probability distribution function give evidence that for large enough N, the decay is exponential with the rate γ_0 as in (7).

B. Second hypothesis

To obtain (8), we need to compute the response of the deterministic model with a cutoff (4) to a fluctuation at the tip of the front. This is a purely deterministic problem: starting with a fluctuation (*i.e.* a configuration slightly different from the stationary shape), we let the system evolve with a cutoff and relax back to its stationary shape (5a), and we would like to compute the shift in position due to this fluctuation.

Although the evolution is purely deterministic, the problem remains a difficult one. For simplicity, we discuss here the case of the FKPP equation (4). The extension to other travelling wave equations in the FKPP class is straightforward.

There are two non-linearities in (4): one is the $-h^2$ term, which is important when h is of order 1, and the other one is the cutoff term a(Nh), which is important when h is of order 1/N. Between these two points, there is a large length of order $L = \log N$ where one can neglect both non-linearities. This means that, for all practical purpose, one can simply use the linearized version of the FKPP equation for the whole front except for two small regions with a size of order 1 at both ends of the front.

Let X_t be the position of the front, and L_t its length. There are many equivalent ways of defining precisely these quantities; for instance we can take X_t such that $h(X_t,t)=10^{-5}$ and L_t such that $h(X_t+L_t,t)=\frac{1}{N}$. We expect that $X_t-v_{\text{cutoff}}\,t$ and L_t-L , which are quantities of order 1, have a relaxation time of order L^2 , as for the shape of the front.

For $X_t < x < X_t + L_t$, the problem is linear:

$$\partial_t h = \partial_x^2 h + h. \tag{14}$$

Using the Ansatz

$$h(x,t) = L_t G\left(\underbrace{\frac{x - X_t}{L_t}}_{y}, \underbrace{\frac{t}{L^2}}_{\tau}\right) e^{-(x - v_{\text{cutoff}}t)}, \quad (15)$$

with $v_{\text{cutoff}} = 2 - \frac{\pi^2}{L^2}$ (see (5b) for $v(\gamma) = \gamma + 1/\gamma$), and keeping only the dominant terms in L, the function $G(y,\tau)$ evolves according to

$$\partial_{\tau}G = \partial_{y}^{2}G + \pi^{2}G, \tag{16}$$

with the boundary conditions

$$G(0,\tau) \approx 0, \quad G(1,\tau) \approx 0.$$
 (17)

(More precisely, $G(0,\tau)$ and $G(1,\tau)$ would be non zero only at the next order in a 1/L expansion.)

The problem reduces to a diffusion problem with absorbing boundary conditions. The stationary configuration is the sine shape (5a), as expected.

If, at time t=0 the shape is different from this stationary configuration, it will relax back to it in the long time limit up to a multiplicative constant:

$$G(y, \infty) = \frac{B}{\pi} \sin(\pi y). \tag{18}$$

As the stationary shape for h(x,t) must be of the form given by (5a), we obtain, using (15) that the final shift in position is given by

$$R(\delta) = \lim_{t \to \infty} \left(X_t - v_{\text{cutoff}} t \right) = \log \frac{B}{A}.$$
 (19)

To compute the value of B, one simply needs to project the initial condition on the sine shape:

$$B = Ae^{R(\delta)} = 2\pi \int_0^1 dy \sin(\pi y) G(y, 0).$$
 (20)

We now proceed to use this expression for the perturbations we are interested in: perturbations localized near the cutoff.

We do not have a full information on the initial condition h(x,0) or, equivalently, G(y,0). However, as we expect a perturbation to grow at the very tip of the front, we expect that h(x,0) is identical to its stationary shape, except in a region of size of order $\Delta x \approx 1$ on its tip. On the scale we consider, this means that G(y,0) is perturbed over a region of size $\Delta y \approx 1/L$. In other words:

$$G(y,0) = A\left[\frac{1}{\pi}\sin(\pi y) + p(1-y)\right],$$
 (21)

where the perturbation p(y') is non-zero only for y' = 1 - y of order 1/L. Therefore, from (20),

$$e^{R(\delta)} = 1 + 2\pi \int_0^{\frac{b}{L}} dy' \ \pi y' p(y'),$$
 (22)

where b is a number of order 1 representing the extent over which a perturbation initially affects the shape of the front. $(p(y') \approx 0 \text{ if } y' > b/L.)$

The precise shape of p(y') is not known, but its amplitude can be easily understood in a stochastic particle model: if some particles are sent at a distance $\delta \ll L$ ahead of the front, h(x,t) increases by 1/N at position $x = X_t + L + \delta$. Because of the exponential factor in (15), this translates to an increase of order $p(y') \approx \exp(\delta)/L$ for the reduced shape $G(y,\tau)$. Combining everything, one finally gets

$$e^{R(\delta)} = 1 + C_2 \frac{e^{\delta}}{L^3},\tag{23}$$

where C_2 is some number of order 1 which depends on the precise shape p(y'). Expression (23) is just our second hypothesis, up to factors γ_0 which can be put back by dimensional analysis.

One consequence of the argument above is that C_2 is of order 1 compared to L. However, it gives no information about the dependence of C_2 on δ or on the shape of the fluctuation. We think that if C_2 depends on δ , it is a weak dependence that we can ignore. A simple situation where this can be checked is when δ is large: if a particle jumps sufficiently far ahead, it will start a front of its own

that will completely replace the original front. For such a front, it is well known[12, 22] that the position for large t is given at first (while the cutoff is not relevant) by $\delta + 2t - \frac{3}{2}\log t$. When the velocity $2 - \frac{3}{2t}$ matches $v_{\rm cutoff}$, that is at a time $t_0 \approx L^2$, a crossover occurs and the position becomes $R(\delta) + v_{\rm cutoff} t$. Matching the two expressions for the position at time $t = t_0$, one obtains $R(\delta) \approx \delta - \log L^3$, as predicted by (8). This indicates that, at least for large δ , the number C_2 has no δ dependence.

C. Third hypothesis

From section II and Eq. (8), the size δ of the fluctuations that contribute significantly to the diffusion of the front are such that $\exp(\gamma_0 \delta) \sim L^3$. From (7), the typical time between two such fluctuations is therefore L^3 . On the other hand, from section IIIB, the relaxation time of a fluctuation is of order L^2 . It is therefore safe to assume that a relevant fluctuation has enough time to relax before another one occurs.

D. Fourth hypothesis

The fourth hypothesis states that, to compute the shift in velocity, one should use a front width $L_{\rm eff}$ that is larger than what is predicted by the cutoff theory by an amount $\frac{3}{\gamma_0}\log\log N$. The hypothesis is plausible as this length is precisely the distance δ at which the relevant fluctuations occur: the main effect of the fluctuations would then be to increase the effective width of the front that enters the cutoff theory (5). We present in appendix B a simplified model to support this claim.

Remarkably, the front width $L_{\rm eff}$ emerges naturally in the QCD context[18].

IV. NUMERICAL SIMULATIONS

We consider here a reaction-diffusion model with saturation which was introduced in [13] as a toy model for high energy scattering in QCD. Particles are evolving in discrete time on a one-dimensional lattice. At each timestep, a particle may jump to the nearest position on the left or on the right with respective probabilities p_l and p_r , and may divide into two particles with probability λ . We also impose that each of the n(x,t) particles piled up at x at time t may die with probability $\lambda n(x,t)/N$.

Between times t and t + 1, $n_l(x,t)$ particles out of n(x,t) move to the left and $n_r(x,t)$ move to the right. Furthermore, $n_+(x,t)$ particles are replaced by their two offsprings at x, and $n_-(x,t)$ particles disappear. Hence the total variation in the number of particles on site x

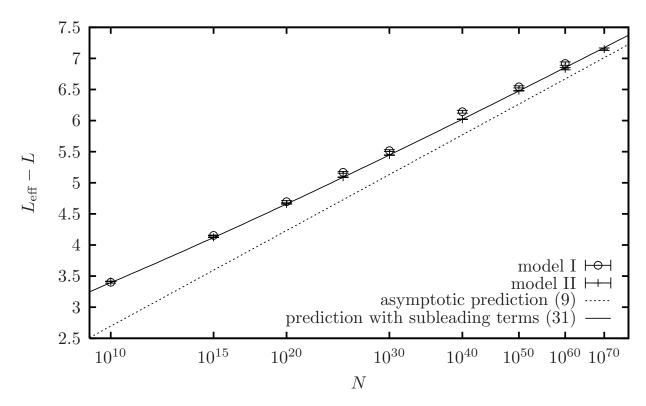


FIG. 1: Measured $L_{\rm eff}$, defined by (30), from which we have subtracted the width L in the cutoff theory, as a function of N. The dashed line represents the leading terms $3 \log \log N/\gamma_0$, see (9). The subleading terms (31) of the plain line have been determined by a fit.

reads

$$n(x,t+1) - n(x,t) = -n_l(x,t) - n_r(x,t) - n_-(x,t) + n_+(x,t) + n_l(x+1,t) + n_r(x-1,t).$$
(24a)

The numbers describing a timestep at position x have a multinomial distribution:

$$P(\{n_l, n_r, n_+, n_-\}) = \frac{n!}{n_l! n_r! n_+! n_-! \Delta n!} p_l^{n_l} p_r^{n_r}$$
$$\lambda^{n_+} (\lambda n/N)^{n_-} (1 - p_l - p_r - \lambda - \lambda n/N)^{\Delta n}, \quad (24b)$$

where $\Delta n = n - n_l - n_r - n_+ - n_-$, and all quantities in the previous equation are understood at site x and time t. The mean evolution of $u \equiv n/N$ in one step of time reads

$$\langle u(x,t+1)|\{u(x,t)\}\rangle = u(x,t) + p_l[u(x+1,t) - u(x,t)] + p_r[u(x-1,t) - u(x,t)] + \lambda u(x,t)[1 - u(x,t)].$$
 (25)

When N is infinitely large, one can replace the u's in (25) by their averages. One obtains then a deterministic front equation in the FKPP class with

$$v(\gamma) = \frac{1}{\gamma} \log \left(1 + \lambda + p_l(e^{-\gamma} - 1) + p_r(e^{\gamma} - 1) \right), \quad (26)$$

and γ_0 is defined by $v'(\gamma_0) = 0$, see (2).

For the purpose of our numerical study, we set

$$p_l = p_r = 0.1$$
 and $\lambda = 0.2$. (27)

From (26), this choice leads to

$$\gamma_0 = 1.3521 \cdots, \quad v(\gamma_0) = 0.25538 \cdots,
v''(\gamma_0) = 0.16773 \cdots.$$
(28)

Predictions for all cumulants of the position of the front are obtained by replacing the values of these parameters in (6).

Technically, in order to be able to go to very large values of N, we replace the full stochastic model by its deterministic mean field approximation $u \to \langle u \rangle$, where $\langle u \rangle$ is given by Eq. (25), in all bins in which the number of particles is larger than 10^3 (that is, in the bulk of the front). Whenever the number of particles is smaller, we use the full stochastic evolution (24). We add an appropriate boundary condition on the interface between the bins described by the deterministic equation and the bins described by the stochastic equation so that the flux of particles is conserved[23]. This setup will be called "model I". Eventually, we shall use the mean field approximation everywhere except in the rightmost bin (model II): at each time step, a new bin is filled immediately on the right of the rightmost nonempty site with a number of particles given by a Poisson law of average $\theta = N\langle u(x,t+1)|\{u(x,t)\}\rangle$. In the context of a slightly

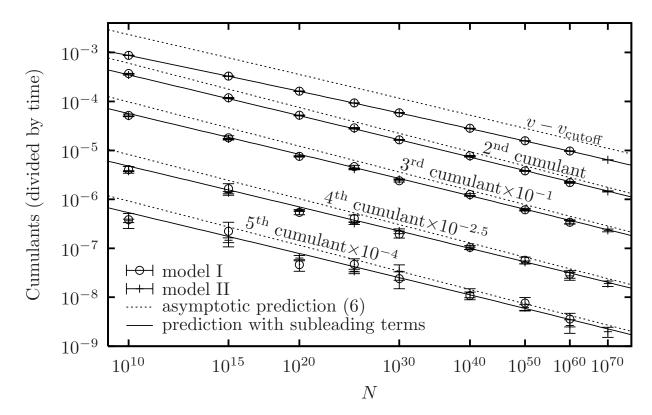


FIG. 2: From top to bottom, the correction to the velocity given by the cutoff theory and the cumulants of orders 2 to 5 of the position of the front in the stochastic model. The numerical data are compared to our parameter-free analytical predictions (6), represented by the dashed line. The subleading terms of the plain lines are numerically the same as in figure 1; no further fit has been performed for the present figure.

different model in the same universality class [17], this last approximation was shown numerically to give indistinguishable results from those obtained with the full stochastic version of the model, as far as the front velocity and its diffusion constant were concerned. We shall confirm this observation here.

We define the position of the front at time t by

$$X_t = \sum_{x=0}^{\infty} u(x,t). \tag{29}$$

We start at time t=0 from the initial condition u(x,0)=1 for $x\leq 0$ and u(x,0)=0 for x>0. We evolve it up to time $t=\log^2 N$ to get rid of subasymptotic effects related to the building of the asymptotic shape of the front, and we measure the mean velocity between times $\log^2 N$ and $16\times\log^2 N$. For model I (many stochastic bins), we average the results over 10^4 such realizations. For model II (only one stochastic bin), we generate 10^5 such realizations for $N\leq 10^{50}$ and 10^4 realizations for $N>10^{50}$. In all our simulations, models I and II give numerically indistinguishable results for the values of N where both models were simulated, as can be seen on the figures (results for model I are represented by a circle and for model II by a cross).

First, we check that the effective width of the front is L_{eff} given by Eq. (9). We extract the latter from the

measured mean velocity v using the formula

$$L_{\text{eff}} = \pi \sqrt{\frac{v''(\gamma_0)}{2(v(\gamma_0) - v)}} . \tag{30}$$

We subtract from L_{eff} the width of the front obtained in the cutoff theory $L = (\log N)/\gamma_0$, and compare the numerical result with the analytical formula

$$L_{\text{eff}} - L = \frac{3\log(\log N)}{\gamma_0} + c + d\frac{\log(\log N)}{\log N} \ . \tag{31}$$

The first term in the r.h.s. is suggested by our fourth assumption (see Eq. (9)). We have added two subleading terms which go beyond our theory: a constant term, and a term that vanishes at large N. The latter are naturally expected to be the next terms in the asymptotic expansion for large N. We include them in this numerical analysis because in the range of N in which we are able to perform our numerical simulations, they may still bring a significant contribution.

We fit (31) to the numerical data obtained in the framework of model II, restricting ourselves to values of N larger than 10^{30} . In the fit, each data point is weighted by the statistical dispersion of its value in our sample of data. We obtain a determination of the values of the free parameters $c = -4.26 \pm 0.01$ and $d = 5.12 \pm 0.27$, with a

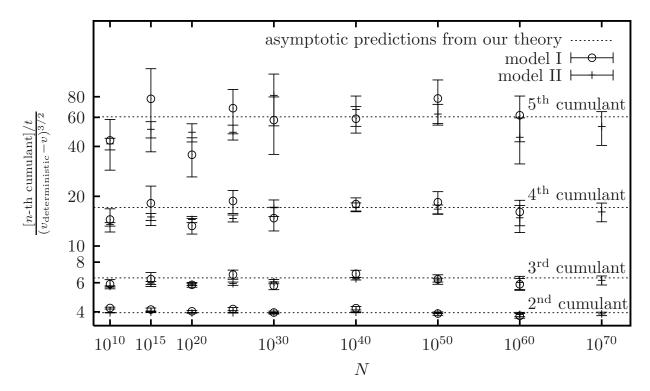


FIG. 3: The ratio of cumulants 2 to 5 divided by the correction to the velocity to the power 3/2. The dashed lines are the analytical prediction assuming only the cutoff theory (5b) for the velocity and the prediction (6) for the cumulants.

good quality of the fit ($\chi^2/d.o.f \sim 1.15$). The numerical data together with the theoretical predictions are shown in figure 1. We see a clear convergence of the data to the predicted asymptotics at large N (dotted line in the figure), but subleading corrections that we have accounted for phenomenologically here are sizable over the whole range of N.

We now turn to the higher order cumulants. Our numerical data is shown in figure 2 together with the analytical predictions obtained from (6) (dotted lines in the figure). We see that the numerical simulations get very close to the analytical predictions at large N. However, like in the case of $L_{\rm eff}$, higher order corrections are presumably still important for the lowest values of N displayed on the plot.

We try to account for these corrections by replacing the factor $(\log N)/\gamma_0 = L$ in the denominator of the expression for the cumulants in Eq. (6) by the Ansatz for $L_{\rm eff}$ given in (31), without retuning the parameters. The results are shown in figure 2 (full lines), and are in excellent agreement with the numerical data over the whole range of N. We could also have refitted the parameters c and d for each cumulant separately, as, a priori, they are not predicted by our theory. We observe that this is not required by our data.

This last observation suggests that all the cumulants can be computed, with a good accuracy, with the effective width $L_{\rm eff}$ as the only parameter. We check this on figure 3, which represents the ratio of the n-th cumulant (divided by time) by the correction to the velocity

 $v_{\rm deterministic} - v$ to the power 3/2. If one supposes that the correction to the velocity varies like $1/L_{\rm eff}^2$ and the cumulants like $1/L_{\rm eff}^3$ for some effective width $L_{\rm eff}$, this width disappears from the ratio plotted and one can compare the numerical results to our analytical prediction with no free parameter or unknown subleading terms. Within statistical error, the data seem to agree for N large enough with our prediction, suggesting that, indeed, all the cumulants can be described with a good accuracy with only the effective width $L_{\rm eff}$.

Simulations, not shown here, for the model introduced in [17] support also our predictions (6).

V. CONCLUSION

The main idea that we have put forward in the present work is that all the fluctuations of the front position, and in particular the diffusion constant, are dominated by large but rare fluctuations at the tip of the front.

Under some more precise assumptions (hypotheses of section II) on these fluctuations, we were able to obtain explicit expressions (6) of the cumulants of the position of the front. We checked these predictions in our numerical simulations of section IV. In section III, we gave some arguments in support of the four hypotheses of section II. None of these arguments can be regarded as a mathematical derivation, and we can imagine that some details, such as the precise shape of the distribution of fluctuations (7) or the explicit expression (8), could be

slightly modified by a more precise analysis. We believe however, given the good agreement of the predictions (6) with the numerical simulations, that our picture is very close, if not identical, to the actual behavior of the front for large values of N.

To conclude, we would like to point out the remarkable similarity between the predictions (6) and the exact results obtained recently [24] in the context of directed polymers. Basically, the results of [24] are the same, mutatis mutandis as our present results (6), for all the cumulants. The only significant change is that the $3 \log \log N$ for the velocity and the $1/\log^3 N$ dependence for all the cumulants in (6) corresponds, in [24], to a $\log \log N$ for the velocity and a $1/\log N$ for all the cumulants [24, Eq. (23) with $L = \log N$. The term $L + \log L$ in the velocity corresponds to v_{cutoff} , see Eq. (28)]. What is interesting is that our scenario of section II for FKPP fronts applies also for the system studied in [24]: Indeed, the fluctuations of the position are mainly due to the rare big events taking place at the tip of the "front", [24, last paragraph before conclusion, the position of the rightmost particle is given by (7) [24, Eq. (32) with $\delta = -\log q$ and $X_t = \log B_t$], the effect of a large fluctuation can be written as (8) with the L^3 term replaced by L [24, the log of (34) can be written as $X_{t+1} - X_t = L + \log L + R(\delta)$, relevant fluctuation (of size $\log L$ instead of $3\log L$) appears every L timesteps (instead of every L^3 timesteps) and the relaxation time is 1 instead of L^2 . This similarity may add a further piece of evidence for our results.

This work was partially supported by the US Department of Energy.

APPENDIX A: LIMIT $N \to \infty$

In this appendix, we try to provide an argument for the exponential decay (7) of the distribution for the width of the front. To this aim, we consider a very simple model of reaction-diffusion: particles diffuse on the line and during each time interval dt, each particle duplicates with a probability dt. The motions of all the particles are uncorrelated.

If one added a saturation rule as described at the beginning of section II, the density of particles (or the number of particles on the right of x, depending on the precise saturation rule) would be described by a stochastic FKPP equation. However, the saturation affects only the motion of particles in the bulk of the front, where the density is high. As the fluctuations develop in the low density region, it is reasonable to assume that the distribution of the size of the fluctuations are well described by the model without any saturation.

For this model without saturation, let $P_t(x)$ the probability that, at time t, no particles are present on the right of x given that, at t = 0, there is a single particle at the origin: $P_0(x) = \theta(x)$. During the first "time step" dt, the only particle in the system moves by a quantity $\eta \sqrt{dt}$

where η is a Gaussian number of variance 2, and duplicates with a probability dt. If it duplicates, the probability $P_{t+dt}(x)$ is the probability that the offsprings of both particles are on the left of x. As the particles have uncorrelated motion, this is the product of the probabilities for each offspring. Finally, one gets[25]

$$P_{t+dt}(x) = \left\langle P_t(x - \eta \sqrt{dt})(1 - dt) + P_t^2(x - \eta \sqrt{dt})dt \right\rangle,$$

where the average is on η . After simplification,

$$\partial_t P = \partial_x^2 P - P + P^2. \tag{A1}$$

One notices that $1-P_t(x)$ is solution of the deterministic FKPP equation (1). Therefore, for large t and x, [2, 12, 22]

$$1 - P_t(x) \sim ze^{-z - \frac{z^2}{4t}}$$
 for $z = x - 2t + \frac{3}{2}\log t$.

Let $Q_t(x)$ be the probability that there are no particles on the right of x when the initial condition is a given density of particles $\rho_0(x)$. Using the fact that all the particles are independent, one gets easily

$$Q_t(x) = \exp\left[-\int dy \ \rho_0(y) \left(1 - P_t(x - y)\right)\right]. \quad (A2)$$

 $\rho_0(y)$ needs to reproduce the shape of the front seen from the tip. Starting from (5a), we write $\rho(y) = Nh_{\rm cutoff}(L+y)$ and take the large N limit. One gets $\rho_0(y) = -y \exp(-y)$ for y < 0 and $\rho_0(y) = 0$ for y > 0. Evaluating the integral in (A2), one gets, for large t and $x - 2t \ll \sqrt{t}$,

$$Q_t(x) \approx \exp\left[-Ce^{-(x-2t)}\right].$$
 (A3)

(Notice how the $(3/2) \log t$ factor canceled out). The probability distribution function of the rightmost particle is clearly $\partial_x Q_t(x)$. We see that in this stochastic model, the front moves at a deterministic velocity equal to 2 and that the position of the rightmost particle around the position of the front is given by a Gumbel distribution.

The distribution (A3) gives our first hypothesis (7) for large fluctuations ($\delta = x - 2t \gg 1$). Our attempts to check numerically (A3) by simulating fronts with a large but finite number of particles confirmed this exponential decay for large δ , but showed some discrepancy for $\delta < 0$, which we do not understand. This, however, does not affect the hypothesis (7).

APPENDIX B: MOVING WALL

We consider again the reaction-diffusion model introduced in appendix A. As we said, one needs to add a saturation effect to obtain a propagating front equation for the density, but doing so introduces correlations in the motions of the particles that make the model hard to solve. In this appendix, we introduce an approximate way of adding a saturation effect which does not introduce any such correlation.

In a real front, the tip is subject to huge fluctuations happening on short time scales. On the other hand, the bulk of the front moves smoothly and adjusts very slowly to the fluctuations happening at the tip. Therefore, we believe that, for times not too large, it is a reasonable approximation to assume that the bulk of the front moves at a constant velocity.

To implement this idea, our model is the following: a wall starting at the origin is moving to the right at a constant velocity v. Particles are present on the right of the wall. The particles are evolving as in appendix A, except that whenever a particle crosses the wall, it is removed.

We first consider a single particle starting at a distance z of the wall. After a time t, either all the offsprings of this particle have been caught by the wall, or some have survived. We want to compute the probability $E_t(z)$ that all the particles have been caught at time t. The original particle, after a time dt, is at a distance $z - vdt + \eta \sqrt{dt}$ from the wall, and it might have duplicated with probability dt. Using the same method as in appendix A, one gets

$$\partial_t E_t = \partial_z^2 E_t - v \partial_z E_t - E_t + E_t^2. \tag{B1}$$

with the conditions

$$E_0(z) = 0 \text{ for } z > 0 \text{ and } E_t(z) = 1 \text{ for } z < 0.$$
 (B2)

In the long time limit, $E_t(z)$ converges to the station-

ary solution $E_{\infty}(z)$, and one recognizes that h(z) = $1-E_{\infty}(-z)$ is the stationary solution of the FKPP equation (1) if z = x - vt. In other words, $1 - E_{\infty}(-z)$ is the shape of a travelling front. As this shape reaches 0 for z = 0, it must be a front with a sine arch and a velocity v smaller than 2, as in (5). So if v < 2, the probability $1 - E_{\infty}(-z)$ is the shape of the front with a

$$1 - E(z) \sim Le^{-L} \sin\left(\pi \frac{z}{L}\right) e^z$$
 where $v = 2 - \frac{\pi^2}{L^2}$. (B3)

(The extra factor e^{-L} comes from the fact that z = 0is the tip of the front in (B3) while it is the bulk of the front in (5a). If v > 2, all the particles eventually die and $E_t(z)$ converges to 1.)

If one starts with a density $\rho(z)$ of particles at time t=0, the probability E_t^* that everybody dies is given, similarly to (A2), by

$$E_t^* = \exp\left[-\int_0^{+\infty} dz \ \rho(z) \left(1 - E_t(z)\right)\right]. \tag{B4}$$

We consider, as an initial condition, the situation in the real front with $\rho(z) = Nh(z) \sim NL\sin(\pi z/L)\exp(-z)$ for z < L as in (5a). One gets, for long times,

$$E_t^* \to \exp\left[-CNL^3e^{-L}\right]. \tag{B5}$$
 We see that the system survives if

$$NL^3e^{-L} \gtrsim 1$$
 or $L \lesssim \log N + 3\log\log N$, (B6)

which, given $\gamma_0 = 1$, is exactly (9).

- [1] R. A. Fisher, Annals of Eugenics 7, 355 (1937); A. Kolmogorov, I. Petrovsky, and N. Piscounov, Bull. Univ. État Moscou, A 1, 1 (1937).
- [2] W. van Saarloos, Phys. Rep. 386, 29 (2003).
- [3] L. Pechenik and H. Levine, Phys. Rev. E **59**, 3893 (1999).
- [4] C. R. Doering, C. Mueller, and P. Smereka, Physica A **325**, 243 (2003).
- [5] S. N. Majumdar and P. L. Krapivsky, Phys. A 318, 161
- [6] B. Derrida and H. Spohn, J. Stat. Phys. 51, 817 (1988).
- [7] D. Carpentier and P. Le Doussal, Nucl. Phys. B 588, 531
- [8] S. Munier and R. Peschanski, Phys. Rev. Lett. 91, 232001
- [9] I. Balitsky, Nucl. Phys. B **463**, 99 (1996); Y. V. Kovchegov, Phys. Rev. D 60, 034008 (1999); Phys. Rev. D **61**, 074018 (2000).
- [10] C. Marquet, R. Peschanski, and G. Soyez, Nucl. Phys. A **756**, 399 (2005).
- [11] D. G. Aronson and H. F. Weinberger, Lecture Notes in Mathematics **446**, 5 (1975).
- [12] É. Brunet and B. Derrida, Phys. Rev. E **56**, 2597 (1997).
- [13] R. Enberg, K. Golec-Biernat, and S. Munier, Phys. Rev. D **72**, 074021 (2005).

- [14] D. A. Kessler, Z. Ner, and L. M. Sander, Phys. Rev. E **58**, 107 (1998).
- [15] D. Panja, Phys. Rev. E 68, 065202(R) (2003); Phys. Rep. 393, 87 (2004).
- [16] C. Mueller and R. B. Sowers, J. Funct. Anal. 128, 439
- [17] É. Brunet and B. Derrida, Computer Physics Communications 121–122, 376 (1999); J. Stat. Phys. 103, 269
- [18] A. H. Mueller and A. I. Shoshi, Nucl. Phys. B 692, 175 (2004).
- [19] J. G. Colon and C. R. Doering, J. Stat. Phys. 120, 421
- [20] E. Iancu, A. H. Mueller, and S. Munier, Phys. Lett. B **606**, 342 (2005).
- [21] E. Moro, private discussion.
- [22] M. D. Bramson, Mem. Am. Math. Soc. 44 (1983).
- [23] E. Moro, Phys. Rev. E 69, 060101(R) (2004); Phys. Rev. E **70**, 045102(R) (2004).
- [24] É. Brunet and B. Derrida, Phys. Rev. E **70**, 016106
- [25] H. P. McKean, Comm. Pure Appl. Math. 28, 323 (1975).