HERWIG 6.5: an event generator for Hadron Emission Reactions With Interfering Gluons (including supersymmetric processes)*

Gennaro Corcella

Max-Planck-Institut für Physik, Werner-Heisenberg-Institut, Munich E-mail: corcella@mppmu.mpg.de

Ian G. Knowles

Department of Physics and Astronomy, University of Edinburgh, UK E-mail: knowles@supanet.com

Giuseppe Marchesini

Dipartimento di Fisica, Università di Milano-Bicocca, and I.N.F.N., Sezione di Milano, Italy E-mail: Giuseppe.Marchesini@mi.infn.it

Stefano Moretti

Theory Division, CERN, and IPPP, University of Durham, UK E-mail: Stefano.Moretti@cern.ch

Kosuke Odagiri

Theory Group, KEK, Japan E-mail: odagirik@post.kek.jp

Peter Richardson

Department of Applied Mathematics and Theoretical Physics and Cavendish Laboratory, University of Cambridge, UK E-mail: richardn@hep.phy.cam.ac.uk

Michael H. Seymour

Department of Physics and Astronomy, University of Manchester, UK E-mail: M.Seymour@rl.ac.uk

Bryan R. Webber

Cavendish Laboratory, University of Cambridge, UK E-mail: webber@hep.phy.cam.ac.uk

ABSTRACT: HERWIG is a general-purpose Monte Carlo event generator, which includes the simulation of hard lepton-lepton, lepton-hadron and hadron-hadron scattering and soft hadron-hadron collisions in one package. It uses the parton-shower approach for initial- and final-state QCD radiation, including colour coherence effects and azimuthal correlations both within and between jets. This article updates the description of HERWIG published in 1992, emphasising the new features incorporated since then. These include, in particular, the matching of first-order matrix elements with parton showers, a more correct treatment of spin correlations and heavy quark decays, and a wide range of new processes, including many predicted by the Minimal Supersymmetric Standard Model, with the option of R-parity violation. At the same time we offer a brief review of the physics underlying HERWIG, together with details of the input and control parameters and the output data, to provide a self-contained guide for prospective users of the program. This version of the manual (version 3) is updated to HERWIG version 6.5, which is expected to be the last major release of Fortran HERWIG. Future developments will be implemented in a new C++ event generator, HERWIG++.

KEYWORDS: Supersymmetric Standard Model, QCD, Phenomenological Models, Hadronic Colliders.

^{*}Work supported in part by the U.K. Particle Physics and Astronomy Research Council, by the Italian Ministero della Università e Ricerca Scientifica, and by the E.U. Fourth Framework Programme 'Training and Mobility of Researchers', Network 'Quantum Chromodynamics and the Deep Structure of Elementary Particles', contract FMRX-CT98-0194 (DG 12 - MIHT). Research of G.C. supported by grant number DE-FG02-91ER40685 from the U.S. Department of Energy.

Contents

1. Introduction					
Usi	ng HEF	RWIG	6		
Phy	Physics simulated by HERWIG				
3.1	Eleme	entary hard subprocess	7		
3.2	Parto	n showers	8		
	3.2.1	Final-state showers	8		
	3.2.2	Initial-state showers	11		
	3.2.3	Matrix-element corrections	12		
3.3	Heavy	r flavour production and decay	13		
3.4	Gauge	e and Higgs boson decays	15		
3.5	Super	symmetry	17		
	3.5.1	Data input	19		
	3.5.2	Processes	21		
	3.5.3	Related changes	22		
3.6	Spin o	correlations	23		
3.7	Hadro	onization	24		
			24		
	3.7.2	Underlying soft event	27		
	3.7.3	Minimum bias processes	27		
3.8	Space	time structure	29		
	3.8.1	Particle decays	29		
	3.8.2	Parton showers	30		
	3.8.3	Hadronization	30		
			30		
	3.8.5	B-B mixing	31		
Pro	cesses		32		
4.1	Beam	S	32		
	4.1.1	Parton distributions	33		
4.2	Summ	nary of subprocesses	34		
	4.2.1	Treatment of quark masses	40		
	4.2.2	Couplings	41		
4.3	Lepto	n-antilepton Standard Model processes	41		
	4.3.1	IPROC $=100-127$: hadron production	42		
	4.3.2	$\mathtt{IPROC}{=}150{-}250{:}$ lepton and electroweak boson production	42		
	Usin Phy 3.1 3.2 3.3 3.4 3.5 3.6 3.7 3.8 Pro 4.1 4.2	HER Physics si 3.1 Eleme 3.2 Partor $3.2.1$ $3.2.1$ $3.2.1$ $3.2.2$ $3.2.3$ 3.3 3.3 Heavy 3.4 Gauge 3.5 Super $3.5.1$ $3.5.2$ $3.5.3$ 3.6 3.6 Spin of $3.7.1$ $3.7.2$ $3.7.3$ 3.8 3.6 Space $3.7.3$ 3.8 $3.8.1$ $3.8.2$ $3.8.1$ $3.8.2$ $3.8.3$ $3.8.4$ $3.8.4$ $3.8.5$ Processes 4.1 Beam $4.1.1$ $4.2.1$ $4.2.1$ $4.2.1$ $4.2.1$ $4.2.2$	 3.1 Elementary hard subprocess 3.2 Parton showers 3.2.1 Final-state showers 3.2.2 Initial-state showers 3.2.3 Matrix-element corrections 3.3 Heavy flavour production and decay 3.4 Gauge and Higgs boson decays 3.5 Supersymmetry 3.5.1 Data input 3.5.2 Processes 3.5.3 Related changes 3.6 Spin correlations 3.7 Hadronization 3.7.1 Cluster model 3.7.2 Underlying soft event 3.7.3 Minimum bias processes 3.8 Spacetime structure 3.8.1 Particle decays 3.8.2 Parton showers 3.8.3 Hadronization 3.8.4 Colour rearrangement 3.8.5 B-B mixing Processes 4.1 Beams 4.1.1 Parton distributions 4.2 Summary of subprocesses 4.2.1 Treatment of quark masses 4.2.2 Couplings 4.3 Lepton-antilepton Standard Model processes 4.3.1 IPR0C=100-127: hadron production 		

	4.3.3	IPROC=300-499: Higgs boson production	43
	4.3.4	IPROC= $500-559$: two-photon/photon-boson processes	43
	4.3.5	IPROC= $600-656$: four jet production	43
4.4	Leptor	n-antilepton supersymmetric processes (MSSM)	44
	4.4.1	IPROC=700–799: gaugino, slepton and/or squark production	44
4.5	Other	lepton-antilepton non-Standard-Model processes	45
	4.5.1	IPROC=800-899: R-parity violating SUSY processes	45
	4.5.2	IPROC=900-999: MSSM Higgs production processes	46
	4.5.3	$\mathtt{IPROC}{=}1000{-}1199{:}\ \mathrm{SM}\ \mathrm{and}\ \mathrm{MSSM}\ \mathrm{Higgs}\ \mathrm{associated}\ \mathrm{production}$	46
4.6	Hadro	n-hadron Standard Model processes	46
	4.6.1	IPROC=1300–1499: Drell-Yan processes	46
	4.6.2	IPROC =1500: QCD $2 \rightarrow 2$ processes	47
	4.6.3	IPROC= $1600-1699$: Higgs boson production by parton fusion	48
	4.6.4	IPROC= $1700-1706$: heavy quark production	48
	4.6.5	IPROC=1800: QCD direct photon plus jet production	48
	4.6.6	IPROC=1900–1999: Higgs production by weak boson fusion	48
	4.6.7	IPROC= $2000-2008$: single top production	49
	4.6.8	IPROC= $2100-2170$: electroweak boson plus jet production	49
	4.6.9	IPROC $=2200$: direct photon pair production	49
	4.6.10	IPROC= $2300-2399$: Higgs boson plus jet production	49
	4.6.11	IPROC= $2400-2450$: colour singlet exchange	50
	4.6.12	IPROC= $2500-2599$: Higgs boson plus top quark pair production	50
	4.6.13	IPROC= $2600-2799$: Higgs plus weak boson production	50
		IPROC= $2800-2825$: Gauge boson pair production	50
		IPROC=2850-2880: Gauge boson pairs using MC@NLO	51
	4.6.16	IPROC=2900-2916: $Q\bar{Q}Z$ production	51
4.7	Hadro	n-hadron supersymmetric processes (MSSM)	51
	4.7.1	IPROC=3000-3030: sparton, gaugino and/or slepton production	
		IPROC=3110-3178: charged Higgs plus squark pair production	53
	4.7.3	IPROC=3210-3298: neutral Higgs plus squark pair production	53
	4.7.4	IPROC= $3310-3375$: Higgs pair and Higgs-W/Z production	53
	4.7.5	IPROC=3410-3450: Higgs boson plus heavy quark production	54
	4.7.6	IPROC = 3500 : charged Higgs boson from <i>bq</i> -initiated processes	54
	4.7.7	IPROC $=$ 3610 $-$ 3630: parton fusion to neutral Higgs	54
	4.7.8	IPROC= $3710-3720$: weak boson fusion to neutral Higgs	54
	4.7.9	IPROC=3811–3899: Higgs plus heavy quark pair production	54
4.8		hadron-hadron non-Standard-Model processes	55
	4.8.1	IPROC=4000-4199: R-parity violating SUSY processes	55
	4.8.2	IPROC = 4200 - 4299: graviton resonance production	55
4.9		n-hadron and photon-photon processes	56
	4.9.1	IPROC= $5000-5520$: pointlike photon-hadron processes	56

		4.9.2 IPROC=6000-6010: pointlike photon-photon processes	57
	4.10	Baryon number violating processes	57
		4.10.1 $IPROC=7000-7999$: generated by the HERBVI package	57
	4.11	Minimum bias soft hadron-hadron collisions	57
		4.11.1 IPROC= 8000 : minimum bias soft hadron-hadron event	57
	4.12	Deep inelastic lepton scattering	57
		4.12.1 IPROC=9000-9006: neutral current	58
		4.12.2 IPROC=9010-9016: charged current	58
		4.12.3 IPROC=9100-9130: $\mathcal{O}(\alpha_{\rm S})$ neutral current processes	58
		4.12.4 IPROC=9140-9144: charged-current heavy quark production	59
		4.12.5 IPROC=9500-9599: Higgs production by weak boson fusion	59
	4.13	Including new subprocesses	59
5.	Para	ameters	61
6.	Con	trol switches, constants and options	63
	6.1	Negative weights option	70
7.	Par	ticle data	71
8.	Stru	acture and output	77
	8.1	Main program	77
	8.2	Form factor file	79
	8.3	Event data	80
		8.3.1 Status codes	82
		8.3.2 Event weights	83
	8.4	Error conditions	84
	8.5	Sample output	85
		8.5.1 Guide to sample output	89
	8.6	Subroutine descriptions	90
9.	Inte	rfaces	100
	9.1	Les Houches	100
	9.2	CIRCE	101
	9.3	TAUOLA	102
	9.4	ISAWIG	103
	9.5	HDECAY	103
	9.6	MC@NLO	104
	9.7	JIMMY	104
	9.8	HERBVI	104

1. Introduction

HERWIG is a general-purpose event generator for high-energy processes, with particular emphasis on the detailed simulation of QCD parton showers. The program provides a full simulation of hard lepton-lepton, lepton-hadron and hadron-hadron scattering and soft hadron-hadron collisions in a single package, and has the following special features:

- Initial- and final-state QCD jet evolution with soft gluon interference taken into account via angular ordering;
- Colour coherence of (initial and final) partons in all hard subprocesses, including the production and decay of heavy quarks and supersymmetric particles;
- Azimuthal correlations within and between jets due to gluon interference and polarization;
- A cluster model for jet hadronization based on non-perturbative gluon splitting, and a similar cluster model for soft and underlying hadronic events;
- A space-time picture of event development, from parton showers to hadronic decays, with an optional colour rearrangement model based on space-time structure.

Several of these features were already present in HERWIG version 5.1 and were described accordingly in some detail in ref. [1]. This was in turn based on the work of refs. [2–14]. In the present article we concentrate therefore on the new features incorporated into HERWIG since 1992. The most important of these are the matching of first-order matrix elements with parton showers [15–20], a more correct treatment of spin correlations [21] and heavy quark decays, again including matrix element matching [19], and a wide range of new hard processes. In particular HERWIG now includes the production and decay of supersymmetric particles, with or without the assumption of R-parity conservation [22].

The precise HERWIG version described here is 6.500, which we shall generally refer to as "version 6" in the following.

Let us recall briefly the main features of a generic hard, i.e. high momentum transfer, process of the type simulated by HERWIG. It can be divided notionally into four components, corresponding roughly to increasing scales of distance and time:

1. Elementary hard subprocess. A pair of incoming beam particles or their constituents interact to produce one or more primary outgoing fundamental objects. This can be computed exactly to lowest order in perturbation theory. The hard momentum transfer scale Q together with the colour flow of the subprocess set the boundary conditions for the initial- and final-state parton showers, if there are any.

- 2. Initial- and final-state parton showers. A parton constituent of an incident beam hadron with low spacelike virtuality can radiate timelike partons. In the process it decreases its energy to a fraction x of that of the beam and increases its spacelike virtuality, which is bounded in absolute value by the scale Q of the hard subprocess. This initial-state emission process leads to the evolution of the structure function F(x, Q) of the incident hadron. On a similar timescale, an outgoing parton with large timelike virtuality can generate a shower of partons with lower virtuality. The amount of emission depends on the upper limit on the virtuality of the initiating parton, which is again controlled by the momentum transfer scale Q of the hard subprocess. Timelike partons from the initial-state emission may in turn initiate parton showering. The coherence of soft gluon emission from different parton showers is controlled by the colour flow of the subprocess. Within the showers, it is simulated by angular ordering of successive emissions.
- 3. *Heavy object decays.* Massive produced objects such as top quarks, electroweak gauge and Higgs bosons, and possibly non-Standard Model (e.g. SUSY) particles, can decay on time-scales that may be shorter than or comparable to that of the QCD parton showers. Depending on their nature and the decay mode, they may also initiate parton showers before and/or after decaying.
- 4. Hadronization process. In order to construct a realistic simulation one needs to combine the partons into hadrons. This applies to the constituent partons of incoming hadronic beams as well as to the outgoing products of parton showering, which give rise to hadronic jets. This hadronization process takes place at a low momentum transfer scale, for which the strong coupling $\alpha_{\rm S}$ is large and perturbation theory is not applicable. In the absence of a firm theoretical understanding of non-perturbative processes, it must be described by a phenomenological model. The model adopted in HERWIG is intended to disrupt as little as possible the event structure established in the parton showering phase. Showering is terminated at a low scale, $Q_0 < 1$ GeV, and the *preconfinement* property of perturbative QCD [23, 24] is exploited to form colour-neutral clusters [4] which decay into the observed hadrons. Initial-state partons are incorporated into the incoming hadron beams through a soft, nonperturbative "forced branching" phase of spacelike showering. The remnants of incoming hadron, i.e. those constituent partons which do not participate in the hard subprocess, undergo a soft "underlying event" interaction modelled on soft minimum bias hadron-hadron collisions.

After a brief, practical section on the use of HERWIG, in the following sections we discuss each of these components in turn, concentrating on the new features since version 5.1.

2. Using HERWIG

The latest version of the program, together with all relevant information, is always available via the official HERWIG web page:

http://hepwww.rl.ac.uk/theory/seymour/herwig/

which is also mirrored at CERN:

http://home.cern.ch/seymour/herwig/

The program is written in Fortran and the user has to modify the main program HWIGPR to generate the type and number of events required. See section 8.1 for a sample main program. The program operates by setting up parameters in common blocks and then calling a sequence of subroutines to generate an event. Parameters not set explicitly in the block data HWUDAT or in HWIGPR are set to default values in the main initialisation routine HWIGIN. Output data are delivered in the LEP standard common block HEPEVT [25, 26]. Note that all real variables accessible to the user, including those in HEPEVT, are of type DOUBLE PRECISION.

Since version 6.3, to take account of the increased energy and complexity of interactions at LHC and future colliders, the default value of the parameter NMXHEP, which sets the array sizes in the standard /HEPEVT/ common block, has been increased to 4000.

To generate events the user must first set up the beam particle names PART1, PART2 (type CHARACTER*8) and momenta PBEAM1, PBEAM2 (in GeV/c), a process code IPROC and the number of events required MAXEV.

See section 4 for beams and processes available.

All analysis of generated events (histogramming, etc.) should be performed by the user-provided routines HWABEG (to initialise the run), HWANAL (to analyse an event) and HWAEND (to terminate the run).

A detailed event summary is printed out for the first MAXPR events (default MAXPR = 1). Setting IPRINT = 2 lists the particle identity codes, properties and decay schemes used in the program.

The programming language is standard Fortran 77 as far as possible. However, the following may require modification for running on some computers

- Most common blocks are inserted by INCLUDE 'HERWIG65.INC' statements the file HERWIG65.INC is part of the standard program package.
- Many common blocks are initialised by BLOCK DATA HWUDAT. Although BLOCK DATA is standard Fortran 77, it can cause linkage problems for some systems.
- Variables of type DOUBLE COMPLEX are used, which may be called COMPLEX*16 on some systems.

In the INCLUDE file, common blocks have been regrouped so that all commons that were present in version 6.1 are unchanged. All new variables since version 6.1 are in separate common blocks, which are frozen after each version.

It is anticipated that version 6.5, with minor modifications in the series 6.5xx, will be the *last Fortran version* of HERWIG. Substantial physics improvements will be included in the new C++ event generator HERWIG++ [27], to be released in 2003. Watch for progress on the HERWIG++ web page:

http://www.hep.phy.cam.ac.uk/~gieseke/Herwig++/

3. Physics simulated by HERWIG

3.1 Elementary hard subprocess

In HERWIG version 6 there is a fairly large library of QCD, electroweak and supersymmetric elementary subprocesses. These are listed and discussed in section 4.

The hard subprocess plays an important rôle in defining the phase space of any associated initial- and final-state parton showers. As discussed in ref. [1] and references therein, the parton showers are branching processes in which the branchings are ordered in angle from a maximum to a minimum value determined by the cutoff Q_0 . The maximum value is determined by the elementary subprocess and is due to interference among soft gluons. The general result [6,7,28] is that the initial and final branchings are approximately confined within cones around the incoming and outgoing partons from the elementary subprocess. For the branching of parton i, the aperture of the cone is defined by the direction of the other parton j that is colour-connected to i. The relation between soft gluon interference and the colour connection structure of the elementary subprocess leads to many detectable effects in hadronic final states. For recent examples, see e.g. refs. [29,30].

For a general process there are various contributions with different colour connections. The HERWIG library of elementary subprocesses includes the separate colour connection contributions. In general there is some ambiguity in the separation of contributions which are suppressed by inverse powers of the number of colours N_c . In earlier versions of HERWIG, these sub-leading terms were divided amongst the various colour connection contributions according to the recipe in ref. [7]. In version 6 the following improved prescription [31] has been followed, for both the QCD and SUSY QCD subprocesses. The matrix element squared $|\mathcal{M}_i|^2$ for each colour connection is computed in the limit $N_c \to \infty$ and the corresponding contribution is defined as

$$\frac{|\mathcal{M}_i|^2}{\sum_j |\mathcal{M}_j|^2} |\mathcal{M}|^2 \,,$$

where $|\mathcal{M}|^2$ represents the sum over all colour connections *including terms sub-leading* in N_c . This ensures that each colour connection contribution is positive-definite and has the correct pole structure, while the sum of contributions yields the exact (Bornlevel) cross section.

Parton emission into phase space regions which are outside the above-mentioned angular cones, called in the following "dead zones", do not contribute to leading order and often not even to next-to-leading order. However, for a more complete description of the event it is also necessary to take into account emission into these "dead zones", which may be done using exact fixed-order matrix elements (see the following sections).

Another important function of the elementary subprocess is to set up the polarizations of any electroweak bosons, heavy (e.g. SUSY) particles or gluon jets that may be involved. These polarizations give rise to angular asymmetries and correlations in boson decays and jet fragmentation. They are included in HERWIG for many of the subprocesses provided, using the approach of refs. [9,10,21] to generate all correlations in decays, and in jet fragmentation to leading-logarithmic accuracy.

3.2 Parton showers

3.2.1 Final-state showers

Final-state parton showering in HERWIG is generated by a *coherent branching algorithm* with the following properties:

- 1. The energy fractions are distributed according to the leading-order Dokshitzer-Gribov-Lipatov-Altarelli-Parisi (DGLAP) splitting functions.
- 2. The full available phase space is restricted to an angular-ordered region. Such a restriction is the result of interference and correctly takes important infrared singularities into account. At each branching, the angle between the two emitted partons is smaller than that of the previous branching.
- 3. The emission angles are distributed according to the Sudakov form factors, which sum the virtual corrections and unresolved real emissions. The Sudakov form factor normalizes the branching distributions to give the probabilistic interpretation needed for a Monte Carlo simulation. This fact is a consequence of unitarity and of the infrared finiteness of inclusive quantities.
- 4. The azimuthal angular distribution in each branching is determined by two effects:
 - (a) for a soft emitted gluon the azimuth is distributed according to the eikonal dipole distribution [7];
 - (b) for non-soft emission one finds azimuthal correlations due to spin effects. See [9, 10] for the method used to implement these correlations in full, to leading collinear logarithmic accuracy, in HERWIG.

- 5. In each branching the scale of $\alpha_{\rm S}$ is the relative transverse momentum of the two daughter partons.
- 6. In the case of heavy flavour production the mass of the quark modifies the angular-ordered phase space. The most important effect is that the soft radiation in the direction of the heavy quark is depleted. One finds that emission within an angle of order M/E is suppressed, M and E being the mass and energy of the heavy quark: this is known as the "dead cone" [32].

Specifically, the HERWIG parton shower evolution is done in terms of the parton energy fraction z and an angular variable ξ . In the parton splitting $i \to jk$, $z_j = E_j/E_i$ and $\xi_{jk} = (p_j \cdot p_k)/(E_jE_k)$. Thus $\xi_{jk} \simeq \frac{1}{2}\theta_{jk}^2$ for massless partons at small angles. The values of z are chosen according to the DGLAP splitting functions and the distribution of ξ values is determined by the Sudakov form factors. Angular ordering implies that each ξ value must be smaller than the ξ value for the previous branching of the parent parton.

The parton showers are terminated as follows. For partons there is a cutoff of the form $Q_i = m_i + Q_0$, where m_i (i = 1, ..., 6 for d, u, s, c, b, t) is set by the relevant mass parameter RMASS(i) and Q_0 is set by the quark and gluon virtuality cutoff parameters VQCUT and VGCUT (see section 5). Showering from any parton stops when a value of ξ below Q_i^2/E_i^2 is selected for the next branching. For heavy quarks, the condition $\xi > Q_i^2/E_i^2$ corresponds to the "dead cone" mentioned above. At this point the parton is put on mass-shell or given a small non-zero effective mass in the case of gluons.¹ Working backwards from these on-shell partons, one can now construct the virtual masses of all the internal lines of the shower and the overall jet mass, from the energies and opening angles of the branchings. Finally one can assign the azimuthal angles of the branchings, including EPR-type correlations (from Einstein-Podolski-Rosen [33]), and deduce completely all the 4-momenta in the shower.

Next the parton showers are used to replace the (on mass-shell) partons that were generated in the original hard process. This is done in such a way that the jet 3-momenta have the same directions as the original partons in the c.m. frame of the hard process, but they are boosted to conserve 4-momentum taking into account their extra masses.

The main improvements in the final-state emission algorithm of HERWIG version 6, relative to version 5.1, are as follows.

The Sudakov form factors can be calculated using the one-loop or two-loop $\alpha_{\rm S}$, according to the variable SUDORD (default = 1). The parton showering still incorporates the two-loop $\alpha_{\rm S}$ in either case but if SUDORD = 1 this is done using a veto algorithm, whereas if SUDORD = 2 no vetoes are used in the final-state evolution. The usefulness of this option is discussed briefly in section 8.2.

¹The quark mass parameters should also be thought of as effective or constituent masses rather than current quark masses.

Matrix element corrections have been introduced into final-state parton showers in e^+e^- and deep inelastic processes [15, 16], in heavy flavour decays [19] and in Drell-Yan processes [20] (see section 3.2.3).

In HERWIG, the angular-ordering constraint, which is derived for soft gluon emission, is applied to all parton shower vertices, including $g \to q\bar{q}$. In versions before 6.1, this resulted in a severe suppression (an absence in fact) of configurations in which the gluon energy is very unevenly shared between the quarks. For light quarks this is irrelevant, because in this region one is dominated by gluon emissions, which are correctly treated. However, for heavy quarks this energy sharing (or equivalently the quarks' angular distribution in their rest frame) is a directly measurable quantity and was badly described. Related to this was an inconsistency in the calculation of the Sudakov form factor for $g \to q\bar{q}$. This was calculated using the entire allowed kinematic range (with massless kinematics) for the energy fraction, $0 \le z \le 1$, while the z distribution generated was actually confined to the angular-ordered region, $z, 1-z \ge m/E\sqrt{\xi}$.

In version 6, these defects are corrected as follows. We generate the E, ξ and z values for the shower as before. We then apply an *a posteriori* adjustment to the kinematics of the $g \rightarrow q\bar{q}$ vertex during the kinematic reconstruction. At this stage, the masses of the q and \bar{q} showers are known. We can therefore guarantee to stay within the kinematically allowed region. In fact, the adjustment we perform is purely of the angular distribution of the q and \bar{q} showers in the g rest frame, preserving all the masses and the gluon four-momentum. Therefore we do not disturb the kinematics of the rest of the shower at all.

Although this cures the inconsistency above, it actually introduces a new one: the upper limit for subsequent emission is calculated from the generated E, ξ and x values, rather than from the finally-used kinematics. This correlation is of NNLL importance, so we can formally neglect it. It would be manifested as an incorrect correlation between the masses and directions of the produced q and \bar{q} jets. This is, in principle, physically measurable, but it seems less important than getting the angular distribution itself right. In fact the solution we propose maps the old angular distribution smoothly onto the new, so the sign of the correlation will still be preserved, even if the magnitude is wrong. Even with this modification, the HER-WIG kinematic reconstruction can only cope with particles that are emitted into the forward hemisphere in the showering frame. Thus one cannot populate the whole of kinematically-allowed phase space. Nevertheless, we find that this is usually a rather weak condition and that most of phase space is actually populated.

Using this procedure, we find that the predicted angular distribution for secondary b quarks at LEP energies is well-behaved, i.e. it looks reasonably similar to the leading-order result $(1 + \cos^2 \theta^*)$, and has relatively small hadronization corrections.

Real photon emission is included in timelike parton showering. The infrared

photon cutoff is VPCUT, which defaults to 0.4 GeV. Agreement with LEP data is satisfactory if showering is used together with the matrix element correction to produce photons in the back-to-back region. The results are insensitive to VPCUT variations in the range 0.1–1.0 GeV. Setting VPCUT greater than the total c.m. energy switches off such emission. As an expedient way of improving the efficiency of photon final-state radiation studies, the electromagnetic coupling ALPHEM can be multiplied by a factor ALPFAC (default = 1) for all quark-photon vertices in jets, and in the 'dead zone' in e^+e^- . Results at small photon-jet separation become sensitive to ALPFAC above about 5.

3.2.2 Initial-state showers

The theoretical analysis of initial-state showering is more complex than the finalstate case. The most relevant parameters of the hard subprocess are the hard scale Q and the energy fraction x of the incoming parton after the emission of initial state radiation. For lepton-hadron processes x corresponds to the Bjorken variable, while for hadron-hadron processes x is related to Q^2/s where s is the c.m. energy squared.

The main result is that for any value of x, even for x small [34], the initial-state emission process factorizes and can be described as a *coherent branching* process suitable for Monte Carlo simulations. The properties which characterize this process include all those discussed above for the final-state emission. However, in the initialstate case the angular-ordering restriction on the phase space applies to the angles θ_i between the directions of the incoming hadron and the emitted partons *i*.

For large x, the coherent branching algorithm sums correctly [13] not only the leading but also the next-to-leading contributions. This accuracy allows us to identify the relation between the QCD scale used in the Monte Carlo program and the fundamental parameter $\Lambda_{\overline{\text{MS}}}$. This is achieved by using the one-loop Altarelli-Parisi splitting functions and the two-loop expression for α_{S} with the following universal relation between the scale parameter Λ_{phys} [13] used in the simulation and $\Lambda_{\overline{\text{MS}}}$ (here, N_f is the number of flavours)

$$\Lambda_{\rm phys} = \exp\left(\frac{67 - 3\pi^2 - 10N_f/3}{2(33 - 2N_f)}\right)\Lambda_{\overline{\rm MS}} \simeq 1.569\,\Lambda_{\overline{\rm MS}} \quad \text{for } N_f = 5\,.$$

Therefore a Monte Carlo simulation with next-to-leading accuracy can be used to determine $\Lambda_{\overline{\text{MS}}}$ from semi-inclusive data at large momentum fractions.²

In the case of small values of x, the initial state branching process has additional properties, which are not yet included fully in HERWIG. This was discussed in ref. [1] and the situation remains unchanged since version 5.1.

The initial-state branching algorithm in HERWIG is of the *backward evolution* type. It proceeds from the elementary subprocess, at a hard scale set by colour co-

 $^{^{2}}$ This applies also to final-state emission, i.e. to jet fragmentation at large values of the jet momentum fraction.

herence (see section 3.1), back to the hadron scale, set here by the spacelike cutoff parameter QSPAC. At this point there is a forced non-perturbative stage of branching which ensures that the emitting parton fits smoothly with the valence parton distributions of the incoming hadron.

Matrix-element corrections have been introduced into initial-state parton showers in deep inelastic [16] and Drell-Yan processes [20], as discussed in the following subsection.

To avoid double-counting of hard parton emission, all radiation at transverse momenta greater than the hard process scale EMSCA is vetoed. In the case of initial-state radiation, this affects all events, while for final-state radiation it only affects those events in which the two jets have a rapidity difference of more than about 3.4.

In the backward evolution of initial-state radiation for photons the "anomalous" branching $q\bar{q} \leftarrow \gamma$ is included. Variables ANOMSC(1,IBEAM) and ANOMSC(2,IBEAM) record the evolution scale and transverse momentum, respectively, at which an anomalous splitting was generated in the backward evolution of beam IBEAM. If zero, then no such splitting was generated.

The treatment of forced branching of gluons and sea (anti-)quarks in backward evolution has been improved, by allowing it to occur at a random scale between the spacelike cutoff QSPAC and the infrared cutoff, instead of exactly at QSPAC as before. A new option ISPAC = 2 allows the freezing of structure functions at the scale QSPAC, while evolution continues to the infrared cutoff. The default, ISPAC = 0 is equivalent to previous versions, in which perturbative evolution stops at QSPAC.

The width of the (gaussian) intrinsic transverse momentum distribution of valence partons in incoming hadrons at scale QSPAC is set by the parameter PTRMS (default value zero). The intrinsic transverse momentum is chosen before the initial state cascade is performed and is held fixed even if the generated cascade is rejected. This is done to avoid correlation between the amount of perturbative and non-perturbative transverse momentum generated.

It is possible to completely switch off initial-state emission, by setting NOSPAC =. TRUE., in which case only the forced splitting of non-valence partons is generated.

3.2.3 Matrix-element corrections

One of the new features of HERWIG 6 is the matching of first-order matrix elements with parton showers.

The HERWIG parton showers are performed in the soft or collinear approximation and emission is allowed only in regions of the phase space satisfying the condition $\xi < 1$ or $\xi < z^2$, for the final- (timelike branching) and initial-state (spacelike branching) radiation respectively, where ξ and z are the showering variables defined above.

The emission is entirely suppressed inside the so-called dead zones ($\xi > 1$ or $\xi > z^2$), corresponding to hard and/or large-angle parton radiation. According to the exact matrix elements, the radiation in the dead zones is suppressed, since it

is not soft or collinear logarithmically enhanced, but it is not completely absent as happens in the HERWIG standard shower algorithm. The HERWIG parton cascades need to be supplemented by matrix-element corrections for a full description of the physical phase space.

The method of matrix-element corrections to the HERWIG parton showers is discussed in [16,17]. The radiation in the dead zones is generated according to the exact first-order matrix element ('hard correction'); the shower in the already-populated region of the phase space is corrected by the use of the exact $\mathcal{O}(\alpha_S)$ amplitude any time an emission is capable of being the 'hardest so far' ('soft correction'³).

By 'hardest-so-far', we mean the radiation of a parton whose transverse momentum relative to the splitting one is larger than all those previously emitted. This is not always the first emission, as angular ordering does not necessarily imply ordering in transverse momentum. As shown in [16], if we corrected only the first emission, we would have problems in the implementation of the Sudakov form factor whenever a subsequent harder emission occurs, as we would find that the probability of hard radiation would depend on the infrared cutoff, which is clearly unphysical. Using the $\mathcal{O}(\alpha_S)$ result for the hardest-so-far emission in the already-filled phase space as well as in the dead zone allows one to have matching over the boundary of the dead zone itself.

Since the fraction of events which receive a hard correction is typically small, we neglect multiple hard emissions in the dead zones and rely on the first-order result plus showering in those regions.

Our method is quite different from the one used to implement matrix-element corrections in JETSET [35], where the parton shower probability is applied over the whole phase space and the first-order amplitude is used only to correct the first emission.

Following these general prescriptions, matrix-element corrections have been implemented in some e^+e^- processes [15] (including $e^+e^- \rightarrow WW/ZZ$), deep inelastic lepton scattering [18], top quark decay [19], and Drell-Yan processes [20]. Those for the process $gg \rightarrow$ Higgs are now in progress [36].

The variables HARDME (default = .TRUE.) and SOFTME (default = .TRUE.) allow respectively the application of hard and soft matrix-element corrections to the HERWIG parton cascades.

3.3 Heavy flavour production and decay

Heavy quark decays are treated as secondary hard subprocesses. Top quarks and any hypothetical heavier quarks always decay before hadronization. Heavy-flavoured hadrons are split into collinear heavy quark and spectator and the former decays independently. After decay, parton showers may be generated from coloured decay

³We point out that in the expression 'soft correction', 'soft' refers to the phase space where such corrections are applied and not to the amplitude, since we still use the 'hard' exact matrix element for the soft correction as well.

products, in the usual way. See ref. [11] for details of the treatment of colour coherence in these showers.

In HERWIG version 6 matrix-element corrections to the simulation of top quark decays are available. The routine HWBTOP implements the hard corrections; HWBRAN has been modified to implement the soft corrections. Since the dead zone includes part of the soft singularity, a cutoff is required: only gluons with energy above GCUTME (default value 2 GeV) in the top rest frame are corrected. Physical quantities are not strongly dependent on GCUTME in the range 1 to 5 GeV, after the typical experimental cuts are applied. For more details see ref. [19].

The structure of the program has been altered so that the secondary hard subprocess and subsequent fragmentation associated with each partonic heavy hadron decay appear separately in the event record. Thus top quark decays are treated individually as are any subsequent bottom hadron partonic decays. Note that the statement CALL HWDHOB, which deals with the decays of all heavy objects (including SUSY particles), must appear in the main program between the calls to HWBGEN and HWCFOR, in order to carry out any decays before hadronization.

The partonic decay fractions of heavy quarks are specified in the decay tables like the decay modes of other particles. This permits different decays to be given to individual heavy hadrons. Changes to the decay table entries can be made on an event by event basis if desired. Partonic decays of charm hadrons and quarkonium states are also now supported. The order of the products in a partonic decay mode is significant. For example, if the decay is $Q \to W + q \to (f + \bar{f'}) + q$ occurring inside a $Q\bar{s}$ hadron, the required orderings are:

$$Q + \bar{s} \to (f + \bar{f}') + (q + \bar{s})$$

or $(q + \bar{f}') + (f + \bar{s})$ ('colour rearranged').

In both cases the $(V - A)^2$ matrix element-squared is proportional to $(p_Q \cdot p_2)(p_1 \cdot p_3)$, where p_1 etc. correspond to the ordering given. Decays of heavy-flavoured hadrons to exclusive non-partonic final states are also supported. No check is made against double counting from partonic modes. However this is not expected to be a major problem for the semi-leptonic and two-body hadronic modes supplied.

The default masses of the c and b quarks have been lowered to 1.55 and 4.95 respectively: this corresponds to the mass of the lightest meson minus the u or d quark mass. This increases the number of heavy mesons, and hence total multiplicities, and slightly softens their momentum spectrum. The rate of photoproduced charm states increases and B- π momentum correlations become smoother. The default top quark mass is $174.3 \text{ GeV}/c^2$. The same value is used in the production and decay matrix elements and for all kinematics. Note that higher-order corrections are not fully included, and so the HERWIG top mass does not necessarily correspond to that defined in any particular rigorous scheme (e.g. the pole mass or the $\overline{\text{MS}}$ running mass). However, since it is probably the decay kinematics that are most sensitive to this parameter, it should be close to the pole mass. See subsection 4.2.1 for notes on the treatment of quark masses in various processes.

3.4 Gauge and Higgs boson decays

The total decay widths of the electroweak gauge bosons V = W, Z are specified by the input parameters GAMW and GAMZ. Their branching fractions to various final states are computed automatically from the other SM input parameters. Which decays actually occur is controlled as follows. The variable MODBOS(*i*) controls the decay of the *i*th gauge boson per event (table 1).

All entries of MODBOS default to 0. Bosons which are produced in pairs (i.e. from VV pair production, or Higgs de-

$\mathtt{MODBOS}(i)$	W^{\pm} Decay	Z^0 Decay
0	all	all
1	q ar q	q ar q
2	$e\nu$	e^+e^-
3	μu	$\mu^+\mu^- \ au^+ au^-$
4	au u	$\tau^+ \tau^-$
5	$e\nu + \mu\nu$	$e^+e^-+\mu^+\mu^-$
6	all	$ u ar{ u}$
7	all	$b\overline{b}$
> 7	all	all

Table 1: W, Z decays.

cay) are symmetrized in MODBOS(i) and MODBOS(i + 1). For processes which directly produce gauge bosons, the event weight includes the branching fraction to the requested decay, but this is only true for Higgs production if decay to W^+W^-/Z^0Z^0 is forced (IPROC = 310, 311 but not 399, etc.). Users can thus force $Z \rightarrow b\bar{b}$ decays, with MODBOS(i) = 7. For example, IPROC = 250, MODBOS(1) = 7, MODBOS(2) = 0 gives Z^0Z^0 production with one Z^0 decaying to $b\bar{b}$.

The spin correlations in the decays are handled in one of two ways:

- 1. The diagonal members of the spin density matrix are stored in RHOHEP(i, IHEP), where i = 1, 2, 3 for helicity= i 2 in the centre-of-mass frame of their production, for processes where this matrix is diagonal (i.e. there is no interference between spin states).
- 2. The correlations in the decay are handled directly by the production routine where (1) is not possible.

The processing of the parton showers in hadronic W and Z decays is handled in the rest frame of the vector boson if WZRFR is .TRUE. (the default), otherwise in the lab frame. In the latter case, which was the default in earlier versions, the initial cone angles of the showers depend on the velocity of the boson, which leads to a slight Lorentz non-invariance of decay distributions.

The total decay width of the SM Higgs boson is computed from its input mass RMASS(201) and stored as GAMH. Its decay branching fractions are also computed and stored in BRHIG(I): I = 1-6 for $d\bar{d}, \ldots, t\bar{t}$; I = 7-9 for $e^+e^-, \ldots, \tau^+\tau^-$; I = 10,11,12

for W^+W^- , Z^0Z^0 , $\gamma\gamma$. Non-SM Higgs bosons, on the other hand, such as those in supersymmetric models, have to have their widths and decay tables provided as input data (see section 3.5.1). To avoid any ambiguity, the SM Higgs boson has a distinct identity code in HERWIG and is represented by the special symbol $H^0_{\rm SM}$.

There are two choices for the treatment of the SM Higgs width, both controlled by the variable IOPHIG:

$$IOPHIG = 2I + J,$$

where I and J are both zero or one. Whenever a Higgs boson is generated, its mass is chosen from a distribution that, for heavy SM Higgs bosons, can be rather broad. The choice of I makes a significant difference to the physical meaning of the distribution generated: for I = 0, the cross section corresponds to the tree level process containing an *s*-channel Breit-Wigner resonance for the Higgs boson with a running Higgs width. As discussed in [37], this neglects important contributions from interference with non-resonant diagrams and can violate unitarity at high energy, so I = 1 (the default) uses the improved prescription of [37]. This replaces the *s*-channel propagator by an effective propagator that sums the interference terms to all orders. This increases the cross section below resonance and decreases it above, causing an overall increase in cross section. More details can be found in [37].

The variable J is a more technical parameter that does not affect the physical results, only the method by which they are generated: J = 1 (the default) generates the mass according to a fixed-width Breit-Wigner resonance, while J = 0 biases the distribution more towards higher masses. In either case, the appropriate jacobian factor is included in the event weight, so that the physical cross section is independent of J.

In all the above cases, the SM Higgs mass distribution is restricted to the range $[m_{\rm H} - \text{GAMMAX} \times \Gamma_{\rm H}, m_{\rm H} + \text{GAMMAX} \times \Gamma_{\rm H}]$. GAMMAX defaults to 10, but in the nonperturbative region $m_{\rm H} \gtrsim 1 \text{ TeV}$ should be reduced to protect against poor weight distributions. These considerations do not affect the distribution noticeably for $m_{\rm H} \lesssim 500 \text{ GeV}$, and GAMMAX can safely be increased if necessary.

For a SUSY Higgs, the width is never large enough for unitarity to be violated and these issues are unimportant. In this case, the mass distribution is chosen according to a fixed-width Breit-Wigner resonance, like that of any other SUSY particle.

The SM Higgs decays that can occur are normally controlled by the process code IPROC, as in IPROC = 300 + ID for example: ID= 1–6 for quarks, 7–9 for leptons, 10/11 for W^+W^-/Z^0Z^0 pairs, and 12 for photons. In addition ID= 0 gives quarks of all flavours, and ID= 99 gives all decays. For each process, the average event weight is the cross section in nb times the branching fraction to the requested decay. The branching ratios to quarks use the next-to-leading logarithm corrections, those to W^+W^-/Z^0Z^0 pairs allow for one or both bosons being off mass-shell.

All Higgs vertices include an optional enhancement factor to account for non-SM

and non-MSSM couplings. The amplitudes for all Higgs vertices are multiplied by the factor ENHANC(ID) where ID is the same as in IPROC = 300 + ID except the $\gamma\gamma H$ 'vertex' which is calculated from ENHANC(6) and ENHANC(10) for the top and W^{\pm} loops. This allows the simulation of the production of any chargeless scalar Higgs-like particle. Note however that pseudoscalar and charged Higgs bosons, and processes involving more than one Higgs particle (e.g. the decay $H^0 \to h^0 Z$) are not included this way (see section 4.7).

The array ENHANC(ID) is initialised as usual in HWIGIN. Note, however, that it will be overwritten if MSSM Higgs production is required by IPROC. In that case, as mentioned earlier, the Higgs widths and decay modes are simply read from an input particle data file (see section 3.5.1).

Particle		Spin	Particle		Spin
quark	q	1/2	squarks	$\widetilde{q}_{L,R}$	0
charged lepton	ℓ	1/2	charged sleptons	$\widetilde{\ell}_{L,R}$	0
neutrino	ν	1/2	sneutrino	$\widetilde{\nu}$	0
gluon	g	1	gluino	\widetilde{g}	1/2
photon	γ	1	photino	$\widetilde{\gamma}$	1/2
neutral gauge boson	Z^0	1	zino	\widetilde{Z}	1/2
neutral Higgs bosons	h^0, H^0, A^0	0	neutral Higgsinos	$ \widetilde{H}^0_{1,2} \\ \widetilde{W}^{\pm} $	1/2
charged gauge boson	W^{\pm}	1	wino		1/2
charged Higgs boson	H^{\pm}	0	charged Higgsino	\widetilde{H}^{\pm}	1/2
graviton	2	gravitino	\widetilde{G}	3/2	
$\widetilde{W}^{\pm}, \widetilde{H}^{\pm}$ mix to form 2 chargino mass eigenstates $\widetilde{\chi}_1^{\pm}, \widetilde{\chi}_2^{\pm}$					
$\tilde{\gamma}, \tilde{Z}, \tilde{H}^0_{1,2}$ mix to form 4 neutralino mass eigenstates $\tilde{\chi}^0_1, \tilde{\chi}^0_2, \tilde{\chi}^0_3, \tilde{\chi}^0_4$					
$\widetilde{t}_L, \widetilde{t}_R$ (and similar	rly $\widetilde{b}, \widetilde{\tau}$) mix	to form	n the mass eigenstat	tes \tilde{t}_1, \tilde{t}	2

3.5 Supersymmetry

 Table 2: SUSY particle content.

HERWIG now includes the production and decay of superparticles, as given by the Minimal Supersymmetric Standard Model (MSSM) [22]. The mass spectrum and decay modes, being read from input files (see below), are completely general. The particle content, listed in the following table (table 2), includes the gravitino/goldstino. For sparticles that mix, the subscripts label the mass eigenstates in the ascending order of mass. The two Higgs Doublet Model (2HDM) Higgs sector, intrinsic to the MSSM, is also included. The three neutral Higgs bosons are denoted by h^0 , H^0 and A^0 .

The SUSY particle names in HERWIG are as shown in table 3. IDHW is the HERWIG identity code and IDPDG is the corresponding Particle Data Group code [38].

IDHW		NAME	IDPDG	IDHW		NAME	IDPDG
401	\widetilde{d}_L	'SSDL '	1000001	413	\widetilde{d}_R	'SSDR '	2000001
402	\widetilde{u}_L	'SSUL '	1000002	414	\widetilde{u}_R	'SSUR '	2000002
403	\widetilde{s}_L	'SSSL '	1000003	415	\widetilde{s}_R	'SSSR '	2000003
404	\widetilde{c}_L	'SSCL '	1000004	416	\widetilde{c}_R	'SSCR '	2000004
405	\widetilde{b}_1	'SSB1 '	1000005	417	\widetilde{b}_2	'SSB2 '	2000005
406	\widetilde{t}_1	'SST1 '	1000006	418	\widetilde{t}_2	'SST2 '	2000006
425	\widetilde{e}_L	'SSEL- '	1000011	437	\widetilde{e}_R	'SSER- '	2000011
426	$\widetilde{\nu}_e$	'SSNUEL '	1000012				
427	$\widetilde{\mu}_L$	'SSMUL- '	1000013	439	$\widetilde{\mu}_R$	'SSMUR- '	2000013
428	$\widetilde{ u}_{\mu}$	'SSNUMUL '	1000014				
429	$\widetilde{ au}_1$	'SSTAU1- '	1000015	441	$\widetilde{ au}_2$	'SSTAU2- '	2000015
430	$\widetilde{\nu}_{\tau}$	'SSNUTL '	1000016				
449	\widetilde{g}	'GLUINO '	1000021	458	\widetilde{G}	'GRAVTINO'	1000039
450	$\widetilde{\chi}_1^0$	'NTLINO1 '	1000022	451	$\widetilde{\chi}_2^0$	'NTLINO2 '	1000023
452	$\widetilde{\chi}^0_3$	'NTLINO3 '	1000025	453	$\widetilde{\chi}_4^0$	'NTLINO4 '	1000035
454	$\widetilde{\chi}_1^+$	'CHGINO1+'	1000024	455	$\widetilde{\chi}_2^+$	'CHGINO2+'	1000037
203	h^0	'HIGGSLO '	26	204	H^0	'HIGGSHO '	35
205	A^0	'HIGGSAO '	36	206	H^+	'HIGGS+ '	37

Table 3: SUSY particle names.

Antiparticles generally appear in sequence after the corresponding particles, e.g. antisquarks $\tilde{d}_L^* - \tilde{t}_1^*$ at IDHW = 407–412, $\tilde{d}_R^* - \tilde{t}_2^*$ at 419–424. They have 'BR' added to the name, e.g. 'SSDLBR', or opposite charge, and negative PDG codes. A full list can be obtained using the print option IPRINT = 2 (see section 6).

Note that the HERWIG particle labelling of the lightest MSSM Higgs boson departs from the PDG recommendation: it is given PDG code 26, to avoid confusion with the SM Higgs boson (PDG code 25) in our implementation (specifically, in our use of the array ENHANC for the MSSM processes: see the relevant Higgs sections for more details).

HERWIG does not contain any built-in models for SUSY scenarios beyond the MSSM, such as, Supergravity (SUGRA) or Gauge Mediated Symmetry Breaking (GMSB). In all cases the SUSY particle spectrum and decay tables must be provided just like those for any other particles. The subroutine HWISSP, if called, reads these from an input file. The production subprocesses are then generated by HWHESP, in lepton-antilepton collisions, HWHSSP, in hadron-hadron collisions, or by one of the R_p production routines. The decays of the sparticles produced, as well as any top quarks or Higgs bosons, are then performed by HWDHOB.

3.5.1 Data input

A package ISAWIG, see section 9.4, has been created to work with ISAJET [39] to produce a file containing the SUSY particle masses, lifetimes and decay modes. This package takes the outputs of the ISAJET SUGRA or general MSSM programs and produces a data file in a format that can be read into HERWIG by the subroutine HWISSP. In principle the user can produce a similar file provided that the correct format is used, as explained below.

For the mixing terms of the MSSM lagrangian we follow the Haber-Kane [40,41] conventions, so that we differ from ISAJET on the sign for gaugino masses, the ordering and signs of the gaugino current eigenstates, the interchange of the rows and columns of the gaugino mixing matrices, and the sign of the neutral Higgs mixing angle α .

In addition to the decay modes included in the ISAJET package ISAWIG allows for the possibility of violating R-parity and includes the calculation of all 2-body squark and slepton, and 3-body gaugino and gluino R-parity violating (R_p) decay modes.

It can happen that some of the SUSY particle decay modes generated by ISAJET are found to be kinematically forbidden in HERWIG, owing to the slightly different values assumed for the light quark masses. In this case a warning message is printed by HERWIG and these modes are deleted, the other branching ratios being rescaled accordingly. Such modes normally have negligible ISAJET branching ratios anyway, because of their tiny phase space.

The input file organisation expected by HWISSP is as follows. First the SUSY particle and top quark masses and lifetimes (in seconds) are given according to their HERWIG identity codes IDHW, for example:

65 401 927.3980 0.74510E-25 402 925.3307 0.74009E-25etc.

That is,

6

NSUSY = Number of SUSY + top particles IDHW, RMASS(IDHW), RLTIM(IDHW) repeated NSUSY times.

Next each particle's decay modes together with their branching ratios and matrix element codes are given as, for example:

0							
401	0.18842796E-01	0	450	1	0	0	0
:	:	:	:	:	:	:	:

0.32755006E-02 457 0 0 0 401 0 2 6 0 2 0 0 0 402 0.94147678E-02 450etc.

That is,

Number of decay modes for a given particle IDK IDK(IM), BRFRAC(IM), NME(IM), IDKPRD(1-5,IM) repeated for each mode IM all repeated for each particle (NSUSY times).

The order in which the decay products appear is important in order to obtain appropriate showering and hadronization. The correct orderings are indicated in the table below (table 4).

New matrix element codes have been added for SUSY and Higgs decays:

- NME=200, describing the $1 \to 3$ body heavy-quark decays via a virtual H^{\pm} boson. A new function, HWDHWT, was introduced to this end. This can be used to emulate e.g. $t \to bH^+(\to f\bar{f}')$ decays.
- NME = 300 for three-body R_p gaugino and gluino decays.

The indices i, j, k in \mathbb{R}_p gaugino/gluino decays refer to the ordering of the indices in the \mathbb{R}_p couplings in the superpotential. The convention is as in ref. [42].

Next a number of parameters derived from the SUSY lagrangian must be given. These are: the ratio of Higgs VEVs, $\tan \beta$, and the scalar Higgs mixing angle, α ; the mixing parameters for the Higgses, gauginos and the sleptons; the trilinear couplings; and the Higgsino mass parameter μ .

Finally the logical variable RPARTY must be set .FALSE. if R-parity is violated, and the R_p couplings must also be supplied; otherwise not.

Details of the FORMAT statements employed can be found by examining the subroutine HWISSP.

HWISSP reads the data from UNIT = LRSUSY (default LRSUSY = 66). If the data are stored in a fort.LRSUSY file on a UNIX system⁴ no further action is required, but if the data are to be read from a file named fname.dat then appropriate OPEN and CLOSE statements must be added by hand:

```
OPEN(UNIT=LRSUSY,FORM='FORMATTED',STATUS='UNKNOWN',FILE='fname.dat')
CALL HWISSP CLOSE(UNIT=LRSUSY)
```

A number of sets of SUSY parameter files, produced using ISAJET, for the standard LHC SUGRA and GMSB points are available from the ISAWIG home page: http://www.hep.phy.cam.ac.uk/~richardn/HERWIG/ISAWIG/

⁴Or the equivalent, e.g. fortLRSUSY.dat on a VAX system.

Decaying	No. of	Type of mode	Order of decay products			
Particle	products		1st	2nd	3rd	
top	2	two-body to Higgs	Higgs	bottom		
	3	three-body via Higgs/W	quark	s or leptons	bottom	
			from	$h \mathrm{W/Higgs}$		
gluinos	2	without gluon	aı	ny order		
		with gluon	gluon	colour		
				neutral		
	3	R-parity conserved	colour	quark or ant	iquark	
			neutral			
squark	2	gaugino/gluino	gaugino	quark		
or slepton		quark/lepton	gluino	lepton		
	3	weak	sparticle	particles fr	rom	
				W deca	у	
squarks	2	lepton number violated	quark	lepton		
		baryon number violated	quark	quark		
sleptons	2	lepton number violated	quark	or antiquark		
Higgs	2	(s)quark-anti (s) quark	(s)quark	or anti(s)quark		
		(s)lepton-anti (s) lepton	(s)lepton	or anti(s)lepton		
	3	all three-body	colour	quark or ant	iquark	
			neutral	lepton or ant	ilepton	
gaugino	2	squark-quark	quar	k or squark		
		slepton-lepton	leptor	n or slepton		
	3	R-parity conserved	colour	quark or ant	iquark	
			neutral	lepton or ant	ilepton	
gaugino	3	R-parity violating	particles in the order i, j, k as			
or gluino			in	in the superpotential		

Table 4: SUSY decay product ordering.

3.5.2 Processes

The implementation of supersymmetric particle production processes in lepton-antilepton and hadron-hadron collisions is described in sections 4.4 and 4.7, respectively. As in SM processes, we do not include any higher-order QCD corrections to the relevant matrix elements, even though these are now known in many cases. This is in order to avoid double counting of corrections generated approximately by parton showering.

The procedure by which the MSSM matrix elements describing the elementary hard subprocesses are interfaced to the initial- and final-state parton showers is similar to that described in sections 3.1 and 3.2 for the SM case. However, at present showers are generated from partons but not from spartons, whose short lifetimes should make this a reasonable approximation.

We include matrix elements and spin correlations in all SUSY decays as described in [21]. Breit-Wigner mass distributions have been implemented for all unstable SUSY particles, according to their widths as given in the input file. For a list of the most relevant decay modes of MSSM particles, see ref. [22].

One difference between the SM and MSSM implementations of the Higgs decay channels should be mentioned. Whereas for the SM Higgs boson all decay rates are calculated by HERWIG itself, in terms of the other (known) parameters of the SM, in the case of the MSSM scalars these are passed to the generator through the data files.

A more detailed description of the new SUSY reactions in HERWIG, along with the relevant formulae for the hard scattering processes involved, can be found in [22].

We include the possibility of violating R-parity both in the decays of the sparticles and in the initial hard subprocess. The \mathbb{R}_p model we consider is specified by a spectrum which can be given in either the SUGRA, GMSB or a more general MSSM scenario, and a set of \mathbb{R}_p couplings at the weak scale. We include only the tri-linear couplings and not the bi-linear terms which mix the leptons and gauginos; a recent review of these models can be found in [43]. However we do include the possibility that more than one of the \mathbb{R}_p couplings can be non-zero. All the two-body squark and slepton and three-body gaugino and gluino decay modes, and resonant production processes in hadron-hadron collisions are included, as well as a range of production processes in e^+e^- collisions. A decay matrix element is implemented for the threebody decays. The colour structure of these events is very different from that of the MSSM [42], due to the presence of the baryon-number violating (\mathbb{B}) vertex. This means that a new subroutine HWBRCN is required to handle the colour connections between jets in this case. A full discussion of the colour connections in these processes and the matrix elements for the cross sections and decays can be found in [42].

3.5.3 Related changes

A large number of changes have been made in HERWIG to enable SUSY processes to be included in hadron-hadron collisions. The main changes are:

- The subroutine HWDHQK has been replaced by HWDHOB which does both heavy quark and SUSY particle decays.
- The subroutines HWBCON, HWCGSP and HWCFOR have been adapted to handle the colour connections found in normal SUSY decays.
- The subroutine HWBRCN has been included to deal with the inter-jet colour connections arising in \mathbb{R}_p SUSY. Also HWCBVI, HWCBVT and HWCBCT have been added to handle the hadronization of baryon number violating (\mathbb{B}) SUSY decays and processes. If the variable RPARTY=.TRUE. (default) then the old HWBCON colour connection code is used, else the new HWBRCN.

3.6 Spin correlations

In addition to the spin correlations in parton showers and vector boson decays discussed above, in versions 6.4 and higher spin correlation effects are included in processes where top quarks, τ leptons and SUSY particles are produced, as described in [21]. At the moment the effects are only calculated for the production of these particles in the following processes: IPROC=100-199, 700-799, 800-899, 1300-1399, 1400-1499, 1500-1599, 1700-1799, 2000-2099, 2800-2825, 3000-3030, 4000-4199. However, if these particles are produced in other processes, the spin correlation algorithm will still be used to perform their decays. The correlations are also included for the decay of the MSSM Higgs bosons, regardless of how they are produced.

The spin correlations are controlled by the logical variable⁵ SYSPIN [.TRUE.] which switches the correlations on. If required the correlations are initialised by the new routine HWISPN. This routine initialises the two, three and four body matrix elements.

The three and four body matrix elements can be used separately to generate the decay distributions without spin correlation effects. These are switched on by the switches THREEB [.TRUE.] for three body decay and FOURB [.FALSE.] for four body decays. The four body decays are only important in SUSY Higgs studies, and have small branching ratios. However, they take some time to initialise and are therefore switched off by default.

The initialisation of the spin correlations and/or decay matrix elements can be time consuming and we have therefore included an option to read/write the information. The information is written to unit LWDEC [88] and read from LRDEC [0]. If either are zero the data is not written/read. If IPRINT=2 then information on the branching ratios for the decay modes and the maximum weights for the matrix elements is outputted.

If the spin correlation (SYSPIN) or matrix element switches (THREEB, FOURB) are .TRUE., then the matrix element codes (NME entries) for the decays concerned are not used; the calculated matrix elements are used instead.

When we included spin correlations in HERWIG6.4 [21] we did not include either R-parity violating decays or decays producing gravitinos in the algorithm. This led to HERWIG stopping when such decays were included. This of course could be stopped by switching the spin correlations off, i.e. SYSPIN=.FALSE.. In version 6.5, we have included the relevant matrix elements for R-parity violating decays and hard processes and decays producing gravitinos. At the same time we have made changes so that at both the initialisation and event generation stages many of the terminal warnings which were caused by the code not having the correct matrix elements are now information-only warnings. If you still get terminal error messages from any of the spin correlation routines please let us know.

⁵Default values for input variables are shown in square brackets.

The effect of polarization for incoming leptonic beams in MSSM and R_p SUSY processes has also been included. These effects are included both in the production of SUSY particles and via the spin correlation algorithm in their decays.

3.7 Hadronization

For a general hard process in hadron-hadron collisions, we have to consider: (a) the representation of the incoming partons as constituents of the incident hadrons; (b) the conversion of the emitted partons into outgoing hadrons; (c) the 'underlying soft event' associated with the presence of spectator partons.

The first of these is dealt with through the use of non-perturbative parton distribution functions, which are discussed below in section 4.1.1, and by the remnant hadronization model. The cluster model for hadron formation, remnant hadronization and the underlying event is as follows.

3.7.1 Cluster model

The preconfinement property mentioned in section 1 is used by HERWIG as the basis for a simple hadronization model which is local in colour and independent of the hard process and the energy [4, 7].

After the perturbative parton showering, all outgoing gluons are split non-perturbatively, into light quark-antiquark or diquark-antidiquark pairs (the default option is to disallow diquark splitting). At this point, each jet consists of a set of outgoing quarks and antiquarks (also possibly some diquarks and antidiquarks) and, in the case of spacelike jets, a single incoming valence quark or antiquark. The latter is replaced by an outgoing spectator carrying the opposite colour and the residual flavour and momentum of the corresponding beam hadron.

In the limit of a large number of colours, each final-state colour line can now be followed from a quark/anti-diquark to an antiquark/diquark with which it can form a colour-singlet cluster.⁶ By virtue of pre-confinement, these clusters have a distribution of mass and spatial size that peaks at low values, falls rapidly for large cluster masses and sizes, and is asymptotically independent of the hard subprocess type and scale.

The clusters thus formed are fragmented into hadrons. If a cluster is too light to decay into two hadrons, it is taken to represent the lightest single hadron of its flavour. Its mass is shifted to the appropriate value by an exchange of 4-momentum with a neighbouring cluster in the jet. Similarly, any diquark-antidiquark clusters with masses below threshold for decay into a baryon-antibaryon pair are shifted to the threshold via a transfer of 4-momentum to a neighbouring cluster.

⁶The situation when baryon number is violated is more complicated and is discussed in [44] for the Standard Model and in [42] for R-parity violating SUSY models.

Those clusters massive enough to decay into two hadrons, but below a fission threshold to be specified below, decay isotropically ⁷ into pairs of hadrons selected in the following way. A flavour f is chosen at random from among u, d, s, the six corresponding diquark flavour combinations, and c. For a cluster of flavour $f_1\bar{f}_2$, this specifies the flavours $f_1\bar{f}$ and $f\bar{f}_2$ of the decay products, which are then selected at random from tables of hadrons of those flavours. See section 7 for details of the hadrons included. The selected choice of decay products is accepted in proportion to the density of states (phase space times spin degeneracy) for that channel. Otherwise, f is rejected and the procedure is repeated.

The above method of selection for cluster decays is simple and fast but does not automatically satisfy constraints such as strong isospin symmetry. The decay rate into hadrons of a certain flavour depends on the average phase space for channels involving that flavour. Thus, for example, the existence of the η or η' , with the same quark content as the π^0 , leads to a slight reduction of direct π^0 production relative to π^+ and π^- . Quantitatively, the effect is too small to be observed even with the high statistics of the LEP1 data. However, the method can give rise to strange effects if the particle data tables are extended, and modifications to avoid this have been proposed [45].

In the decays of clusters to η or η' , the parameter **ETAMIX** gives the η_8/η_0 mixing angle in degrees (default = -20). Rates are not very sensitive to its exact value, as the η'/η suppression is dominated by mass effects in the cluster model. See section 7 for more details.

A fraction of clusters have masses too high for isotropic two-body decay to be a reasonable ansatz, even though the cluster mass spectrum falls rapidly (faster than any power) at high masses. These are fragmented using an iterative fission model until the masses of the fission products fall below the fission threshold. In the fission model the produced flavour f is limited to u, d or s and the product clusters $f_1 \bar{f}$ and $f \bar{f}_2$ move in the directions of the original constituents f_1 and \bar{f}_2 in their c.m. frame. Thus the fission mechanism is not unlike string fragmentation [46].

In HERWIG there are three main fission parameters, CLMAX, CLPOW and PSPLT. The maximum cluster mass parameter CLMAX and CLPOW specify the fission threshold M_f according to the formula

$$M_f^{\rm CLPOW} = {\rm CLMAX}^{\rm CLPOW} + (m_1 + m_2)^{\rm CLPOW}$$

where m_1 and m_2 are the quark mass parameters RMASS(i) for flavours f_1 and f_2 (see section 3.2). The parameter PSPLT specifies the mass spectrum of the produced clusters, which is taken to be M^{PSPLT} within the allowed phase space. Provided the parameter CLMAX is not chosen too small (the default value is 3.35 GeV), the gross features of events are insensitive to the details of the fission model, since only a small

⁷Except for those containing a 'perturbative' quark when CLDIR = 1 — see below.

fraction of clusters undergo fission. However, the production rates of high- p_t or heavy particles (especially baryons) are affected, because they are sensitive to the tail of the cluster mass distribution. The default value of the power CLPOW is 2. Smaller values will increase the yield of heavier clusters (and hence of baryons) for heavy quarks, without affecting light quarks much. For example, the default value gives no *b*-baryons (for the default value of CLMAX) whereas CLPOW = 1.0 makes the ratio of *b*-baryons to *b*-hadrons about 1/4.

There is also a switch CLDIR for cluster decays. If CLDIR = 1 (the default) then a cluster that contains a 'perturbative' quark, i.e. one coming from the perturbative stage of the event (the hard process or perturbative gluon splitting) 'remembers' its direction. Thus when the cluster decays, the hadron carrying its flavour continues in the same direction (in the cluster c.m. frame) as the quark. This considerably hardens the spectrum of heavy hadrons, particularly of *c*- and *b*-flavoured hadrons. It also introduces a tendency for baryon-antibaryon pairs preferentially to align themselves with the event axis (the 'TPC/2 γ string effect' [47]). CLDIR = 0 turns off this option, treating clusters containing quarks of perturbative and non-perturbative origin equivalently. In the CLDIR = 1 option, the parameter CLSMR (default = 0.0) allows for a gaussian smearing of the direction of the perturbative quark's momentum. The smearing is actually exponential in $1 - \cos \theta$ with mean CLSMR. Thus increasing CLSMR decorrelates the cluster decay from the initial quark direction.

The process of *b*-quark hadronization requires special treatment and the results obtained using HERWIG are still not fully satisfactory. Generally speaking, it is difficult to obtain a sufficiently hard B-hadron spectrum and the observed *b*-meson/*b*-baryon ratio. These depend not only on the perturbative subprocess and parton shower but also on non-perturbative issues such as the fraction of *b*-flavoured clusters that become a single B meson, the fractions that decay into a B meson and another meson, or into a *b*-baryon and an antibaryon, and the fraction that are split into more clusters. Thus the properties of *b*-jets depend on the parameters RMASS(5), CLMAX, CLPOW and PSPLT in a rather complicated way. In practice these parameters are tuned to global final-state properties and one needs extra parameters to describe *b*-jets.

A parameter B1LIM has therefore been introduced to allow clusters somewhat above the $B\pi$ threshold mass $M_{\rm th}$ to form a single B meson if

$$M < M_{\rm lim} = (1 + \text{B1LIM})M_{\rm th}$$

The probability of such single-meson clustering is assumed to decrease linearly for $M_{\rm th} < M < M_{\rm lim}$. This has the effect of hardening the B spectrum if B1LIM is increased from the default value of zero. In addition, in version 6, the parameters PSPLT, CLDIR and CLSMR have been converted into two-dimensional arrays, with the first element controlling clusters that do not contain a *b*-quark and the second those that do. Thus tuning of *b*-fragmentation can now be performed separately from other

flavours, by setting CLDIR(2) = 1 and varying PSPLT(2) and CLSMR(2). By reducing the value of PSPLT(2), further hardening of the B-hadron spectrum can be achieved.

3.7.2 Underlying soft event

In hadron-hadron and lepton-hadron collisions there are 'beam clusters' containing the spectators from the incoming hadrons. In the formation of beam clusters, the colour connection between the spectators and the initial-state parton showers is cut by the forced emission of a soft quark-antiquark pair. The underlying soft event in a hard hadron-hadron collision is then assumed to be a soft collision between these two beam clusters. In a lepton-hadron collision the corresponding 'soft hadronic remnant' is represented by a soft collision between the beam cluster and the adjacent cluster, i.e. the one produced by the forced emission mentioned above.

The model used for the underlying event is based on the minimum-bias $p\bar{p}$ event generator of the UA5 Collaboration [48], modified to make use of our cluster fragmentation algorithm. This model is explained in the following subsection.

Adding 10000 to the HERWIG process code IPROC suppresses the underlying event, in which case the beam clusters are simply fragmented like other clusters, without any soft collision. The parameter PRSOF enables one to produce an underlying event in only a fraction PRSOF of events (default = 1.0). Adding 10000 to IPROC is thus equivalent to setting PRSOF = 0.

A parameter BTCLM is available to users to adjust the mass parameter equivalent to PMBM1 (see below) in remnant cluster formation. Its default value, 1.0, is identical to previous versions. There is also an option for the special treatment of the splitting of clusters containing hadron (or photon) remnants. IOPREM = 0 gives the fragments a gaussian mass spectrum typical of soft processes. When IOPREM = 1 (default), the child containing the remnant is treated as before but the other cluster, containing a perturbative parton, is treated as a normal cluster, with mass spectrum M^{PSPLT} .

Two special remnant 'particles' have been defined: 'REMG ' with IDHW = 71, IDHEP = 98 and 'REMN ' with IDHW = 72, IDHEP = 99. These are remnant photons and nucleons respectively. They are identical to photons and nucleons, except that gluons are labelled as valence partons and, for the nucleon, valence quark distributions are set to zero. They are used by an external package for simulating multi-parton interactions, called JIMMY [49]. See section 9.7 for further details.

3.7.3 Minimum bias processes

The minimum-bias event generator of the UA5 Collaboration [48] starts from a parametrization of the $p\bar{p}$ inelastic charged multiplicity distribution as a negative binomial distribution. In HERWIG version 6, the relevant parameters are made available to the user for modification, the default values being the UA5 ones as used in previous versions. These parameters are given in table 5.

Description	Default
$a \text{ in } \bar{n} = as^b + c$	9.110
$b \text{ in } \bar{n} = as^b + c$	0.115
$c \text{ in } \bar{n} = as^b + c$	-9.500
$a \text{ in } 1/k = a \ln s + b$	0.029
$b \text{ in } 1/k = a \ln s + b$	-0.104
$a \text{ in } (M - m_1 - m_2 - a)e^{-bM}$	0.4
	2.0
p_t slope for d, u	5.2
1 · 1 /	3.0
	5.2
10 1 11	
	$a \text{ in } \bar{n} = as^{b} + c$ $b \text{ in } \bar{n} = as^{b} + c$ $c \text{ in } \bar{n} = as^{b} + c$ $a \text{ in } 1/k = a \ln s + b$

 Table 5: Soft/min.bias parameters.

The first three parameters control the mean charged multiplicity \bar{n} at c.m. energy \sqrt{s} as indicated. The next two specify the parameter k in the negative binomial charged multiplicity distribution,

$$P(n) = \frac{\Gamma(n+k)}{n! \, \Gamma(k)} \frac{(\bar{n}/k)^n}{(1+\bar{n}/k)^{n+k}}.$$

The parameters PMBM1 and PMBM2 describe the distribution of cluster masses M in the soft collision. These soft clusters are generated using a flat rapidity distribution with gaussian shoulders. The transverse momentum distribution of soft clusters has the form

$$P(p_t) \propto p_t \exp\left(-b\sqrt{p_t^2 + M^2}\right) ,$$

where the slope parameter b depends as indicated on the flavour of the quark or diquark pair created when the cluster was produced. As an option, for underlying events the value of \sqrt{s} used to choose the multiplicity n may be increased by a factor ENSOF to allow for an enhanced underlying activity in hard events. The actual charged multiplicity is taken to be n plus the sum of the moduli of the charges of the colliding hadrons or clusters.

There is now also an interface to the multiple-interaction model JIMMY [49]. For this purpose, several routines have been added or modified. New are HWHREM for identifying and cleaning up the beam remnants and HWHSCT to administer the extra scatters. Minor modifications to HWBGEN and HWSBRN suppress energy conservation

errors when ISLENT = -1; HWSSPC has an improved approximation for remnant mass at high energies; and HWUPCM improves safety against negative square roots.

3.8 Spacetime structure

The space-time structure of events is available for all types of subprocess. The production vertex of each parton, cluster, unstable resonance and final-state particle is supplied in the VHEP array of /HEPEVT/. Set PRVTX = .TRUE. to include this information when printing the event record (120 column format). The units are: x, y, zin mm and t in mm/c. In the case of partons and clusters the production points are always given in a local coordinate system with its origin at the relevant hard subprocess. This helps to separate the fermi-scale partonic showers from millimetre-scale distances possible in particle decays, for example the partonic decays of heavy (c, b)hadrons. The vertices of hadrons produced in cluster decays are always corrected back into the laboratory coordinate system.

It is possible to vary the principal interaction point, assigned to the c.m. frame entry in /HEPEVT/ (with ISTHEP = 103), by setting PIPSMR = .TRUE. The smearing is generated by the routine HWRPIP according to a triple gaussian given by parameters VIPWID(I) (I = 1,2,3 for x, y, z widths): the default values correspond to LEP1.

It is also possible to veto particle decays that would occur outside a specified volume by setting MAXDKL = .TRUE. Each putative decay is tested in HWDXLM and if the particle would have decayed outside the chosen volume it is frozen and labelled as final state. Using IOPDKL = 1, 2 selects a cylindrical or spherical allowed region (centred about the origin): then parameters DXRCYL, DXZMAX or DXRSPH specify the dimensions of the region.

3.8.1 Particle decays

Lepton and hadron lifetimes (in seconds) are supplied in the array RLTIM. In the case of MSSM (s)particles, including Higgs states, RLTIM values are entered through the input files (see discussion in section 3.5.2). The lifetimes of heavy quarks (top and any hypothetical extra generations) and weak bosons (including the SM Higgs) are derived from their calculated or specified widths in HWUDKS, whilst light quarks and gluons are given an effective minimum width that acts as a lifetime cutoff — see below. All particles whose lifetimes are larger than PLTCUT are set stable.

The proper (i.e. rest-frame) time t^* at which an unstable lepton or hadron decays is generated according to the exponential decay law with mean lifetime $\langle t^* \rangle = \tau \equiv$ RLTIM:

Prob(proper time >
$$t^*$$
) = exp($-t^*/\tau$).

The laboratory-frame decay time t and distance travelled d are obtained by applying a boost: $t = \gamma t^*$, $d = \beta \gamma t^*$ where $\beta = v/c$ and $\gamma = 1/\sqrt{1-\beta^2}$. The production vertices of the daughter particles are then calculated by adding the distance travelled by the mother particle as given above to its production vertex. The mean lifetime τ of a particle is set, taking into account its width and virtuality, by:

$$\tau(q^2) = \frac{\hbar \sqrt{q^2}}{\sqrt{(q^2 - M^2)^2 + (\Gamma q^2/M)^2}}.$$

This formula is used for all particles: light partons; heavy quarks and weak bosons, which have appreciable widths; resonances; and unstable leptons. It interpolates between $\tau = \hbar/\Gamma$ for a particle that is on mass-shell and $\tau = \hbar\sqrt{q^2}/(q^2 - M^2)$ for one that is far off mass-shell.

3.8.2 Parton showers

The above prescription, based on an exponential proper lifetime distribution, is also used to describe parton showers. For light quarks and gluons, whose natural widths are small, this could lead to unreasonably large distances being generated in the final, low virtuality steps of showering. To avoid this they are given a width $\Gamma = \text{VMIN2}/M$; the parameter VMIN2 (default value 0.1 GeV²) acts effectively as a lower limit on a parton's virtuality. This is particularly important for the forced splitting of gluons (see section 3.7.1), which uses $\tau = \hbar \text{RMASS}(13)/\text{VMIN2}$.

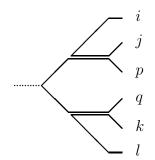
3.8.3 Hadronization

In the case of a cluster its initial production vertex is taken as the midpoint of a line perpendicular to the cluster's direction of travel and with its two ends on the trajectories of the constituent quark-antiquark pair. If such a cluster undergoes a forced splitting to two clusters the string picture is adopted. The vertex of the light quark pair is positioned so that the masses of the two daughter clusters would be the same as those for two equivalent string fragments. The production vertices of the daughter clusters are given by the first crossing of their constituent $q\bar{q}$ pairs. The production positions of primary hadrons from cluster decays are smeared, relative to the cluster position, according to a gaussian distribution of width 1/(cluster mass).

3.8.4 Colour rearrangement

HERWIG version 6 contains a colour rearrangement model based on the space-time structure of an event at the end of the parton shower. This is illustrated in the simple example shown below where showering results in a colour-neutral $qgg\bar{q}$ final state. In the conventional HERWIG hadronization model (corresponding to the default value of the reconnection parameter, CLRECO = .FALSE.), after a non-perturbative splitting of the final-state gluons, colour singlet clusters are formed from neighbouring $q\bar{q}$ pairs: (ij)(pq)(kl). However when CLRECO = .TRUE. the program first creates colour singlet clusters as normal but then checks all (non-neighbouring) pairs of clusters to test if a colour rearrangement lowers the sum of the clusters' spatial sizes added

in quadrature. A cluster's size d_{ij} is defined to be the Lorentz-invariant space-time distance between the production points of its constituent quark q_i and antiquark \bar{q}_j . If an allowed alternative is found, that is, $(ij)(kl) \rightarrow (il)(jk)$ such that $|d_{ij}|^2 + |d_{kl}|^2 > |d_{il}|^2 + |d_{kl}|^2$, then it is accepted with a probability given by the parameter PRECO (default value 1/9).



Note that not all colour rearrangements are allowed, for instance in the example shown $(ij)(pq) \rightarrow (iq)(jp)$ is forbidden since the cluster (jp) is a colour octet — it contains both products from a non-perturbative gluon splitting.

Multiple colour rearrangements are considered by the program, as are those between clusters in jets arising from a single, colour neutral source, for example Z^0 decay (as shown above), or due to more than one source, for example $e^+e^- \rightarrow W^+W^- \rightarrow 4$ jets. In the latter case a new parameter, EXAG, is available to exaggerate the lifetime of the W^{\pm} or any other weak boson, so that any dependence of rearrangement effects on source separation can be investigated.

The CLRECO option can be used for all the processes available in HERWIG. Note, however, that before using the program with CLRECO = .TRUE. for detailed physics analyses the default parameters should be retuned to LEP data with this option switched on.

3.8.5 $B-\overline{B}$ mixing

When MIXING = .TRUE, particle-antiparticle mixing for $B^0_{d,s}$ mesons is implemented. The probability that a meson is mixed when it decays is given in terms of its lab-frame decay time t by:

$$P_{\rm mix}(t) = \frac{1}{2} - \frac{\cos(Xtm/c\tau E)}{2\cosh(Ytm/c\tau E)}$$

where $X = \Delta M/\Gamma$, $Y = \Delta \Gamma/2\Gamma$ and m, τ , E are the B⁰ mass, lifetime and energy. The ratios X and Y are stored in XMIX(I) and YMIX(I), I = 1, 2 for q = s, d. Whenever a neutral B meson occurs in an event, a copy of the original entry is always added to the event record, with ISTHEP = 200, which gives the particle's flavour at the production (or cluster decay) time. This is in addition to the usual decaying particle entry with ISTHEP = 199.

Name	Description	Default
PART1	Type of particle in beam 1	'PBAR '
PART2	Type of particle in beam 2	'P '
PBEAM1	Momentum of beam 1	900.0
PBEAM2	Momentum of beam 2	900.0
IPROC	Type of process to generate	1500
MAXEV	Number of events to generate	100

 Table 6: Main program variables.

4. Processes

4.1 Beams

As indicated in table 6, a number of variables must be set in the main program HWIGPR to specify what is to be simulated. The beam particle types PART1, PART2 can take any of the values NAME listed in table 7.

In the case of point-like photon/QCD processes, IPROC = 5000-5999, the first particle must be the photon or a lepton. In addition, beams 'K+ ' and 'K- ' are supported for minimum bias non-diffractive soft hadronic events (IPROC = 8000) only. In the case that the beam momenta PBEAM1 and PBEAM2 are not equal, the default procedure (USECMF = .TRUE.) is to generate events in the beambeam centre-of-mass frame and boost them back to the laboratory frame afterwards.

In hadronic processes with lepton beams (e.g. photoproduction in ep), the lepton \rightarrow

	NAME		NAME
e^+	,Е+ ,	e^-	'E- '
μ^+	'MU+ '	μ^-	'MU- '
ν_e	'NU_E '	$\bar{\nu}_e$	'NU_EBAR '
$ u_{\mu}$	'NU_MU '	$\bar{ u}_{\mu}$	'NU_MUBAR'
ν_{τ}	'NU_TAU '	$\bar{\nu}_{\tau}$	'NU_TAUBR'
p	'P '	\bar{p}	'PBAR '
n	'N '	\bar{n}	'NBAR '
π^+	'PI+ '	π^{-}	'PI- '
γ	'GAMMA '		

 Table 7: Beam particles.

lepton + photon vertex uses the full transverse-momentum dependent splitting function, with exact light-cone kinematics, i.e the Equivalent Photon Approximation (EPA). This means that the photon-hadron collision has a transverse momentum in the lepton-hadron frame and must be boosted to a frame where it has no transverse momentum. Thus the c.m.f. boost described above is always used in these processes, regardless of the value of USECMF. The correct lower energy cutoff appropriate to the hadronic process is applied to the photon. The Q^2 of the photon is generated within the kinematically allowed limits, or the user-defined limits Q2WWMN and Q2WWMX (defaults 0 and 4) whichever is more restrictive.⁸ Similarly for the photon's light-cone momentum fraction, with user-defined limits YWWMIN and YWWMAX (default 0 and 1).

⁸The WW in parameter names is a relic from earlier versions that used the less accurate Weizsacker-Williams approximation.

Together with the Bjorken y-variable limits YBMIN and YBMAX, this allows different ranges for the tagged and untagged photons in two-photon DIS.

4.1.1 Parton distributions

The parton momentum fraction distributions of the beam particles are used in the generation of initial-state parton showers and also in the non-perturbative process of linking the shower with the beam hadron and its remnant. Since the parton showering is done in leading-logarithmic order, there is no strong motivation to use next-to-leading order parton distributions, although this has become customary since the most up-to-date distributions are deduced from next-to-leading order fits to (inclusive) data. Thus the most common option is to use the interface to the PDFLIB parton distribution library [50].

The HERWIG interface is compatible with PDFLIB version 4. AUTPDF should be set to the author group as listed in the PDFLIB manual, e.g. 'MRS', and MODPDF to the set number in the new convention. It is permissible to choose the PDFLIB set independently for each of the two beams. For example, to use MRS D– for the proton and Gordon-Storrow set 1 for the photon in γ -hadron or lepton-hadron collisions, one sets:

```
AUTPDF(2)='MRS'
MODPDF(2)=28
AUTPDF(1)='GS'
MODPDF(1)=2
```

If the PDFLIB interface is not used, the parton distributions are chosen from the HERWIG internal sets according to the value of the parameter NSTRU. The default parton distributions in HERWIG versions prior to 6.3 were very old and did not include fits to any of the HERA data. Therefore several new PDFs have been included in versions 6.3 and higher. These are shown in table 8.

It should be noted that we have only added leading-order fits because the evolution algorithms in HERWIG, in particular the backward-evolution algorithm for initial-state parton showering, are only leading-order and therefore inconsistencies could occur with next-to-leading-order distributions.

The new default structure function set NSTRU=8 is the average of two of the published fits [51], because this has been found [52] to be closer to the central value of more recent next-to-leading-order fits. The other fits can then be used to assess the effects of varying the high-x gluon.

These new HERWIG parton distributions are only available for nucleons. For pion beams, either the old NSTRU=1,2 pion sets or PDFLIB should be used.

For photons, the default is to use the Drees-Grassie parton distributions [53]. The heavy quark content of the photon uses the corrections to the Drees-Grassie distribution functions for light quarks, calculated by Drees and Kim [54]. There is also an interface to the Schuler-Sjöstrand [55] parton distribution functions for the

NSTRU	Description
6	Central α_S and gluon leading-order fit of [51]
7	Higher gluon leading-order fit of [51]
8	Average of central and higher gluon leading-order fits of [51]

 Table 8: New internal MRST parton distributions.

photon, version 2. These appear as PDFLIB sets with author group 'SaSph', but are actually implemented via a call to their SASGAM code. The value in MODPDF specifies the set (1-4 for 1D [recommended set],1M, 2D,2M), whether the Bethe-Heitler process is used for heavy flavours (add 10), whether the P^2 -dependence is included (add 20), and which of their P^2 models is used (add 100 times their IP2 parameter).

An option to damp the parton distributions of off mass-shell photons relative to on-shell photons, according to the scheme of Drees and Godbole [56] has been introduced. The adjustable parameter PHOMAS defines the crossover from the non-suppressed to suppressed regimes. Recommended values lie in the range from QCDLAM to 1 GeV. The default value PHOMAS = 0 corresponds to no suppression, as in previous versions.

4.2 Summary of subprocesses

We give in table 9 a list of the currently available hard subprocesses **IPROC**. More detailed descriptions are given in sections 4.3–4.12, and then in section 4.13 there are instructions to users on how to add a new process.

IPROC	Process
100	$\ell^+\ell^- \to q\bar{q}(g) \text{ (all } q \text{ flavours)}$
100 + IQ	$\ell^+\ell^- \to q\bar{q}(g) \ (\mathrm{IQ}=1,2,3,4,5,6 \ \mathrm{for} \ q=d,u,s,c,b,t)$
107	$\ell^+\ell^- \to gg(g)$ (fictitious process)
110	$\ell^+\ell^- \to q\bar{q}g$ (all flavours)
110 + IQ	$\ell^+\ell^- \to q\bar{q}g$ (IQ as above)
120	$\ell^+\ell^- \to q\bar{q}$ (all flavours, no hard gluon correction)
$120 + \mathrm{IQ}$	$\ell^+\ell^- \to q\bar{q}$ (IQ as above, no hard gluon correction)
127	$\ell^+\ell^- \to gg$ (fictitious process, no hard gluon correction)
150+IL	$\ell^+\ell^- \to \ell'\bar{\ell}'$ (IL = 1, 2, 3 for $\ell' = e, \mu, \tau$, N.B. $\ell \neq \ell'$)
200	$\ell^+\ell^- \to W^+W^-$ (see sect. 4.3.2 on control of W/Z decays)
250	$\ell^+\ell^- \to Z^0 Z^0$ (see sect. 4.3.2 on control of W/Z decays)
300	$\ell^+\ell^- \to Z^0 H^0_{\rm SM} \to Z^0 q \bar{q} \text{ (all flavours)}$
300 + IQ	$\ell^+\ell^- \to Z^0 H^0_{\rm SM} \to Z^0 q \bar{q} \ (IQ \text{ as above})$
306+IL	$\ell^+\ell^- \to Z^0 H^0_{\rm SM} \to Z^0 \ell \bar{\ell}$ (IL as above)
310, 311	$\ell^+\ell^- \to Z^0 H^0_{\rm SM} \to Z^0 W^+ W^-, \ Z^0 Z^0 Z^0$
Table 9: Process codes. (Continues)	

IPROC	Process					
312	$\ell^+\ell^- \to Z^0 H^0_{\rm SM} \to Z^0 \gamma \gamma$					
399	$\ell^+\ell^- \to Z^0 H^0_{\rm SM} \to Z^0$ anything					
400+ID	$\ell^+\ell^- \rightarrow \nu\bar{\nu}H^0_{\rm SM} + \ell^+\ell^-H^0_{\rm SM}$ (ID as in IPROC = 300 + ID)					
500+ID	$\ell^+\ell^- \to \ell^+\ell^-\gamma\gamma \to \ell^+\ell^-q\bar{q}/\ell\bar{\ell}/W^+W^-$					
	(ID=0-10 as in IPROC = 300 + ID)					
550 + ID	$\ell^+\ell^- \to \ell\nu_\ell\gamma W \to \ell\nu_\ell q\bar{q}'/\ell\bar{\ell}' \text{ (ID=0-9 as in IPROC} = 300 + \text{ID})$					
600	$\ell^+\ell^- \to q\bar{q}gg, q\bar{q}q'\bar{q}' \text{ (all } q \text{ flavours)}$					
600 + IQ	$\ell^+\ell^- \to q\bar{q}gg, q\bar{q}q'\bar{q}'$ (IQ as above)					
	After generation, IHPRO is subprocess (see sect. $4.3.5$)					
700-99	Minimal Supersymmetric Standard Model (MSSM) processes					
700	$\ell^+\ell^- \rightarrow 2$ -sparticle processes (sum of 710, 730, 740 and 760)					
710	$\ell^+\ell^- \rightarrow \text{neutralino pairs (all neutralinos)}$					
706 + 4IN1+IN2	$\ell^+\ell^- \to \widetilde{\chi}^0_{IN1}\widetilde{\chi}^0_{IN2}$ (IN1,2=neutralino mass eigenstate)					
	$\ell^+\ell^- \to \text{chargino pairs (all charginos)}$					
728 + 2IC1 + IC2	$\ell^+\ell^- \to \widetilde{\chi}^+_{\rm IC1} \widetilde{\chi}^{\rm IC2}$ (IC1,2=chargino mass eigenstate)					
740	$\ell^+\ell^- \to \underset{\sim}{\text{slepton pairs (all flavours)}}$					
	$\ell^+\ell^- \to \tilde{\ell}_{L,R}\tilde{\ell}^*_{L,R} \ (\text{IL}=1,2,3 \text{ for } \tilde{\ell}=\tilde{e},\tilde{\mu},\tilde{\tau})$					
737 + 5IL	$\ell^+\ell^- \to \widetilde{\ell}_L \widetilde{\ell}_L^*$ (IL as above)					
738 + 5IL	$\ell^+\ell^- \to \widetilde{\ell}_L \widetilde{\ell}_R^*$ (IL as above)					
739 + 5IL	$\ell^+\ell^- \to \widetilde{\ell}_R \widetilde{\ell}_R^*$ (IL as above)					
740 + 5IL	$\ell^+\ell^- \to \widetilde{\nu}_L \widetilde{\nu}_L^* $ (IL = 1, 2, 3 for $\widetilde{\nu}_e, \widetilde{\nu}_\mu, \widetilde{\nu}_\tau$)					
760	$\ell^+\ell^- \to \text{squark pairs (all flavours)}$					
$757{+}4IQ$	$\ell^+\ell^- \to \widetilde{q}_{L,R}\widetilde{q}^*_{L,R} \ (\mathtt{IQ}=1,2,3,4,5,6 \ \mathrm{for} \ \widetilde{q}=\widetilde{d}, \widetilde{u}, \widetilde{s}, \widetilde{c}, \widetilde{b}, \widetilde{t})$					
$758{+}4IQ$	$\ell^+\ell^- o \widetilde{q}_L \widetilde{q}_L^*$ (IQ as above)					
$759{+}4IQ$	$\ell^+\ell^- o \widetilde{q}_L \widetilde{q}_R^*$ (IQ as above)					
$760{+}4IQ$	$\ell^+\ell^- o \widetilde{q}_R \widetilde{q}_R^*$ (IQ as above)					
800-99	R-parity violating supersymmetric processes					
800	Single sparticle production, sum of 810–840					
810	$\ell^+\ell^- \to \widetilde{\chi}^0 \nu_i$, (all neutralinos)					
	$\ell^+\ell^- \to \widetilde{\chi}^0_{\rm IN} \nu_i$, (IN=neutralino mass state)					
	$\ell^+\ell^- \to \widetilde{\chi}^- e_i^+ \text{ (all charginos)}$					
	$\ell^+\ell^- \to \widetilde{\chi}_{\mathrm{IC}}^- e_i^+, (\mathrm{IC=chargino\ mass\ state})$					
	$\ell^+\ell^- \to \widetilde{\nu}_i Z^0 \text{ and } \ell^+\ell^- \to \widetilde{\ell}_i^+ W^-$					
	$\ell^+\ell^- \to \widetilde{\nu}_i h^0/H^0/A^0$ and $\ell^+\ell^- \to \widetilde{\ell}_i^+H^-$					
	$\ell^+\ell^- o \widetilde{ u}_i\gamma$					
860	Sum of 870 and 880					
	$\ell^+\ell^- \to \ell^+\ell^-$, via LLE only					
867+3IL1+IL2	$\ell^+\ell^- \to \ell^+_{\rm IL1}\ell^{\rm IL2}$ (IL1,2=1,2,3 for e, μ, τ)					
	Table 9: Process codes. (Continues)					

IPROC	Process
880	$\ell^+\ell^- \to \bar{d}d$, via LLE and LQD
877+3IQ1+IQ2	$\ell^+\ell^- \rightarrow d_{\mathrm{IL}1} \bar{d}_{\mathrm{IL}2}$ (IQ1,2=1,2,3 for d,s,b)
910	$\ell^+\ell^- \to \nu_e \bar{\nu}_e h^0 + e^+ e^- h^0$
920	$\ell^+\ell^- \to \nu_e \bar{\nu}_e H^0 + e^+ e^- H^0$
960	$\ell^+\ell^- o Z^0 h^0$
970	$\ell^+\ell^- \to Z^0 H^0$
955	$\ell^+\ell^- \to H^+H^-$
965	$\ell^+\ell^- o A^0 h^0$
965	$\ell^+\ell^- \to A^0 H^0$
1000+ID	$\ell^+\ell^- \to t\bar{t}H^0_{\rm SM}$ (ID as in IPROC=300+ID)
1110+IQ	$\ell^+\ell^- \to q \bar{q} h^0 \;(\text{IQ as in IPROC}{=}100{+}\text{IQ})$
1116+IL	$\ell^+\ell^- \rightarrow \ell^+\ell^- h^0 $ (IL=1,2,3 for e, μ, τ)
$1120 + \mathrm{IQ}$	$\ell^+\ell^- \to q \bar{q} H^0 $ (IQ as in IPROC=100+IQ)
1126 + IL	$\ell^+\ell^- \rightarrow \ell^+\ell^- H^0 $ (IL=1,2,3 for e, μ, τ)
1130 + IQ	$\ell^+\ell^- \to q \bar{q} A^0 $ (IQ as in IPROC=100+IQ)
1136 + IL	$\ell^+\ell^- \rightarrow \ell^+\ell^- A^0 $ (IL=1,2,3 for e, μ, τ)
1140	$\ell^+\ell^- \to d\bar{u}H^+ + \text{ch. conj.}$
1141	$\ell^+\ell^- \to s\bar{c}H^+ + \text{ch. conj.}$
1142	$\ell^+\ell^- \to b\bar{t}H^+ + \text{ ch. conj.}$
1143	$\ell^+\ell^- \to e \bar{\nu}_e H^+ + \text{ch. conj.}$
1144	$\ell^+\ell^- \to \mu \bar{\nu}_\mu H^+ + \text{ ch. conj.}$
1145	$\ell^+\ell^- \to \tau \bar{\nu}_\tau H^+ + \text{ ch. conj.}$
1200-99	Reserved for other $\ell^+\ell^-$ processes
1300	$q\bar{q} \to Z^0/\gamma \to q'\bar{q}'$ (all flavours)
$1300 + \mathrm{IQ}$	$q\bar{q} \to Z^0/\gamma \to q'\bar{q}' \ (IQ = 1, 2, 3, 4, 5, 6 \text{ for } q = d, u, s, c, b, t)$
1350	$q\bar{q} \to Z^0/\gamma \to \ell\bar{\ell}$ (all lepton species)
1350 + IL	$q\bar{q} \to Z^0/\gamma \to \ell\bar{\ell} $ (IL = 1 - 6 for $\ell = e, \nu_e, \mu, \nu_\mu,$ etc.)
1399	$q\bar{q} \to Z^0/\gamma \to \text{anything}$
1400	$q\bar{q} \to W^{\pm} \to q'\bar{q}''$ (all flavours)
$1400 + \mathrm{IQ}$	$q\bar{q} \to W^{\pm} \to q'\bar{q}'' \; (q' \text{ or } q'' \text{ as above})$
1450	$q\bar{q} \to W^{\pm} \to \ell \nu_{\ell}$ (all lepton species)
1450 + IL	$q\bar{q} \to W^{\pm} \to \ell \nu_{\ell} \ (\text{IL} = 1, 2, 3 \text{ for } \ell = e, \mu, \tau)$
1499	$q\bar{q} \to W^{\pm} \to \text{anything}$
1500	QCD $2 \rightarrow 2$ hard parton scattering
	After generation, IHPRO is subprocess (see sect. $4.6.2$)
1600 + ID	$gg/q\bar{q} \rightarrow H_{\rm SM}^0 \ (\text{ID as in IPROC} = 300 + \text{ID})$
1700+IQ	QCD heavy quark production (IQ as above)
	After generation, IHPRO is subprocess (see sect. $4.6.2$)
1800	QCD direct photon + jet production
-	Table 9: Process codes. (Continues)

 Table 9: Process codes. (Continues)

IPROC	Process			
	After generation, IHPRO is subprocess (see sect. 4.6.5)			
1900+ID	$q\bar{q} \rightarrow q'\bar{q}'W^+W^-/Z^0Z^0 \rightarrow q'\bar{q}'H^0_{\rm SM}$ (ID as in IPROC = 300 + ID)			
2000	t production via W^{\pm} exchange (sum of 2001–2008)			
2001 - 4	$\bar{u}\bar{b} \to d\bar{t} \ , d\bar{b} \to u\bar{t} \ , d\bar{b} \to \bar{u}\bar{t} \ , ub \to dt$			
2005 - 8	$\bar{c}\bar{b} \to \bar{s}\bar{t}$, $s\bar{b} \to c\bar{t}$, $\bar{s}b \to \bar{c}t$, $cb \to st$			
2100	W^{\pm} + jet production			
2110	W^{\pm} + jet production (Compton only: $gq \rightarrow Wq$)			
2120	W^{\pm} + jet production (annihilation only: $q\bar{q} \rightarrow Wg$)			
2150	Z^0 + jet production			
2160	Z^0 + jet production (Compton only: $gq \rightarrow Zq$)			
2170	Z^0 + jet production (annihilation only: $q\bar{q} \rightarrow Zg$)			
2200	QCD direct photon pair production			
	After generation, IHPRO is subprocess (see sect. $4.6.5$)			
2300+ID	QCD SM Higgs + jet production (ID as in IPROC= $300+ID$)			
	After generation, IHPRO is subprocess (see sect. 4.6.10)			
2400	Mueller-Tang colour singlet exchange			
2450	Quark scattering via photon exchange			
2500+ID	$gg/q\bar{q} \rightarrow t\bar{t}H^0_{\rm SM}$ (ID as in IPROC=300+ID)			
2600+ID	$q\bar{q}' \rightarrow W^{\pm} H_{\rm SM}^0$ (ID as in IPROC=300+ID)			
2700+ID	$q\bar{q} \rightarrow Z^0 H^0_{\rm SM} \ (\text{ID as in IPROC}=300+\text{ID})$			
2800	W^+W^- production in hadron-hadron collisions			
2810	Z^0Z^0 production in hadron-hadron collisions (including photon terms)			
2815	$Z^0 Z^0$ production in hadron-hadron collisions (Z^0 only)			
2820	$W^{\pm}Z^{0}$ production in hadron-hadron collisions (including photon terms)			
2825	$W^{\pm}Z^{0}$ production in hadron-hadron collisions (Z^{0} only)			
2850	hadron-hadron $\rightarrow W^+W^-X$ using MC@NLO			
2860	hadron-hadron $\rightarrow Z^0 Z^0 X$ using MC@NLO			
2870	hadron-hadron $\rightarrow W^+ Z^0 X$ using MC@NLO			
2880	hadron-hadron $\rightarrow W^- Z^0 X$ using MC@NLO			
2900+IQ	$gg + q\bar{q} \rightarrow Q\bar{Q}Z^0$ for massless Q and \bar{Q} (IQ=16 for $Q = dt$)			
$2910 + \mathrm{IQ}$	$gg + q\bar{q} \rightarrow Q\bar{Q}Z^0$, for massive Q and \bar{Q} (IQ=16 for $Q = dt$)			
3000-3999	Minimal Supersymmetric Standard Model (MSSM) processes			
3000	2-parton \rightarrow 2-sparticle processes (sum of those below)			
3010	2-parton \rightarrow 2-sparton processes			
3020	2-parton \rightarrow 2-gaugino processes			
3030	2-parton \rightarrow 2-slepton processes			
3100 + ISQ	$gg/q\bar{q} \to \tilde{q}\tilde{q}'^*H^{\pm}$ (ISQ=IPROC-3100 as from table 15)			
3200+ISQ	$gg/q\bar{q} \rightarrow \tilde{q}\tilde{q}'^*h, H, A \text{ (ISQ=IPROC-3200 as from table 16)}$			

 Table 9: Process codes. (Continues)

IPROC	Process				
3310,3315	$q\bar{q}' \rightarrow W^{\pm}h^0, H^{\pm}h^0$ (all q, q' flavours – gauge bosons mediated only)				
$3320,\!3325$	$q\bar{q}' \rightarrow W^{\pm}H^0, H^{\pm}H^0$ (")				
3335	$q\bar{q}' \to H^{\pm} A^0 (")$				
3350	$q\bar{q} \to W^{\pm} H^{\mp}$ (Higgstrahlung and Higgs mediated)				
3355	$q\bar{q} \to H^{\pm}H^{\mp}$ (all q flavours — gauge boson mediated only)				
$3360,\!3365$	$q\bar{q} \rightarrow Z^0 h^0, A^0 h^0 (")$				
$3370,\!3375$	$q\bar{q} \rightarrow Z^0 H^0, A^0 H^0 (")$				
3410	$bg \to b h^0 + \text{ch. conj.}$				
3420	$bg \to b H^0 + ch. conj.$				
3430	$bg \to b A^0 + ch. conj.$				
3450	$bg \to t H^- + \text{ch. conj.}$				
3500	$bq \to bq'H^{\pm} + \text{ch. conj.}$				
3610	$q\bar{q}/gg \rightarrow h^0$ (light scalar Higgs)				
3620	$q\bar{q}/gg \to H^0$ (heavy scalar Higgs)				
3630	$q\bar{q}/gg \rightarrow A^0$ (pseudoscalar Higgs)				
3710	$q\bar{q} \rightarrow q'\bar{q}'W^+W^-/Z^0Z^0 \rightarrow q'\bar{q}'h^0$				
3720	$q\bar{q} \rightarrow q'\bar{q}'W^+W^-/Z^0Z^0 \rightarrow q'\bar{q}'H^0$				
3810 + IQ	$gg + q\bar{q} \rightarrow Q\bar{Q}h^0$ (all q flavours in s-channel, IQ as usual for Q flavour)				
$3820 + \mathrm{IQ}$	$gg + q\bar{q} \rightarrow Q\bar{Q}H^0$ (")				
3830 + IQ	$gg + q\bar{q} \to Q\bar{Q}A^0 (")$				
3839	$gg + q\bar{q} \rightarrow b\bar{t}H^+ + \text{ch. conjg.}$ (all q flavours in s-channel)				
$3840 + \mathrm{IQ}$	$gg ightarrow Q ar{Q} h^0 \ ({ t IQ} \ { ext{as above}})$				
$3850 + \mathrm{IQ}$	$gg \rightarrow Q \bar{Q} H^0 $ (")				
3860 + IQ	$gg \to Q \bar{Q} A^0 $ (")				
3869	$gg \to b\bar{t}H^+ + \text{ch. conjg.}$				
3870 + IQ	$q\bar{q} \rightarrow Q\bar{Q}h^0$ (all q flavours in s-channel, IQ as above)				
3880 + IQ	$q\bar{q} \rightarrow Q\bar{Q}H^0$ (")				
3890 + IQ	$q\bar{q} \rightarrow Q\bar{Q}A^0$ (")				
3899	$q\bar{q} \rightarrow b\bar{t}H^+ + \text{ch. conjg.}$ (all q flavours in s-channel)				
3900–99	Reserved for other hadron-hadron MSSM processes				
4000–99	R-parity violating supersymmetric processes via LQD				
4000	single sparticle production, sum of 4010–4050				
4010	$\bar{u}_j d_k \to \tilde{\chi}^0 l_i^-, \bar{d}_j d_k \to \tilde{\chi}^0 \nu_i \text{ (all neutralinos)}$				
4010+IN	$\bar{u}_j d_k \to \tilde{\chi}_{\mathrm{IN}}^0 l_i^-, \bar{d}_j d_k \to \tilde{\chi}_{\mathrm{IN}}^0 \nu_i (\mathrm{IN}=\mathrm{neutralino\ mass\ state})$				
4020	$\bar{u}_j d_k \to \tilde{\chi}^- \nu_i, \bar{d}_j d_k \to \tilde{\chi}^- e_i^+ (\text{all charginos})$				
4020+IC	$\bar{u}_j d_k \to \widetilde{\chi}_{\mathrm{IC}}^- \nu_i, \bar{d}_j d_k \to \widetilde{\chi}_{\mathrm{IC}}^- e_i^+ (\mathrm{IC} = \mathrm{chargino} \mathrm{mass \ state})$				
4040	$u_j \bar{d}_k \to \tilde{\tau}_i^+ Z^0, \ u_j \bar{d}_k \to \tilde{\nu}_i W^+ \text{ and } d_j \bar{d}_k \to \tilde{\ell}_i^+ W^-$				
4050	$u_j \bar{d}_k \to \tilde{\ell}_i^+ h^0 / H^0 / A^0, \ u_j \bar{d}_k \to \tilde{\nu}_i H^+ \text{ and } d_j \bar{d}_k \to \tilde{\ell}_i^+ H^-$				
	Table 9: Process codes. (Continues)				

IPROC	Process			
4060	Sum of 4070 and 4080			
4070	$\bar{u}_i d_k \to \bar{u}_l d_m$ and $\bar{d}_i d_k \to \bar{d}_l d_m$, via LQD only			
4080	$\bar{u}_j d_k \to \nu_j l_k^-$ and $\bar{d}_j d_k \to l_j^+ l_k^-$, via LQD and LLE			
4100-99	R-parity violating supersymmetric processes via UDD			
4100	single sparticle production, sum of 4110–4150			
4110	$u_i d_j \to \widetilde{\chi}^0 \bar{d}_k, d_j d_k \to \widetilde{\chi}^0 \bar{u}_i \text{ (all neutralinos)}$			
4110 + IN	$u_i d_j \to \widetilde{\chi}_{\text{IN}}^0 \bar{d}_k, d_j d_k \to \widetilde{\chi}_{\text{IN}}^0 \bar{u}_i (\text{IN as above})$			
4120	$u_i d_j \to \widetilde{\chi}^+ \bar{u}_k, d_j d_k \to \widetilde{\chi}^- \bar{d}_i \text{(all charginos)}$			
4120 + IC	$u_i d_j \to \widetilde{\chi}^+_{\mathrm{IC}} \bar{u}_k, d_j d_k \to \widetilde{\chi}^{\mathrm{IC}} \bar{d}_i (\mathrm{IC as above})$			
4130	$u_i d_j \to \widetilde{g} \overline{d}_k, d_j d_k \to \widetilde{g} \overline{u}_i$			
4140	$u_i d_j \to \tilde{b}_1^* Z^0, d_j d_k \to \tilde{t}_1^* Z^0, u_i d_j \to \tilde{t}_i^* W^+ \text{ and } d_j d_k \to \tilde{b}_i^* W^-$			
4150	$u_i d_j \to \tilde{d}_{k1}^* h^0 / H^0 / A^0, d_j d_k \to \tilde{u}_{i1}^* h^0 / H^0 / A^0, u_i d_j \to \tilde{u}_{k\alpha}^* H^+,$			
	$d_j d_k o ilde{d}_{i\alpha}^* H^-$			
4160	$u_i d_j \to u_l d_m, d_j d_k \to d_l d_m$ via UDD.			
4200-99	Graviton resonance production			
4200	Sum of 4210, 4250 and 4270			
4210	$gg/q\bar{q} \to G \to gg/q\bar{q}$ (all partons)			
$4210 + \mathrm{IQ}$	$gg/q\bar{q} \to G \to q\bar{q} \ (\text{IQ as above})$			
4220	$gg/q\bar{q} \to G \to gg$			
4250	$gg/q\bar{q} \to G \to \ell\bar{\ell}$ (all leptons)			
4250 + IL	$gg/q\bar{q} \to G \to \ell\bar{\ell} $ (IL = 1 - 6 for $\ell = e, \nu_e, \mu, \nu_\mu,$ etc.)			
4260	$gg/q\bar{q} \to G \to \gamma\gamma$			
4270	$gg/q\bar{q} \rightarrow G \rightarrow W^+W^-/Z^0Z^0/H^0_{\rm SM}H^0_{\rm SM}$			
4271	$gg/q\bar{q} \to G \to W^+W^-$			
4272	$gg/q\bar{q} \to G \to Z^0 Z^0$			
4273	$gg/q\bar{q} \to G \to H^0_{\rm SM} H^0_{\rm SM}$			
5000	Pointlike photon-hadron jet production (all flavours)			
5100 + IQ	Pointlike photon heavy flavour pair production (IQ as above)			
5200 + IQ	Pointlike photon heavy flavour single excitation (IQ as above)			
	After generation, IHPRO is subprocess (see sect. $4.6.5$)			
5300	Quark-photon Compton scattering			
5500	Pointlike photon production of light (u, d, s) L=0 mesons			
$5510,\!20$	S=0 mesons only, $S=1$ mesons only			
	After generation, IHPRO is subprocess (see sect. 4.6.5)			
6000	$\gamma\gamma \to q\bar{q}$ (all flavours)			
6000+IQ	$\gamma\gamma \to q\bar{q}$ (IQ as above)			
6006+IL	$\gamma\gamma \to \ell\bar{\ell} \ (\text{IL} = 1, 2, 3 \text{ for } \ell = e, \mu, \tau)$			
6010	$\gamma \gamma \to W^+ W^-$			
7000 -	Baryon-number violating and other multi- W^{\pm} processes			
	Table 9: Process codes. (Continues)			

r				
IPROC	Process			
7999	generated by HERBVI package			
8000	Minimum bias soft hadron-hadron event			
9000	Deep inelastic lepton scattering (all neutral current)			
9000 + IQ	Deep inelastic lepton scattering (NC on flavour IQ)			
9010	Deep inelastic lepton scattering (all charged current)			
9010 + IQ	Deep inelastic lepton scattering (CC on flavour IQ)			
9100	Boson-gluon fusion in neutral current DIS (all flavours)			
9100 + IQ	Boson-gluon fusion in neutral current DIS (IQ as above)			
9107	J/ψ + gluon production by boson-gluon fusion			
9110	QCD Compton process in neutral current DIS (all flavours)			
9110 + IP	QCD Compton process in NC DIS (IP=1-12 for $d - t, \bar{d} - \bar{t}$)			
9130	All $\mathcal{O}(\alpha_{\rm S})$ NC processes (i.e. 9100+9110)			
9140 + IP	Heavy quark production by charged-current boson-gluon fusion			
	IP: $1 = s\bar{c}, 2 = b\bar{c}, 3 = s\bar{t}, 4 = b\bar{t}$ (+ ch. conj.)			
9500 + ID	$W^+W^-/Z^0Z^0 \to H^0_{\rm SM}$ in DIS (ID as in IPROC = 300 + ID)			
10000+IP	as $IPROC = IP$ but with soft underlying event			
	(soft remnant fragmentation in lepton-hadron) suppressed			

Table 9: Process codes.

4.2.1 Treatment of quark masses

The extent to which quark mass effects are included in the hard process cross section is different in different processes. In many processes, they are always treated as massless: IPROC = 1300, 1800, 1900, 2100, 2300, 2400, 5300, 9000. In two processes they are all treated as massless except the top quark, for which the mass is correctly incorporated: 1400, 2000. In the case of massless pair production, only quark flavours that are kinematically allowed are produced. In all cases the event kinematics incorporate the quark mass, even when it is not used to calculate the cross section. In two processes, quarks are always treated as massive: 500, 9100. Finally, in several processes, the behaviour is different depending on whether a specific quark flavour is requested, in which case its mass is included, or not, in which case all quarks are treated as massless. These are: IPROC = 100, 110, 120, QCD $2 \rightarrow 2$ scattering (1500 vs. 1700+IQ), jets in direct photoproduction (5000 vs. 5100+IQ and 5200+IQ). In the case of IPROC = 2900,2910 one has the option of using the massless or massive matrix element.

These differences can cause inconsistencies between different ways of generating the same process. The most noticeable example is in direct photoproduction, where one can use process 9130, which uses the exact $2 \rightarrow 3$ matrix element $e + g \rightarrow$ $e + q + \bar{q}$, or process 5000, which uses the Equivalent Photon Approximation (EPA) for $e \rightarrow e + \gamma$ and the $2 \rightarrow 2$ matrix element for $\gamma + g \rightarrow q + \bar{q}$. For typical HERA kinematics, the EPA is valid to a few per cent, but the difference between the two processes is much larger, about 20% for PTMIN = 2 GeV. This is entirely due to the difference in quark mass treatments, as can be checked by comparing process 9130 with processes 5100+IQ and 5200+IQ summed over IQ.

4.2.2 Couplings

The two-loop QCD coupling at scale Q is given by subroutine HWUALF with arguments IOPT = 1 and SCALE = Q. Threshold matching is performed at the quark mass scales Q = RMASS(i). Setting IOPT = 0 initialises the coupling using the 5-flavour value $\Lambda_{\overline{MS}} = QCDLAM$. Other values of IOPT are for internal use only.

The electromagnetic coupling is given by HWUAEM(Q^2) = $e^2/(4\pi)$; it runs according to the prescription in ref. [57] with the hadronic term as given in ref. [58]. The parameter ALPHEM \equiv HWUAEM(0), default value 0.0072993, provides the normalization at the Thomson limit; it is used for all processes involving real photons. Photon emission in parton showers and in the 'dead-zone' in e^+e^- processes can be enhanced by a factor of ALPFAC (default = 1). The normalised electric charges of the fundamental fermions are stored in the array QFCH(I), where I = 1-6 for the quarks d, u, s, c, b, t (e.g. QFCH(4) = 2./3.) and 11–16 for the leptons $e, \nu_e, \mu, \nu_\mu, \tau, \nu_\tau$.

The weak neutral current is taken to be of the form $e(v_f + a_f \gamma_5) \gamma_{\mu}$, where the electric charge is evaluated at a scale appropriate to the process. The arrays VFCH(I,J) and AFCH(I,J) store the couplings: I as before, J = 1 for the minimal Standard Model and 2 for possible Z' couplings (only used if ZPRIME=.TRUE.). Note that universality is not assumed — couplings can be arbitrarily set separately for each fermion species. The default couplings are given in terms of of SWEIN= $\sin^2 \theta_W$, default value 0.2319, as:

$$v_f = (T_3/2 - Q\sin^2\theta_W)/(\cos\theta_W\sin\theta_W), \qquad a_f = T_3/(2\cos\theta_W\sin\theta_W).$$

The weak charged current is given in terms of $g = e/\sin\theta_W$ and the Cabbibo-Kobayashi-Maskawa mixing matrix, the elements squared of which are stored in VCKM(K,L), K = 1,2,3 for u, c, t, L = 1,2,3 for d, s, b. The variable SCABI = $\sin^2\theta_{\text{Cabibbo}}$ is however also retained for the present. Note the Fermi constant G_{Fermi} is eliminated from all cross sections.

The overall scale for all cross sections, given in nanobarns, is set by $\text{GEV2NB} = (\hbar c/e)^2$, default value 389379.

We now give more detailed descriptions of the various subprocesses, concentrating again on the new features since ref. [1].

4.3 Lepton-antilepton Standard Model processes

Lepton beam polarization effects are included in $e^+e^- \rightarrow 2/3$ jet production and the Bjorken process (ZH production). Incoming lepton and antilepton beam polarizations are specified by setting the two 3-vectors EPOLN and PPOLN: component 3 is longitudinal and 1,2 transverse.

Photon initial-state radiation (ISR) in e^+e^- annihilation events is allowed. The parameter TMNISR sets the minimum \hat{s}/s value (default = 10^{-4}), ZMXISR sets the (arbitrary) separation between unresolved and resolved emission (default = $1-10^{-6}$). Setting ZMXISR = 0 switches off photon ISR.

Where processes are listed for $\ell^+\ell^-$ they are available for e^+e^- and $\mu^+\mu^-$ annihilation. Many of the processes listed for e^+e^- will also work for $\mu^+\mu^-$, but we have not been systematic in ensuring this.

4.3.1 IPROC=100-127: hadron production

A correction to hard gluon emission in e^+e^- events has been added and is now the default process for IPROC=100+IQ. The $\mathcal{O}(\alpha_{\rm S})$ matrix element is used to add events in the 'dead zone' of phase-space corresponding to a quark-antiquark pair recoiling from a hard gluon [16]. Although this is asymptotically negligible, and cannot be produced within the shower itself, it has a significant effect at LEP1 energies. As a result, the default parameters have been retuned, and show a marked improvement in agreement with e^+e^- data for event shapes sensitive to three-jet configurations.

The routine HWBDED implements this hard correction while HWBRAN has been modified to include the soft matrix-element corrections described in section 3.2.3.

When IPROC=100+IQ, hard gluons emitted into the dead zone are assigned to the quark or antiquark shower and do not appear explicitly in the event record.

The $q\bar{q}g$ process alone, generated according to the $\mathcal{O}(\alpha_{\rm S}) q\bar{q}g$ matrix element with a maximum thrust cutoff THMAX (default 0.9), is given by IPROC=110+IQ.

The uncorrected $q\bar{q}$ process has been retained for comparative purposes and is available as IPROC=120+IQ.

The fictional e^+e^- processes $e^+e^- \rightarrow g + g(+g)$, IPROC=107 and 127, is treated just like $e^+e^- \rightarrow q\bar{q}$, summed over light quark flavours, for direct comparisons between quark and gluon jets.

4.3.2 IPROC=150-250: lepton and electroweak boson production

In IPROC=150, only the s-channel process, mediated by a virtual photon or Z^0 , is included, so the final-state leptons must be different from the initial ones.

The processes of W^+W^- and Z^0Z^0 pair production, IPROC=200 and 250, are based on a program kindly supplied by Zoltan Kunszt, which fully includes decay correlations. The QCD $\mathcal{O}(\alpha_s)$ matrix element correction for hard gluon emission in hadronic W and Z decays has also been implemented in these processes, according to the method described in section 3.2.3. In contrast to IPROC=100+IQ, any hard gluons emitted into the dead zone are shown explicitly in the event record.

4.3.3 IPROC=300-499: Higgs boson production

HERWIG generates SM Higgs bosons in lepton-antilepton collisions through the Bjorken process $Z^{(*)} \rightarrow Z^{(*)}H^0_{\rm SM}$ with one or both Z^0 's off-shell (IPROC = 300 + ID) and W^+W^-/Z^0Z^0 fusion (IPROC = 400 + ID). See section 3.4 for explanation of how the Higgs decay is controlled by the value of ID.

4.3.4 IPROC=500-559: two-photon/photon-boson processes

In the e^+e^- two-photon processes, IPROC = 500 + ID, ID = 0 - 10 is the same as in Higgs processes for $q\bar{q}$, $\ell\bar{\ell}$ and W^+W^- . The Equivalent Photon Approximation (EPA) is used for the $e \to e\gamma$ vertices. The phase space is controlled by EMMIN and EMMAX for the two-photon centre-of-mass frame (CMF) mass, PTMIN and PTMAX for the transverse momentum of the CMF in the lab, and CTMAX for the c.m. angle of the outgoing particles. The additional phase-space variable WHMIN sets the minimum allowed hadronic mass and affects photoproduction reactions (γ -hadron and γ - γ) and DIS.

In photon- W^{\pm} fusion, IPROC = 550 + ID, ID = 0 - 9 is also the same as in Higgs processes, except that ID=1 or 2 both give the sum of $d\bar{u}$ and $u\bar{d}$ etc. The EPA is used for the $e \rightarrow e\gamma$ vertex. The phase space is controlled by EMMIN and EMMAX only. The full 2 \rightarrow 3 matrix elements for $\gamma e \rightarrow f\bar{f}'\nu$ are used, so the cross section for real W^{\pm} production is correctly included. In the case of $\gamma\gamma \rightarrow WW$ the decay correlations are not yet correctly included: the W's currently decay isotropically.

4.3.5 IPROC=600-656: four jet production

Electron-positron annihilation to four jets is provided by IPROC=600+IQ, where a non-zero value for IQ guarantees production of quark flavour IQ whilst IQ=0 corresponds to the natural flavour mix. IPROC=650+IQ is as above but without those terms in the matrix element which orient the event w.r.t. the lepton beam direction. The matrix elements are based on those of Ellis, Ross and Terrano [59] with orientation terms from Catani and Seymour [60]. The soft and collinear divergences are avoided by imposing a minimum $y_{\rm cut}$, Y4JT (default 0.01), on the initial four partons. The interjet distance $y_{\rm cut}$ is calculated using either the Durham or JADE metrics, as selected by the logical variable DURHAM (default .TRUE.). In order to improve efficiency parameterizations of the volume of four-body phase space are used: these are accurate up to a few percent for $y_{\rm cut}$ values less than 0.14. Note also that the phase space is for massless partons, as are the matrix elements, though a mass threshold cut is applied.

The argument of the strong coupling is set equal to EMSCA, the scale for the parton showers. This is taken to be the smallest of the y_{cut} values times the c.m. energy squared if FIX4JT=.FALSE. (default); otherwise the argument is fixed at Y4JT times the c.m. energy squared.

The matrix elements for the $q\bar{q}gg$ and $q\bar{q}q\bar{q}$ (same flavour quark) final states receive contributions from two colour flows each. The actual process and colour flow generated is indicated by IHPRO as shown in table 10. The meaning of 'c/f conn.' is discussed in section 4.6.2 below. The treatment of the interference terms between the two colour flows is controlled by the array

IHPRO	$\gamma^{\star} \rightarrow 1{+}2{+}3{+}4$	c/f conn.
91	$q + \bar{q} + g + g$	$3\ 1\ 4\ 2$
92	$q+\bar{q}+g+g$	$4\ 1\ 2\ 3$
93	$q+\bar{q}+q+\bar{q}$	$4\ 1\ 2\ 3$
94	$q+\bar{q}+q+\bar{q}$	$2\ 1\ 4\ 3$
95	$q + \bar{q} + q' + \bar{q}'$	$4\ 1\ 2\ 3$

Table 10: Four jet subprocesses.

IOP4JT(1) for $q\bar{q}gg$ and IOP4JT(2) for $q\bar{q}q\bar{q}$ (identical quark flavour):

$$IOP4JT(1) = \begin{cases} 0 \text{ neglect} \\ 1 \text{ extreme } 3142 \\ 2 \text{ extreme } 4123 \end{cases} \quad IOP4JT(2) = \begin{cases} 0 \text{ neglect} \\ 1 \text{ extreme } 4123 \\ 2 \text{ extreme } 2143 \end{cases}$$

In both instances the default value is 0.

See ref. [61] for some applications and discussions of the new four-jet implementation in e^+e^- annihilations.

4.4 Lepton-antilepton supersymmetric processes (MSSM)

The R-parity conserving lepton-antilepton SUSY processes have IPROC = 700 – 799 and $\mathbb{R}_{\rm p}$ processes have IPROC = 800 – 899. Lepton beam polarization effects are included for all of the SUSY production processes. The processes have all been implemented in such a way as to allow either e^+e^- or $\mu^+\mu^-$ as the initial state. As with the SM lepton-antilepton processes, ISR is allowed for the SUSY production processes.

As, by probing the individual thresholds, it may be possible to study the production of a given sparticle pair in lepton-antilepton collisions, we have provided more control over the sparticles produced than for the hadron-hadron SUSY production processes described in section 4.7.

We remind the reader here that all SUSY particle data have to be read from an input file before event generation (see section 3.5.1).

4.4.1 IPROC=700-799: gaugino, slepton and/or squark production

With IPROC = 700 one obtains the four processes IPROC = 710, 730, 740, 760 in the correct proportions. The matrix elements have been derived independently and the cross sections are in good agreement with those from SUSYGEN [62]. For all these processes the hard process scale EMSCA has been set to the centre-of-mass energy.

The gaugino and sfermion mixing conventions of Haber and Kane [40] are adopted in all cases. In addition, the neutralino mixing matrix ZMIXSS is defined internally

in terms of the photino, zino and current eigenstate neutral higgsino components, instead of the bino, W_3 -ino and higgsino components adopted for ZMXNSS, equivalent to N_{ij} in [40].

IPROC = 710 gives lepton-antilepton \rightarrow neutralino pair production. A number of additional IPROC codes have been provided to enable the user to produce given neutralino mass eigenstates. It should be noted that in order to provide a compact code for these processes there is more than one possible IPROC number for some processes. For example the final state $\tilde{\chi}_1^0 \tilde{\chi}_3^0$ can be produced using either the IPROC codes 713 or 721.

IPROC = 730 gives lepton-antilepton \rightarrow chargino pair production. As with the neutralino production there are codes to allow a given pair of charginos to be produced.

IPROC = 740 gives lepton-antilepton \rightarrow slepton pair production. In these processes for the first two generations the left/right eigenstates are produced, while for the third generation the mass eigenstates are produced. In the processes producing given slepton pairs for $\tilde{\tau}$ production processes the left eigenstate is replaced by the lighter mass eigenstate and the right eigenstate by the heavier mass eigenstate.

IPROC = 760 gives lepton-antilepton \rightarrow squark pair production. As with the other processes additional codes are provided to allow the production of given $\tilde{q}\tilde{q}^*$ pairs. For stop and sbottom production the mass eigenstates are produced, while for the first two generations the left/right eigenstates are generated. As with the slepton production for the third generation when a given squark pair is requested the left eigenstate is replaced by the lighter mass eigenstate and the right eigenstate by the heavier mass eigenstate.

4.5 Other lepton-antilepton non-Standard-Model processes

4.5.1 IPROC=800-899: R-parity violating SUSY processes

A range of possible \mathbb{R}_p production processes in lepton-antilepton collisions is included. Unlike the case of \mathbb{R}_p production in hadron-hadron collisions, section 4.8.1, we have included processes for which there is either no *s*-channel resonance or the resonance is not kinematically accessible.

All the possible single sparticle production mechanisms which occur via the first term in the superpotential given in [42] are included. This includes the process $\ell^+\ell^- \rightarrow \gamma \tilde{\nu}$ for which there is no *s*-channel resonance. As the cross section for this process diverges in the limit that the photon is collinear with the incoming lepton beams a cut on the p_T of the outgoing particles $p_T > \text{PTMIN}$ has been imposed for this process (IPROC=850). The ISR is switched off for this process as including it would lead to a double counting of the photon radiation. For this reason this process is not included in the code IPROC=800 which generates all the other single sparticle production mechanisms.

We have also included some processes for the production of SM particles via *s*-channel sneutrino exchange. In addition to the *s*-channel sneutrino diagrams the *t*-channel sparticle exchanges, SM diagrams and all the interference terms are included. This uses a generalization of the formulae of [63]. A cut $p_T > \text{PTMIN}$ is used in the process $\ell^+\ell^- \rightarrow \ell^+\ell^-$ (IPROC=870) to avoid the divergence as $t \rightarrow 0$ in the Bhabha scattering cross section.

Except where stated explicitly above, no PTMIN cut is applied.

4.5.2 IPROC=900-999: MSSM Higgs production processes

For MSSM Higgs pair production (IPROC=955-965) a new subroutine has been introduced, HWHIHH, whereas for the other processes we make use of the implementation of their SM counterparts, which are based on the subroutines HWHIGW and HWHIGZ.

4.5.3 IPROC=1000-1199: SM and MSSM Higgs associated production

SM and MSSM Higgs production in association with fermion pairs in lepton-lepton collisions is available in version 6.5. These processes were introduced in [64] and their phenomenological relevance was discussed in [65].

Fermion masses are retained in the final state according to the HERWIG defaults. The same values appear in the Yukawa couplings. Notice that in the case of charged Higgs boson production the Cabibbo-Kobayashi-Maskawa mixing matrix has been assumed to be diagonal. Furthermore, due to the rather different phase space distribution of the final state products, all processes can only be produced separately, not collectively. Initial- and final-state radiation (both QED and QCD) and beamsstrahlung are included via the usual HERWIG algorithms. Finally notice that the use of the IPROC series 1000 and 1100 for $\ell^+\ell^-$ processes required some internal modification to HERWIG, which was originally designed to generate leptonic processes only for IPROC < 1000. Now we assume an $\ell^+\ell^-$ process whenever IPROC < 1300. These modifications have no implications for the traditional user, but may affect more knowledgeable ones who have edited previous versions of the main HERWIG code.

4.6 Hadron-hadron Standard Model processes

4.6.1 IPROC=1300-1499: Drell-Yan processes

The Drell-Yan code is extended to the production of all fermion pairs; 1300 gives all quark flavours; 1300+IQ a specific quark flavour, 1350 all leptons (including neutrinos) 1350+IL a specific lepton flavour. The *s*-channel component of the interference with like-flavour $q\bar{q}$ scattering is included here.

IHPRO	1 + 2	\rightarrow	3 + 4	c/f conn.
1	q + q	\rightarrow	q + q	$3\ 4\ 2\ 1$
2	q + q	\rightarrow	q + q	$4\ 3\ 1\ 2$
3	q + q'	\rightarrow	q + q'	$3\ 4\ 2\ 1$
4	$q + \bar{q}$	\rightarrow	$q' + \bar{q}'$	$2\ 4\ 1\ 3$
5	$q + \bar{q}$	\rightarrow	$q + \bar{q}$	$3\ 1\ 4\ 2$
6	$q+\bar{q}$	\rightarrow	$q+\bar{q}$	$2\ 4\ 1\ 3$
7	$q+\bar{q}$	\rightarrow	g + g	$2\ 4\ 1\ 3$
8	$q + \bar{q}$	\rightarrow	g + g	$2\ 3\ 4\ 1$
9	$q + \bar{q}'$	\rightarrow	$q + \bar{q}'$	$3\ 1\ 4\ 2$
10	q+g	\rightarrow	q+g	$3\ 1\ 4\ 2$
11	q+g	\rightarrow	q+g	$3\ 4\ 2\ 1$
12	$\bar{q} + q$	\rightarrow	$\bar{q}' + q'$	$3\ 1\ 4\ 2$
13	$\bar{q} + q$	\rightarrow	$\bar{q} + q$	$2\ 4\ 1\ 3$
14	$\bar{q} + q$	\rightarrow	$\bar{q} + q$	$3\ 1\ 4\ 2$
15	$\bar{q} + q$	\rightarrow	g + g	$3\ 1\ 4\ 2$
16	$\bar{q} + q$	\rightarrow	g + g	$4\ 1\ 2\ 3$
17	$\bar{q} + q'$	\rightarrow	$\bar{q} + q'$	$2\ 4\ 1\ 3$
18	$\bar{q} + \bar{q}$	\rightarrow	$\bar{q} + \bar{q}$	$4\ 3\ 1\ 2$
19	$\bar{q} + \bar{q}$	\rightarrow	$\bar{q} + \bar{q}$	$3\ 4\ 2\ 1$
20	$\bar{q} + \bar{q}'$	\rightarrow	$\bar{q} + \bar{q}'$	$4\ 3\ 1\ 2$
21	$\bar{q} + g$	\rightarrow	$\bar{q} + g$	$2\ 4\ 1\ 3$
22	$\bar{q} + g$	\rightarrow	$\bar{q} + g$	$4\ 3\ 1\ 2$
23	g + q	\rightarrow	g + q	$2\ 4\ 1\ 3$
24	g + q	\rightarrow	g + q	$3\ 4\ 2\ 1$
25	$g + \bar{q}$	\rightarrow	$g + \bar{q}$	$3\ 1\ 4\ 2$
26	$g + \bar{q}$	\rightarrow	$g + \bar{q}$	$4\ 3\ 1\ 2$
27	g + g	\rightarrow	$q + \bar{q}$	$2\ 4\ 1\ 3$
28	g + g	\rightarrow	$q + \bar{q}$	$4\ 1\ 2\ 3$
29	g + g	\rightarrow	g + g	$4\ 1\ 2\ 3$
30	g+g	\rightarrow	g + g	$4\ 3\ 1\ 2$
31	g+g	\rightarrow	g + g	$2\ 4\ 1\ 3$

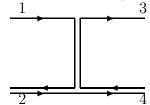
Table 11: QCD subprocesses.

The initial-state parton showers in Drell-Yan processes are matched to the exact $\mathcal{O}(\alpha_S)$ matrix-element result as discussed in section 3.2.3. The routine HWBDYP implements the hard corrections whilst HWSBRN includes the soft corrections to the initial-state radiation. For further details see ref. [20].

4.6.2 IPROC=1500: QCD $2 \rightarrow 2$ processes

At present only 2 \rightarrow 2 subprocesses are implemented. They are classified in ta-

ble 11. Here and in other subprocess tables, 'c/f conn.' refers to the colour/flavour connections between the partons: 'i j k l' means that the colour of parton 1 comes from parton i, that of 2 from j, etc. For antiquarks, which have no colour (only anticolour), the label shows instead to which parton the flavour is connected. For this colour/flavour labelling all partons are defined as outgoing. Thus, for example, process 10 has colour connections 3 1 4 2, corresponding to the colour flow diagram:



When different colour flows are possible, they are listed as separate subprocesses. This separation is not exact but is normally a good approximation [6,7]. The separation is now performed using the improved method proposed in [31], as outlined in section 3.1. The sum of the colour flows is the exact lowest-order cross section.

4.6.3 IPROC=1600-1699: Higgs boson production by parton fusion

IPROC = 1600 + ID gives the sum of gg and $q\bar{q}$ fusion. The lowest-order formulae that we have used can be found in [41]. The hard processes are implemented in the subroutine HWHIGS.

4.6.4 IPROC=1700-1706: heavy quark production

The separation of colour flows is now performed using the improved method proposed in [31], as outlined in section 3.1. The classification of subprocesses according to IHPRO is as for IPROC=1500.

4.6.5 IPROC=1800: QCD direct photon plus jet production

The relevant IHPRO codes are 41–47 in table 12. For future reference we also collect here the codes for other processes that involve outgoing direct photons or incoming pointlike photons (IPROC=2200, 5000–5520). Note that the photon is colour/flavourconnected to itself. In the cases IHPRO=71–76, M represents an L = 0 meson (see IPROC=5500).

4.6.6 IPROC=1900-1999: Higgs boson production by weak boson fusion

The $q\bar{q} \rightarrow q^{(')}\bar{q}^{(')}VV \rightarrow q^{(')}\bar{q}^{(')}H^0_{\rm SM}$ subprocesses, for $VV = W^+W^-, Z^0Z^0$, summed over initial- and final-state quarks can be invoked by setting IPROC=1900+ID, with ID used to identify the Higgs decay.

The formulae used are well known in the literature and can be found e.g. in [22]. This process is administered by the subroutine HWHIGW, which also handles the similar cases initiated by e^+e^- and $e^\pm p$ collisions.

The process of single top quark pro-			
duction by W -boson exchange includes			
so far only those processes initiated			
by a b -quark (or antiquark) and a first-			
or second-generation quark or anti-			
quark. Note that this requires b -quarks			
to be available in the parton distribu-			
tion functions.			

4.6.7 IPROC=2000-2008: single top $\boxed{1}$ production

4.6.8 IPROC=2100-2170: electroweak boson plus jet production

The electroweak boson decay correlations and width are now correctly included in these processes.

4.6.9 IPROC=2200: direct photon pair production

See section 4.6.5 for IHPRO codes (61–63).

1 . 0 . 0 . 1	10
$1 + 2 \to 3 + 4$	c/f conn.
$q + \bar{q} \rightarrow g + \gamma$	$2\ 3\ 1\ 4$
$q+g \to q+\gamma$	$3\ 1\ 2\ 4$
$\bar{q} + q \rightarrow g + \gamma$	$3\ 1\ 2\ 4$
$\bar{q} + g \rightarrow \bar{q} + \gamma$	$2\ 3\ 1\ 4$
$g+q \to q+\gamma$	$2\ 3\ 1\ 4$
$g + \bar{q} \to \bar{q} + \gamma$	$3\ 1\ 2\ 4$
$g+g \to g+\gamma$	$2\ 3\ 1\ 4$
$\gamma + q \to g + q$	$1\ 4\ 2\ 3$
$\gamma + \bar{q} \to g + \bar{q}$	$1 \ 3 \ 4 \ 2$
$\gamma + g \to q + \bar{q}$	$1\ 4\ 2\ 3$
$q + \bar{q} \to \gamma + \gamma$	$2\ 1\ 3\ 4$
$\bar{q} + q \to \gamma + \gamma$	$2\ 1\ 3\ 4$
$g+g \to \gamma+\gamma$	$2\ 1\ 3\ 4$
$\gamma + q \to M(S=0) + q'$	$1\ 4\ 3\ 2$
$\gamma + q \to M(S=1)_L + q'$	$1\ 4\ 3\ 2$
$\gamma + q \to M(S=1)_T + q'$	$1\ 4\ 3\ 2$
$\gamma + \bar{q} \to M(S=0) + \bar{q}'$	$1\ 4\ 3\ 2$
$\gamma + \bar{q} \to M(S=1)_L + \bar{q}'$	$1\ 4\ 3\ 2$
$\gamma + \bar{q} \to M(S=1)_T + \bar{q}'$	$1\ 4\ 3\ 2$
	$\begin{array}{c} q+g \rightarrow q+\gamma \\ \bar{q}+q \rightarrow g+\gamma \\ \bar{q}+q \rightarrow q+\gamma \\ g+q \rightarrow q+\gamma \\ g+q \rightarrow q+\gamma \\ g+\bar{q} \rightarrow \bar{q}+\gamma \\ g+g \rightarrow g+\gamma \\ \gamma+q \rightarrow g+q \\ \gamma+\bar{q} \rightarrow g+\bar{q} \\ \gamma+\bar{q} \rightarrow q+\bar{q} \\ \gamma+g \rightarrow \gamma+\gamma \\ \bar{q}+q \rightarrow \gamma+\gamma \\ \bar{q}+q \rightarrow \gamma+\gamma \\ \gamma+q \rightarrow M(S=0)+q' \\ \gamma+q \rightarrow M(S=1)_L+q' \\ \gamma+\bar{q} \rightarrow M(S=0)+\bar{q}' \\ \gamma+\bar{q} \rightarrow M(S=0)+\bar{q}' \\ \gamma+\bar{q} \rightarrow M(S=1)_L+\bar{q}' \end{array}$

Table 12: Direct photon subprocesses.

4.6.10 IPROC=2300-2399: Higgs boson plus jet production

High transverse momentum, scalar Higgs production via one-loop diagrams, in association with a jet, is available as IPROC=2300, within the SM. Only the top quark is included in the loops with IAPHIG controlling the approximation used: IAPHIG=0 gives the zero top mass limit, 1 (default) the exact result, 2 the infinite top mass limit. The various subprocesses are illustrated in table 13.

Note that the Higgs boson is colour/flavour connected to itself.

The relevant routines HWHGJ1, HWHGJA/B/C/D, HWUCI2 and HWULI2 use (non-standard Fortran 77) DOUBLE COMPLEX variables which may not be accepted by some compilers and are called COMPLEX*16 by others. Users can change to COMPLEX variables, but this involves a risk of rounding errors spoiling numerical cancellations.

IHPRO	1 + 2	\rightarrow	3 + 4	c/f conn.
81	$q + \bar{q}$	\rightarrow	$g + H_{\rm SM}^0$	$2\ 3\ 1\ 4$
82	q + g	\rightarrow	$q + H_{\rm SM}^0$	$3\ 1\ 2\ 4$
83	$\bar{q} + q$	\rightarrow	$g + H_{\rm SM}^0$	$3\ 1\ 2\ 4$
84	$\bar{q} + g$	\rightarrow	$\bar{q} + H_{\rm SM}^0$	$2\ 3\ 1\ 4$
85	g + q	\rightarrow	$q + H_{\rm SM}^0$	$2\ 3\ 1\ 4$
86	$g + \bar{q}$	\rightarrow	$\bar{q} + H_{\rm SM}^0$	$3\ 1\ 2\ 4$
87	g + g	\rightarrow	$g + H_{\rm SM}^0$	$2\ 3\ 1\ 4$

Table 13: Higgs plus jet subprocesses.

4.6.11 IPROC=2400-2450: colour singlet exchange

IPROC=2400: Two-to-two parton scattering via exchange of a colour singlet, Mueller-Tang pomeron [66]. The fixed $\alpha_{\rm S}$ and ω_0 are given by ASFIXD (default 0.25) and OMEGAO (0.3) respectively.

IPROC=2450: Photon exchange, for like-flavour $q\bar{q}$ pairs including the *t*-channel component of the interference with $q\bar{q} \rightarrow q\bar{q}$ via an *s*-channel photon or Z^0 .

4.6.12 IPROC=2500-2599: Higgs boson plus top quark pair production

The SM 2 \rightarrow 3 Higgs production subprocesses of the type $gg \rightarrow t\bar{t}H_{\rm SM}^0$ and $q\bar{q} \rightarrow t\bar{t}H_{\rm SM}^0$, for any flavour of initial state quarks q, are new to HERWIG version 6 and are handled by the subroutines HWHIGQ and HWH2QH. They are invoked by setting IPROC=2500+ID (both gg and $q\bar{q}$), with ID administering the Higgs decay channels as in IPROC=300+ID. The initial state quark flavours q are always summed over. Notice that, given the size of the Yukawa couplings of the Higgs boson to quarks, in practice only the associated production with top quarks is of phenomenological relevance in the SM. The matrix elements used in the implementation can be found in ref. [22]. The treatment of the Higgs width here is as described in section 3.4.

4.6.13 IPROC=2600-2799: Higgs plus weak boson production

The associated production of SM Higgs scalars with W^{\pm} (IPROC=2600-2699) and Z^0 (IPROC=2700-2799) gauge bosons initiated by quark-antiquark fusion via the $2 \rightarrow 2$ processes $q\bar{q} \rightarrow W^{\pm}H_{\rm SM}^0$ and $q\bar{q} \rightarrow Z^0H_{\rm SM}^0$ is now available. A summation is as usual intended on the incoming quarks. The formulae given in [22] are used. The production processes are generated by the two new subroutines HWHIGV and HWH2VH whereas the Higgs decays are administered through the ID increment, as in IPROC=300+ID. Again, the treatment of the Higgs boson width here is as discussed in section 3.4.

4.6.14 IPROC=2800-2825: Gauge boson pair production

In version 6.3, the code already included in HERWIG for $e^+e^- \rightarrow WW/ZZ$ [67] was adapted for hadron-hadron collisions, including photons and the photon/Z interference for the resonant diagrams.

All of these processes use a cut EMMIN (default value 20 GeV) on the mass of the gauge bosons produced. The cut PTMIN (default 10 GeV) on the transverse momentum of the bosons is also used. Both these cuts should not be taken to zero simultaneously if photon terms are included. The phase space for these processes contains a number of peaks and it was therefore necessary to use an adaptive multichannel phase-space integration method which is described below.

In versions 6.4 and above, the hard process scale EMSCA for this process has been changed to the parton-parton centre-of-mass energy from the average of the produced boson masses, which was used previously.

4.6.15 IPROC=2850-2880: Gauge boson pairs using MC@NLO

These codes activate the interface to the program MC@NLO for diboson production at next-to-leading order (see sect. 9.6).

4.6.16 IPROC=2900-2916: $Q\bar{Q}Z$ production

The matrix elements of [68] were used for the massless case and an independent calculation, using the approach of [69], which was checked both for gauge invariance and against the massless case for the massive result.

In both cases the decay of the Z is fully included and is selected using MODBOS. PTMIN controls the minimum transverse momentum of the outgoing quarks. As with gauge boson pair production it was necessary to use an optimized multi-channel phase-space integrator which is described below.

The phase space for both gauge boson pair production and QQZ is complicated, as these processes are both treated as $2 \rightarrow 4$ processes. In order to obtain a reasonable efficiency it was necessary to adopt a multi-channel approach based on that described in [70,71].

In each case a number of different channels are included which attempt to map the phase space for the different processes. The default weights for these different channels have been chosen to optimize the efficiency for the Tevatron and LHC; a choice of which to use is made based on the beam energy. However, the choice is affected by the phase space cuts applied. Therefore if these are significantly altered the weights for the different channels need re-optimizing.

This is controlled by the new variable OPTM (default .FALSE.). If OPTM=.TRUE., before performing the initial search for the maximum weight HERWIG will attempt to optimize the efficiency using the procedure suggested in [71].

This is done by generating IOPSTP (default 10) iterations of IOPSH (default 1000) events. The choice of IOPSTP and IOPSH is a compromise between run time and accuracy. The value of IOPSH should not be significantly reduced because the procedure attempts to minimize the error on the Monte Carlo evaluation of the cross section and if IOPSH is small the error on the error can be significant. If you need to re-optimize the weights we would recommend a long run just to optimize the weights which can then be used in all the runs to generate events. The new subroutine HWIPHS was added to initialise the phase space.

4.7 Hadron-hadron supersymmetric processes (MSSM)

The R-parity conserving SUSY processes occupy the IPROC entries of the series 3000 (sparticle processes) and 3300–3600 (Higgs boson production), while R_p processes have IPROC = 4000 - 4199.

As with the lepton-antilepton SUSY processes the SUSY particle data must be read in from an input file before event generation as described in section 3.5.1. In particular, unlike those of the SM Higgs boson $H_{\rm SM}^0$, the widths and decay modes of the SUSY Higgs bosons are not computed by HERWIG.

A large number of final states involving the production of both neutral and charged Higgs bosons of the Minimal Supersymmetric Standard Model (MSSM) have been made available in version 6.3. They all proceed via $2 \rightarrow 3$ body hard scattering subprocesses. They are listed below, with corresponding process numbers (IQ and ISQ are as detailed in the following subsections). Further details of their implementation can be found in [22]

The new subroutines introduced to administer the following processes are HWHIBQ and HWH2BH for IPROC=3500, plus HWHISQ and HWH2SH for IPROC=3100, 3200. In addition, HWHIGQ has been modified to accommodate the IPROC=3800 series.

4.7.1 IPROC=3000-3030: sparton, gaugino and/or slepton production

With IPROC=3000 one obtains the three following processes, IPROC=3010, 3020, 3030, in the correct proportions. The variable IHPRO gives the subprocess actually generated (table 14).

The matrix elements have been derived independently and the cross sections are in good agreement with those from ISAJET [39].

The hard process scale EMSCA has to be chosen globally for all sparton processes, e.g. for the argument of the QCD coupling. This is done using the kinematics appropriate to production of the lightest supersymmetric particle (LSP) and

$$ext{EMSCA} = \sqrt{rac{2 \ \hat{s} \ \hat{t}' \ \hat{u}'}{\hat{s}^2 + \hat{t}'^2 + \hat{u}'^2}}$$

with $\hat{t}' = \hat{t} - m^2$, $\hat{u}' = \hat{u} - m^2$ where *m* is the LSP mass.

IPROC = 3010 gives 2-parton \rightarrow 2-sparton processes. All QCD sparton, i.e. squark and gluino, pair production processes are implemented. The matrix elements and the scheme for separating different colour flow parts are as given in [31].

IPROC = 3020 gives 2-parton \rightarrow 2-gaugino or gaugino+sparton processes. All gaugino, i.e. chargino and neutralino, pair production processes and gaugino-sparton associated production processes are implemented.

The gaugino and sfermion mixing conventions of Haber and Kane [40] are used as described in section 4.4.

The various subprocesses, which include the $1 \leftrightarrow 2$ and charge conjugate reactions omitted below for brevity, are shown in table 14.

Note that the gauginos connect to themselves. The indices a, b, i, j label gauginos in the order of increasing mass and take values a, b = 1 - 2 and i, j = 1 - 4.

Gaugino mixing matrices are implemented in all subprocesses. The associated production subprocesses IHPRO=3026, 3027 include stop and sbottom left-right mixings. CKM mixing is implemented in subprocesses IHPRO=3023, 3025, 3027 but neglected in subprocess IHPRO=3021.

IPROC = 3030 gives 2-parton \rightarrow 2slepton processes. All Drell-Yan slepton production processes are implemented. The formulae agree with those of refs. [72, 73] in the limit of no stau left-right mixing.

4.7.2 IPROC=3110-3178: charged Higgs plus squark pair production

IHPRO	1 + 2	\rightarrow	3 + 4	c/f conn.
1111 110	1 4	,	0 1	c/1 conn.
3021	$q + \bar{q}$	\rightarrow	$\widetilde{\chi}_a^{\pm} + \widetilde{\chi}_b^{\mp}$	$2\ 1\ 3\ 4$
3022	$q + \bar{q}$	\rightarrow	$\widetilde{\chi}_i^0 + \widetilde{\chi}_j^0$	$2\ 1\ 3\ 4$
3023	$q + \bar{q}'$	\rightarrow	$\widetilde{\chi}_a^{\pm} + \widetilde{\chi}_i^0$	$2\ 1\ 3\ 4$
3024	$q + \bar{q}$	\rightarrow	$\widetilde{\chi}_i^0 + \widetilde{g}$	$2\ 4\ 3\ 1$
3025	$q + \bar{q}'$	\rightarrow	$\widetilde{\chi}_a^{\pm} + \widetilde{g}$	$2\ 4\ 3\ 1$
3026	g + q	\rightarrow	$\widetilde{\chi}_i^0 + \widetilde{q}$	$2\ 4\ 3\ 1$
3027	g + q	\rightarrow	$\widetilde{\chi}_a^{\pm} + \widetilde{q}'$	$2\ 4\ 3\ 1$

Table 14: SUSY subprocesses.

The production of charged Higgs bosons

of the MSSM in association with squark pairs, of bottom and top flavours only, is implemented via the 3100 series of IPROC numbers (table 15). Their phenomenological relevance has been discussed in [74].

One should add 30(60) to **IPROC** for $gg(q\bar{q})$ -only initiated processes.

4.7.3 IPROC=3210-3298: neutral Higgs plus squark pair production

The production of neutral Higgs bosons of the MSSM in association with squark pairs, of bottom and top flavours only, is implemented via the 3200 series of IPROC numbers (table 16). Their phenomenological relevance has been discussed in [74,75].

IPROC	partons	\rightarrow	spartons	Higgs
3110	$gg + q\bar{q}$	\rightarrow	$\tilde{q}_i \tilde{q}_j^{\prime *}$	H^{\pm}
3111	$gg + q\bar{q}$	\rightarrow	$ ilde{b}_1 ilde{t}_1^*$	H^+
3112	$gg + q\bar{q}$	\rightarrow	$\tilde{b}_1 \tilde{t}_2^*$	H^+
3113	$gg + q\bar{q}$	\rightarrow	$\tilde{b}_2 \tilde{t}_1^*$	H^+
3114	$gg + q\bar{q}$	\rightarrow	$ ilde{b}_2 ilde{t}_2^*$	H^+
3115	$gg + q\bar{q}$	\rightarrow	$\tilde{t}_1 \tilde{b}_1^*$	H^-
3116	$gg + q\bar{q}$	\rightarrow	$\tilde{t}_1 \tilde{b}_2^*$	H^{-}
3117	$gg + q\bar{q}$	\rightarrow	$\tilde{t}_2 \tilde{b}_1^*$	H^-
3118	$gg + q\bar{q}$	\rightarrow	$\tilde{t}_2 \tilde{b}_2^*$	H^{-}

Table 15: Processes for IPROC=3110-3178.

One should add 30(60) to IPROC for $gg(q\bar{q})$ -only initiated processes.

4.7.4 IPROC=3310-3375: Higgs-Higgs and Higgs-gauge boson pair production

The production of Higgs-Higgs and Higgs-gauge boson pairs of the MSSM is implemented at tree level. We include gauge boson mediated contributions but not Higgstrahlung from the initial state, the only exception being $W^{\pm}H^{\mp}$ production (IPROC=3350), which does include diagrams where the Higgs boson couples to the initial partons as well as those mediated by neutral Higgs states [76]. Some of these processes are the MSSM equivalent of IPROC=2600 and 2700 described earlier for the case of the SM. Here, the cases IPROC=3310(3320) correspond to $W^{\pm}h^{0}(W^{\pm}H^{0})$ and IPROC=3360(3370) to $Z^{0}h^{0}(Z^{0}H^{0})$ final states. (No similar A^{0} production can occur at leading order.) The array ENHANC is used to implement the MSSM couplings of Higgs scalars to gauge bosons.

IPROC	partons	\rightarrow	spartons	Higgs
3210(3220)[3230]	$gg + q\bar{q}$	\rightarrow	$\tilde{q}_i \tilde{q}_j^*$	h(H)[A]
3211(3221)[3231]	$gg + q\bar{q}$	\rightarrow	${ ilde b}_1{ ilde b}_1^*$	h(H)[A]
3212(3222)[3232]	$gg + q\bar{q}$	\rightarrow	$\tilde{b}_1 \tilde{b}_2^*$	h(H)[A]
3213(3223)[3233]	$gg + q\bar{q}$	\rightarrow	$ ilde{b}_2 ilde{b}_1^*$	h(H)[A]
3214(3224)[3234]	$gg + q\bar{q}$	\rightarrow	$\tilde{b}_2 \tilde{b}_2^*$	h(H)[A]
3215(3225)[3235]	$gg + q\bar{q}$	\rightarrow	$\tilde{t}_1 \tilde{t}_1^*$	h(H)[A]
3216(3226)[3236]	$gg + q\bar{q}$	\rightarrow	$\tilde{t}_1 \tilde{t}_2^*$	h(H)[A]
3217(3227)[3237]	$gg+q\bar{q}$	\rightarrow	$\tilde{t}_2 \tilde{t}_1^*$	h(H)[A]
3218(3228)[3238]	$gg+q\bar{q}$	\rightarrow	$\tilde{t}_2 \tilde{t}_2^*$	h(H)[A]

Table 16: Processes for IPROC=3210-3298.

4.7.5 IPROC=3410-3450: Higgs boson plus heavy quark production

We have included so far only those processes initiated by a b-quark (or antiquark) and a gluon. Note that this requires b-quarks to be available in the parton distribution functions.

4.7.6 IPROC=3500: charged Higgs boson from bq-initiated processes

This process is relevant for charged Higgs scalar production at large $\tan \beta$ values, see [77].

4.7.7 IPROC=3610-3630: neutral Higgs production by parton fusion

These processes are the MSSM analogues of the SM processes 1600 etc. Recall however that the MSSM Higgs decay modes are controlled by the SUSY input data (see section 3.5.1) and not by the value of IPROC. The subroutines HWHIGS and HWHIGT have been modified to take account of squark loop contributions and parity-violating Higgs-fermion couplings in the MSSM case.

4.7.8 IPROC=3710-3720: neutral Higgs production via weak boson fusion

These processes are the MSSM counterparts of the SM process of weak vector-vector fusion in hadronic collisions (IPROC=1900). They are computed using the same subroutines and setting the $\Phi^0 VV$ couplings to $\sin(\beta - \alpha)$ for $\Phi^0 = h^0$ (IPROC=3710) and to $\cos(\beta - \alpha)$ for $\Phi^0 = H^0$ (IPROC=3720), respectively, where $V = W^{\pm}, Z^0$. (There is no $A^0 VV$ coupling at tree level.)

These reactions are two of the major direct production channels of neutral CPeven Higgs bosons of the MSSM at hadron colliders, such as the LHC (see e.g. [78]).

4.7.9 IPROC=3811-3899: Higgs boson plus heavy quark pair production

For the case of neutral Higgs states, IPROC=3810+IQ corresponds to h^0 production, IPROC=3820+IQ to H^0 and IPROC=3830+IQ to A^0 . (For the last case, the variable PARITY is set to -1.) Note also the production of charged Higgs states, via IPROC=3839, 3869 and 3899, in association with pairs of top-bottom quarks.

In the usage of the IPROC numbers corresponding to neutral Higgs states, when *b*-quarks are involved in *gg*-fusion modes (IPROC(+30)=3845, 3855 or 3865), the user should take care to avoid double-counting the chosen process with the corresponding $2 \rightarrow 1$ and $2 \rightarrow 2$ cases of IPROC=3610-3630 and IPROC=3410-3430 initiated by quark-antiquark annihilation, i.e. $b\bar{b} \rightarrow$ Higgs, and (anti)quark-gluon scattering, i.e. $bg \rightarrow b$ Higgs, respectively: see [79]. Similar arguments hold for the charged Higgs states, as the *gg*-induced process (IPROC(+30)=3869) is an alternative implementation of IPROC=3450 [80].

The associate production of neutral Higgs bosons (both CP-even and CP-odd) of the MSSM with heavy $Q\bar{Q}$ pairs (Q = b and t) is of extreme phenomenological relevance as a discovery mode of Higgs scalars, both at the Tevatron (Run 2) and the LHC (see e.g. [78,81]), as is the case of the charged Higgs channel [80,82].

4.8 Other hadron-hadron non-Standard-Model processes

4.8.1 IPROC=4000-4199: R-parity violating SUSY processes

We include all the possible production processes of resonant sleptons and squarks in hadron-hadron collisions, for arbitrary numbers of non-zero \mathbb{R}_p couplings. These processes are implemented as two-to-two processes, i.e. with the decay of the resonant particle included. This allows us to include the *t*-channel diagrams where these occur. However we have not implemented those processes which can only occur via a *t*-channel diagram, or where the resonance will never be accessible. So for example while we include the process $u_i d_j \to \tilde{b}_1^* Z^0$, which can occur via a resonant \tilde{b}_2^* , we do not include the process $u_i d_j \to \tilde{b}_2^* Z^0$, which cannot occur via a resonant diagram. In all cases both the processes listed and their charge conjugates are included.

The scale choice is $\sqrt{\hat{s}}$ rather than the conventional transverse mass, due to the large number of different processes which must be calculated. The colour connection structure of these processes and their matrix elements can be found in ref. [42].

4.8.2 IPROC=4200-4299 : graviton resonance production

In some models with extra dimensions, Kaluza-Klein excitations of the graviton can be produced with significant cross sections at TeV-scale colliders. When the scale of the extra dimensions is not large, the excitations are manifest as discrete resonances.

The production of a resonant excitation of the graviton is implemented as a $2 \rightarrow 2$ process including the decay of the resonance. The process is treated in a model-independent way, assuming only that there is a universal coupling of the graviton resonance to the SM fields. The effective lagrangian is given by

$$\mathcal{L}_I = -\frac{1}{\Lambda_\pi} h^{\mu\nu} T_{\mu\nu}$$

where $h^{\mu\nu}$ is the spin-2 field and $T_{\mu\nu}$ is the energy-momentum tensor of the SM fields. Although in these models there are usually many resonances, we have implemented only one. Others can be studied by making appropriate changes in the parameters. Graviton resonance production is described in more detail in [83].

The process is controlled by the coupling $\text{GRVLAM} = \Lambda_{\pi}$, with dimensions of mass and default value 10 TeV, and by the mass EMGRV (default 1 TeV) and width GAMGRVof the resonance. If the width is set to zero (the default), the subroutine HWHGRV which calculates the cross section also calculates the width.

The parton-level cross section for this process is non-unitary and is proportional to \hat{s}/EMGRV^4 at high energies. The fall-off of the parton distribution functions is not sufficient to suppress this bad high energy behaviour. Hence the parameters EMMIN and EMMAX controlling the minimum and maximum values of $\sqrt{\hat{s}}$ must be set. The default is to set these to 90% and 110% of the graviton resonance mass respectively. If the width of the resonance is more than a few percent of its mass then these limits should be reset.

After event generation, IHPRO is set to 50 for $q\bar{q}$ initiated subprocesses and to 51 for gg initiated subprocesses.

4.9 Photon-hadron and photon-photon processes

4.9.1 IPROC=5000-5520: pointlike photon-hadron processes

Pointlike photon-hadron scattering to produce QCD jets is available as IPROC = 5000 - 5206. This is suitable for fixed-target photoproduction, provided events are generated in a frame in which the target has high momentum, and then boosted back to the lab. This is done if USECMF = .TRUE., the default, in which case the frame for event generation is the beam-target c.m. frame. IPROC = 5100 + IQ gives flavour IQ pair production, $\gamma + g \rightarrow Q\bar{Q}$, and IPROC = 5200 + IQ gives flavour IQ single excitation, $\gamma + Q \rightarrow g + Q$, both including quark masses. IPROC = 5000 gives a sum over all processes and flavours, 5100 and 5200, with massless quark kinematics. In all cases, after event generation the code IHPRO is set to 51, 52 or 53 according to the hard subprocess, as specified in section 4.6.5. IPROC = 5300 gives Compton scattering, $\gamma + q \rightarrow \gamma + q$.

The direct, higher twist, production of light (u, d, s) L=0 mesons by point-like photons is also available: IPROC = 5500 for all spin =0 and 1 mesons; 5510 for only S=0 mesons; and 5520 for only S=1 mesons. The vector mesons are produced with transverse or longitudinal polarization and decayed accordingly. The corresponding IHPRO codes (71–76) are also listed in section 4.6.5.

All these processes are available with lepton as well as hadron beams, using the Equivalent Photon Approximation. The phase-space variable WHMIN sets the minimum allowed hadronic mass and affects photoproduction reactions (γ -hadron and γ - γ) and DIS. In lepton-hadron DIS it is largely irrelevant since there is already a cut on Bjorken y which at fixed s is almost the same, but for lepton-gamma DIS it makes a big difference. Direct $\gamma + \gamma^* \rightarrow q + \bar{q}$ is included in the hard correction for lepton-gamma DIS.

4.9.2 IPROC=6000-6010: pointlike photon-photon processes

Direct $\gamma \gamma \rightarrow$ charged particle pairs has been implemented with IPROC = 6000 + IQ: if IQ = 1 - 6 then only quark flavour IQ is produced, if IQ = 7,8 or 9 then only lepton flavour e, μ or τ is produced and if IQ = 10 then only W pairs are produced: in these cases particle mass effects are included. If IQ = 0, the natural mix of quark pairs is produced using massless matrix elements but including a mass threshold cut. The range of allowed transverse momenta is controlled by PTMIN and PTMAX as usual.

4.10 Baryon number violating processes

4.10.1 IPROC=7000-7999: generated by the HERBVI package

See section 9.8 for details.

4.11 Minimum bias soft hadron-hadron collisions

4.11.1 IPROC=8000: minimum bias soft hadron-hadron event

Non-diffractive, soft hadronic, minimum bias events (IPROC=8000) can be generated for the following combinations of beam and target: $p, \bar{p}, \pi^{\pm}, K^{\pm}, e^{\pm}, \mu^{\pm}, \gamma$ on target p (or vice versa); p, \bar{p} on target n (or vice versa); or γ on γ . The event weight is the estimated cross section based on the parameterizations of Donnachie and Landshoff [84]. The non-diffractive cross section is assumed to be 70% of the total. For lepton beams a photon is first generated using the Effective Photon Approximation (see section 4.1) and then the on-shell photon cross section is used. See section 3.7.3 for discussion of the model used and the relevant parameters.

4.12 Deep inelastic lepton scattering

Deep inelastic (DIS) processes are broadly divided into those that start at $\mathcal{O}(\alpha_{\rm S}^0)$ (IPROC=90**) and those like heavy quark and dijet production which start at $\mathcal{O}(\alpha_{\rm S}^1)$ (IPROC=91**). Note that the DIS $\mathcal{O}(\alpha_{\rm S})$ jet production processes, IPROC=92**, have been withdrawn since they are subsumed within IPROC=91**.

The default limits on Q^2 in DIS processes (Q2MIN, Q2MAX) have been set very small/large (0, 10^{10} GeV) and are reset to the kinematic limits unless changed by the user. This means the default Q2MIN is not suitable for simple neutral current DIS (IPROC=9000 etc), but is appropriate for jet and heavy quark photoproduction. The range of the Bjorken-y variable ($y = Q^2/xs$) can be limited by YBMIN and YBMAX.

The kinematic reconstruction of DIS processes can now take place in the Breit frame, if BREIT=.TRUE. (the default value). Previous versions used the lab frame.

Although the reconstruction is fully invariant under Lorentz boosts along the incoming hadron's direction, it is not under transverse boosts, so there should be some difference between the two frames. The boost is not performed for very small $Q^2(< 10^{-4})$ to avoid numerical instabilities, but the two frames are in any case equivalent for such small values.

The phase space for boson-gluon fusion is controlled by the parameters EMMIN, EMMAX (see section 4.3.4). The default values $(0, \sqrt{s})$ correspond to the behaviour of version 5.1.

Lepton beam polarization effects are included in all DIS processes apart from J/ψ production. The polarization is specified as in lepton-antilepton processes, i.e. by setting the 3-vectors EPOLN and PPOLN: component 3 is longitudinal and 1,2 transverse. Transverse only occurs in e^+e^- routines; recall that two transverse 'measurements' are needed to see an effect so it should not arise elsewhere. Note that in DIS processes one has to set either EPOLN if it is a lepton or (exclusive) PPOLN if an antilepton.

All the DIS processes IPROC=9000-9599 are available in e^+e^- as well as leptonhadron collisions. The program generates a photon from the second beam (only) in the Equivalent Photon Approximation and the default is to use Drees-Grassie [53,54] structure functions for DIS on the photon.

The parameter WHMIN sets the minimum allowed hadronic mass in DIS. In leptonhadron DIS it is largely irrelevant since there is already a cut on Bjorken y which at fixed s is almost the same but for lepton-gamma DIS it makes a big difference.

In addition to the processes listed here, a full simulation of QCD instanton-induced processes in DIS [85] is available through an interface to the program QCDINS [86]. For details, see the web page http://www.desy.de/~t00fri/qcdins/qcdins.html

4.12.1 IPROC=9000-9006: neutral current

Matrix-element corrections to DIS are available, following the general method described in section 3.2.3. The hard correction is implemented in HWBDIS and the soft correction is included in routines HWBRAN and HWSBRN for the final- and initial-state radiation respectively.

4.12.2 IPROC=9010-9016: charged current

These are the charged current processes corresponding to those above, with the same treatment of hard and soft matrix element corrections.

4.12.3 IPROC=9100-9130: $\mathcal{O}(\alpha_{\rm S})$ neutral current processes

The photoproduction processes have been extended from the original heavy quark production program, to include all quark pair production (IPROC=9100-9106) and QCD Compton (IPROC=9110-9122), as well as the sum of the two (IPROC=9130). The possible flavours for processes 9100, 9110 and 9130 are limited by the input parameters IFLMIN and IFLMAX (defaults are 1 and 3, i.e. only u, d, s flavours).

A sign error has been corrected that led to the incorrect sign for the lepton-jet azimuthal correlation in QCD Compton processes in versions before 5.7.

 J/ψ production (IPROC=9107) now uses the Equivalent Photon Approximation instead of Weizsacker-Williams, with the same phase-space cuts as hadronic processes with lepton beams (see section 4.1).

The argument of the running coupling is controlled by the parameter BGSHAT — see section 6.

4.12.4 IPROC=9140-9144: charged-current heavy quark production

At present only $W^{\pm}g$ fusion processes are implemented.

4.12.5 IPROC=9500-9599: Higgs production by weak boson fusion

The process of W^+W^-/Z^0Z^0 fusion into the SM Higgs boson is also available in $e^{\pm}p$ collisions, as IPROC = 9500+ID. For details of the implementation, see section 3.4 and the corresponding processes initiated by lepton-lepton and hadron-hadron collisions, IPROC=400+ID and IPROC=1900+ID, respectively.

4.13 Including new subprocesses

The procedure for including further subprocesses remains substantially as described in ref. [1] but is repeated here for completeness. However, we now recommend that users make use of the Les Houches interface, see Section 9.1.

The parton and hard subprocess 4-momenta, masses and identity codes need to be entered in COMMON/HEPEVT/ with the appropriate status codes ISTHEP(I) = 110-114 to tell the program which is which (see the table in section 8.3.1). The colour/flavour structure should be specified by the second mother and daughter pointers as explained in section 4.6.2.

The HERWIG identity codes IDHW(I) in COMMON/HWEVNT/ also need to be set correctly. The IDHW codes can be listed in a run with IPRINT = 2: the most important are the quarks 1–6 (as IDHEP), antiquarks 7–12, gluon 13, overall centre-of-mass 14, hard centre-of-mass 15, soft centre-of-mass 16, photon 59, leptons 121–126, antileptons 127–132.

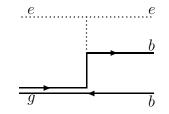
The utility subroutine HWUIDT(IOPT, IPDG, IHWG, NAME) is provided to translate between Particle Data Group code IPDG, HERWIG code IHWG, and HERWIG CHARACTER*8 NAME, with IOPT = 1, 2, 3 depending on which of IPDG, IHWG and NAME is the input argument.

Consider for example the process of virtual photon-gluon fusion to make $b + \bar{b}$ in proton-electron collisions (in fact this process is included as IPROC = 9105). We assume the user provides a subroutine to generate the momenta PHEP for the hard

IHEP	Entry	ISTHEP	IDHEP	JMOHEP	JDAHEP	IDHW
1	e beam	101	11	0 0	0 0	121
2	p beam	102	2212	0 0	0 0	73
3	ep c.m.	103	0	0 0	0 0	14
4	e in	111	11	67	07	121
5	gluon	112	21	6 9	08	13
6	hard cm	110	0	$4 \ 5$	7 9	15
7	e out	113	11	$6\ 4$	$0 \ 4$	121
8	b	114	5	65	09	5
9	$ar{b}$	114	-5	$6\ 8$	0 5	11

Table 17: Event record entries for $eg \rightarrow eb\bar{b}$.

subprocess $e + g \rightarrow eb\bar{b}$. The colour structure is



Thus the momenta generated, together with those of the initial beams and the overall centre of mass, could be entered in the sequence shown in table 17.

Note that if there are more than two outgoing partons, the first has status 113 and all the others 114. Each parton has JMOHEP(1, I) = 6 to indicate the location of the hard c.m. for this subprocess, while JMOHEP(2, I) gives the location of the colour mother (treating the incoming gluon as outgoing) or the connected electron. JDAHEP(1, I) will be set by the jet generator HWBGEN, while JDAHEP(2, I) points to the anticolour mother (or connected electron). Finally the HERWIG identifiers IDHW(I) could be set to the indicated values by means of the translation subroutine HWUIDT as follows:

CHARACTER*8 NAME

```
.....
NHEP=9
IDHEP(1)=11
IDHEP(2)=2212
.....
IDHEP(9)=-5
DO 10 I=1,NHEP
10 CALL HWUIDT(1,IDHEP(I),IDHW(I),NAME)
IDHW(6)=15
```

The last statement is needed because IDPDG(I) = 0 returns IDHW(I) = 14. If subroutine HWBGEN is now called, it will find the coloured partons and generate QCD jets from them. Subsequent calls to HWCFOR etc. can then be used to form clusters and hadronize them.

If the hard subprocess routine is called from HWEPRO, like those already provided, it must have two options controlled by the logical variable GENEV in COMMON/HWHARD/. For GENEV = .FALSE., an event weight (normally the cross section in nanobarns) is generated and stored as EVWGT in COMMON/HWEVNT/. If this weight is accepted by HWEPRO, the subroutine is called a second time with GENEV = .TRUE. and the corresponding event data should then be generated and stored as explained above. On certain computers it will be necessary to SAVE those variables that determine event characteristics between the two subroutine calls.

The parameter NMXJET sets the maximum number of outgoing partons in a hard subprocess (default 200).

5. Parameters

Name	Description	Default
QCDLAM	Λ_{QCD} (see below)	0.18
RMASS(1)	Down quark mass	0.32
RMASS(2)	Up quark mass	0.32
RMASS(3)	Strange quark mass	0.50
RMASS(4)	Charmed quark mass	1.55
RMASS(5)	Bottom quark mass	4.95
RMASS(6)	Top quark mass	174.3
RMASS(13)	Gluon effective mass	0.75
VQCUT	Quark virtuality cutoff (added to	0.48
	quark masses in parton showers)	
VGCUT	Gluon virtuality cutoff (added to	0.10
	effective mass in parton showers)	
VPCUT	Photon virtuality cutoff	0.40
CLMAX	Maximum cluster mass parameter	3.35
CLPOW	Power in maximum cluster mass	2.00
PSPLT(1)	Split cluster spectrum parameter	1.00
PSPLT(2)	1: light cluster, 2 heavy b -cluster	PSPLT(1)
QDIQK	Maximum scale for gluon \rightarrow diquarks	0.00
PDIQK	Gluon \rightarrow diquarks rate parameter	5.00
QSPAC	Cutoff for spacelike evolution	2.50
PTRMS	Intrinsic p_T in incoming hadrons	0.00

The quantities that may be regarded as adjustable parameters are indicated in table 18. Notes on parameters are given below.

 Table 18: Adjustable parameters.

- QCDLAM can be identified at high momentum fractions (x or z) with the fundamental 5-flavour QCD scale $\Lambda_{\overline{\text{MS}}}^{(5)}$. However, this relation does not necessarily hold in other regions of phase space, since higher order corrections are not treated precisely enough to remove renormalisation scheme ambiguities [13].
- RMASS(1, 2, 3, 13) are effective light quark and gluon masses used in the hadronization phase of the program. They can be set to zero provided the parton shower cutoffs VQCUT and VGCUT are large enough to prevent divergences (see below).
- For cluster hadronization, it must be possible to split gluons into $q\bar{q}$, i.e. RMASS(13) must be at least twice the lightest quark mass. Similarly it may be impossible for heavy-flavoured clusters to decay if RMASS(4,5) are too low.
- VQCUT and VGCUT are needed if the quark and gluon effective masses become small. The condition to avoid divergences in parton showers is

$$\frac{1}{Q_i} + \frac{1}{Q_j} < \frac{1}{\texttt{QCDL3}}$$

for either *i* or *j* or both gluons, where $Q_i = \text{RMASS}(i) + \text{VQCUT}$ for quarks, RMASS(13) + VGCUT for gluons, and QCDL3 is the three-flavour QCD scale used internally by HERWIG. QCDL3 is obtained by matching at the *b*- and *c*-quark mass scales from the internal five-flavour scale

$$\texttt{QCDL5} = \texttt{QCDLAM} \times \exp\left(\frac{151 - 9\pi^2}{138}\right) / \sqrt{2} = 1.109 \times \texttt{QCDLAM} \, .$$

Note that, in the notation of ref. [13] and section 3.2, QCDL5 = $\Lambda_{\rm phys}/\sqrt{2}$ for five flavours.

- VPCUT is the analogous quantity for photon emission. It now defaults to $0.4 \,\text{GeV}$. Previous versions defaulted to \sqrt{s} , switching off such emission. Results after experimental cuts are insensitive to its exact value in the range 0.1 to $1.0 \,\text{GeV}$.
- CLMAX and CLPOW determine the maximum allowed mass of a cluster made from quarks i and j as follows

$$M^{\text{CLPOW}} < \text{CLMAX}^{\text{CLPOW}} + (\text{RMASS}(i) + \text{RMASS}(j))^{\text{CLPOW}}$$

Since the cluster mass spectrum falls rapidly at high mass, results become insensitive to CLMAX and CLPOW at large values of CLMAX. Smaller values of CLPOW will increase the yield of heavier clusters (and hence of baryons) for heavy quarks, without affecting light quarks much. For example, the default value gives no *b*-baryons whereas CLPOW = 1.0 makes *b*-baryons/*b*-hadrons about 1/4.

- PSPLT determines the mass distribution in the cluster splitting $C\ell_1 \rightarrow C\ell_2 + C\ell_3$ when $C\ell_1$ is above the maximum allowed mass. The masses of $C\ell_2$ and $C\ell_3$ are generated uniformly in M^{PSPLT} . As long as the number of split clusters is small, dependence on PSPLT is weak.
- QDIQK greater than twice the lightest diquark mass enables non-perturbative gluon splitting into diquarks as well as quarks. The probability of this is PDIQK $\times dQ/Q$ for scales Q below QDIQK. The diquark masses are taken to be the sum of constituent quark masses. Thus the default value QDIQK = 0suppresses gluon \rightarrow diquark splitting.
- QSPAC is the scale below which the structure functions of incoming hadrons are frozen and non-valence constituent partons are forced to evolve to valence partons, if ISPAC = 0. For ISPAC = 2, structure functions are frozen at scale QSPAC, but evolution continues down to the infrared cutoff.
- PTRMS is the width of the (gaussian) intrinsic transverse momentum distribution of valence partons in incoming hadrons at scale QSPAC.

In practice, the parameters that have been found most effective in fitting data are QCDLAM, the gluon effective mass RMASS(13), and the cluster mass parameter CLMAX. Note that QSPAC, PTRMS and ENSOF do not affect lepton-lepton collisions.

The default parameter values are based on those that were found to give good agreement when comparing earlier versions with event shape distributions at LEP. However, the substantial changes in this version mean that a re-tuning of parameters would be very worthwhile.

Up-to-date details of HERWIG parameter tunes can be found via the official web page cited in section 2.

6. Control switches, constants and options

Name	Description	Default	
NEVHEP	Current number of events	0	
NHEP	Current number of entries in /HEPEVT/	0	
IPRINT	Information to include in print out	1	
MAXPR	Number of events to print out	1	
PRVTX	Include vertex information in print out	.TRUE.	
NPRFMT	Controls number of sig. figs. in print out	1	
PRNDEC	Use decimal/hexadecimal in print out	.TRUE.	
PRNDEF	Produce ASCII (stout) version of print out	.TRUE.	
PRNTEX	Produce	.FALSE.	
Table 19. Control switches, constants and options (Continues)			

A number of quantities can be reset to control the program and various options:

Name	Description	Default
PRNWEB	Produce html version of print out	.FALSE.
MAXER	Maximum number of errors to tolerate	10
LWEVT	Unit for writing output events	0
LRSUD	Unit for reading Sudakov table	0
LWSUD	Unit for writing Sudakov table	77
SUDORD	$\alpha_{\rm S}$ order in Sudakov table	1
INTER	Order of interpolation in Sudakov tables	3
NRN(1)	Random number seed 1	17673
NRN(2)	Random number seed 2	63565
WGTMAX	Max. weight (0 to search for it)	0.0
NOWGT	Generate unweighted events with EVWGT=AVWGT	. TRUE .
AVWGT	Mean event weight	1.0
EFFMIN	Min. acceptable Monte Carlo efficiency	0.001
NEGWTS	Whether or not to allow negative weight events	.FALSE.
AZSOFT	Include soft gluon azimuthal correlations	.TRUE.
AZSPIN	Include gluon spin azimuthal correlations	.TRUE.
HARDME	Use hard matrix-element corrections	.TRUE.
SOFTME	Use soft matrix-element corrections	.TRUE.
GCUTME	Gluon energy cut in top M.E. correction	2.0
NCOLO	Number of colours	3
NFLAV	Number of (producible) flavours	6
MODPDF(I)	PDFLIB parton set and author group for beam	-1
AUTPDF(I)	I (=1,2) (if MODPDF < 0 do not use PDFLIB)	'MRS'
NSTRU	Input parton set $(1,2 = Duke-Owens sets 1,2;$	
	3,4 = EHLQ sets 1,2; $5 = Owens set 1.1$,	8
	6,7,8 = MRST, see table 8)	
PRSOF	Probability of soft underlying event	1.0
ENSOF	Multiplicity enhancement for SUE:	
	$n = \langle n_{par{p}} angle(ext{ENSOF}\sqrt{s})$	1.0
PMBN1	Mean multiplicity in SUE/Min. bias event	+9.110
PMBN2	$\langle n_{p\bar{p}} \rangle(\sqrt{s}) = \text{PMBN1}s^{\text{PMBN2}} + \text{PMBN3}$	+0.115
PMBN3		-9.500
PMBK1	Negative binomial param.	
	$k^{-1} = PMBK1\log_e(s) + PMBK2$	+0.029
PMBK2		-0.014
PMBM1	Soft cluster mass spectrum:	
	$(M-M_1-M_2-\texttt{PMBM1})e^{-\texttt{PMBM2}M}$	0.2
PMBM2		2.0
	able 19: Control switches, constants and options. (Con	

 Table 19: Control switches, constants and options. (Continues)

Name	Description		Default
PMBP1	Soft cluster P_T spectrum:	$p_T e^{-\texttt{PMBPi}\sqrt{p_T^2+M^2}}$	
		d, u quarks	5.2
PMBP2		s, c quarks	3.0
PMBP3		diquarks	5.2
IOPREM	Options for treatment of	-	1
BTCLM	Mass parameter in remna		1.0
VMIN2	Min. parton virtuality ² ir	ů	0.1
CLRECO	Include colour rearranger		.FALSE.
PRECO	Probability for rearrange		1/9
EXAG	Lifetime scaling for weak		1.0
ETAMIX	η/η'	mixing angle in degrees	-23
PHIMIX	ϕ/ω	mixing angle in degrees	+36
H1MIX	$h_1(1380)/h_1(1170)$	mixing angle in degrees	$\tan^{-1}(1/\sqrt{2})$
FOMIX	$-/f_0(1370)$	mixing angle in degrees	$\tan^{-1}(1/\sqrt{2})$
F1MIX	$f_1(1420)/f_1(1285)$	mixing angle in degrees	$\tan^{-1}(1/\sqrt{2})$
F2MIX	f_2'/f_2	mixing angle in degrees	+26
ET2MIX	$\eta_2(1645)/\eta_2(1870)$	mixing angle in degrees	$\tan^{-1}(1/\sqrt{2})$
OMHMIX	$-/\omega(1600)$	mixing angle in degrees	$\tan^{-1}(1/\sqrt{2})$
PH3MIX	ϕ_3/ω_3	mixing angle in degrees	+28
B1LIM	B cluster $\rightarrow 1$ hadron par	rameter	0.0
CLDIR(I)	Decay orientation of perturbative clusters,		$1,\!1$
	0: isotropic, 1: along qua	rk direction	
CLSMR(I)	Width of gaussian angle s	smearing,	0.0, 0.0
	(I=1: light cluster, I=2:	heavy <i>b</i> -cluster)	
PWT(I)	A priori weights for $f\bar{f}$ -p	airs in cluster decay,	1.0
	I=1-6: $f = d, u, s, c, b, t$ I		
REPWT(L,J,N)	A priori weight for $n^{(2S+1)}$		1.0
SNGWT	A priori weight for single	t baryons	1.0
DECWT	A priori weight for decup	let baryons	1.0
PLTCUT	Minimum lifetime for par	ticle to be set stable	1.0×10^{-8}
VTOCDK(I)	Veto decay of clusters to	hadron I	.FALSE.
VTOCDK(I)	Veto decay of resonances		.FALSE.
	$I=290-293, f_0(980), a_0(980)$,	.TRUE.
PIPSMR	Smear the primary vertex	Σ.	.FALSE.
VIPWID(1)	x width (mm)		0.25
VIPWID(2)	y width (mm)		0.015
VIPWID(3)	z width (mm)		1.8
MAXDKL	Veto decays outside given	ı volume	.FALSE.
Table 19: Control switches, constants and options. (Continues)			

Name	Description	Default
IOPDKL	Option for volume: 1=cylinder, 2=sphere	1
	Radius for cylindrical option (mm)	20
DXZMAX	Length for cylindrical option (mm)	500
	Radius for spherical option (mm)	100
BDECAY	Controls which B Decay package is used.	'HERW'
	Allowed values are: 'HERW', 'EURO' or 'CLEO'	
MIXING	Include neutral B meson mixing	.TRUE.
XMIX(1)	$\Delta M/\Gamma$ for B_s^0	10.0
XMIX(2)	$\Delta M/\Gamma$ for B_d^0	0.7
	$\Delta\Gamma/2\Gamma$ for B_s^0	0.2
	$\Delta\Gamma/2\Gamma$ for B_d^0	0.0
	W^+ mass	80.42
RMASS(199)	W^- mass	RMASS(198)
GAMW	W^{\pm} width	2.12
RMASS(200)	Z^0 mass	91.188
GAMZ	Z^0 width	2.495
WZRFR	Use W/Z rest frame for decay parton showers	.TRUE.
	Force decay modes for weak bosons,	
	see sect. 3.4	0
RMASS(201)	SM Higgs mass	115
IOPHIG	Options for large Higgs mass distribution	3
GAMMAX	Limit on range of Higgs mass distribution	10.
ENHANC(I)	Enhancement factor for SM Higgs decay mode I	1.0
RMASS(209)	Hypothetical 4th generation 'bottom' quark mass	200.
RMASS(215)	corresponding antiquark mass	RMASS(209)
ALPHEM	Thompson limit value of $\alpha_{em}(0)$	0.0072993
SWEIN	Value of $\sin^2 \theta_W$	0.2319
QFCH(I)	Fermion electric charge $I=1-6: d,, t$	
AFCH(I,J)	Fermion weak axial charge $I=10-16: e,, \nu_{\tau}$	see sect. $4.2.2$
VFCH(I,J)	Fermion weak vector charge $J=1: Z, J=2: Z'$	
ZPRIME	Include a Z' in γ^*/Z^0 processes	.FALSE
RMASS(202)	Mass of the Z'	500.
GAMZP	Width of the Z'	5.0
	Cabibbo-Kobayashi-Maskawa matrix elements: $V^2 = k + 1 + 2 + k + k$	$\left(\begin{array}{ccc} 0.9512 & 0.0488 & 0 \\ 0.0488 & 0.9492 & 0.002 \end{array}\right)$
	V_{KL}^2 ,K=1-3: u, c, t L=1-3: d, s, b	$\begin{pmatrix} 0 & 0.002 & 0.998 \end{pmatrix}$
SCABI	Value of $\sin^2 \theta_{\text{Cabibbo}}$	0.0488
	Electron and positron beam	0.0
EPOLN(2)	polarizations in DIS and e^+e^-	0.0
	annihilation. First two cmpts are	0.0

Name	Description	Default
PPOLN(1)	transverse and only used in e^+e^- ,	0.0
PPOLN(2)	3rd cmpt is longitudinal, and is	0.0
PPOLN(3)	+/-1 for fully rh/lh polarized	0.0
QLIM	Upper limit on hard process scale	10^{8}
THMAX	Max. value of thrust in IPROC=110-116	0.9
Y4JT	Min. jet separation in IPROC=600-656	0.01
DURHAM	Use Durham/JADE algorithm in IPROC=600-656	.TRUE.
	Colour interferences in IPROC=600-656:	
IOP4JT(1)	$q\bar{q}gg$ 0: neglect, 1: extreme 3142, 2: extreme 4123	0
IOP4JT(2)	$q\bar{q}q\bar{q}$ 0: neglect, 1: extreme 4123, 2: extreme 2143	0
BGSHAT	Boson-gluon fusion scale (see below)	.TRUE.
BREIT	Use Breit frame for DIS kinematics	. TRUE .
USECMF	Use hadron-hadron c.m.	.TRUE.
NOSPAC	Switch off spacelike showers	.FALSE.
ISPAC	Changes meaning of QSPAC	0
	(see the earlier notes on QSPAC)	
TMNISR	Min. value of \hat{s}/S for photon ISR	10^{-4}
ZMXISR	Max. momentum fraction for photon ISR	$1 - 10^{-6}$
ASFIXD	Values of fixed α_s and $\omega = 12 \log_e(2) \alpha_s / \pi$	0.25
OMEGA	for Mueller-Tang cross section	0.3
IAPHIG	Approx. used in Higgs+jet production	1
	IPROC=2300-2312	
PHOMAS	Damp structure functions for off mass-shell	0.0
	photons (0 for no damping)	
PRESPL	Preserve longitudinal momentum of hard c.m.	.TRUE.
PTMIN	Min. p_T in hadronic jet production	10.0
PTMAX	Max. p_T in hadronic jet production	10^{8}
PTPOW	$1/p_T^{\text{PTPOW}}$ for jet sampling	4.0
YJMIN	Min. jet rapidity	-8.0
YJMAX	Max. jet rapidity	+8.0
EMMIN	Min. dilepton mass in Drell-Yan	10.0
EMMAX	Max. dilepton mass in Drell-Yan	10^{8}
EMPOW	$1/m^{\text{EMPOW}}$ for Drell-Yan sampling	4.0
Q2MIN	Min. Q^2 in deep inelastic scattering	0
Q2MAX	Max. Q^2 in deep inelastic scattering	10^{10}
Q2POW	$1/Q^{2Q2POW}$ for DIS sampling	2.5
YBMIN	Min. and max. Bjorken- y in DIS	0.0
YBMAX		1.0

Name	Description	Default
WHMIN	Min. hadronic mass in	0.0
	γ -induced processes (inc. DIS)	
ZJMAX	Max. z in J/ψ production	0.9
Q2WWMN	Min. and max. Q^2 in	0.0
Q2WWMX	Equivalent Photon Approximation	4.0
YWWMIN	Min. and max. photon light-cone fraction	0.0
YWWMAX	in Equiv. Photon Approx.	1.0
CSPEED	Speed of light in vacuum (mm/s)	2.99792×10^{11}
GEV2NB	Value of $(\hbar c/e)^2$	$389 \ 379$
IBSH	Number of shots for initial max. weight search	10 000
IBRN(1)	1st random number seed for max. weight search	1246579
IBRN(2)	2nd random number seed for max. weight search	8447766
NQEV	Number of entries in Sudakov FF	
	look-up table	1024
ZBINM	Max. bin size for z in spacelike branching	0.05
NZBIN	Max. number of z bins in spacelike branching	100
NBTRY	Max. number of attempts to branch a parton	200
NCTRY	Max. number of attempts to decay a cluster	200
NETRY	Max. number of attempts to generate a mass	200
NSTRY	Max. number of attempts at soft subprocess	200
ACCUR	Precision for soft gaussian integration	10^{-6}
RPARTY	R-parity conservation in SUSY	.TRUE.
SUSYIN	Check to see if SUSY data are already loaded	.FALSE.
LRSUSY	Unit for reading SUSY data (if needed)	66
SYSPIN	Spin correlations in decays	.TRUE.
THREEB	SUSY three body decays	.TRUE.
FOURB	SUSY four body decays	.FALSE.
TAUDEC	Tau decay package (HERWIG or TAUOLA)	HERWIG
LHSOFT	Generation of soft event for Les Houches interface	.TRUE.
LHGLSF	Self-connected gluons for Les Houches interface	.FALSE.
OPTM	Optimisation of phase space	.FALSE.
IOPSTP	Number of steps for phase space optimisation	10
IOPSH	Number of weights for phase space optimisation	1000

Table 19: Control switches, constants and options.

Printout options are listed in table 20.

The contents of /HEPEVT/ can by printed by calling HWUEPR, those of /HWPART/ (the last parton shower) by calling HWUBPR. The logical variable PRNDEC (default .TRUE. unless NMXHEP > 9999) causes track numbers in event listings to be printed

IPRINT = 0	Print program title only
1	Print selected input parameters
2	1 + table of particle codes and properties
3	2 + tables of Sudakov form factors

Table 20: Printout options	Table	20:	Printout	options.
------------------------------------	-------	-----	----------	----------

in decimal, or hexadecimal if false. The latter is necessary for very large events such as those generated by the HERBVI package (see above).

The maximum number of errors MAXER refers to errors from which the program cannot recover without killing an event and starting a new one. Such errors are not necessarily a cause for grave concern because the phase space for backward evolution of initial-state showers is complicated and the program may occasionally step outside it (in which case the event weight should be zero anyway). When generating large numbers of events, it is advisable to increase MAXER in proportion, e.g. to MAXEV/100.

See section 8.2 on form factors for details of LRSUD, LWSUD and SUDORD.

The parameter EFFMIN sets the minimum allowed efficiency for the generation of unweighted events. A warning is printed once in every 10/EFFMIN weights if the efficiency is below $10\times\text{EFFMIN}$, and running is stopped if the efficiency is below EFFMIN. See sect. 6.1 for details of NEGWTS.

Variables HARDME and SOFTME invoke hard and soft matrix-element corrections respectively, as described in subsection 3.2.3.

If BGSHAT is .TRUE., the scale used for heavy quark production via boson-gluon fusion in lepton-hadron collisions will be the hard subprocess c.m. energy \hat{s} . If it is .FALSE., the scale used will be

$$\frac{2\,\hat{s}\,\hat{t}\,\hat{u}}{\hat{s}^2 + \hat{t}^2 + \hat{u}^2}\,,$$

except in the case of $J/\psi + g$ production, where \hat{u} is used.

If BREIT is true, the kinematic reconstruction of deep inelastic events takes place in the Breit frame (i.e. the frame where the exchanged boson is purely spacelike, and collinear with the incoming hadron). In fact the reconstruction procedure is invariant under longitudinal boosts, so any frame in which the boson and hadron are collinear would be equivalent, and it is only the transverse part of the boost that has an effect. The BREIT frame option becomes very inaccurate for very small Q^2 . It is therefore only used if $Q^2 > 10^{-4}$ (the lab and Breit frames are anyway equivalent for such small Q^2). If BREIT is false, reconstruction takes place in the lab frame.

If USECMF is true, the entire event record is boosted to the hadron-hadron c.m. frame before event processing, and boosted back afterwards. This means that fixed-target simulation can be done in the lab frame, i.e. with PBEAM2 = 0. For hadronic processes with lepton beams, this boosting is always done, regardless of the value of USECMF.

In version 6.5, a new logical input variable, PRESPL [.TRUE.], has been introduced to control whether the longitudinal momentum (PRESPL = .TRUE.), or rapidity (PRESPL = .FALSE.), of the hard process centre-of-mass is preserved in hadron collisions after initial-state parton showering. At present the only function of this variable is to allow users to study the effects of momentum reshuffling, which is necessary after showering to compensate for jet masses. In future, it is anticipated that setting PRESPL=.FALSE. will simplify the treatment of other processes in MC@NLO (see sect. 9.6).

The quantities from PTMIN to ZJMAX control the region of phase space in which events are generated and importance sampling inside those regions. See section 8.3.2 on event weights for further details on these quantities and the use of WGTMAX and NOWGT.

If hadronic processes with lepton beams are requested, the photon emission vertex includes the full transverse-momentum-dependent kinematics (the Equivalent Photon Approximation). The variables Q2WWMN and Q2WWMX set the minimum and maximum virtualities generated respectively. For normal simulation, Q2WWMN should be zero, and Q2WWMX should be the largest Q^2 through which the lepton can be scattered without being detected. The variables YWWMIN and YWWMAX control the range of lightcone momentum fraction generated.

In addition there are options to give different weights to the various flavours of quarks and diquarks, and to resonances of different spins. So far, these options have not been used. See the comments in the initialisation routine HWIGIN for details.

6.1 Negative weights option

In a number of new applications such as MC@NLO (see sect. 9.6), parton configurations with negative weight are used to produce more accurate predictions, and therefore the possibility of negative event weights has to be considered. In general, a Monte Carlo program generates N_w weights $\{w_i\}$ such that the estimated cross section is

$$\sigma = \frac{1}{N_w} \sum_{i=1}^{N_w} w_i \equiv \overline{w} .$$
(6.1)

The corresponding error depends on the width of the weight distribution:

$$\frac{\delta\sigma}{\sigma} = \frac{1}{\sqrt{N_w}} \frac{\delta w_{\rm rms}}{\overline{w}} . \tag{6.2}$$

If only *positive weights* are generated, and there exists a maximum weight w_{max} , then *unweighted* events can be generated by 'hit and miss': $w'_i = 0$ or 1 with probability $P(w'_i = 1) = w_i/w_{\text{max}}$. Then

$$\frac{\delta\sigma}{\sigma} = \sqrt{\frac{w_{\max} - \overline{w}}{N_w \overline{w}}} = \sqrt{\frac{w_{\max} - \overline{w}}{N_e w_{\max}}} \sim \frac{1}{\sqrt{N_e}}$$
(6.3)

where $N_e = N_w \overline{w}/w_{\text{max}}$ is the number of *events* generated. The time needed (especially for detector simulation) depends mainly on the number of events. Hence the inefficiency of 'hit and miss' is not necessarily a disaster. This is the usual approach adopted in Monte Carlo event generators.

Negative weights can be generated by subtraction procedures for matrix element corrections. These are not a problem of principle but prevent naive 'hit and miss'. To generalize 'hit and miss', one can generate unweighted events $(w'_i = 1)$ and 'antievents' $(w'_i = -1)$ with

$$\operatorname{sign}(w_i') = \operatorname{sign}(w_i) , \qquad (6.4)$$

$$P(w'_i = \pm 1) = |w_i| / |w|_{\max} .$$
(6.5)

Then

$$\frac{\delta\sigma}{\sigma} = \sqrt{\frac{|w||w|_{\max} - \overline{w}^2}{N_w \overline{w}^2}} \sim \frac{1}{\sqrt{N_e}} \frac{|w|}{\overline{w}}}$$
(6.6)

where $N_e = N_w \overline{|w|}/|w|_{\text{max}}$ is now the total number of *events+antievents* generated. Again, the time needed is almost proportional to N_e , so this is tolerable as long as $\overline{|w|} \sim \overline{w}$. The cross section after any cuts that may be applied is

$$\sigma_c = \frac{\overline{|w|}}{N_e} (N_+ - N_-) \tag{6.7}$$

where N_+ events and N_- antievents pass the cuts.

To allow for the possibility of negative weights, a new logical parameter NEGWTS has been introduced. The default (NEGWTS=.FALSE.) is as before: negative weights are forbidden. If one is detected, a non-fatal warning is issued and the event weight is set to zero.

If NEGWTS=.TRUE., negative weights are allowed. Statistics are computed and printed accordingly. If unweighted events are requested (NOWGT=.TRUE.), the initial search stores the maximum and mean absolute weights, $|w|_{\text{max}}$ and $\overline{|w|}$. Events and antievents are selected according to Eqs. (6.4,6.5) and EVWGT is reset to $\overline{|w|}$ sign (w_i) , so that the numerator in Eq. (6.7) is the sum of EVWGTs for contributing (anti)events.

7. Particle data

From HERWIG version 5.9 onwards, new 8-character particle names have been introduced and the revised 7 digit PDG numbering scheme, as advocated in the LEP2 report [26], has been adopted. All hadron and lepton masses are given to five significant figures whenever possible.

Unstable hadrons from clusters produced in both the hard and soft components of the event decay according to simplified decay schemes, which can be tabulated by specifying the print option IPRINT = 2. Decays modes are 'invented' where

IDHW	RNAME	IDPDG	IDHW	RNAME	IDPDG
395	OMEGA_3	227	396	PHI_3	337
397	ETA_2(L)	10225	398	ETA_2(H)	10335
399	OMEGA(H)	30223			

IDHW	RNAME	IDPDG	IDHW	RNAME	IDPDG
57	FH_1	20333			
293	FOPO	9010221	294	FH_00	10221
62	A_0(H)0	10111	290	A_00	9000111
63	A_0(H)+	10211	291	A_0+	9000211
64	A_O(H)-	-10211	292	A_0-	-9000211

 Table 21: New isoscalar states.

Table 22:	Re-identified	/replaced	states.
------------------	---------------	-----------	---------

necessary to make the branching ratios add up to 100%. Phase space distributions are assumed except where stated otherwise. See section 3.3 for the treatment of heavy quark decays. After a t, partonic b or quarkonium decay, secondary parton showers are produced by outgoing partons as discussed in ref. [11]; these are hadronized in the same way as primary jets.

There have been a number of additions/changes to the default hadrons included via HWUDAT. Here the identification of hadrons follows the PDG [38, table 13.2], numbered according to their section 30.

All S and P wave mesons are present including the ${}^{1}P_{0}$ and ${}^{3}P_{1}$ states and many new, excited B^{**}, B_c and quarkonium states. Also all D wave kaons and some 'light' I=3 states [π_{2} , $\rho(1700)$ and ρ_{3}]. All the baryons (singlet/octet/decuplet) containing up to one heavy (c, b) quark are included.

New isoscalars states have been added to try to complete the 1^3D_3 , 1^1D_2 and 1^3D_1 multiplets (table 21).

Also the states in table 22 have been redefined. The $f_1(1420)$ state completely replaces the $f_1(1520)$ in the 1^3P_0 multiplet, taking over 57. The $f_0(1370)$ (294) replaces the $f_0(980)$ (293) in the 1^3P_0 multiplet; the latter is retained as it appears in the decays of several other states. The new $a_0(1450)$ states (62–64) replace the three old $a_0(980)$ states (290–292) in the 1^3P_0 multiplet; the latter are kept as they appear in $f_1(1285)$ decays.

ETAMIX	$\eta/\eta',$
PHIMIX	$\omega/\phi,$
H1MIX	$h_1(1170)/h_1(1380),$
FOMIX	$f_0(1300)/f_0(980),$
F1MIX	$f_1(1285)/f_1(1510),$
F2MIX	$f_2/f'_2.$

Table 23: Mixing angles.

By default production of the $f_0(980)$ and $a_0(980)$ states in cluster decays is vetoed.

The mixing angles (in degrees) of all the light, I=0 mesons can now be set using table 23.

Multiplet	Octet	Singlet	Mixing Angle
1^1S_0	η	η'	ETAMIX = -23.
1^3S_1	ϕ	ω	$\texttt{PHIMIX}{=}{+}36.$
$1^{1}P_{1}$	$h_1(1380)$	$h_1(1170)$	H1MIX=ANGLE
$1^{3}P_{0}$	missing	$f_0(1370)$	FOMIX=ANGLE
$1^{3}P_{1}$	$f_1(1420)$	$f_1(1285)$	F1MIX=ANGLE
$1^{3}P_{2}$	f_2'	f_2	F2MIX = +26.
$1^1 D_2$	$\eta_2(1645)$	$\eta_2(1870)$	ET2MIX=ANGLE
$1^{3}D_{1}$	missing	$\omega(1600)$	OMHMIX=ANGLE
$1^3 D_3$	ϕ_3	ω_3	$\texttt{PH3MIX}{=}{+28}.$

There were previously some inconsistencies and ambiguities in our conventions for the mixing of flavour 'octet' and 'singlet' mesons. They are now as in table 24.

Table 24:Mixed meson states.

After mixing, the quark content of the physical states is given in terms of the mixing angle, θ , by table 25 where $\tan \theta_0 = \sqrt{2}$.

Hence, using the default value of ANGLE = $\arctan(1/\sqrt{2}) = +35.3$ for θ gives ideal mixing, that is, the 'octet' state= $s\bar{s}$ and the 'singlet'= $(d\bar{d} + u\bar{u})/\sqrt{2}$. This choice is important to avoid large isospin violations in the $1^{3}P_{0}$

State	$(d\bar{d}+u\bar{u})/\sqrt{2}$	$s\bar{s}$
Octet	$\cos(\theta + \theta_0)$	$-\sin(heta+ heta_0)$
Singlet	$\sin(\theta + \theta_0)$	$\cos(\theta + \theta_0)$

 Table 25: Quark content of mixed states.

and $1^{3}D_{1}$ multiplets in which the octet member is unknown.

Since version 6 contains a large number of supersymmetry processes many new hypothetical particles have been added — see section 3.5. These new states do not interfere with the user's ability to add new particles as described below.

The resonance decay tables supplied in the program have also been largely revised. Measured/expected modes with branching fraction at or above 1 per mille are given, including 4 and 5 body decays. To print the new tables call HWUDPR.

The layout of HWUDAT has been altered to make it easier to identify and modify particle properties. Three new arrays have been introduced RLTIM, RSPIN and IFLAV. These are: the particle's lifetime (s), spin, and a code which specifies the flavour content of each hadron — used (in HWURES) to create sets of iso-flavour hadrons for cluster decay. Using the standard numbering of quark flavours the convention is:

- Mesons: $n_q n_{\bar{q}}$, e.g. π^+ : 21, π^- : 12;
- Baryons: $\pm n_{q1}n_{q2}n_{q3}$, e.g. Ξ^0 : 332, $\overline{\Xi}^0$: -332 etc. (< 0 for antibaryons; digits in decreasing order);
- Light, neutral mesons are identified as: 11 if isovector (π^0, ρ^0, \ldots) , 33 if isoscalar (η, η', \ldots) .

Some parts of the program have been automated so that it is possible for the user to add new particles by specifying their properties via the arrays in /HWPROP/ and /HWUNAM/ and increasing NRES appropriately: this should be done before a call to HWUINC.

As an example, the following lines add an isoscalar, spin-2 state 'STAN' and a (very light) stable toponium state 'BEER' with the decay mode: STAN \rightarrow BEER + BEER + BEER.

NRES=NRES+1 , RNAME(NRES)='STAN IDPDG(NRES)=666 IFLAV(NRES)=11 ICHRG(NRES)=0.RMASS(NRES)=0.5 RLTIM(NRES)=1.000D-10 RSPIN(NRES)=2.0 NRES=NRES+1 RNAME(NRES) = 'BEER , IDPDG(NRES)=66 IFLAV(NRES)=66 ICHRG(NRES)=0.RMASS(NRES)=0.1RLTIM(NRES)=1.000D+30 RSPIN(NRES)=0.0 CALL HWMODK(666,1.D0,0,66,66,66,0,0)

Using the logical arrays VTOCDK and VTORDK the production of specified particles can be stopped in both cluster decays and via the decay of other unstable resonances.

A priori weights for the relative production rates in cluster decays of mesons and baryons differing only via their S and L quantum numbers can be supplied using SNGWT and DECWT for singlet (i.e. Λ -like) and decuplet baryons and REPWT for mesons. The old VECWT now corresponds to REPWT(0,1,0) and TENWT to REPWT(0,2,0).

The arrays FBTM, FTOP and FHVY which stored the branching fractions of the bottom, top and heavier quarks' 'partonic' decays are now no longer used. Such decays are specified in the same way as all other decay modes: this permits different decays to be given to individual heavy hadrons. Partonic decays of charm hadrons and quarkonium states are also now supported. As already mentioned, the products' order in a partonic decay mode is significant: see discussion in section 3.3.

The structure of the program has been altered so that the secondary hard subprocess and subsequent fragmentation associated with each partonic heavy hadron decay appears separately. Thus pre-hadronization top quark decays are treated individually, as are any subsequent bottom hadron partonic decays. Additionally decays of heavy hadrons to exclusive non-partonic final states are supported. No check against double counting from partonic modes is included. However this is not expected to be a major problem for the semi-leptonic and 2-body hadronic modes supplied.

B decays can also be performed by the EURODEC or CLEO Monte Carlo packages. The new variable BDECAY controls which package is used: 'HERW' for HERWIG; 'EURO' for EURODEC; 'CLEO' for CLEO. The EURODEC package can be obtained from the CERN library. The CLEO package is available by kind permission of the CLEO collaboration.

An array NME has been introduced to enable a possible matrix element to be specified for each decay mode.

- NME = 0: Isotropic decay.
- NME = 100: Free particle $(V A) * (V A), (p_0 \cdot p_2)(p_1 \cdot p_3).$
- NME = 101: Bound quark $(V A) * (V A), (p_0 \cdot p_2)(p_1 \cdot [p_3 x_s p_0]), x_s = m_Q/M_0$ = spectator quark momentum fraction.
- NME = 130: Ore and Powell ortho-positronium matrix element for: onium $\rightarrow gg + g/\gamma$.
- NME = 200: Free-particle $t \rightarrow b$ quark decay through a scalar-fermion-fermion current.
- NME = 300: Gaugino and gluino three-body \mathbb{R}_p decays. This also implements the angular ordering procedure in the \mathbb{R}_p gluino decays.

The list of matrix elements currently supported is modest; users are urged to contact an author to have others implemented. It should be noted however that a number of additional matrix elements are now available via the spin correlation algorithm.

A Z' has been introduced with PDG code 32, HERWIG identifier 202, default mass 500 GeV, width GAMZP (default 5 GeV) and name 'ZOPR '. It is invoked by setting ZPRIME=.TRUE. (default .FALSE.).

The decay tables can be written to/read from a file by using HWIODK, adopting the format advocated in the LEP2 report [26]. In addition to the PDG numbering of particles the HERWIG numbers or character names can be used. This permits easy alteration of the decay tables. In HWUINC a call is made to HWUDKS which sets up HERWIG internal pointers and performs some basic checks of the decay tables. Each decay mode must conserve charge and be kinematically allowed and not contain vetoed decay products. The sum of all branching ratios is set to 1 for all particles. Also a warning is printed if an antiparticle does not have all the charge conjugate decays modes of the particle. HWMODK enables changes to the decay tables to be made by altering or adding single decay modes including on an event-by-event basis. This can be done before calling HWUINC, in which case when altering the branching ratio and/or matrix element code of an existing mode a warning is given of a duplicate second mode which superseeds the first. Branching ratios set below 10^{-6} are eliminated, whilst if one mode is within 10^{-6} of unity all other modes are removed. Note that some forethought is required if the branching ratios of two modes of the same particle are changed since the operation of rescaling the branching ratio sum to unity causes a non-commutativity in the order of the calls.

It is possible to create particle property and event listings in any combination of 3 formats — standard ASCII, LATEX or html. These options are controlled by the logical variables PRNDEF (default .TRUE.) PRNTEX (default .FALSE.) and PRNWEB (default .FALSE.). The ASCII output is directed to stout (screen/log file) as in previous versions. When a listing of particle properties is requested (IPRINT.GE.2 or HWUDPR is called explicitly) then the following files are produced:

> If (PRNTEX): HW_decays.tex If (PRNWEB): HW_decays/index.html /PART0000001.html etc.

The HW_decays.tex file is written to the working directory whilst the many ******.html files appear in the sub-directory HW_decays/ which must have been created previously. Paper sizes and offsets for the LATEX output are stored at the top of the block data file HWUDAT: they may need modifying to suit a particular printer. When event listings are requested (NEVHEP.LE.MAXPR or HWUEPR is called explicitly) the following files are created in the current working directory:

If (PRNTEX): HWEV_*****.tex
If (PRNWEB): HWEV_*****.html

where *****=0000001 etc. is the event number.

Note that the html file automatically makes links to the index.html file of particle properties, assumed to be in the HW_decays sub-directory.

A new integer variable NPRFMT (default 1) has been introduced to control how many significant figures are shown in each of the 3 event outputs. Basically NPRFMT=1 gives short compact outputs whilst NPRFMT=2 gives long formats.

Note that all the LATEX files use the package longtable.sty to format the tables. Also if NPRFMT=2 or PRVTX=.TRUE. then the LATEX files are designed to be printed in landscape mode.

8. Structure and output

8.1 Main program

The main program HWIGPR has the following form:

```
PROGRAM HWIGPR
C---COMMON BLOCKS ARE INCLUDED AS FILE HERWIG65.INC
      INCLUDE 'HERWIG65.INC'
      INTEGER N
      EXTERNAL HWUDAT
C---MAX NUMBER OF EVENTS THIS RUN
      MAXEV=100
C---BEAM PARTICLES
      PART1='P'
      PART2='P'
C---BEAM MOMENTA
      PBEAM1=7000.
     PBEAM2=PBEAM1
C---PROCESS
      IPROC=3000
C---INITIALISE OTHER COMMON BLOCKS
      CALL HWIGIN
C---USER CAN RESET PARAMETERS AT
   THIS POINT, OTHERWISE DEFAULT
С
С
  VALUES IN HWIGIN WILL BE USED.
      PRVTX=.FALSE.
      MAXER=MAXEV/100
     MAXPR=0
     PTMIN=100.
C N.B. TO READ SUDAKOV FORM FACTOR FILE ON UNIT 77
С
  INSERT THE FOLLOWING TWO LINES IN SUBSEQUENT RUNS
С
       LRSUD=77
С
       LWSUD=0
C---READ IN SUSY INPUT FILE, IN THIS CASE LHC SUGRA POINT 2
      OPEN (UNIT=LRSUSY, FORM='FORMATTED', STATUS='OLD', ERR=999,
           FILE='sugra_pt2.1200.in')
     &
      CALL HWISSP
      CLOSE(UNIT=LRSUSY)
C---COMPUTE PARAMETER-DEPENDENT CONSTANTS
      CALL HWUTNC
C---CALL HWUSTA TO MAKE ANY PARTICLE STABLE
      CALL HWUSTA('PIO
                           ')
C---USER'S INITIAL CALCULATIONS
      CALL HWABEG
```

C---INITIALISE ELEMENTARY PROCESS CALL HWEINI C---LOOP OVER EVENTS DO 100 N=1,MAXEV C---INITIALISE EVENT CALL HWUINE C---GENERATE HARD SUBPROCESS CALL HWEPRO C---GENERATE PARTON CASCADES CALL HWBGEN C---DO HEAVY OBJECT DECAYS CALL HWDHOB C---DO CLUSTER FORMATION CALL HWCFOR C---DO CLUSTER DECAYS CALL HWCDEC C---DO UNSTABLE PARTICLE DECAYS CALL HWDHAD C---DO HEAVY FLAVOUR HADRON DECAYS CALL HWDHVY C---ADD SOFT UNDERLYING EVENT IF NEEDED CALL HWMEVT C---FINISH EVENT CALL HWUFNE C---USER'S EVENT ANALYSIS CALL HWANAL 100 CONTINUE C---TERMINATE ELEMENTARY PROCESS CALL HWEFIN C---USER'S TERMINAL CALCULATIONS CALL HWAEND STOP 999 WRITE (6,*) WRITE (6,*) 'SUSY input file did not open correctly.' WRITE (6,*) 'Please check that it is in the right place.' WRITE (6,*) 'Examples can be obtained from the ISAWIG web page.' WRITE (6, *)END

The declaration EXTERNAL HWUDAT is recommended to help the linker with finding the block data on some systems.

Various phases of the simulation can be suppressed by deleting the corresponding subroutine calls, or different subroutines may be substituted. For example, in nonSUSY studies the call to HWISSP should be omitted, and in studies at the parton level everything from CALL HWCFOR to CALL HWMEVT can be omitted.

Note that the functionality of the routine HWUINE in earlier versions has now been split between it and a new routine, HWUFNE. A call to the latter *must* be made between the calls to HWMEVT and HWANAL. A check is built in to prevent execution if this is not done.

The analysis routine HWANAL should always begin with the line

IF (IERROR.NE.O) RETURN

since if an event is cancelled, each of the routines is still called in turn until reaching the end of the main loop.

8.2 Form factor file

HERWIG uses look-up tables of Sudakov form factors for the evolution of initial- and final-state parton showers. These can be read from an input file rather than being recomputed each time. The reading, writing and computing of form factor tables is controlled by integer parameters LRSUD and LWSUD (table 26).

LRSUD = N > 0	Read form factors for this run from unit ${\tt N}$
LRSUD = 0	Compute new form factor tables for this run
LRSUD < 0	Form factor tables are already loaded
LWSUD = N > 0	Write form factors on unit ${\tt N}$ for future use
LWSUD = 0	Do not write new form factor tables

Table 26: Form factor read/write options.

The option LRSUD < 0 allows the program to be initialised several times in the same run (e.g. to generate various event types) without recomputing or rereading form factors.

Note that the Sudakov form factors depend on the parameters QCDLAM, VQCUT, VGCUT, NCOLO, NFLAV, RMASS(13) and RMASS(i) for i = 1, ..., NFLAV. Consequently form factor tables *must* be recomputed every time any of these parameters is changed. These parameters are written/read with the form factor tables and checks are performed to ensure consistency.

The parton showering algorithm uses the two-loop running coupling, with matching at each flavour threshold. However, the Sudakov table can be computed with either the one-loop or two-loop form, according to the variable SUDORD (= 1 or 2 respectively, default=1). If SUDORD = 1 the two-loop value is recovered using the veto algorithm in the shower, whereas if SUDORD = 2 no vetoes are used in the final-state evolution. This means that the relative weight of any shower configuration can be calculated in a closed form, hence that showers can be 'forced'. To next-to-leading order the two possibilities should be identical, but they differ at beyond-NLO, so some results may change a little. The most noticeable difference is that the form factor table takes a factor of about five times longer to compute with SUDORD = 2 than with 1.

When SUDORD=2, no veto is needed for gluon splitting to quarks. This means that no vetoes are needed for final state showering, except for the previously-mentioned transverse momentum cut. The removal of vetoes allows preselection of the flavours that a jet will contain, giving a huge increase in the efficiency of rare process simulation [87].

8.3 Event data

/HEPEVT/ is the LEP standard common block containing current event data (table 27).

NEVHEP	event number
NHEP	number of entries for this event
ISTHEP(I)	status of entry I (see below)
IDHEP(I)	identity of entry I (Particle Data Group code)
JMOHEP(1, I)	pointer to first mother of entry I (see below)
JMOHEP(2, I)	pointer to second mother of entry I (see below)
JDAHEP(1, I)	pointer to first daughter of entry I (see below)
JDAHEP(2, I)	pointer to last daughter of entry I (see below)
$\mathtt{PHEP}(*,\mathtt{I})$	(p_x, p_y, p_z, E, M) of entry I: $M = \operatorname{sign}\left(\sqrt{\operatorname{abs}(m^2)}, m^2\right)$
$\mathtt{VHEP}(*,\mathtt{I})$	(x, y, z, t) of production vertex of entry I (see sect. 3.8)

 Table 27: Current event data.

All momenta are given in GeV/c in the laboratory frame, in which the input beam momenta are PBEAM1 and PBEAM2 as specified by the user and point along the +z and -z directions respectively. Final state particles have ISTHEP(I) = 1. See section 8.3.1 for a complete list of the special status codes used by HERWIG.

The identity codes IDHEP are almost as recommended by the LEP Working Group [26], i.e. the revised PDG [38] numbers where defined, IDHEP = 91 for clusters, 94 for jets, and 0 for objects with no PDG code. The only exception is our use of IDHEP = 26 for the lightest MSSM Higgs boson, to distinguish it from the SM Higgs boson (PDG code 25). In addition, the 'generator-specific' (IDHEP=81-100) codes 98 and 99 are used for remnant photons and nucleons, respectively (see section 3.7.2).

HERWIG also has its own internal identity codes IDHW(I), stored in /HWEVNT/. The utility subroutine HWUIDT translates between HERWIG and PDG identity codes. See section 4.13 for further details. The mother and daughter pointers are standard, except that JMOHEP(2, I) and JDAHEP(2, I) for a *parton* are its *colour mother* and *colour daughter*, i.e. the partons to which its colour and anticolour are connected, respectively. For this purpose the primary partons from a hard subprocess are all regarded as outgoing (see examples in section 4.6.2, 4.13 and 8.5.1). Since a quark has no anticolour, JDAHEP(2, I) is used to point to its *flavour* partner. Similarly for JMOHEP(2, I) in the case of an antiquark.

In addition to entries representing partons, particles, clusters etc, /HEPEVT/ contains purely informational entries representing the total centre-of-mass momentum, hard and soft subprocess momenta, etc. See section 8.3.1 for the corresponding status codes.

Information from all stages of event processing is retained in /HEPEVT/ so the same particle may appear several times with different status codes. For example, an outgoing parton from a hard scattering (entered initially with status 113 or 114) will appear after processing as an on-mass-shell parton before QCD branching (status 123,124), an off-mass-shell entry representing the flavour and momentum of the outgoing jet (status 143,144), and a jet constituent (157). It might also appear again in other contexts, e.g. as a spectator in a heavy flavour decay (status 154,160).

Incoming partons (entered with status 111 or 112, changed to 121 or 122 after branching) give rise to spacelike jets (status 141 or 142) with $m^2 < 0$, indicated by PHEP(5, IHEP) < 0, due to the loss of momentum via initial-state bremsstrahlung. The same applies in principle to incoming leptons, but in that case emission of at most a single photon is permitted from each initial-state lepton and the off-shell lepton is given status code 3 (see section 8.3.1).

Each parton jet begins with a status 141–144 jet entry giving the total flavour and momentum of the jet. The first mother pointer of this entry gives the location of the parent hard parton, while the second gives that of the subprocess centre-ofmass momentum. If QCD branching has occurred, this is followed by a lightlike CONE entry, which fixes the angular extent of the jet and its azimuthal orientation relative to the parton with which it interferes. The interfering parton is listed as the second mother of the cone. Next come the actual constituents of the jet. If no branching has occurred, there is no cone and the single jet constituent is the same as the jet.

Since version 5.1, the event record has been modified to retain entries for all partons before hadronization (with status ISTHEP=2). During hadronization, the gluons are split into quark-antiquark, while other partons are copied to a location (indicated by JDAHEP(1,*)) where their momenta may be shifted slightly, to conserve momentum, during heavy cluster splitting. Previously the original momenta were shifted, so momentum appeared not to be conserved at the parton level.

Since version 6.3, to take account of the increased energy and complexity of interactions at LHC and future colliders, the default value of the parameter NMXHEP, which sets the array sizes in the standard /HEPEVT/ common block, has been increased to 4000.

8.3.1 Status codes

A complete list of currently-used HERWIG status codes is given below (table 28). Many are used only in intermediate stages of event processing. The most important for users are probably 1 (final-state particle), 101–3 (initial state), 141–4 (jets), and 199 (decayed *b*-flavoured hadrons).

For technical reasons, some HERWIG status codes ISTHEP between 153 and 165 have changed their meanings since version 5.1.

The event status ISTAT in common /HWEVNT/ is roughly ISTHEP -100 where ISTHEP is the status of entries being processed. For completed events, ISTAT = 100.

ISTHEP	Description	
1	final state particle	
2	parton before hadronization	
3	documentation line	
100	cone limiting jet evolution	
101	'beam' (beam 1)	
102	'target' (beam 2)	
103	overall centre of mass	
110	unprocessed hard process c.m.	
111	unprocessed beam parton	
112	unprocessed target parton	
113	unproc. first outgoing parton	
114	unproc. other outgoing parton	
115	unprocessed spectator parton	
120 - 25	as 110–15, after processing	
130	lepton in jet (unboosted)	
131 - 34	as 141–44, unboosted to c.m.	
135	spacelike parton (beam, unboosted)	
136	spacelike parton (target,unboosted)	
137	spectator (beam, unboosted)	
138	spectator (target, unboosted)	
139	parton from branching (unboosted)	
140	parton from gluon splitting (unboosted)	
141-44	jet from parton type 111–14	
145 - 50	as 135–40 boosted, unclustered	
151	as 159, not yet clustered	
152	as 160, not yet clustered	
153	spectator from beam	
Table 28: Status codes. (Continues)		

ISTHEP	Description
154	spectator from target
155	heavy quark before decay
156	spectator before heavy decay
157	parton from QCD branching
158	parton from gluon splitting
159	parton from cluster splitting
160	spectator after heavy decay
161	beam spectator after gluon splitting
162	target spectator after gluon splitting
163	other cluster before soft process
164	beam cluster before soft process
165	target cluster before soft process
167	unhadronized beam cluster
168	unhadronized target cluster
170	soft process centre of mass
171	soft cluster (beam, unhadronized)
172	soft cluster (target, unhadronized)
173	soft cluster (other, unhadronized)
181	beam cluster (no soft process)
182	target cluster (no soft process)
183	hard process cluster (hadronized)
184	soft cluster (beam, hadronized)
185	soft cluster (target, hadronized)
186	soft cluster (other, hadronized)
190-93	as 195–98, before decays
195	direct unstable non-hadron
196	direct unstable hadron (1-body clus.)
197	direct unstable hadron (2-body clus.)
198	indirect unstable hadron or lepton
199	decayed heavy flavour hadron
200	neutral B meson, flavour at prod'n

Table 28: Status codes.

8.3.2 Event weights

The default is to generate unweighted events (EVWGT = AVWGT). Then event distributions are generated by computing a weight proportional to the cross section and comparing it with a random number times the maximum weight. Set WGTMAX to the maximum weight, or to zero for the program to compute it. If a weight greater than

WGTMAX is generated during execution, a warning is printed and WGTMAX is reset. If this occur too often, output event distributions could be distorted.

To generate weighted events, set NOWGT = .FALSE. in common /HWEVNT/.

In QCD hard scattering and heavy flavour and direct photon production (IPROC= 1500-1800) the transverse energy distribution of weighted events (or the efficiency for unweighted events) can be varied using the parameters PTMIN, PTMAX and PTPOW.

Similarly in Drell-Yan processes (IPROC = 1350 etc.) the lepton pair mass distribution is controlled by the parameters EMMIN, EMMAX and EMPOW, and in deep inelastic scattering the Q^2 distribution depends on Q2MIN, Q2MAX and Q2POW.

Data on weights generated are output at the end of the run. The mean weight is an estimate of the cross section (in nanobarns) integrated over the region used for event generation. Note that the mean weight is the sum of weights divided by the total number of *weights* generated, not the total number of *events*.

The maximum weight is now always printed in full precision. This is needed to be sure of generating the same events in repeated runs.

In versions 6.3 and higher, the option of generating negative weights has been available. This is controlled by the input parameter NEGWTS [.FALSE.], see sect. 6.1 for details.

8.4 Error conditions

Certain combinations of input parameters may lead to problems in execution. HER-WIG tries to detect these and print a warning. Errors during execution are dealt with by HWWARN, which prints the calling subprogram and a code and takes appropriate action. In general, the larger the code the more serious the problem. Refer to the source code to find out why HWWARN was called. It is important to note the subprogram from which the call was issued: many different subprograms use the same error code, but each code is unique within a given subprogram.

Events can be rerun by setting the random number seeds NRN(1) and NRN(2) to the values given in the error message or event dump, and MAXWGT to the maximum weight encountered in the run. The contents of /HEPEVT/ can by printed by calling HWUEPR, those of /HWPART/ (the last parton shower) by calling HWUBPR.

Note that if WGTMAX is increased during event generation, so that this type of message is printed:

HWWARN CALLED FROM SUBPROGRAM HWEPRO: CODE = 1 EVENT 21: SEEDS = 836291635 & 1823648329 WEIGHT = 0.3893E-08 EVENT SURVIVES. EXECUTION CONTINUES NEW MAXIMUM WEIGHT = 0.428217360829367E-08

then to regenerate any later events, WGTMAX must be set to the printed value, as well as setting NRN to the appropriate seeds.

Examples of error messages are:

HWWARN CALLED FROM SUBPROGRAM HWSBRN: CODE = 101 EVENT 31: SEEDS = 422399901 & 771980111 WEIGHT = 0.3893E-08 EVENT KILLED. EXECUTION CONTINUES

Spacelike (initial-state) parton branching had no phase space. This can happen due to cutoffs which are slightly different in the hard subprocess and the parton shower. Action taken: program throws away this event and starts a new one.

HWWARN CALLED FROM SUBPROGRAM HWCHAD: CODE = 102 EVENT 51: SEEDS = 1033784787 & 1428957533 WEIGHT = 0.3893E-08 EVENT KILLED. EXECUTION CONTINUES

A cluster has been formed with too low a mass to represent any hadron of the correct flavour, and there is no colour-connected cluster from which the necessary additional mass could be transferred.

Action taken: program throws away this event and starts a new one.

HWWARN CALLED FROM SUBPROGRAM HWUINE: CODE= 200 EVENT SURVIVES. RUN ENDS GRACEFULLY

CPU time limit liable to be reached before generating MAXEV events. Action taken: skips to terminal calculations using existing events.

HWWARN CALLED FROM SUBPROGRAM HWBSUD: CODE= 500 RUN CANNOT CONTINUE

The table of Sudakov form factors read on unit LRSUD does not extend to the maximum momentum scale QLIM specified for this run.

Action taken: run aborted. The user must either reduce QLIM or set LRSUD to zero to make a bigger table (set LWSUD non-zero to write it).

HWWARN CALLED FROM SUBPROGRAM HWBSUD: CODE= 515 RUN CANNOT CONTINUE

The table of Sudakov form factors read on unit LRSUD is for a different value of a relevant parameter (in this case the b quark mass).

Action taken: run aborted. The user must make a new table (set LWSUD non-zero to write it).

8.5 Sample output

This is the output from the main program listed in section 8.1, with no event printout or user analysis.

HERWIG 6.500 16 Oct 2002 Please reference: G. Marchesini, B.R. Webber, G.Abbiendi, I.G.Knowles, M.H.Seymour & L.Stanco Computer Physics Communications 67 (1992) 465 and G.Corcella, I.G.Knowles, G.Marchesini, S.Moretti, K.Odagiri, P.Richardson, M.H.Seymour & B.R.Webber, JHEP 0101 (2001) 010

Since SUSY processes are called, please also reference: S.Moretti, K.Odagiri, P.Richardson, M.H.Seymour & B.R.Webber, JHEP 0204 (2002) 028

Reading in SUSY data from unit 66

INPUT CONDITIONS FOR THIS RUN

BEAM 1 (P) MOM.	=	7000.00
BEAM 2 (P) MOM.	=	7000.00
PROCESS CODE (IPROC)	=	3000
NUMBER OF FLAVOURS	=	6
STRUCTURE FUNCTION SET	=	8
AZIM SPIN CORRELATIONS	=	Т
AZIM SOFT CORRELATIONS	=	Т
QCD LAMBDA (GEV)	=	0.1800
DOWN QUARK MASS	=	0.3200
UP QUARK MASS	=	0.3200
STRANGE QUARK MASS	=	0.5000
CHARMED QUARK MASS	=	1.5500
BOTTOM QUARK MASS	=	4.9500
TOP QUARK MASS	=	175.0000
GLUON EFFECTIVE MASS	=	0.7500
EXTRA SHOWER CUTOFF (Q)) =	0.4800
EXTRA SHOWER CUTOFF (G)) =	0.1000
PHOTON SHOWER CUTOFF	=	0.4000
CLUSTER MASS PARAMETER	=	3.3500
SPACELIKE EVOLN CUTOFF	=	2.5000
INTRINSIC P-TRAN (RMS)	=	0.0000
DECAY SPIN CORRELATIONS	5=	Т
SUSY THREE BODY ME	=	Т
SUSY FOUR BODY ME	=	F

NO EVENTS WILL BE WRITTEN TO DISK

B_d: Delt-M/Gam =0.7000 Delt-Gam/2*Gam =0.0000 B_s: Delt-M/Gam = 10.00 Delt-Gam/2*Gam =0.2000

PDFLIB NOT USED FOR BEAM 1 PDFLIB NOT USED FOR BEAM 2

Checking consistency of particle properties

Checking consistency of decay tables

Line 1 is the same as line 2634 Take BR 0.333 and ME code 100 from second entry Line 2 is the same as line 2635 Take BR 0.333 and ME code 100 from second entry Line 3 is the same as line 2636 Take BR 0.111 and ME code 100 from second entry 4 is the same as line 2637 Line Take BR 0.111 and ME code 100 from second entry Line 5 is the same as line 2638 Take BR 0.111 and ME code 100 from second entry Line 6 is the same as line 2639 Take BR 0.333 and ME code 100 from second entry 7 is the same as line 2640 Line Take BR 0.333 and ME code 100 from second entry 8 is the same as line 2641 Line Take BR 0.111 and ME code 100 from second entry Line 9 is the same as line 2642 Take BR 0.111 and ME code 100 from second entry Line 10 is the same as line 2643 Take BR 0.111 and ME code 100 from second entry

WRITING SUDAKOV TABLE ON UNIT 77

WRITING MATRIX ELEMENT TABLE ON UNIT 88

CHECKING SUSY DECAY MATRIX ELEMENTS

PARTICLE TYPE 21=PI0 SET STABLE

INITIAL SEARCH FOR MAX WEIGHT

PROCESS CODE IPROC = 3000 RANDOM NO. SEED 1 = 1246579 SEED 2 = 8447766 NUMBER OF SHOTS = 10000 NEW MAXIMUM WEIGHT = 2.4359288434851706E-03 NEW MAXIMUM WEIGHT = 3.7017893759328114E-03 NEW MAXIMUM WEIGHT = 1.9578185739344733E-02 HWWARN CALLED FROM SUBPROGRAM HWSMRS: CODE = 5 17673 & 63565 WEIGHT = 0.0000E+00 EVENT 0: SEEDS = EVENT SURVIVES. EXECUTION CONTINUES WARNING: MRST98 CALLED WITH Q OUTSIDE ALLOWED RANGE! Q VALUE=3.869E+03, MINIMUM=1.118E+00, MAXIMUM=3.162E+03 NO FURTHER WARNINGS WILL BE ISSUED NEW MAXIMUM WEIGHT = 2.2550328399448680E-02 NEW MAXIMUM WEIGHT = 5.5633613959185035E-02 NEW MAXIMUM WEIGHT = 6.9166986913034176E-02 NEW MAXIMUM WEIGHT = 0.1197405440791255 NEW MAXIMUM WEIGHT = 0.1488818465259009 INITIAL SEARCH FINISHED OUTPUT ON ELEMENTARY PROCESS N.B. NEGATIVE WEIGHTS NOT ALLOWED NUMBER OF EVENTS = 0 NUMBER OF WEIGHTS = 10000 MEAN VALUE OF WGT = 4.1213E-03RMS SPREAD IN WGT = 1.2862E-02 ACTUAL MAX WEIGHT = 1.3755E-01ASSUMED MAX WEIGHT = 1.4888E-01PROCESS CODE IPROC = 3000 CROSS SECTION (PB) = 4.121ERROR IN C-S (PB) = 0.1286EFFICIENCY PERCENT = 2.768SUBROUTINE TIMEL CALLED BUT NOT LINKED.

DUMMY TIMEL WILL BE USED. DELETE DUMMY

AND LINK CERNLIB FOR CPU TIME REMAINING.

OUTPUT ON ELEMENTARY PROCESS

N.B. NEGATIVE WEIGHTS NOT ALLOWED

NUMBER OF EVENTS	=	100
NUMBER OF WEIGHTS	=	3699
MEAN VALUE OF WGT	=	3.7473E-03
RMS SPREAD IN WGT	=	1.2205E-02
ACTUAL MAX WEIGHT	=	1.3900E-01
ASSUMED MAX WEIGHT	=	1.4888E-01
PROCESS CODE IPROC	=	3000
CROSS SECTION (PB)	=	3.747
ERROR IN C-S (PB)	=	0.2007
EFFICIENCY PERCENT	=	2.517

8.5.1 Guide to sample output

See ref. [1] for a full discussion of the basic features of HERWIG output, including a listing of a sample event. Here we point out only some new features in comparison to version 5.1.

The beam particles, their energies and the process code IPROC=3000 indicate the SUSY process of squark and/or gluino production at LHC. The call to HWISSP triggers a request for a SUSY particle data file, in the format specified in section 3.5, which is read in from the default unit. In this case the file corresponds to the second LHC SUGRA point discussed in section 3.5.1.

First the program lists the main relevant input parameters, including B_d and B_s mixing parameters. Parton distributions were not requested from the PDFLIB library and therefore the default MRST set [51] is used (see sect. 4.1.1.)

Next the program performs some basic checks on the particle data provided. Here it finds that the input file read by HWISSP contains top quark decay modes which duplicate the default modes stored in HWUDAT. The branching ratios and matrix element codes are accordingly updated to those in the input file.

After an initial search for the maximum weight, the program prints its estimate of the relevant cross section and the expected Monte Carlo efficiency for event generation. During the search for the maximum weight the default parton distributions are called with a parameter, in this case the scale, outside the allowed range and a warning is issued. The maximum or minimum value of the parameter is used instead, depending on whether the value requested is too large or too small.

In the course of event generation a new cross section estimate is generated, which is printed together with the actual Monte Carlo efficiency at the end of the run.

8.6 Subroutine descriptions

We give in table 29 a list of all subroutines with their functions. Note that the third letter of the name usually follows a rough classification scheme.

Name	Description	
	Main program and initialisation	
HWIGPR	Main program	
HWIGIN	Default initialisations	
	Reading/writing/altering decay modes	
HWIGUP	Initialisation for Les Houches interface	
HWIMDE	Adds modes for SUSY four body decays	
HWIODK	Inputs/outputs formatted decay tables	
HWISPC	Initialisation of couplings for spin correlations and SUSY decays	
HWISPN	Initialisation for spin correlations and SUSY decays	
HWISP2	Initialisation of two body decays for spin correlations and SUSY decays	
HWISP3	Initialisation of three body decays for spin correlations and SUSY decays	
HWISP4	Initialisation of four body decays for spin correlations and SUSY decays	
HWIPHS	Initialises optimized phase space	
HWISSP	Inputs supersymmetric particle data	
HWMODK	Modifies or adds an individual decay mode	
	User-provided analysis routines	
HWABEG	Initialises user's analysis	
HWAEND	Terminates user's analysis	
HWANAL	Performs user's analysis on event	
	Parton branching with interfering gluons	
HWBAZF	Computes azimuthal correlation functions	
HWBCON	Makes colour connections between jets	
HWBDED	Correction to the 'dead zone' in e^+e^-	
HWBDIS	Correction to the 'dead zone' in DIS	
HWBDYP	Correction to the 'dead zone' in Drell-Yan	
HWBFIN	Transfers external lines of jet to /HEPEVT/	
HWBGEN	Finds unevolved partons and generates jets	
HWBGUP	Makes colour and flavour connections for Les Houches events	
HWBJCO	Combines jets with correct kinematics	
HWBMAS	Computes masses and trans. momenta in jet	
HWBRAN	Generates a timelike parton branching	
HWBRCN	Replaces HWBCON if R-parity is violated	
HWBRC1	Finds colour partner in gluino decay	
HWBRC2	Finds colour partner in jet	
HWBSPA	PA Computes momenta in spacelike jet	
Table 29: Subroutines. (Continues)		

Name	Description		
HWBSPN	Computes spin density/decay matrices		
HWBSU1	First term in quark Sudakov form factor		
HWBSU2	Second term in quark Sudakov form factor		
HWBSUD	Computes (or reads) Sudakov form factors		
HWBSUG	Integrand in gluon Sudakov form factor		
HWBSUL	Logarithmic part of Sudakov form factor		
HWBTIM	Computes momenta in timelike jet		
HWBTOP	Correction to the 'dead zone' in top decay		
HWBVMC	Virtual mass cutoff for parton type ID		
	Cluster hadronization model		
HWCBCT	Cuts a massive baryon cluster in two		
HWCBVI	Clusters quarks from a $\not\!$		
HWCBVT	Finds which β interaction partons came from		
HWCCCC	Finds colour connections after gluon splitting if $\not\!\!\!B$		
HWCCUT	Cuts a massive cluster in two		
HWCDEC	Decays clusters into primary hadrons		
HWCFLA	Sets up flavours for HWCHAD		
HWCFOR	Forms clusters		
HWCGSP	Splits gluons		
HWCHAD	Decays a cluster into one or two hadrons		
	Particle and heavy quark decays		
HWD2ME	Finds maximum weight for a two body decay for spin correlations		
HWD3ME	SUSY three body decays and spin correlations master routine		
HWD3MO	Calculation of SUSY three body matrix element		
HWD3M1	Helicity amplitude for $f \to f f \bar{f}$ via vector boson exchange		
HWD3M2	Helicity amplitude for $f \to f f \bar{f}$ via Higgs exchange		
HWD3M3	Helicity amplitude for $f \to f f \bar{f}$ via antisfermion exchange		
HWD3M4	Helicity amplitude for $f \to f f \bar{f}$ via sfermion exchange		
HWD3M5	Helicity amplitude for $\bar{f} \to \bar{f} f \bar{f}$ via vector boson exchange		
HWD3M6	Helicity amplitude for $\phi \to \phi f \bar{f}$ via vector boson exchange		
HWD3M7	Helicity amplitude for $f \to \tilde{G} f \bar{f}$ via vector boson exchange		
HWD3M8	Helicity amplitude for $f \to \bar{f}\bar{f}f$ via scalar exchange (1st diagram)		
HWD3M9	Helicity amplitude for $f \to \bar{f}\bar{f}f$ via scalar exchange (2nd diagram)		
HWD3MA	Helicity amplitude for $f \to \bar{f}\bar{f}f$ via scalar exchange (3rd diagram)		
HWD3MB	Helicity amplitude for $f \to fff$ via scalar exchange (1st diagram)		
HWD3MC	Helicity amplitude for $f \to fff$ via scalar exchange (2nd diagram)		
HWD3MD	Helicity amplitude for $f \to fff$ via scalar exchange (3rd diagram)		
HWD3MF	Helicity amplitude for $f \to \bar{f}\bar{f}\bar{f}$ via scalar exchange (1st diagram)		
HWD3MG	Helicity amplitude for $f \to \bar{f}\bar{f}\bar{f}$ via scalar exchange (2nd diagram)		
	Table 29: Subroutines. (Continues)		

Name	Description	
HWD3MH	Helicity amplitude for $f \to \bar{f}\bar{f}\bar{f}$ via scalar exchange (3rd diagram)	
HWD3MI	Helicity amplitude for $\bar{f} \to \bar{f} f \bar{f}$ via scalar exchange	
HWD4ME	Master routine for SUSY four body decays	
HWD4MO	Matrix Element for $\phi \to V^* V^* \to f \bar{f} f \bar{f}$	
HWDBOS	Finds and decays W and Z bosons	
HWDBOZ	Chooses decay mode of W and Z bosons	
HWDBZ2	Copy of HWDBOZ used by hadronic WW, WZ and ZZ production	
HWDCHK	Checks given decay mode is self-consistent	
HWDCLE	Interface to CLEO package for B decays	
HWDEUR	Interface to EURODEC package for B decays	
HWDFIV	Generates a five-body decay	
HWDFOR	Generates a four-body decay	
HWDHAD	Generates decays of unstable hadrons	
HWDHGC	Higgs $\rightarrow \gamma \gamma$ decay	
HWDHGF	$Higgs \rightarrow W^+W^- decay$	
HWDHIG	Finds and decays Higgs bosons	
HWDHOB	Finds and decays heavy objects	
HWDHO1	Selects decay mode for heavy object	
HWDHO2	Calculates momenta of heavy object's decay products	
HWDHO3	Makes colour connects for heavy object decay	
HWDHO4	Performs parton shower for heavy object decay	
HWDHO5	Checks for colour disconnections in heavy object decay	
HWDHO6	Perform \mathbb{R}_p colour connections in heavy object decay	
HWDHVY	Finds and decays heavy flavours	
HWDHWT	Subroutine for top decay via a virtual H^{\pm}	
HWDRCL	Colour connections for a $ \beta$ SUSY decay	
HWDRME	Main \mathbb{R}_p 3-body decay matrix element subroutine	
HWDRM1	$R_{\rm p}$ 3-body decay matrix element subroutine	
HWDRM2	$R_{\rm p}$ 3-body decay matrix element subroutine	
HWDRM3	$R_{\rm p}$ 3-body decay matrix element subroutine	
HWDRM4	$R_{\rm p}$ 3-body decay matrix element subroutine	
HWDRM5	$R_{\rm p}$ 3-body decay matrix element subroutine	
HWDPWT	Phase space three-body decay weight	
HWDSIN	Performs decays with spin correlations	
HWDSI1	Picks next particle to decay for spin correlations	
HWDSI2	Pick moment of decay products with spin correlations	
HWDSI3	Selects τ polarization and passes it to the decay routine	
HWDSM2	Two body decay with spin correlations	
HWDSM3	Three body decay with spin correlations	
	Table 29: Subroutines. (Continues)	

Table 29:Subroutines. (Continues)

Name	Description	
HWDSM4	Four body decay with spin correlations	
HWDTAU	Interface to TAUOLA for τ decays	
HWDTHR	Generates a three-body decay	
HWDTOP	Decides whether to decay top quark	
HWDTWO	Generates a two-body decay	
HWDWWT	Weak $(V - A)$ three-body decay weight	
HWDXLM	Tests if decay vertex lies in given volume	
	Elementary subprocess generation	
HWECIR	Interface to CIRCE	
HWEFIN	Final calculations on elementary subprocess	
HWEGAM	Generates incoming photon	
HWEINI	Initialises elementary subprocess	
HWEISR	Generates photon emission from e or μ	
HWEONE	Sets up a $2 \rightarrow 1$ hard subprocess	
HWEPRO	Generates elementary subprocess	
HWETWO	Sets up a $2 \rightarrow 2$ hard subprocess	
	Individual hard subprocesses	
HWH2BK	Matrix element for $b\bar{b} \to W^{\pm}H^{\mp}$	
HWH2BH	Matrix element for H^{\pm} production via bq -fusion	
HWH2DD	Function to return the D function of [68]	
HWH2F1	Subroutine to return the F function of [69] for a fixed first momentum	
HWH2F2	Subroutine to return the F function of $\begin{bmatrix} 69 \end{bmatrix}$ for a fixed second momentum	
HWH2F3	Subroutine to return the F function of [69] for all first and second momenta	
HWH2HE	Matrix element for Higgs associated production	
HWH2MO	Subroutine to compute the massless matrix element for $Q\bar{Q}Z$	
HWH2MQ	Subroutine to compute the massive matrix element for $Q\bar{Q}Z$	
HWH2PS	Subroutine to perform the phase-space for Z +two jets	
HWH2P1	Subroutine to select quark masses for HWH2PS	
HWH2P2	Subroutine to select quark masses for HWH2PS	
HWH2QH	Matrix element for $q\bar{q}, gg \to Q\bar{Q}^{(\prime)}$ Higgs	
HWH2SH	Matrix element for squark pair plus Higgs production	
HWH2SS	Subroutine to return the S function of [68]	
HWH2T1	Function to return the T_1 function of [68]	
HWH2T2	Function to return the T_2 function of [68]	
HWH2T3	Function to return the T_3 function of [68]	
HWH2T4	Function to return the T_4 function of [68]	
HWH2T5	Function to return the T_5 function of [68]	
HWH2T6	Function to return the T_6 function of [68]	
HWH2T7	Function to return the T_7 function of [68]	
	Table 29: Subroutines. (Continues)	

Name	Description		
HWH2T8	Function to return the T_8 function of [68]		
HWH2T9	Function to return the T_9 function of [68]		
HWH2T0	Function to return the T_{10} function of [68]		
HWH2VH	Matrix element for $q\bar{q}^{(\prime)} \to V$ Higgs, $V = W^{\pm}, Z^{0}$		
HWH4JT	Hard subprocess: $e^+e^- \rightarrow 4$ jets		
HWH4J1	Matrix element for $e^+e^- \rightarrow 4$ jets		
HWHBGF	Hard subprocess: boson-gluon fusion (BGF)		
HWHBKI	Computes kinematics for BGF		
HWHBRN	Returns a phase-space point for BGF		
HWHBSG	Computes cross section for BGF		
HWHDIS	Hard subprocess: deep inelastic e/μ quark		
HWHDYP	Hard subprocess: Drell-Yan Z^0/γ production		
HWHDYQ	Subroutine for $Q\bar{Q}Z$		
HWHEGG	Hard subprocess: two-photon processes in e^+e^-		
HWHEGW	Hard subprocess: γW processes in e^+e^-		
HWHEGX	Calculates cross section for HWHEGW		
HWHEPA	Hard subprocess: $e^+e^- \rightarrow q\bar{q}$		
HWHEPG	Hard subprocess: $e^+e^- \rightarrow q\bar{q}g$		
HWHESG	Gaugino pair production in e^+e^- collisions		
HWHESL	Slepton pair production in e^+e^- collisions		
HWHESP	Sparticle pair production in e^+e^- collisions		
HWHESQ	Squark pair production in e^+e^- collisions		
HWHEWO	$e^+e^- \to W^+W^-$ subroutine		
HWHEW1	$e^+e^- \to W^+W^-$ subroutine		
HWHEW2	$e^+e^- \to W^+W^-$ subroutine		
HWHEW3	$e^+e^- \to W^+W^-$ subroutine		
HWHEW4	$e^+e^- \to W^+W^-$ subroutine		
HWHEW5	$e^+e^- \to W^+W^-$ subroutine		
HWHEWW	Hard subprocess: $e^+e^- \to W^+W^-$		
HWHGBP	Main routine for gauge boson pair production in hadron-hadron		
HWHGBS	Phase space for gauge boson pair production in hadron-hadron		
HWHGB1	Selects gauge boson mass for HWHGBS		
HWHGB2	Matrix element for WW in hadron-hadron		
HWHGB3	Matrix element for ZZ in hadron-hadron		
HWHGB4	Matrix element for WZ in hadron-hadron		
HWHGB5	Selects t and u for HWHGBS		
HWHGRV	Graviton resonance production		
HWHGUP	External hard process using Les Houches interface		
HWHHVY	Hard subprocess: heavy quark production		
	Table 29: Subroutines. (Continues)		

Name	Description			
HWHIBG	Hard subprocess: for $bg \to Q$ Higgs, with $Q = t, b$			
HWHIBK	Hard subprocess: $b\bar{b} \to W^{\pm}H^{\mp}$			
HWHIBQ	Subroutine for H^{\pm} production via bq -fusion			
HWHIG1	Matrix elements for Higgs + jet production			
HWHIGA	Amplitudes squared for Higgs + jet			
HWHIGB	Loop integrals for Higgs + jet			
HWHIGE	Hard subprocess: Higgs associated production			
HWHIGH	Hard subprocess: $q\bar{q} \rightarrow \text{Higgs}_1 + \text{Higgs}_2$			
HWHIGJ	QCD Higgs + jet production			
HWHIGM	Choose any Higgs mass for production routines			
HWHIGQ	Hard subprocess: $q\bar{q}, gg \to Q\bar{Q}^{(\prime)}$ Higgs			
HWHIGS	Hard subprocess: $gg/q\bar{q} \rightarrow \text{Higgs}$			
HWHIGT	Computes $gg \to \text{Higgs cross section}$			
HWHIGV	Hard subprocess: $q\bar{q}^{(\prime)} \to V$ Higgs, $V = W^{\pm}, Z^0$			
HWHIGW	Hard subprocess: $W^+W^-/Z^0Z^0 \to \text{Higgs}$			
HWHIGY	Computes $e^+e^- \to Z^0 \to Z^0 H^0_{\rm SM}$ cross section			
HWHIGZ	Hard subprocess: $\ell^+\ell^- \to Z^0 \to Z^0 H^0_{\rm SM}$			
HWHIHH	Hard subprocess: $\ell^+\ell^-$ SUSY Higgs pair production			
HWHISQ	Subroutine for squark pair plus Higgs production			
HWHPH2	Hard subprocess: direct photon pairs			
HWHPHO	Hard subprocess: direct photon production			
HWHPPB	Box contribution to $gg \to \gamma\gamma$			
HWHPPE	Pointlike photon-parton (fixed flavour)			
HWHPPH	Pointlike photon-parton (fixed pair flavour)			
HWHPPM	Pointlike photon-parton direct light meson			
HWHPPT	Pointlike photon-parton (all flavours)			
HWHPQS	Pointlike photon-quark (Compton) scattering			
HWHQCD	QCD $2 \rightarrow 2$ hard subprocesses			
HWHQCP	Identifies QCD $2 \rightarrow 2$ hard subprocess			
HWHQCM	Hard subprocess: $\gamma \gamma \rightarrow q \bar{q}, \ \ell^+ \ell^-, \ W^+ W^-$			
HWHRBB	$R_{\rm p}$ resonant squark to SM particles			
HWHRBS	$R_{\rm p}$ resonant squark to SUSY particles			
HWHREE	$\mathcal{R}_{\rm p}$ SM particle production in e^+e^- collisions			
HWHREM	Treats hard scattering remnants			
HWHREP	Decides which R_p subroutine to use in e^+e^-			
HWHRES	$R_{\rm p}$ single sparticle production in e^+e^- collisions			
HWHRLL	$R_{\rm p}$ resonant slepton to SM particles			
HWHRLS	$R_{\rm p}$ resonant slepton to SUSY particles			
HWHRSP	Decides which $\not \mathbb{R}_p$ subroutine to use in hadron-hadron			
Table 29: Subroutines. (Continues)				

Name	Description
HWHRSS	Identifies \mathcal{R}_{p} process
HWHSCT	Process extra hard scatterings
HWHSNG	Colour singlet parton scattering
HWHSNM	Colour singlet parton scattering matrix element
HWHSPN	Main routine for spin correlations in the hard process
HWHS01	Helicity amplitude for $f\bar{f} \to ff$ via s-channel vector boson exchange
HWHS02	Helicity amplitude for $f\bar{f} \to ff$ via <i>t</i> -channel scalar exchange
HWHS03	Helicity amplitude for $f\bar{f} \to ff$ via <i>u</i> -channel scalar exchange
HWHS04	Helicity amplitude for $f\bar{f} \to f\bar{f}$ via s-channel vector boson exchange
HWHS05	Helicity amplitude for $gg \to f\bar{f}$ via t-channel fermion exchange
HWHS06	Helicity amplitude for $gg \to f\bar{f}$ via <i>u</i> -channel fermion exchange
HWHS07	Helicity amplitude for $gg \to f\bar{f}$ via s-channel gluon exchange
HWHS08	Helicity amplitude for $gf \to f\phi$ via t-channel scalar exchange
HWHS09	Helicity amplitude for $g\bar{f} \to f\phi$ via t-channel scalar exchange
HWHS10	Helicity amplitude for $gf \to f\phi$ via s-channel fermion exchange
HWHS11	Helicity amplitude for $g\bar{f} \to f\phi$ via s-channel antifermion exchange
HWHS12	Helicity amplitude for $gf \to f\phi$ via <i>u</i> -channel fermion exchange
HWHS13	Helicity amplitude for $g\bar{f} \to f\phi$ via <i>u</i> -channel fermion exchange
HWHS14	Helicity amplitude for $gg \to ff$ via t-channel fermion exchange
HWHS15	Helicity amplitude for $gg \to ff$ via <i>u</i> -channel fermion exchange
HWHS16	Helicity amplitude for $gg \to ff$ via s-channel gluon exchange
HWHS17	Helicity amplitude for $ff \to ff$ via t-channel gauge boson exchange
HWHS18	Helicity amplitude for $f\bar{f} \to f\bar{f}$ via <i>t</i> -channel gauge boson exchange
HWHS19	Helicity amplitude for $\bar{f}f \to \bar{f}f$ via <i>t</i> -channel gauge boson exchange
HWHS20	Helicity amplitude for $\bar{f}\bar{f} \to \bar{f}\bar{f}$ via <i>t</i> -channel gauge boson exchange
HWHS21	Helicity amplitude for $f\bar{f} \to f\bar{f}$ via <i>s</i> -channel scalar exchange
HWHS22	Helicity amplitude for $f\bar{f} \to f\bar{f}$ via <i>t</i> -channel scalar exchange
HWHS23	Helicity amplitude for $f\bar{f} \to f\bar{f}$ via <i>u</i> -channel scalar exchange
HWHS24	Helicity amplitude for $\bar{f}f \to ff$ via s-channel scalar exchange
HWHS25	Helicity amplitude for $\bar{f}f \to ff$ via <i>t</i> -channel scalar exchange
HWHS26	Helicity amplitude for $\bar{f}f \to ff$ via <i>u</i> -channel scalar exchange
HWHS27	Helicity amplitude for $ff \to f\bar{f}$ via <i>s</i> -channel scalar exchange
HWHS28	Helicity amplitude for $ff \to f\bar{f}$ via <i>t</i> -channel scalar exchange
HWHS29	Helicity amplitude for $ff \to f\bar{f}$ via <i>u</i> -channel scalar exchange
HWHS30	Helicity amplitude for $\bar{f}\bar{f} \to ff$ via <i>s</i> -channel scalar exchange
HWHS31	Helicity amplitude for $\bar{f}\bar{f} \to ff$ via <i>t</i> -channel scalar exchange
HWHS32	Helicity amplitude for $\bar{f}\bar{f} \to ff$ via <i>u</i> -channel scalar exchange
HWHS33	Helicity amplitude for $ff \to ff$ via <i>s</i> -channel scalar exchange
HWHS34	Helicity amplitude for $\bar{f}\bar{f} \to \bar{f}\bar{f}$ via <i>s</i> -channel scalar exchange
	Table 29: Subroutines. (Continues)

Name	Description	
HWHSS1	Gaugino-gaugino production matrix element	
HWHSS2	Gaugino-gaugino production matrix element with polarizations	
HWHSSG	Gaugino-gaugino/gaugino-sparton production	
HWHSSL	Slepton pair production	
HWHSSP	Combines MSSM subprocesses	
HWHSSQ	SQCD $2 \rightarrow 2$ hard subprocesses	
HWHSSS	Identifies MSSM hard subprocess	
HWHV1J	Hard subprocess W/Z + jet production	
HWHV2J	Master subroutine for all gauge boson $+$ two jet processes	
HWHVVJ	Dummy WW, WZ, ZZ production subroutine (see sect. 9.6)	
HWHWEX	Top production by W exchange	
HWHWPR	Hard subprocess: W production	
	Soft minimum-bias or underlying event	
HWMEVT	Generates min bias or soft underlying event	
HWMLPS	Generates longitudinal phase space	
HWMNBI	Computes negative binomial probability	
HWMULT	Chooses min bias charged multiplicity	
HWMWGT	Calculates weight for minimum bias events	
	Random number generators	
HWRAZM	Randomly rotated azimuth	
HWREXP	Random number: exponential distribution	
HWREXQ	Random number: exp. dist. with cutoff	
HWREXT	Random number: exponential transverse mass	
HWRGAU	Random number: gaussian	
HWRGEN	Random number generator (l'Ecuyer's method)	
HWRINT	Random integer	
HWRLOG	Random logical	
HWRPIP	Random primary interaction point	
HWRPOW	Random number: power distribution	
HWRUNG	Random number: uniform $+$ gaussian tails	
HWRUNI	Random number: uniform	
	Spacelike branching of incoming partons	
HWSBRN	Generates spacelike parton branching	
HWSDGG	Drees-Grassie gluon distribution in photon	
HWSDGQ	Drees-Grassie quark distribution in photon	
HWSFBR	Chooses a spacelike branching	
HWSFUN	Hadron structure functions	
HWSGAM	Gamma function (for structure functions)	
HWSGEN	Generates x values for spacelike partons	
	Table 29: Subroutines. (Continues)	

Name	Description	
HWSGQQ	Inserts $g \to q\bar{q}$ part of gluon form factor	
HWSMRS	Subroutine for MRST PDFs	
HWSSPC	Replaces spacelike partons by spectators	
HWSSUD	Sudakov form factor/structure function	
HWSTAB	Interpolates in function table (for HWSSUD)	
HWSVAL	Checks for valence parton	
	Miscellaneous utilities	
HWUAEM	Running electromagnetic coupling constant	
HWUAER	Real part of photon self-energy	
HWUALF	Two-loop QCD running coupling constant	
HWUANT	Finds a particle's antiparticle	
HWUATS	Replaces & with	
HWUBPR	Prints branching data for last parton shower	
HWUBST	Boost event record to/from hadron-hadron c.m.f.	
HWUCFF	Coefficients for e^+e^- and DIS cross sections	
HWUCI2	Logarithmic integral Ci_2	
HWUDAT	Particle properties (N.B. BLOCK DATA)	
HWUDKL	Generates decay vertex of unstable particle	
HWUDKS	Converts decay modes into internal format	
HWUDPR	Prints particle properties and decay modes	
HWUECM	Centre-of-mass energy	
HWUEDT	Insert or delete entries in the event record	
HWUEEC	Computes coefficients for e^+e^- cross section	
HWUEMV	Moves entries within the event record	
HWUEPR	Prints event data	
HWUFNE	Finishes an event	
HWUGAU	Adaptive gaussian integration	
HWUGUP	Run termination for Les Houches Accord	
HWUIDT	Translates particle identity codes	
HWUINC	Initial parameter-dependent calculations	
HWUINE	Initialises an event	
HWULB4	Boost: rest frame to lab, no masses assumed	
HWULDO	Lorentz 4-vector dot product	
HWULF4	Boost: lab frame to rest, no masses assumed	
HWULI2	Logarithmic integral Li_2 (Spence function)	
HWULOB	Lorentz transformation: rest frame \rightarrow lab	
HWULOF	Lorentz transformation: lab \rightarrow rest frame	
HWULOR	Multiplies by Lorentz matrix	
HWUMAS	Puts mass in 5th component of vector	
	Table 29: Subroutines. (Continues)	

Name	Description	
HWUMBW	Generates mass (Breit-Wigner distribution)	
HWUMPO	Spinor routine	
HWUMPP	Spinor routine	
HWUNST	Converts integer to character	
HWUPCM	Centre-of-mass momentum	
HWUPUP	Prints contents of Les Houches common block	
HWURAP	Rapidity	
HWURES	Computes/prints resonance data	
HWUROB	Rotation by inverse of matrix R	
HWUROF	Rotation by matrix R	
HWUROT	Computes rotation R from vector to z -axis	
HWUSOR	Sorts an array in ascending order	
HWUSPR	Print contents of spin correlations common block	
HWUSQR	Square root with sign retention	
HWUSTA	Makes a particle type stable	
HWUTAB	Interpolates in a table	
HWUTIM	Checks time remaining	
	Vector manipulation	
HWVDIF	Vector difference	
HWVDOT	Vector dot product	
HWVEQU	Vector equality	
HWVSCA	Vector times scalar	
HWVSUM	Vector sum	
HWVZRI	Vector zero (integer)	
HWVZRO	Vector zero	
HWWARN	Issues warnings and deals with errors	

Table 29:Subroutines.

In addition there are the routines for generating the Schuler-Sjöstrand parton distributions of the photon:

SASANO SASBEH SASDIR SASGAM SASVMD

and for putting the output of TAUOLA [88] into the /HEPEVT/ common block:

FILHEP

Finally, there are dummy versions of external routines, which should be deleted if the relevant packages are used:

• CERN Library routine giving TRES= CPU time (in seconds) remaining (dummy returns TRES=10¹⁰):

TIMEL

• CERN PDFLIB structure function package:

PDFSET STRUCTM

• EURODEC B decay package:

EUDINI FRAGMT IEUPDG IPDGEU

• CLEO B decay package:

DECADD QQINIT QQLMAT

• HERBVI baryon number violation package:

HVCBVI HVHBVI

• CIRCE beamstrahlung package (see below):

CIRCEE CIRCES CIRCGG

• TAUOLA τ lepton decay package (see below):

DEXAY INIETC INIMAS INIPHX INITDK PHOINI PHOTOS

• Les Houches interface (see below):

UPINIT UPEVNT

9. Interfaces

9.1 Les Houches

Version 6.5 includes support for the interface between parton level generators and HERWIG using the Les Houches Accord as described in [89]. In general we have tried to code the interface in such a way that from the user point of view it behaves in the same way as that already included in PYTHIA [90].

The interface operates in the following way. If the IPROC code is set negative then HERWIG assumes that the user wants an external hard process using the Les Houches accord.

If this option is used the initialisation will call the routine UPINIT to initialise the external hard process; this name is the same as that used by PYTHIA. This routine should set the values of the run parameters in the Les Houches run common block.

After the initialisation during the event generation phase the routine UPEVNT (again this name is the same as that used by PYTHIA) is called. This routine should fill the event common block as described in [89].

Dummy copies of both these routines are supplied with HERWIG and should be deleted and replaced if you are using this option. Due to the internal structure of HERWIG two new parameters are needed to control the interface, in addition to those in the Les Houches common block. The logical input variable LHSOFT [.TRUE] controls the generation of the soft underlying event; the default is to generate a soft underlying event and so LHSOFT must be set .FALSE. for lepton-lepton processes. The second variable LHGLSF [.FALSE.] controls the treatment of colour self-connected gluons, which may occur with some methods of colour decomposition. The default is to kill events with self-connected gluons whereas if LHGLSF = .TRUE. an information-only warning is issued instead.

We have not included full support for the interface. In particular

- It is assumed that all events have two particles of status IDUP=-1;
- We do not support the status codes -2 and -9;
- The treatment of the code IDUP=3 is the same as IDUP=2, i.e. all intermediate resonances have their masses preserved.

These restrictions are the same as those imposed by **PYTHIA**. If you have any problems with the interface or need the options we have not yet supported please let us know.

It should also be noted that while the interface has been tested with Standard Model processes, for example all the processes in ALPGEN [91], it is less well tested for SUSY processes.

9.2 CIRCE

Simulation of beamstrahlung is now available, via an interface to the CIRCE program [92]. It is implemented as a modification of the standard bremsstrahlung implementation, so is only available for processes for which that is available. The produced radiation is treated in the collinear limit, i.e. COLISR and the option WWA in routine HWEGAM are forcibly set .TRUE..

For both types of distribution function, $f_{e/e}$ and $f_{\gamma/e}$, we use a simplifying approximation: where the correct result should use the convolution of beamstrahlung and bremsstrahlung, we actually use the sum of the two. For the photon distribution this is quite reasonable, but for the electron it is perhaps more questionable. It boils down to the replacement:

$$f_{e/e}(x) = \int_{x}^{1} \frac{dz}{z} f_{e/e,\text{brem}}\left(z\right) f_{e/e,\text{beam}}\left(\frac{x}{z}\right) \to f_{e/e,\text{brem}}(x) + f_{e/e,\text{beam}}(x) - \delta(1-x).$$
(9.1)

This is good to the extent that both distributions are dominated by the $x \to 1$ region. A small utility program can be obtained from the HERWIG web page to test this approximation. For example, for TESLA running at 500 GeV, the integral over $f_{e/e}(x)$ for large x, relevant for threshold shapes, is accurate to 1% for x > 0.95 and to 10% for x > 0.99, and the value of $f_{e/e}((\frac{90}{500})^2)$, relevant for radiative return to the Z, is accurate to 2%.

The interface is controlled by five new variables, which are given in the following table together with their default values:

CIRCOP	0
CIRCAC	2
CIRCVR	7
CIRCRV	$9999\ 12\ 31$
CIRCCH	0

CIRCOP is the main control option: CIRCOP=0 switches off beamstrahlung and uses standard HERWIG; CIRCOP=1 switches to collinear kinematics, but still leaves beamstrahlung switched off; CIRCOP=2 uses only beamstrahlung; and CIRCOP=3 uses both beamstrahlung and bremsstrahlung. CIRCOP=0 and CIRCOP=3 should therefore be regarded as 'off' and 'on', respectively, with the other two options mainly for crosschecking purposes. The variables CIRCAC, CIRCVR, CIRCRV and CIRCCH are simply passed to CIRCE as its input variables acc, ver, rev and chat, as described in its documentation. The default values correspond to the most up-to-date revision of version 7 of the TESLA parametrization, with minimal output.

 CIRCE can be obtained from

http://heplix.ikp.physik.tu-darmstadt.de/nlc/beam.html

9.3 TAUOLA

An interface to the TAUOLA decay package [88] has been added. To use this interface, the dummy subroutines DEXAY, INIETC, INIMAS, INIPHX, INITDK, PHOINI, PHOTOS must be deleted. You should then link to both TAUOLA and PHOTOS. The easiest way to do this is to obtain the TAUOLA/PHOTOS versioning system from

http://wasm.home.cern.ch/wasm/test.html

and produce a version with the correct size of the HEPEVT common block. This system will provide a JETSET demo. If you link HERWIG with the code produced by this apart from the JETSET interface and main program everything should work.

This interface uses the information from the spin density matrices to select the helicity of the decaying τ leptons if the spin correlation algorithm is being used; otherwise the helicity of the decaying τ is averaged over.

9.4 ISAWIG

ISAWIG is an interface which allows SUSY spectra and decay tables generated by ISAJET [39] to be read into HERWIG. The web address is

http://www.hep.phy.cam.ac.uk/~richardn/HERWIG/ISAWIG/

To coincide with the release of HERWIG 6.5 we have produced a new version of ISAWIG. Since the original version of ISAWIG there have been a number of new versions of ISAJET, often with changes in the sizes of the common blocks from which we extract the information we need. This has necessitated periodical updating of the code to run with the most recent version of ISAJET, with the result that the code could no longer be run with older versions. However, the Snowmass points and slopes [93] are defined with ISAJET version 7.58 and so we can no longer continue in this way and still be able to generate these points. Therefore, starting with the new ISAWIG version 1.2, we are using C preprocessing so that users can define the version of ISAJET they are using at compile time. When compiling the main ISAWIG code and the modified SUGRUN and SSRUN programs the following compiler options should be specified:

- -DISAJET758 to use ISAJET7.58,
- -DISAJET763 to use ISAJET7.63.

The default at the moment is to compile code to run with ISAJET7.64. In the future this will change so that the most recent version of ISAJET becomes the default but we will continue to support the older versions.

9.5 HDECAY

There has also been a new release of the HDECAY package [94], version 3. In order to support this version, and the previous version 2.0, we are also using C preprocessing to control the version of HDECAY used. In order to achieve this the HDECAY interface code has been merged with the main ISAWIG program. The following options should be used when compiling ISAWIG if you are using HDECAY:

- -DHDECAY2 if you are using version 2 of HDECAY
- -DHDECAY3 if you are using version 3 of HDECAY.

As before the default is to compile a dummy routine. If you are using HDECAY you must link with a version of the HDECAY code which has the main HDECAY program removed.

9.6 MC@NLO

The program MC@NLO [95] generates events with

- exclusive rates and distributions accurate to next-to-leading order when expanded in α_s ;
- multiple soft/collinear parton emission generated by HERWIG parton showering;
- hadronization according to the HERWIG cluster model.

At present only the processes of gauge boson pair production in hadron (h = p or \bar{p}) collisions are implemented in MC@NLO, making use of the HERWIG process codes IPROC=2850-2880 (see table 9).

To use these codes, one must delete the dummy HERWIG subroutine HWHVVJ and replace it by the one in the MC@NLO package. This will then read and process an input file of parton configurations prepared by MC@NLO. For further details see the MC@NLO web page:

http://www.hep.phy.cam.ac.uk/theory/webber/MCatNLO/

Implementation of other processes, such as heavy quark production, in MC@NLO is in progress [96]. These future development will make use of the Les Houches interface discussed in sect. 9.1, rather than special process codes.

9.7 JIMMY

Contrary to our original plans, the JIMMY generator [49] for multiple parton-parton interactions in hadron-hadron, hadron-photon and photon-photon collisions is still not integrated into HERWIG, and is still a separate add-on package. It can be obtained from the JIMMY web page:

```
http://jetweb.hep.ucl.ac.uk/JIMMY/index.html
```

where references to the relevant papers can also be found.

9.8 HERBVI

An interface is provided to the HERBVI package for electroweak baryon number violation (β), and other multi- W^{\pm} production processes [44]. For full details, see http://www.hep.phy.cam.ac.uk/~richardn/HERWIG/HERBVI/

Acknowledgments

We thank G. Abbiendi, J. Chýla and L. Stanco for their collaboration on earlier versions of HERWIG and for their continuing interest. We also thank U. Baur, M.J. Gibbs, E.W.N. Glover, Z. Kunszt and D.R. Ward for contributing code to be incorporated into the program.

We are grateful to the many experimental colleagues who have made valuable criticisms and suggestions over the years, especially K. Hamacher, R. Hemingway and G. Rudolph.

Since this is expected to be the last (Fortran) HERWIG version, we would like to take this opportunity to thank again all those colleagues and users who have contributed to the development of the program, whether by providing code, suggesting improvements or reporting problems. Thanks also to those who worked so hard to establish the Les Houches accord, which should make it possible to expand the application of Fortran HERWIG to new processes without (much) further intervention by the authors. Meanwhile, many of us will be transferring our main efforts to HERWIG++, in preparation for the new era of object-oriented event generation.

References

- G. Marchesini, B.R. Webber, G. Abbiendi, I.G. Knowles, M. H. Seymour and L. Stanco, HERWIG: a Monte Carlo event generator for simulating hadron emission reactions with interfering gluons. Version 5.1 - april 1991, Comput. Phys. Commun. 67 (1992) 465.
- [2] A. Bassetto, M. Ciafaloni and G. Marchesini, Jet structure and infrared sensitive quantities in perturbative QCD, Phys. Rep. 100 (1983) 201.
- [3] G. Marchesini and B. R. Webber, Simulation of QCD jets including soft gluon interference, Nucl. Phys. B 238 (1984) 1.
- [4] B.R. Webber, A QCD model for jet fragmentation including soft gluon interference, Nucl. Phys. B 238 (1984) 492.
- [5] B.R. Webber, Monte Carlo simulation of hard hadronic processes, Ann. Rev. Nucl. Part. Sci. 36 (1986) 253.
- [6] R.K. Ellis, G. Marchesini and B.R. Webber, Soft radiation in parton parton scattering, Nucl. Phys. B 286 (1987) 643.
- [7] G. Marchesini and B.R. Webber, Monte Carlo simulation of general hard processes with coherent QCD radiation, Nucl. Phys. B 310 (1988) 461.
- [8] G. Marchesini and B.R. Webber, Associated transverse energy in hadronic jet production, Phys. Rev. D 38 (1988) 3419.

- [9] I.G. Knowles, Spin correlations in parton-parton scattering, Nucl. Phys. B 310 (1988) 571.
- [10] I.G. Knowles, A linear algorithm for calculating spin correlations in hadronic collisions, Comput. Phys. Commun. 58 (1990) 271.
- [11] G. Marchesini and B.R. Webber, Simulation of QCD coherence in heavy quark production and decay, Nucl. Phys. B 330 (1990) 261.
- [12] G. Marchesini and B.R. Webber, Simulation of QCD initial state radiation at small x, Nucl. Phys. B 349 (1991) 617.
- [13] S. Catani, B.R. Webber and G. Marchesini, QCD coherent branching and semiinclusive processes at large x, Nucl. Phys. B 349 (1991) 635.
- [14] G. Abbiendi and L. Stanco, Heavy flavor production at HERA. Simulation with a new Monte Carlo event generator, Z. Physik C 51 (1991) 81; A new heavy flavor generator in e-p collisions, Comput. Phys. Commun. 66 (1991) 16.
- [15] M.H. Seymour, Photon radiation in final state parton showering, Z. Physik C 56 (1992) 161.
- [16] M.H. Seymour, Matrix element corrections to parton shower algorithms, Comput. Phys. Commun. 90 (1995) 95.
- [17] M.H. Seymour, A simple prescription for first order corrections to quark scattering and annihilation processes, Nucl. Phys. B 436 (1995) 443 [hep-ph/9410244].
- [18] M.H. Seymour, Matrix element corrections to parton shower simulation of deep inelastic scattering, contributed to 27th International Conference on High Energy Physics (ICHEP), Glasgow 1994, Lund preprint LU-TP-94-12, unpublished.
- [19] G. Corcella and M.H. Seymour, Matrix element corrections to parton shower simulations of heavy quark decay, Phys. Lett. B 442 (1998) 417 [hep-ph/9809451].
- [20] G. Corcella, M.H. Seymour, Initial state radiation in simulations of vector boson production at hadron colliders, Nucl. Phys. B 565 (2000) 227 [hep-ph/9908388].
- [21] P. Richardson, Spin correlations in Monte Carlo simulations, J. High Energy Phys. 0111 (2001) 029 [hep-ph/0110108].
- [22] S. Moretti, K. Odagiri, P. Richardson, M. H. Seymour and B. R. Webber, Implementation of supersymmetric processes in the HERWIG event generator, J. High Energy Phys. 0204 (2002) 028 [hep-ph/0204123].
- [23] D. Amati and G. Veneziano, Preconfinement as a property of perturbative QCD, Phys. Lett. B 83 (1979) 87.

- [24] Yu.L. Dokshitzer and S.I. Troyan, Nonleading perturbative corrections to the dynamics of quark-gluon cascades and soft hadron spectra in e⁺e⁻ annihilation, Leningrad Nuclear Physics Institute preprint N 922 (1984);
 Y.I. Azimov, Yu.L. Dokshitzer, V.A. Khoze and S.I. Troian, The string effect and QCD coherence, Phys. Lett. B 165 (1985) 147; Similarity of parton and hadron spectra in QCD jets, Z. Physik C 27 (1985) 65.
- [25] T. Sjöstrand et al., QCD event generators for LEP, in Z Physics at LEP, G. Altarelli, R. Kleiss and C. Verzegnassi eds., CERN 89-08.
- [26] I.G. Knowles, T. Sjöstrand et al. Report of QCD Event Generators Working Group, in Physics at LEP2, ed. G. Altarelli, T. Sjöstrand and F. Zwirner, CERN 96-01.
- [27] S. Gieseke, Event generators new developments, to appear in Proc. 14th Topical Conference on Hadron Collider Physics (Karlsruhe, October 2002).
- [28] Yu.L. Dokshitzer, V.A. Khoze, S.I. Troyan and A.H. Müller, QCD coherence in highenergy reactions, Rev. Mod. Phys. 60 (1988) 373.
- [29] CDF Collaboration, Evidence for color coherence in $p\bar{p}$ collisions at $\sqrt{s} = 1.8$ TeV, Phys. Rev. **D** 50 (1994) 556.
- [30] DØ collaboration, Color coherent radiation in multijet events from ppbar collisions at √s = 1.8 TeV Phys. Lett. B 414 (1997) 419 [hep-ex/9706012];
 Evidence of color coherence effects in W⁺ jets events from pp̄ collisions at √s = 1.8 TeV, Phys. Lett. B 464 (1999) 145 [hep-ex/9908017].
- [31] K. Odagiri, Color connection structure of (supersymmetric) QCD (2→2) processes, J. High Energy Phys. 10 (1998) 006 [hep-ph/9806531].
- [32] Yu.L. Dokshitzer, V.A. Khoze and S.I. Troian, New perturbative results in hadron jet physics, in Proc. Physics in Collision 6, Chicago 1986, p.417.
- [33] A. Einstein, B. Podolski and N. Rosen, Can quantum mechanical description of physical reality be considered complete?, Phys. Rev. 47 (1935) 777.
- [34] G. Marchesini, QCD coherence in the structure function and associated distributions at small x, Nucl. Phys. B 445 (1995) 49 [hep-ph/9412327].
- [35] T. Sjöstrand, High-energy physics event generation with PYTHIA 5.7 and JETSET 7.4, Comput. Phys. Commun. 82 (1994) 74.
- [36] G. Corcella and S. Moretti, in preparation.
- [37] M.H. Seymour, The Higgs boson line shape and perturbative unitarity, Phys. Lett. B 354 (1995) 409 [hep-ph/9505211].
- [38] D. E. Groom et al., Review of particle physics, Eur. Phys. J. C 15 (2000) 1.

- [39] F.E. Paige, S.D. Protopopescu, H. Baer and X. Tata, ISAJET 7.37: a Monte Carlo event generator for pp, pp and e⁺e⁻ reactions, [hep-ph/9804321]; ISAJET 7.40: a Monte Carlo event generator for pp, pp, and e⁺e⁻ reactions preprint BNL-HET-98/39, FSU-HEP-981016, UH-511-917-98, October 1998, [hep-ph/9810440]. H. Baer, F.E. Paige, S.D. Protopopescu, X. Tata, preprint BNL-HET-99-43, FSU-HEP-991218, UH-511-952-00, [hep-ph/0001086]. Latest version available from ftp://penguin.phy.bnl.gov:/pub/isajet/.
- [40] H.E. Haber and G.L. Kane, The search for supersymmetry: probing physics beyond the Standard Model, Phys. Rep. 117 (1985) 75.
- [41] J.F. Gunion, H. E. Haber, G.L. Kane and S. Dawson, *The Higgs hunter guide*, Addison-Wesley, Reading MA 1990.
- [42] H. Dreiner, P. Richardson and M.H. Seymour, Parton-shower simulations of Rparity violating supersymmetric models, J. High Energy Phys. 04 (2000) 008 [hep-ph/9912407].
- [43] H. Dreiner, An introduction to explicit R-parity violation in Perspectives on Supersymmetry, G.L. Kane ed., World Scientific, pp. 462–479 [hep-ph/9707435].
- [44] M.J. Gibbs, A. Ringwald, B.R. Webber and J.T. Zadrozny, Monte Carlo simulation of baryon and lepton number violating processes at high-energies, Z. Physik C 66 (1995) 285 [hep-ph/9406266];
 M.J. Gibbs, B.R. Webber, HERBVI: a program for simulation of baryon and lepton number violating processes, Comput. Phys. Commun. 90 (1995) 369 [hep-ph/9504232].
- [45] A. Kupco, *Cluster hadronization in* HERWIG 5.9, in Proc. Workshop on Monte Carlo Generators for HERA Physics, Hamburg 1998, p.292 [hep-ph/9906412].
- [46] B. Andersson, G. Gustafsson, G. Ingelman and T. Sjöstrand, Parton fragmentation and string dynamics, Phys. Rep. 97 (1983) 33.
- [47] TPC/TWO GAMMA collaboration, H. Aihara et al., Study of baryon correlations in e^+e^- annihilation at 29 GeV, Phys. Rev. Lett. 57 (1986) 3140.
- [48] UA5 collaboration, G.J. Alner et al., The UA5 high-energy p̄p simulation program, Nucl. Phys. B 291 (1987) 445.
- [49] J.M. Butterworth and J.R. Forshaw, Photoproduction of multi-jet events at HERA: a Monte Carlo simulation, J. Phys. G 19 (1993) 1657;
 J.M. Butterworth, J.R. Forshaw and M.H. Seymour, Multiparton interactions in photoproduction at HERA, Z. Physik C 72 (1996) 637 [hep-ph/9601371].
- [50] H. Plothow-Besch, PDFLIB: a library of all available parton density functions of the nucleon, the pion and the photon and the corresponding alpha-s calculations, Comput. Phys. Commun. 75 (1993) 396.

- [51] A.D. Martin, R.G. Roberts, W.J. Stirling and R.S. Thorne, Scheme dependence, leading order and higher twist studies of MRST partons, Phys. Lett. B 443 (1998) 301 [hep-ph/9808371].
- [52] R.S. Thorne, private communication.
- [53] M. Drees and K. Grassie, Parametrizations of the photon structure and applications to supersymmetric particle production at HERA, Z. Physik C 28 (1985) 451.
- [54] M. Drees and C.S. Kim, Associate production of a heavy quark and a gauge boson at e⁺p colliders, Z. Physik C 52 (1991) 503.
- [55] G. A. Schuler and T. Sjostrand, Parton distributions of the virtual photon, Phys. Lett. B 376 (1996) 193 [hep-ph/9601282].
- [56] M. Drees and R.M. Godbole, Virtual photon structure functions and the parton content of the electron, Phys. Rev. D 50 (1994) 3124 [hep-ph/9403229].
- [57] Z Physics at LEP1, CERN 89-09, vol. 3, p. 129.
- [58] H. Burkhardt, F. Jegerlehner, G. Penso and C. Verzegnassi, Uncertainties in the hadronic contribution to the QED vacuum polarization, Z. Physik C 43 (1989) 497.
- [59] R. K. Ellis, D. A. Ross and A. E. Terrano, The perturbative calculation of jet structure in e⁺e⁻ annihilation, Nucl. Phys. B 178 (1981) 421.
- [60] S. Catani and M.H. Seymour, A general algorithm for calculating jet cross sections in NLO QCD, Nucl. Phys. B 485 (1997) 291 [hep-ph/9605323]; erratum ibid. 510 (1997) 503.
- [61] S. Moretti and W.J. Stirling, Spin correlations in e⁺e⁻ → 4jets, Eur. Phys. J. C 9 (1999) 81 [hep-ph/9808429];
 S. Moretti, The implementation of the four-jet matrix elements in HERWIG and elsewhere, preprint RAL-TR-2000-039, August 2000 [hep-ph/0008197].
- [62] S. Katsanevas and P. Morawitz, SUSYGEN 2.2: a Monte Carlo event generator for MSSM sparticle production at e⁺e⁻ colliders, Comput. Phys. Commun. 112 (1998) 227 [hep-ph/9711417].
- [63] J. Kalinowski, R. Ruckl, H. Spiesberger and P.M. Zerwas, Supersymmetry with Rparity breaking: contact interactions and resonance formation in leptonic processes at LEP2, Phys. Lett. B 406 (1997) 314 [hep-ph/9703436].
- [64] A. Djouadi, J. Kalinowski and P. M. Zerwas, Higgs radiation off top quarks in highenergy e⁺e⁻ colliders, Z. Physik C 54 (1992) 255; S. Komamiya, Searching For Charged Higgs Bosons At O(1/2-TeV To 1-TeV) e⁺e⁻ Colliders, Phys. Rev. D 38 (1988) 2158; S. Kanemura, S. Moretti and K. Odagiri, Single charged Higgs boson production at next generation linear colliders, J. High Energy Phys. 0102 (2001) 011 [hep-ph/0012030]; Single production of charged Higgs bosons at linear colliders, hep-ph/0101354.

- [65] A. Djouadi, J. Kalinowski and P. M. Zerwas, Measuring the H t t̄ coupling in e⁺e⁻ collisions, Mod. Phys. Lett. A 7 (1992) 1765; A. Juste and G. Merino, Top-Higgs Yukawa coupling measurement at a linear e⁺e⁻ collider, [hep-ph/9910301] (and references therein); M. Battaglia, A. Ferrari, A. Kiiskinen and T. Maki, Pair production of charged Higgs bosons at future linear e⁺e⁻ colliders, in Proc. of the APS/DPF/DPB Summer Study on the Future of Particle Physics (Snowmass 2001) ed. R. Davidson and C. Quigg, [hep-ex/0112015]; S. Moretti, Detection of heavy charged Higgs bosons at future linear colliders, [hep-ph/9206208]; Higgs radiation off top-antitop pairs at future Linear Colliders: a background study, [hep-ph/9911501]; S. Moretti, The process e⁺e⁻ → H t t̄ and its backgrounds at future electron positron colliders, Phys. Lett. B 452 (1999) 338 [hep-ph/9902214].
- [66] A.H. Mueller and W.K. Tang, High-energy parton-parton elastic scattering in QCD, Phys. Lett. B 284 (1992) 123.
- [67] J. F. Gunion and Z. Kunszt, Lepton correlations in gauge boson pair production and decay, Phys. Rev. D 33 (1986) 665.
- [68] R. Kleiss and W. J. Stirling, Spinor techniques for calculating $p\bar{p} \to W^{\pm}/Z^0 + jets$, Nucl. Phys. **B 262** (1985) 235.
- [69] B. van Eijk and R. Kleiss, On the calculation of the exact gg → Zbb̄ cross-section including Z decay and b quark mass effects, in Proc. LHC Workshop, Aachen 1990, vol. 2 183-194.
- [70] F. A. Berends, R. Pittau and R. Kleiss, Excalibur: a Monte Carlo program to evaluate all four fermion processes at LEP-200 and beyond, Comput. Phys. Commun. 85 (1995) 437 [hep-ph/9409326].
- [71] R. Kleiss and R. Pittau, Weight optimization in multichannel Monte Carlo, Comput. Phys. Commun. 83 (1994) 141 [hep-ph/9405257].
- [72] E. Eichten, I. Hinchliffe, K. Lane and C. Quigg, Super collider physics, Rev. Mod. Phys. 56 (1984) 579; erratum ibid. 58 (1986) 1065.
- [73] S. Dawson, E. Eichten and C. Quigg, Search for supersymmetric particles in hadronhadron collisions, Phys. Rev. D 31 (1985) 1581.
- [74] A. Dedes and S. Moretti, Eur. Phys. J. C 10 (1999) 515; preprint RAL-TR-1999-067, June 1999, [hep-ph/9909526];
 A. Djouadi et al., preprint February 2000, [hep-ph/0002258].
- [75] A. Dedes and S. Moretti, *Phys. Rev.* D 60 (1999) 015007;
 A. Djouadi, J.-L. Kneur and G. Moultaka, *Phys. Rev. Lett.* 80 (1998) 1830; *Nucl. Phys.* B 569 (2000) 53;
 G. Bélanger, F. Boudjema and K. K. Sridhar, *Nucl. Phys.* B 568 (2000) 3.

- [76] A.A. Barrientos-Bendezù and B.A. Kniehl, W[±]H[∓] associated production at the Large Hadron Collider, Phys. Rev. D 59 (1999) 015009 [hep-ph/9807480];
 S. Moretti and K. Odagiri, The phenomenology of W[±]H[∓] production at the Large Hadron Collider, Phys. Rev. D 59 (1999) 055008 [hep-ph/9809244].
- [77] S. Moretti and K. Odagiri, *Phys. Rev.* D 55 (1997) 5627.
- [78] M. Spira, Fortsch. Phys. 46 (1998) 203.
- [79] D. Dicus, T. Stelzer, Z. Sullivan and S. Willenbrock, *Phys. Rev.* D 59 (1999) 094016.
- [80] F. Borzumati, J.-L. Kneur and N. Polonsky, *Phys. Rev.* D 60 (1999) 115011;
 S. Moretti and D.P. Roy, *Phys. Lett.* B 470 (1999) 209.
- [81] M. Carena el al., Report of the Tevatron Higgs working group, hep-ph/0010338.
- [82] D.J. Miller, S. Moretti, D.P. Roy and W.J. Stirling, Detecting heavy charged Higgs bosons at the LHC with four b quark tags, Phys. Rev. D 61 (2000) 055011.
- [83] B.C. Allanach, K. Odagiri, M.A. Parker and B.R. Webber, Searching for narrow graviton resonances with the ATLAS detector at the large hadron collider, J. High Energy Phys. 09 (2000) 019.
- [84] A. Donnachie and P.V. Landshoff, Total cross sections, Phys. Lett. B 296 (1992) 227 [hep-ph/9209205].
- [85] S. Moch, A. Ringwald and F. Schrempp, Instantons in deep-inelastic scattering. The simplest process, Nucl. Phys. B 507 (1997) 134 [hep-ph/9609445]; Instanton induced cross-sections in deep inelastic scattering, Phys. Lett. B 438 (1998) 217 [hep-ph/9806528].
- [86] M. Gibbs, A. Ringwald and F. Schrempp, QCD-instanton induced final states in deep inelastic scattering, in Proc. DIS 1995 (Paris), pp. 341-344 [hep-ph/9506392;
 A. Ringwald and F. Schrempp, QCDINS 2.0:a Monte Carlo generator for instantoninduced processes in deep-inelastic scattering, Comput. Phys. Commun. 132 (2000) 267 [hep-ph/9911516]
- [87] M.H. Seymour, Heavy quark production in jets, Z. Physik C 63 (1994) 99.
- [88] S. Jadach, Z. Was, R. Decker and J. H. Kuhn, The tau decay library TAUOLA: Version 2.4, Comput. Phys. Commun. 76 (1993) 361; Z. Was, TAUOLA the library for tau lepton decay, and KKMC/KORALB/KORALZ/ status report, Nucl. Phys. 98 (Proc. Suppl.) (2001) 96. [hep-ph/0011305].
- [89] E. Boos et al., Generic user process interface for event generators, [hep-ph/0109068].
- [90] T. Sjostrand, P. Eden, C. Friberg, L. Lonnblad, G. Miu, S. Mrenna and E. Norrbin, *High-energy-physics event generation with* PYTHIA 6.1, Comput. Phys. Commun. 135 (2001) 238 [hep-ph/0010017]; T. Sjostrand, L. Lonnblad and S. Mrenna, PYTHIA 6.2: Physics and manual, [hep-ph/0108264].

- [91] M. L. Mangano, M. Moretti, F. Piccinini, R. Pittau and A. D. Polosa, ALPGEN, a generator for hard multiparton processes in hadronic collisions, hep-ph/0206293.
- [92] T. Ohl, CIRCE version 1.0: Beam spectra for simulating linear collider physics, Comput. Phys. Commun. 101 (1997) 269 [hep-ph/9607454].
- [93] B. C. Allanach et al., The Snowmass points and slopes: Benchmarks for SUSY searches, in Proc. of the APS/DPF/DPB Summer Study on the Future of Particle Physics (Snowmass 2001) ed. R. Davidson and C. Quigg, Eur. Phys. J. C 25 (2002) 113 [hep-ph/0202233].
- [94] A. Djouadi, J. Kalinowski and M. Spira, HDECAY: A program for Higgs boson decays in the standard model and its supersymmetric extension, Comput. Phys. Commun. 108 (1998) 56 [hep-ph/9704448].
- [95] S. Frixione and B. R. Webber, Matching NLO QCD computations and parton shower simulations, J. High Energy Phys. 0206 (2002) 029 [hep-ph/0204244]; The MC@NLO event generator, [hep-ph/0207182].
- [96] S. Frixione, P. Nason and B. R. Webber, *Matching NLO QCD computations and parton showers in heavy quark production*, in preparation.