Loops, matchings and alternating-sign matrices *

Jan de Gier
Department of Mathematics and Statistics,
The University of Melbourne, Parkville, Victoria 3010, Australia

October 26, 2018

Abstract

The appearance of numbers enumerating alternating sign matrices in stationary states of certain stochastic processes on matchings is reviewed. New conjectures concerning nest distribution functions are presented as well as a bijection between certain classes of alternating sign matrices and lozenge tilings of hexagons with cut off corners.

1 Introduction

Following an observation of Razumov and Stroganov [36] for the XXZ spin chain (most terms will be defined below), it was observed by Batchelor et al. [2] that the groundstates of loop Hamiltonians with different boundary conditions are related to symmetry classes of the alternating sign matrices introduced by Mills et al. [29, 30, 41]. The following is an account of this surprising new relation between physics and combinatorics.

The connection can be described using the action of the Temperley-Lieb algebra on matchings of $\{1, \ldots, n\}$. This action, which will be described in detail in Section 2, will be used to define the dense O(1) loop model. In Section 3 it is shown that matchings define an equivalence relation on alternating sign matrices. These two ingredients have led several authors [31, 34, 37, 38] to formulate conjectures relating symmetry classes of alternating sign matrices to boundary conditions in the dense O(1) loop model. The exact correspondence is stated at the end of Section 3.

Many of the alternating sign matrix numbers factorise into small primes. The appearance of such numbers in stationary states has a nice application. As shown in Section 4, exact closed form formulae of certain expectation values and correlation functions can be guessed from exact calculations on a few examples. This is extremely useful since one obtains exact conjectural results for physical quantities. In fact, in some cases one may argue the validity of the conjectured

^{*}Extended version of a talk given at the 14th International Conference on Formal Power Series and Algebraic Combinatorics held from 8-12 July 2002 in Melbourne, Australia.

formulae, or at least their asymptotics, because they make sense physically [14]. Identification of numbers can also be useful mathematically, since relations between different combinatorial objects may be discovered. For example, a direct bijection between a class of alternating sign matrices and hexagons with cut off corners was discovered this way. This bijection is described in Section 5.

2 A stochastic process on matchings

In the first two subsections we define a stochastic process on non-crossing perfect matchings [34]. A simple example of such a process is given at the end of subsection 2.2. In the remaining subsections similar stochastic processes on more general matchings will be defined.

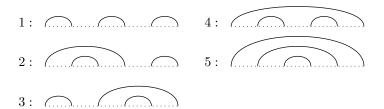
2.1 Matchings and matchmakers

A p-matching, or simply matching, of the vertex set $[n] = \{1, ..., n\}$ is an unordered collection of p pairs of vertices, or edges, and n-2p single vertices. A matching F is called **crossing** if it contains an edge $\{i, j\}$ and a vertex k such that i < k < j or if it contains edges $\{i, j\}$ and $\{k, l\}$ such that i < k < j < l. A matching is **perfect** if n = 2p and **near-perfect** if n = 2p + 1. Let \mathcal{F}_{2n} denote the set of all non-crossing perfect matchings of [2n], and \mathcal{F}_{2n+1} the set of all non-crossing near-perfect matchings of [2n + 1].

Example 1 For n = 6 there are five non-crossing perfect matchings.

$$\mathcal{F}_6 = \{\{1,2\}\{3,4\}\{5,6\},\{1,4\}\{2,3\}\{5,6\},\{1,2\}\{3,6\}\{4,5\},\\ \{1,6\}\{2,3\}\{4,5\},\{1,6\}\{2,5\}\{3,4\}\}.$$

The edges of each matching are written here in a particular order but it is to be understood that no particular order is preferred. A notation for the matchings that will be useful later is to depict them as loop segments connecting vertices. The five matchings comprising \mathcal{F}_6 will thus be denoted by the following pictures,



Instead of this graphical notation, a sometimes more convenient typographical notation for matchings of [n] is obtained by using parentheses for paired vertices [31],

$$\mathcal{F}_6 = \{()()(),(())(),()(()),(()()),((()))\}.$$

We will use the graphical and parenthesis notation interchangebly.

Define matching generators or **matchmakers** e_j , $j \in \{1, ..., 2n-1\}$ acting non-trivially on elements $F \in \mathcal{F}_{2n}$ containing j and j+1, and as the identity otherwise. With the identification $\{i, k\} = \{k, i\}$ the vertices j and j+1 can occur in edges of F in essentially two distinct cases. The action of e_j in those cases is defined by

$$e_{j}: \left\{ \begin{array}{ll} \{j, j+1\} & \mapsto & \{j, j+1\} \\ \{i, j\} \{j+1, k\} & \mapsto & \{i, k\} \{j, j+1\} \end{array} \right. \tag{1}$$

Equation (1) defines the action of e_j for all orderings of i, j, k with $j \in \{1, \dots, 2n-1\}$ and $i, k \in \{1, \dots, 2n\}$.

Lemma 1 The matchmakers e_j , $j \in \{1, ..., 2n-1\}$ satisfy the following relations,

$$e_j^2 = (q + q^{-1})e_j$$

 $e_j e_{j\pm 1} e_j = e_j$
 $e_j e_k = e_k e_j \quad |j - k| > 1,$ (2)

with $q = \exp(i\pi/3)$.

For general q the algebra (2) is called the **Temperley-Lieb algebra** [44]. There exists a graphical representation of the e_j which is closely related to the graphical notation of matchings of [2n],

The graph of the multiplication w_1w_2 of two words in the Temperley-Lieb algebra is obtained by placing the graph of w_1 below the graph of w_2 and erasing the intermediate dashed line. The algebraic relations (2) now have a nice pictorial interpretation.

Example 2 The relations $e_j^2 = e_j$ and $e_j e_{j+1} e_j = e_j$ are graphically depicted as

The action of e_1 on (()()) is given by



2.2 Hamiltonian and stationary state

The loops in the graphical representation of the Temperley-Lieb algebra have the physical interpretation of boundaries of percolation clusters. A much studied object in physics is the loop energy operator, or loop **Hamiltonian**, which is defined as

$$H_{2n}^{\mathcal{C}} = \sum_{j=1}^{2n-1} (1 - e_j) \tag{3}$$

The superscript C stands for **closed boundary conditions**, which will be explained in section 2.3. In the representation $H_{2n}^{\mathbb{C}}: \operatorname{Span}(\mathcal{F}_{2n}) \to \operatorname{Span}(\mathcal{F}_{2n})$, $H_{2n}^{\mathbb{C}}$ is called the Hamiltonian of the **Temperley-Lieb loop model**, or **dense O(1) loop model** with closed boundary conditions. We will refer to this representation as the **loop representation** of $H_{2n}^{\mathbb{C}}$.

In the loop representation $H_{2n}^{\rm C}$ is a matrix whose off-diagonal entries are all non-positive and whose columns add up to zero [34]. Such a matrix is called an **intensity matrix** and defines a **stochastic process** in continuous time given by the master equation,

$$\frac{\mathrm{d}}{\mathrm{d}t}P_{2n}(t) = -H_{2n}^{\mathrm{C}}P_{2n}(t), \qquad P_{2n}(t) = \sum_{F \in \mathcal{F}_{2n}} a_F(t)F,$$

where $a_F(t)$ is the unnormalized probability to find the system in the state F at time t. Since $H_{2n}^{\mathbb{C}}$ is an intensity matrix it has at least one zero eigenvalue. Its corresponding left eigenvector $P_{2n}^{\mathbb{L}}$ is trivial and its right eigenvector P_{2n} is called the **stationary state**,

$$P_{2n}^{L}H_{2n}^{C} = 0,$$
 $P_{2n}^{L} = (1, 1, ..., 1),$
 $H_{2n}^{C}P_{2n} = 0,$ $P_{2n} = \lim_{t \to \infty} P_{2n}(t).$

Properties of the stationary state from a physical perspective are described in [13].

Example 3 For n = 3 the action of $H_6^{\mathbb{C}}$ on $\operatorname{Span}(\mathcal{F}_6)$ can be calculated by its action on the five basis states ()()(),()()(),()()),()()),(()()),(()()) (see also Example 1). We find for example,

$$H_6^{\rm C}()()() = 2()()() - (())() - ()(()).$$

Similarly calculating the action of $H_6^{\rm C}$ on the other basis states yields

$$H_6^{\rm C} = - \begin{pmatrix} -2 & 2 & 2 & 0 & 2 \\ 1 & -3 & 0 & 1 & 0 \\ 1 & 0 & -3 & 1 & 0 \\ 0 & 1 & 1 & -3 & 2 \\ 0 & 0 & 0 & 1 & -4 \end{pmatrix}.$$

The stationary state P_6 of $H_6^{\rm C}$ is given by

$$P_6^{\rm T} = (11, 5, 5, 4, 1),$$

where T denotes transposition.

The stationary state turns out to have a surprising combinatorial interpretation. Let us look at a few more explicit solutions of $H_{2n}^{\mathbb{C}}P_{2n}=0$,

2n	$P_{2n}^{ m T}$
2	(1)
4	(2,1)
6	(11, 5, 5, 4, 1)
8	(170, 75, 75, 71, 56, 56, 50, 30, 14, 14, 14, 14, 6, 1)

We can now make the surprising observation [2] that the largest components of P_{2n} , i.e. $\{1, 2, 11, 170, ...\}$, enumerate cyclically symmetric transpose complement plane partitions, and that $P_{2n}^{L}P_{2n}$ which is the sum of elements of P_{2n} , i.e. $\{1, 3, 26, 646...\}$, enumerate vertically symmetric alternating sign matrices.

Alternating sign matrices (ASMs) were introduced by Mills et al. [29, 30] and are matrices with entries in $\{-1,0,1\}$ such that the entries in each column and each row add up to 1 and the non-zero entries alternate in sign. Mills et al. conjectured that the number of ASMs is given by

$$A_n = \prod_{j=0}^{n-1} \frac{(3j+1)!}{(n+j)!} = 1, 2, 7, 42, 429, \dots,$$
(4)

which was proved more than a decade later by Zeilberger [49] and Kuperberg [24]. Conjectured enumerations of symmetry classes were given by Robbins [41], many of which were subsequently proved by Kuperberg [25]. Proofs of some remaining conjectures were announced recently by Okada [32]. The properties and history of ASMs are reviewed in a book by Bressoud [6], as well as by Robbins [40] and Propp [35].

In the following we will see that not only the largest components and the sum of components of the stationary state have a meaning, but that the other integers also have a combinatorial interpretation [37]. It turns out that other symmetry classes of ASMs appear when we use different boundary conditions for the loop Hamiltonian. To show that, we first need to extend some definitions and introduce a few more concepts.

Remark 1 It is sometimes useful to think of the non-crossing perfect matchings as Dyck paths. In terms of the parentheses notation, a Dyck path is obtained from each non-crossing matching by moving a step in the NE direction for each opening parenthesis '(' and a step SE for each closing parenthesis ')', or in terms of pictures,

Remark 2 There exists a representation of the Temperley-Lieb algebra on the space $V = \bigotimes_{i=1}^{2n} \mathbb{C}^2$ where e_i is represented by the following 4×4 matrix on the ith and (i+1)th copy of \mathbb{C}^2 and as the identity elsewhere,

$$e = \begin{pmatrix} 0 & 0 & 0 & 0 \\ 0 & q & -1 & 0 \\ 0 & -1 & q^{-1} & 0 \\ 0 & 0 & 0 & 0 \end{pmatrix},$$

with $q = \exp(i\pi/3)$. In this representation $H_{2n}^{\rm C}$ is called the Hamiltonian of the XXZ spin chain at $\Delta = -(q+q^{-1})/2 = -1/2$ with diagonal open boundary conditions, which is closely related to the six-vertex model, see e.g. [4, 22].

Remark 3 The Temperley-Lieb algebra is also closely related to the study of knot invariants and the Jones polynomial, see e.g. [18, 19].

2.3 Boundary conditions

A matching is **directed** if we distinguish between $\{i, j\}$ and $\{j, i\}$. Directed edges will be denoted by (i, j). Unless stated otherwise, matchings will be non-directed. A **left extended** (p, k)-matching of [n] is obtained from a p-matching by pairing k unmatched vertices with an additional vertex labelled 0. A **right extended** (p, k)-matching of [n] is obtained from a p-matching by pairing k unmatched vertices with and additional vertex labelled n+1. An **extended** (p, k_1, k_2) -matching of [n] is a left extended (p, k_1) -matching and a right extended (p, k_2) -matching. An extended (p, k_1, k_2) -matching of [n] is perfect if $2p + k_1 + k_2 = n$. Let $\mathcal{F}_n^{\text{re}}$ the set of all non-crossing perfect right extended matchings of [n] and \mathcal{F}_n^{e} the set of all non-crossing perfect extended matchings of [n]. The parentheses notation carries over to extended matchings in an obvious way.

Remark 4 A p-matching can be identified with a perfect left or right extended (p, n-2p)-matching.

Example 4 For n = 4 there are six non-crossing perfect right extended matchings, two of which are perfect matchings,

$$\mathcal{F}_4^{\rm re} = \{((((,(((),(()(,()((,()(),(()))),$$

and there are six non-crossing perfect extended matchings for n=3,

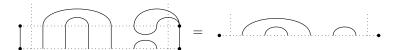
$$\mathcal{F}_3^e = \{(0,0),(0),(0),((0,0),((0,0),((0,0)),((0,0),((0,0)),((0,0)),((0,0),((0,0)),((0,0)),((0,0),((0,0)),((0,0)),((0,0),((0,0)),((0,0)),((0,0),((0,0)),((0,0)),((0,0),((0,0)),((0,0)),((0,0)),((0,0),((0,0)),((0,0)),((0,0)),((0,0),((0,0)),((0,0)),((0,0)),((0,0),((0,0)),((0,0)),((0,0)),((0,0)),((0,0),((0,0)),((0,0)),((0,0)),((0,0)),((0,0)),((0,0),((0,0)),((0,0)),((0,0)),((0,0)),((0,0),((0,0)),$$

The action of the generators e_j , $j \in \{1, ..., n-1\}$ defined in (1) carries over to extended matchings where now $i, k \in \{0, 1, ..., n, n+1\}$, and with the additional definitions

$$e_j: \left\{ \begin{array}{lll} \{j,n+1\}\{j+1,n+1\} & \mapsto & \{j,j+1\} \\ \{0,j\}\{0,j+1\} & \mapsto & \{j,j+1\} \\ \{0,j\}\{j+1,n+1\} & \mapsto & \{j,j+1\} \end{array} \right.$$

In the pictorial representation these relations allow us to erase those parts of a picture that are connected to the external vertices but are disconnected from the vertex set [n]. The action of e_i on $F \in \mathcal{F}_n^e$ can again be obtained graphically by placing the graph of e_i below that of F and erasing all disconnected parts.

Example 5 $e_5(())((=(())() \in \mathcal{F}_6^e)$ can be displayed graphically as



The external vertices are represented by bold dots. In the following we will only draw the part inside the boundaries denoted by the vertical lines.

2.3.1 Open and mixed boundary conditions

In [31] **boundary generators** f_1, f_n are introduced that act non-trivially on elements of $F \in \mathcal{F}_n^e$ containing 1 or n respectively,

$$f_1: \left\{ \begin{array}{lll} \{0,1\} & \mapsto & \{0,1\} \\ \{1,n+1\} & \mapsto & \{0,1\} \\ \{1,i\} & \mapsto & \{0,1\}\{0,i\} \end{array} \right.$$

with $i \in \{2, \dots, n\}$, and

$$f_n: \left\{ \begin{array}{ll} \{n,n+1\} & \mapsto & \{n,n+1\} \\ \{0,n\} & \mapsto & \{n,n+1\} \\ \{i,n\} & \mapsto & \{i,n+1\}\{n,n+1\} \end{array} \right.$$

with $i \in \{1, ..., n-1\}$.

Lemma 2 The generators f_1 and f_n satisfy the relations

$$f_1^2 = f_1,$$
 $e_1 f_1 e_1 = e_1,$ $f_n^2 = f_n,$ $e_{n-1} f_n e_{n-1} = e_{n-1},$

They are graphically represented by

$$f_1 = \begin{array}{c} \begin{array}{c} \\ \\ \end{array} \end{array} \begin{array}{c} \begin{array}{c} \\ \end{array} \end{array} \begin{array}{c} \\ \end{array} \end{array} \begin{array}{c} \\ \end{array} \end{array} \begin{array}{c} \\ \end{array} \end{array} \begin{array}{c} \\ \end{array} \end{array} \begin{array}{c} \\ \end{array} \begin{array}{c} \\$$

Furthermore, the definition of f_1 and f_n is such that we can erase those parts of composite pictures that connect the left and right external vertices but are otherwise disconnected.

Example 6 $e_5(())(=(())()\in\mathcal{F}_6^e$ can be displayed graphically as



Instead of the Hamiltonian (3) which does not contain boundary operators one may also consider the Hamiltonians $H_n^{\mathrm{M}}: \mathrm{Span}(\mathcal{F}_n^{\mathrm{re}}) \to \mathrm{Span}(\mathcal{F}_n^{\mathrm{re}})$ and $H_n^{\mathrm{O}}: \mathrm{Span}(\mathcal{F}_n^{\mathrm{e}}) \to \mathrm{Span}(\mathcal{F}_n^{\mathrm{e}})$

$$H_n^{\mathcal{M}} = (1 - f_n) + \sum_{j=1}^{n-1} (1 - e_j)$$

$$H_n^{\mathcal{O}} = (1 - f_1) + (1 - f_n) + \sum_{j=1}^{n-1} (1 - e_j)$$

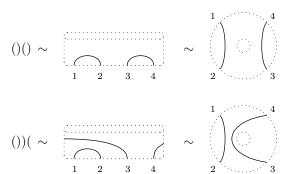
where M denotes **mixed boundary conditions** [31] and O denotes **open boundary conditions**. In the case of open boundaries loop segments can "penetrate the boundary" and end on an external point, as in Example 5. For closed boundaries loops are not allowed to end on either external point, while for mixed boundaries, the loops can only penetrate the right boundary but not the left.

2.3.2 Periodic boundary conditions

The action of the generators e_j can be extended to directed matchings using the graphical representation and keeping track of the orderings of i, j, k in (1). Let us denote all non-crossing directed (near-)perfect matchings of [n] by \mathcal{F}_n^* . For directed perfect matchings we can still use the parentheses notation, e.g. () $\sim (1,2)$ and)($\sim (2,1)$, and graphically they can be conveniently depicted on a cylinder. A matching (i,j) for i < j is represented by a loop segment over the front of the cylinder and for i > j by a loop segment over the back. There is an equivalently graphical representation on an annulus, the annulus being the top-view of the cylinder. The matching (i,j) is represented by a loop segment keeping the center of the annulus to its left.

Example 7 The directed matchings (1,2)(3,4)=()() and (1,2)(4,3)=())(are

graphically represented on the cylinder and annulus by



The definitions (1) for the generators e_i extended to directed matchings are,

$$e_{j}: \begin{cases} (j, j+1), (j+1, j) & \mapsto & (j, j+1) \\ (i, j)(j+1, k) & \mapsto & (i, j)(j, j+1) \\ (j, i)(j+1, k), (i, j)(k, j+1) & \mapsto & (k, i)(j, j+1) \end{cases} , \tag{5}$$

for i < j < k.

If n is odd, there will be one unpaired vertex in \mathcal{F}_n^* . In the parentheses notation we denote this by a vertical line, e.g. $(1,2)\{3\} \sim ()|$, while graphically we think of it as a defect line running from the top to the bottom of the cylinder. The action of e_i extended to near-perfect directed matchings is

$$e_i: (i,j)\{j+1\}, \{j\}(j+1,i) \mapsto \{i\}(j,j+1).$$
 (6)

Graphically it is natural to introduce an additional generator e_n for directed matchings, see Levy [26] and Martin [27]. Its non-trivial action on elements $F \in \mathcal{F}_n^*$ containing 1 or n is similar to (5) and is described by,

$$e_n: \begin{cases} (n,1), (1,n) & \mapsto & (n,1) \\ (1,i)(j,n) & \mapsto & (j,i)(n,1) \\ (1,i)(n,j), & (i,1)(j,n) & \mapsto & (i,j)(n,1) \\ \{1\}(i,n), & (1,i)\{n\} & \mapsto & \{i\}(n,1) \end{cases}$$
(7)

Lemma 3 The generator e_n satisfies the relations

$$e_n^2 = e_n,$$
 $e_n e_1 e_n = 1,$ $e_1 e_n e_1 = e_1$
 $e_n e_j = e_j e_n$ $j \notin \{1, n-1\},$

and the generators e_j , $j \in \{1, ..., n\}$ can be represented graphically on a cylinder as

The definitions (5) and (7) imply that for perfect matchings non-contractible loops running around the cylinder can be erased. For near-perfect matchings they allow to neglect the winding of the defect line. A thorough discussion how to capture this in algebraical rules is given in [28], see also [34].

Example 8 $e_3())(=()() \in \mathcal{F}_4^*$ is displayed graphically as

and $e_3()| = || (\in \mathcal{F}_3^* \text{ corresponds to}$

We define a new Hamiltonian $H_n^{\mathbf{P}*}: \mathrm{Span}(\mathcal{F}_n^*) \to \mathrm{Span}(\mathcal{F}_n^*)$ by

$$H_n^{P*} = \sum_{j=1}^n (1 - e_j), \tag{8}$$

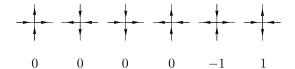
where P stands for **periodic boundary conditions**. For even n, the Hamiltonian (8) also has an action on non-directed non-crossing perfect matchings. Graphically this corresponds to closing the top of the cylinder, or removing the inner disk of the annulus. The two distinct matchings in Example 7 then become equal. This case we denote by $H_{2n}^P : \operatorname{Span}(\mathcal{F}_{2n}) \to \operatorname{Span}(\mathcal{F}_{2n})$

$$H_{2n}^{P} = \sum_{j=1}^{2n} (1 - e_j).$$

3 Fully packed loop diagrams

The **fully packed loop model** (FPL) [1, 46] is a model of polygons on a lattice such that each vertex is visited exactly once by a polygon. The model is an alternative representation of the **six-vertex model** on the square lattice, as will be described below. Here we consider the six-vertex model with **domain wall** boundary conditions which were introduced by Korepin [21], as well as related boundary conditions.

It is well known that ASMs are in bijection with configurations of the sixvertex model with domain wall boundary conditions, see for example Elkies et al. [8]. The correspondence between entries in an ASM and the six vertex configurations is given by

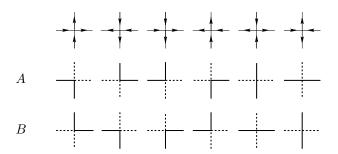


Example 9 There are seven 3×3 ASMs. Six of these are the 3×3 permutation matrices and only one of them contains a -1. Its corresponding six-vertex configuration is given by

$$\begin{pmatrix} 0 & 1 & 0 \\ 1 & -1 & 1 \\ 0 & 1 & 0 \end{pmatrix} \quad \leftrightarrow \quad -$$

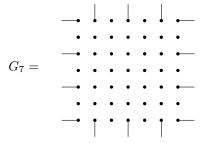
The six-vertex model was used extensively by Kuperberg [24, 25] to prove many enumerations of ASMs and their symmetry classes using and generalizing the Izergin and Tsuchiya determinants [16, 17, 22, 45]. It was also used by Zeilberger [50] in his proof of the refined alternating-sign matrix conjecture.

A fully packed loop configuration is obtained from a six-vertex configuration by dividing the square lattice into its even and odd sublattice denoted by A and B respectively. Instead of arrows, only those edges are drawn that on sublattice A point inward and on sublattice B point outward.



We take the vertex in the upper left corner to belong to sublattice A. The domain wall boundary condition translates into a boundary condition for the loops. Loops either form closed circuits, or begin and end on boundary sites which are prescribed by the boundary in- and out-arrows on sublattice A and B respectively. Such sites are called **designated boundary sites**. From the above it follows that ASMs are in bijection with fully packed loop diagrams on a square grid. The **grid** for $n \times n$ ASMs is denoted by G_n .

Example 10 The 7×7 ASMs are in bijection with FPL diagrams on G_7



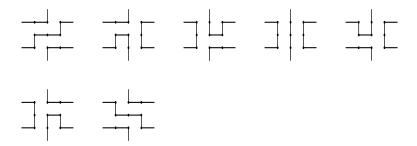
3.1 Matchings of FPL diagrams

In each FPL diagram every designated boundary site is connected to another such site. Number the designated boundary sites, starting with 1 at the left boundary in the upper left corner and ending with 2n at the top boundary in the same corner. We then have

Lemma 4 Each FPL diagram on a grid G_n defines a perfect matching of [2n]. A matching therefore defines an equivalence relation on FPL diagrams.

The (G,F)-cardinality $M_F(G)$ is the number of FPL diagrams with matching F on grid G.

Example 11 There are 7 FPL diagrams on G_3 ,



The 2nd and 5th diagram have the same matching and likewise with the 3rd and 6th diagram. The others have distinct matchings. The set of matchings is therefore $\{)(())(,)()()(,())()(,())(),()())(,())()\}$ and the corresponding set of cardinalities is $\{1,2,2,1,1\}$.

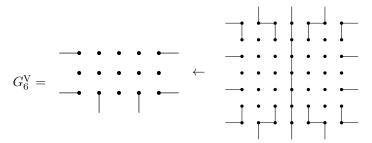
3.2 Symmetry classes

Requiring ASMs to be symmetric with respect to one of the symmetries of the square puts constraints on the loop configurations at certain edges. For $(2n+1) \times (2n+1)$ vertically symmetric ASMs there must be a loop running

from top to bottom along the symmetry axis, and it is also not hard to see that the edges in the top and bottom row are fixed. Requiring vertical symmetry reduces the configuration space of FPL diagrams on G_{2n+1} to that of FPL diagrams on a rectangular grid of size $n \times (2n-1)$. Let G_{2n}^{V} denote this grid.

Lemma 5 Each FPL diagram on a grid G_{2n}^{V} defines a perfect matching on [2n].

Example 12 The 26 vertically symmetric ASMs of size 7×7 are in bijection with FPL diagrams on G_6^{V} ,

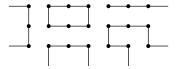


A class of FPL diagrams closely related to those on $G_{2n}^{\rm V}$ are diagrams with an odd number of designated boundary sites. This class is defined by FPL diagrams on an $n \times (2n+1)$ grid, denoted by $G_{2n+1}^{\rm V}$, such that the unpaired loop line may end anywhere on the top boundary.

Lemma 6 Each such FPL diagram on a grid G_{2n+1}^{V} defines a near-perfect matching on [2n+1], or equivalently, a perfect right extended (n,1)-matching on [2n+1].

Remark 5 The upper boundary of G_{2n+1}^{V} plays a role analogous to the vertex $\{n+1\}$.

Example 13 An FPL diagram on $G_7^{\rm V}$ with matching ()()() (is

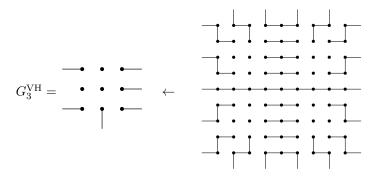


For $(2n+1) \times (2n+1)$ vertically and horizontally symmetric ASMs the horizontal symmetry axis contains loop segments as well as all horizontal edges crossing the vertical symmetry axis. Furthermore, the complete boundary layer is fixed. Requiring horizontal and vertical symmetry reduces the configuration space of FPL diagrams on G_{2n+3} to that of FPL diagrams on a square grid of size $n \times n$, which is denoted by $G_n^{\rm VH}$.

Lemma 7 Each FPL diagram on a grid G_n^{VH} defines a perfect right extended matching on [n].

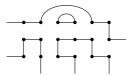
Remark 6 The boundary sites on G_n^{VH} coming from the horizontal edges on the vertical symmetry axis of G_{2n+3} play the role of the extra site at $\{n+1\}$.

Example 14 The 6 vertically and horizontally symmetric ASMs of size 9×9 are in bijection with FPL diagrams on $G_3^{\rm VH}$



Half-turn symmetric ASMs, or HTASMs, are symmetric under rotation by 180 degrees. For HTASMs of size 2n one has only to consider FPL diagrams on the lower half. In contrast to the case of vertically symmetric ASMs, the sites on the top boundary of this rectangular grid can now also be connected via one of n arcs, or HT boundaries [25]. Loops crossing the horizontal symmetry axis of the square, map to loops on such arcs. Requiring half turn symmetry reduces the configuration space of FPL diagrams on G_{2n} to that of FPL diagrams on a rectangular grid of size $2n^2$ with HT boundaries, which is denoted by $G_{2n}^{\rm HT}$,

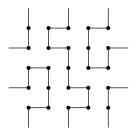
Example 15 An FPL diagram on $G_6^{\rm HT}$ with matching)()()() is



For odd-sized HTASMs the situation is a little more complicated. In this case there is one loop segment running across the FPL diagram dividing it in two

identical parts. However, the shape of these parts depend on the way the loop segment runs across the cylinder and there is no unique reduced graph to accommodat for all possible link patterns. In the is case we define $G_{2n+1}^{\rm HT}$ as G_{2n+1} , the graph for odd unrestricted FPL diagrams, with the proviso that it has to be half-turn symmetric.

Example 16 An FPL diagram on G_5^{HT} with matching)()|(is



3.3 Boundary conditions and symmetry classes

Finally we can state a conjecture that relates the stationary state for different boundary conditions in the loop model to symmetry classes of FPL diagrams. This conjecture is a collection of results obtained for special cases by several authors [2, 31, 34, 36, 37, 38].

Conjecture 1 Let $\{H, \mathcal{F}, G\}$ be any of the following four triples,

$$\begin{array}{c|ccc} H & \mathcal{F} & G \\ \hline H_n^{\rm C} & \mathcal{F}_n & G_n^{\rm V} \\ H_n^{\rm M} & \mathcal{F}_n^{\rm re} & G_n^{\rm VH} \\ H_{2n}^{\rm P} & \mathcal{F}_{2n} & G_n \\ H_n^{\rm P*} & \mathcal{F}_n^* & G_n^{\rm HT} \end{array}$$

and let $P \in \text{Span}(\mathcal{F})$ be a solution of


$$HP = 0, \qquad P = \sum_{F \in \mathcal{F}} a_F F,$$

then a_F is equal to the (F, G)-cardinality $M_F(G)$, i.e., the number of fully packed loop diagrams on G with matching $F \in \mathcal{F}$.

There are also some conjectures for open boundary conditions [31], but it is not known to which grid that case corresponds.

Example 17 The stationary state for closed boundaries and n = 6 is given by $P_6^T = (11, 5, 5, 4, 1)$ on the basis $\mathcal{F}_6 = \{()()(), (())(), ()()), (()()), (()())\}$, see

Example 3. Indeed one finds among the 26 FPL diagrams on $G_6^{\rm V}$ precisely 11 with matching ()()(), 5 with matching ()()(), 5 with matching ()(()), 4 with matching ()()) and 1 with matching ((())). The 11 diagrams with matching ()()() are printed bold,



4 Correlation functions and expectation values

In physics one would rather like to know expectation values and correlation functions than the stationary state itself. An expectation value is nothing else but the ratio of a refined to a full enumeration. If the refinement is with respect to two or more constraints one usually speaks of a correlation function rather than expectation value. A well known example of an expectation value is given by the refined ASM conjecture, which was formulated by Mills et al. [29, 30] and proved by Zeilberger [50]. Recent progress has been made by Stroganov for double refined ASM correlations [43].

For other correlation functions or expectation values closed formulae have been conjectured on the basis of explicit calculations for small system sizes. The formula for the emptiness formation probability (see e.g. [22]) in the XXZ spin chain representation for periodic and twisted boundary conditions was conjectured by Razumov and Stroganov in [36] and [39]. The asymptotic behaviour of that conjecture was proved by Kitanine et al. in [20] using the integrability of the XXZ spin chain. In the loop representation several other conjectures for expectation values are stated in [31, 51].

Below we will give examples of explicit formulas for nest distribution functions in the case of closed and periodic boundary conditions, or vertically and half-turn symmetric FPL diagrams respectively.

4.1 Nests

The **nests** of a non-crossing perfect matching F are the sequences of consecutive parentheses of F that close among themselves and are not enclosed by other parentheses. The number of nests of F is denoted by c_F . In terms of Dyck paths (see Remark 1), the number of nests is one less the number of times the path touches the real axis.

Example 18 The number of nests for the non-crossing perfect matchings F = ()()(),()()(),()()),()()),(()()) is $c_F = 3,2,2,1,1$.

The nests of an FPL diagram are the nests defined by its matching.

Let \mathcal{F}_G denote the set of non-crossing perfect matchings defined by the FPL diagrams on the grid G. The **nest distribution function** $P_G(k)$ is defined as the number of FPL diagrams on G with k nests,

$$P_G(k) = \sum_{F \in \mathcal{F}_G} M_F(G) \delta_{k, c_F}, \qquad Z_G = \sum_k P_G(k),$$

and the average number of nests is defined as

$$\langle k \rangle_G = \frac{1}{Z_G} \sum_k k P_G(k). \tag{9}$$

Below we show that in some cases an exact formula for these quantities can be guessed from explicit data for small sizes. As a rule, a number can only be guessed easily if it factorises into small primes. It should be mentioned that in such cases there are several helpful software utilities that could be used, see e.g. Appendix A in [23].

Table 1 The average number of nests on $G = G_{2n}^{HT}$ for $n \in \{2, ..., 7\}$ and the prime factorisations of its denominator and its numerator.

2n	4	6	8	10	12	14
$\langle k \rangle_G$	<u>8</u>	$\frac{21}{10}$	28 11	$\frac{65}{22}$	$\frac{624}{187}$	3485 935
den	5	$2 \cdot 5$	11	$2 \cdot 11$	$11 \cdot 17$	$5 \cdot 11 \cdot 17$
num	2^{3}	$3 \cdot 7$	$2^2 \cdot 7$	5 · 13	$2^4 \cdot 3 \cdot 13$	$2 \cdot 7 \cdot 13 \cdot 19$

It is not difficult to derive a formula for $\langle k \rangle_{G_{2n}^{\rm HT}}$ that exactly reproduces the numbers in Table 1. We have

Conjecture 2 The average number of nests on $G = G_{2n}^{\mathrm{HT}}$ is

$$\langle k \rangle_G = n \prod_{j=1}^{n-1} \frac{3j+1}{3j+2} \sim \frac{\Gamma(5/6)}{\sqrt{\pi}} (2n)^{2/3} \qquad (n \to \infty).$$

This guessing does not always work as we can see from the next table where the same quantities are given for G_{2n}^{V} ,

Table 2 The average number of nests on $G = G_{2n}^{V}$ for $n \in \{2, ..., 7\}$ and the prime factorisations of its denominator and its numerator.

2n	4	6	8	10	12	14
$\langle k \rangle_G$	5 3	$\frac{29}{13}$	$\frac{52}{19}$	$\frac{913}{285}$	$\frac{1693}{465}$	69769 17205
den	3	13	19	$3 \cdot 5 \cdot 19$	$3 \cdot 5 \cdot 31$	$3 \cdot 5 \cdot 31 \cdot 37$
num	5	29	$2^2 \cdot 13$	$11 \cdot 83$	1693	$7 \cdot 9967$

The appearance of large prime factors in the numerator makes it hard to conjecture a formula. However, for the case of nests we are very fortunate because while we may not be able to guess the average (9) for $G = G_{2n}^{V}$, we can find the complete distribution function.

Conjecture 3 Let $(a)_k = \Gamma(a+k)/\Gamma(a)$ and $G = G_{2n}^V$. The nest distribution function $P_G(k)$ is given by

$$P_G(k) = k \frac{4^{n+k}}{27^n} \frac{(1/2)_{n+k}}{(1/3)_{2n}} \frac{(3n+1)!(2n-k-1)!}{n!(n-k)!(2n+k+1)!} A_{2n+1}^{V},$$

where

$$A_{2n+1}^{V} = \prod_{j=0}^{n-1} (3j+2) \frac{(6j+3)!(2j+1)!}{(4j+2)!(4j+3)!} = 1, 3, 26, 646, \dots$$

is the number of $(2n+1) \times (2n+1)$ vertically symmetric ASMs.

This conjecture has been checked for n up to 8. Assuming the conjecture the average number of nests can be calculated. It turns out that (9) with Conjecture 3 is summable (see below) and we find,

Corollary 1 The average number of nests on $G = G_{2n}^{V}$ is

$$\langle k \rangle_G = \frac{1}{A_{2n+1}^{V}} \sum_{k=1}^n k P_G(k) = \frac{1}{3} \left(\prod_{j=0}^{n-1} \frac{(2j+1)(3j+4)}{(j+1)(6j+1)} - 1 \right)$$
$$\sim \frac{\Gamma(1/3)\sqrt{3}}{2\pi} (2n)^{2/3} \qquad (n \to \infty).$$

Corollary 1 fits the data in Table 2. While we obtain a nice formula for $\langle k \rangle_{G_{2n}^{\mathsf{V}}}$, the simple subtraction of 1/3 in Conjecture 1) gives rise to large prime factors in Table 2 and makes it virtually impossible to guess the result directly from there. A result similar to Conjecture 3 is obtained for nests on G_{2n}^{HT} .

Conjecture 4 Let $G = G_{2n}^{HT}$. The nest distribution function $P_G(k)$ is given by

$$P_G(k) = 3nk \frac{(2k)!(n+k-1)!(2n-k-1)!}{k!^2(n-k)!(2n+k)!} A_{2n}^{HT}.$$
 (10)

where

$$A_{2n}^{\rm HT} = A_n^2 \prod_{j=0}^{n-1} \frac{3j+2}{3j+1} = 2, 10, 140, \dots$$

is the number of $2n \times 2n$ half-turn symmetric ASMs. A_n is the number of $n \times n$ ASMs defined in (4).

This conjecture has again been checked for n up to 8 and is consistent with Conjecture 2.

4.2 Strange evaluations

Corollary 1 has been obtained from Conjecture 3 using the Mathematica implementation of the Gosper-Zeilberger algorithm [15, 47, 48] by Paule and Schorn [33]. Using a similar procedure, the consistency of Conjectures 2 and 4 was checked. Both results can also be derived using the following hypergeometric summation formula,¹

$$_{5}F_{4}\begin{bmatrix} a, 1 + 2a/3, 1 - 2d, 1/2 + a + m, -m \\ 2a/3, 1/2 + a + d, -2m, 1 + 2a + 2m \end{bmatrix}; 4 = \frac{(1-d)_{m}(a+1)_{m}}{(1/2)_{m}(1/2 + a + d)_{m}}, (11)$$

which can be derived from one of the strange evaluations of Gessel and Stanton [11]. A detailed derivation is beyond the scope of this paper, but one may for example derive Conjecture 2 by writing (9) in hypergeometric notation using Conjecture 4, and taking a=3/2, m=n-1 and d=-1/3 in (11). The derivation of Corollary 1 is similar but a bit more complicated since one has to use an additional contiguous relation.

5 Hexagons with cut off corners

The following conjecture stated by Mitra et al. [31] claims that certain elements of the stationary state of $H_{2n}^{\mathbb{C}}$ are given by enumerations of hexagons with cut off corners calculated by Ciucu and Krattenthaler [7]. Using the notation of [31], we denote p repeated opening parentheses by $(p)^p$ and p repeated opening parentheses followed by p closing parentheses as $(\ldots)_p = (p, \ldots)^p$. Furthermore, we use the special notation [s, t, p] for matchings of the form $((s)^p)_p$.

¹We are grateful to Christian Krattenthaler for pointing this out.

Conjecture 5 The coefficient a_F of matching F = [s, t, p] in the stationary state of $H_{2p+2s+2t}^{\mathbb{C}}$ is given by

$$a_{[s,t,p]} = \det_{1 \le i,j \le s} \left(\binom{2(s+t+p)+j-2i}{s+t-j} - \binom{2(s+t+p)+j-2i}{s+t-j-2i+1} \right)$$

$$= \prod_{j=1}^{s} \frac{(j-1)!(2t+2p+2j-1)!(2p+2j)_{j}(3t+2p+3j)_{s-j}}{(t+2p+s+2j-1)!(t+s-j)!}$$

The evaluation of the determinant in this conjecture is due to Ciucu and Krattenthaler [7].

The numbers appearing in Conjecture 5 enumerate lozenge tilings, or dimer configurations, on hexagons $H_{\rm a}(s,2p+s+t-1,t)$ with maximal staircases removed from adjacent vertices (see [7] for definitions). With Conjecture 1 in mind, Conjecture 5 implies that FPL diagrams with matching [s,t,p] are equinumerous with lozenge tilings on $H_{\rm a}(s,2p+s+t-1,t)$. Here we give the explicit bijection.

Theorem 1 Let n = p + s + t. Then

$$M_{[s,t,p]}(G_{2n}^{\mathbf{V}}) = \prod_{j=1}^{s} \frac{(j-1)!(2t+2p+2j-1)!(2p+2j)_{j}(3t+2p+3j)_{s-j}}{(t+2p+s+2j-1)!(t+s-j)!}$$

In the rest of this section we give a sketch of the proof of Theorem 1. We first note that every matching fixes the loops of the corresponding FPL diagrams to pass through a particular set of edges. Let us call these edges **fixed edges**. The way these edges are fixed is prescribed in

Lemma 8 The implication



holds if the top and bottom loop segments do not belong to the same loop and if either of the following holds,

- i) The middle loop segment belongs to a third loop.
- ii) If the middle loop segment belongs to the same loop as the top or bottom segment, it is connected to it via one of the leftmost edges.

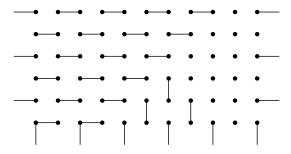
In case i) the third loop has to pass between the top and bottom loop segments while the condition in case ii) excludes possibilities like



Remark 7 The fixed edges can be adjacent and therefore do not necessarily form a perfect matching. Furthermore, for a matching [s, t, p] every site of G_{2n}^{V} is part of a fixed edge.

Remark 8 None of the FPL diagrams with matching [s,t,p] contains an internal closed loop.

Example 19 For the matching (2,1,3) = (((((())())))) the fixed edges resulting from the first 5 parentheses, and the parentheses 6,7 and 8 are

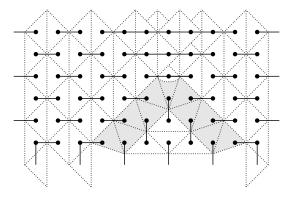


For clarity of the picture, the fixed edges resulting from the last 4 parentheses are not drawn. That region of fixed edges partly overlaps the region of fixed edges corresponding to the first 5 parentheses.

Remark 9 More edges may in fact be fixed due to the specific geometry of the grid G_{2n}^{V} .

Since for matchings [s,t,p] all sites correspond to a fixed edge, the problem of counting all FPL diagrams with this matching reduces to a dimer problem which is equivalent to a lozenge tiling problem on a graph defined by the fixed edges. This graph is called the **fixed graph**. It forms a folded piece of triangular lattice and is obtained by joining the midpoints of all the fixed edges.

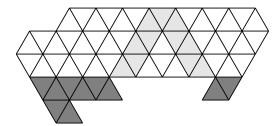
Example 20 For the matching (2,1,3), the set of fixed edges and its corresponding fixed graph is



The graph consists of three homogeneous regions arising from the fixed edges of the first 5 parentheses, parentheses 6,7 and 8 and the last 4 parentheses respectively. The first and last region partially overlap in the top middle of the picture, where the fixed edges are adjacent. To guide the eye, the region between the three homogeneous regions is shaded.

As already hinted at in Remark 9, the particular geometry of the fixed graph completely determines dimer or tiling configurations on certain regions. These regions are the overlapping parts of the fixed graph and patches in the lower left and right corners. They do therefore not contribute to the enumeration and may as well be removed.

Example 21 By removing the overlapping part of the graph in Example 20 and deforming it so that it fits on the triangular lattice, it follows that the fixed graph for the matching (2, 1, 3) is



The lightly shaded area corresponds to the shaded area of Example 20, and is a guide to the eye only. The regions on which dimer configurations are enforced by the geometry are shaded darker.

When the regions with fixed dimer configurations are removed, the resulting graph is precisely that of a hexagon with maximal staircases removed from adjacent corners [7] and whose sides are given by s, 2p + s + t - 1 and t. The number of dimer configurations on such hexagons is given by Theorem 1.6 of [7]. Theorem 1 then follows immediately from that result.

6 Concluding remarks

There is another model known that displays the appearance of alternating sign matrix numbers in its stationary state. This is the rotor model [3] which is based on two Temperley-Lieb algebras. It is conjectured that in that model also 3-enumerations of ASMs [25] play a role.

Many conjectures are stated but remain unproven. One may hope that again the solvability of the six-vertex model and the XXZ spin chain [4] can be used to find proofs. In particular the very special properties at $q = \exp(i\pi/3)$, see e.g. [5], have already led to several interesting results [9, 10, 12, 20, 42, 43].

Acknowledgment

This work has been supported by the Australian Research Council (ARC). I thank Murray Batchelor, Saibal Mitra, Bernard Nienhuis, Paul Pearce and Vladimir Rittenberg for stimulating and useful discussions and for collaborations where parts of the results presented here were obtained. I am furthermore grateful to Christian Krattenthaler and an anonymous referee for very useful suggestions, and lastly thank Catherine Greenhill and Ole Warnaar for a critical reading of the manuscript.

References

- M. T. Batchelor, H. W. J. Blöte, B. Nienhuis and C. M. Yung, Critical behaviour of the fully packed loop model on the square lattice, J. Phys. A 29 (1996), L399-L404.
- [2] M. T. Batchelor, J. de Gier and B. Nienhuis, The quantum symmetric XXZ chain at $\Delta = -\frac{1}{2}$, alternating-sign matrices and plane partitions, J. Phys. A **34** (2001), L265-L270; arXiv:cond-mat/0101385.
- [3] M. T. Batchelor, J. de Gier and B. Nienhuis, The rotor model and combinatorics, Int. J. Mod. Phys. B 16 (2002), 1883-1889.
- [4] R. J. Baxter, Exactly solved models in statistical mechanics, Academic Press, San Diego (1982).
- [5] R. J. Baxter, Solving models in statistical mechanics, Adv. Stud. Pure Math. 19 (1989), 95-116.
- [6] D. M. Bressoud, *Proofs and Confirmations: The story of the Alternating Sign Matrix Conjecture*, Cambridge University Press, Cambridge (1999).
- [7] M. Ciucu and C. Krattenthaler, Enumeration of lozenge tilings of hexagons with cut off corners, J. Comb. Th. Ser. A 100 (2002), 201-231.
- [8] N. Elkies, G. Kuperberg, M. Larsen, and J. Propp, *Alternating-Sign Matrices and Domino Tilings*, J. Alg. Comb. **1** (1992), 111-132 and 219-234.
- [9] V. Fridkin, Yu. G. Stroganov and D. Zagier, Groundstate of the quantum symmetric finite-size XXZ spin chain with anisotropy parameter $\Delta = \frac{1}{2}$, J. Phys. A **33** (2000), L121-L125.
- [10] V. Fridkin, Yu. G. Stroganov and D. Zagier, Finite-size XXZ spin chain with anisotropy parameter $\Delta=\frac{1}{2},$ J. Stat. Phys. **102** (2001), 781-794; arXiv:nlin.SI/0010021.
- [11] I. Gessel and D. Stanton, Strange evaluations of hypergeometric series, SIAM J. Math. Anal. 13 (1982), 295-308.

- [12] J. de Gier, M.T. Batchelor, B. Nienhuis and S. Mitra, The XXZ chain at $\Delta = -1/2$: Bethe roots, symmetric functions and determinants, J. Math. Phys. **43** (2002), 4135-4146; arXiv:math-ph/0110011.
- [13] J. de Gier, B. Nienhuis, P. A. Pearce and V. Rittenberg, Stochastic processes and conformal invariance, Phys. Rev. E 67 (2003), 016101-016104; arXiv:cond-mat/0205467.
- [14] J. de Gier, B. Nienhuis, P. A. Pearce and V. Rittenberg, *The raise and peel model of a fluctuating interface*, to appear in J. Stat. Phys.; arXiv:cond-mat/0301430.
- [15] R. W. Gosper, Decision procedure for indefinite hypergeometric summation, Proc. Nat. Acad. Sci. USA **75** (1978), 40-42.
- [16] A. G. Izergin, Partition function of the six-vertex model in a finite volume, Dokl. Akad. Nauk SSSR, 297 (1987), 331-333 (Sov. Phys. Dokl., 32 (1987), 878-879).
- [17] A. G. Izergin, D. A. Coker and V. E. Korepin, Determinant formula for the six-vertex model, J. Phys. A 25 (1992), 4315-4334.
- [18] V. F. R. Jones, A polynomial invariant for knots via von Neumann algebras, Bull. Am. Math. Soc. 12 (1985), 103-111.
- [19] L. H. Kauffman, State models and the Jones polynomial, Topology 20 (1987), 395-407.
- [20] N. Kitanine, J. M. Maillet, N. A. Slavnov and V. Terras, Emptiness formation probability of the XXZ spin-1/2 Heisenberg chain at $\Delta = 1/2$, J. Phys. A, **35** (2002), L385-L388; arXiv:hep-th/0201134.
- [21] V. E. Korepin, Calculation of norms of Bethe wave functions, Commun. Math. Phys. 86 (1982), 391-418.
- [22] V. E. Korepin, N. M. Bogoliubov and A. G. Izergin, *Quantum inverse scattering method and correlation functions*, Cambridge University Press, Cambridge (1993).
- [23] C. Krattenthaler, Advanced Determinant Calculus, Sém. Loth. Combin., 42 (1999), Article B42q, 67 pp.
- [24] G. Kuperberg, Another proof of the alternating sign matrix conjecture, Invent. Math. Res. Notes, (1996), 139-150; arXiv:math.CO/9712207.
- [25] G. Kuperberg, Symmetry classes of alternating-sign matrices under one roof, Ann. of Math., (2) 156 (2002), 835-866; arXiv:math.CO/0008184.
- [26] D. Levy, Algebraic structure of translation invariant spin-1/2 XXZ and q-Potts quantum chains, Phys. Rev. Lett., 67 (1991), 1971-1974.

- [27] P. P. Martin *Potts models and related problems in statistical mechanics*, World Scientific, Singapore (1991).
- [28] P. Martin and H. Saleur, On an algebraic approach to higher dimensional statistical mechanics, Comm. Math. Phys. 158 (1993), 155-190.
- [29] W. H. Mills, D. P. Robbins and H. Rumsey, *Proof of the Macdonald conjecture*, Invent. Math., 66 (1982), 73-87.
- [30] W. H. Mills, D. P. Robbins and H. Rumsey, Alternating-sign matrices and descending plane partitions, J. Combin. Theory Ser. A, 34 (1983), 340-359.
- [31] S. Mitra, B. Nienhuis, J. de Gier and M. T. Batchelor, Exact expressions for correlations in the ground state of the dense O(1) loop model, in preparation.
- [32] S. Okada in preparation, talk presented at the Workshop on Combinatorics and Integrable Models, 15-19 July 2002, Canberra, Australia, http://wwwmaths.anu.edu.au/events/CIM/.
- [33] P. Paule and M. Schorn, A Mathematica version of Zeilberger's algorithm for proving binomial coefficient identitites, J. Symb. Comp. 20 (1995), 673-698.
- [34] P. A. Pearce, V. Rittenberg, J. de Gier and B. Nienhuis, Temperley-Lieb stochastic processes, J. Phys. A, 35 (2002), L661-L668; arXiv:math-ph/0209017.
- [35] J. Propp, *The many faces of alternating-sign matrices*, Discrete Mathematics and Theoretical Computer Science Proceedings AA, (2001), 43-58.
- [36] A. V. Razumov and Yu. G. Stroganov Spin chains and combinatorics, J. Phys. A, 34 (2001), 3185-3190; arXiv:cond-mat/0012141.
- [37] A. V. Razumov and Yu. G. Stroganov, Combinatorial nature of ground state vector of O(1) loop model, (2001); arXiv:math.CO/0104216.
- [38] A. V. Razumov and Yu. G. Stroganov, O(1) loop model with different boundary conditions and symmetry classes of alternating-sign matrices, (2001); arXiv:cond-mat/0108103.
- [39] A. V. Razumov and Yu. G. Stroganov, Spin chains and combinatorics: twisted boundary conditions, J. Phys. A, 34 (2001), 5335-5340; arXiv:cond-mat/0102247.
- [40] D.P. Robbins, *The story of* 1, 2, 7, 42, 429, 7436, . . ., Math. Intelligencer, 13 (1991), 12-19.
- [41] D.P. Robbins, Symmetry classes of alternating sign matrices, (2000); arXiv:math.CO/0008045.

- [42] Yu. G. Stroganov, The importance of being odd, J. Phys. A, 34 (2001), L179-L185; arXiv:cond-mat/0012035.
- [43] Yu. G. Stroganov, A new way to deal with Izergin-Korepin determinant at root of unity, (2002); arXiv:math-ph/0204042.
- [44] H. N. V. Temperley and E. H. Lieb, Relations between the 'percolation' and 'colouring' problem and other graph-theoretical problems associated with regular planar lattices: some exact results for the 'percolation' problem, Proc. R. Soc. London A, 322 (1971), 251-280.
- [45] A. Tsuchiya, Determinant formula for the six-vertex model with reflecting end, J. Math. Phys., 39 (1998), 5946-5951; arXiv:solv-int/9804010.
- [46] B. Wieland, A large dihedral symmetry of the set of alternating sign matrices, Electron. J. Combin., 7 (2000), R37, 13
- [47] D. Zeilberger, A fast algorithm for proving terminating hypergeometric identities, Disc. Math. 80 (1990), 207-211.
- [48] D. Zeilberger, The method of creative telescoping, J. Symb. Comp. 11 (1991), 195-204.
- [49] D. Zeilberger, Proof of the alternating sign matrix conjecture, Electr. J. Combin., 3 (1996), R13, 84
- [50] D. Zeilberger, Proof of the refined alternating sign matrix conjecture, New York J. Math., 2 (1996), 59-68.
- [51] J.-B. Zuber On the counting of fully packed loop configurations; some new conjectures, math-ph/0309057.