# Fibonacci Rectangles

Louis H. Kauffman

Department of Mathematics, Statistics and Computer Science University of Illinois at Chicago 851 South Morgan St., Chicago IL 60607-7045, USA kauffman@uic.edu

## 1 Introduction

In Figure 1 we have a rectangle of length 377 units and width 233 units. It is paved with squares of sizes  $233 \times 233$ ,  $144 \times 144$ ,  $89 \times 89$ ,  $55 \times 55$ ,  $34 \times 34$ ,  $21 \times 21$ ,  $13 \times 13$ ,  $8 \times 8$ ,  $5 \times 5$ ,  $3 \times 3$ ,  $2 \times 2$ ,  $1 \times 1$ ,  $1 \times 1$ . This attests to the fact that for the Fibonacci numbers

 $1, 1, 2, 3, 5, 8, 13, 21, 34, 55, 89, 144, 233, 377, \cdots$ 

the sum of the squares of the Fibonacci numbers up to a given Fibonacci number is equal to the product of that Fibonacci number with its successor. For example,

$$1^2 + 1^2 + 2^2 + 3^2 + 5^2 + 8^2 = 8 \times 13.$$

Letting

$$f(0) = 1$$
  
 $f(1) = 1$   
 $f(2) = 2$   
 $f(3) = 3$   
 $f(4) = 5$ 

and

$$f(n+1) = f(n) + f(n-1),$$

we have that a rectangle of size  $f(n) \times f(n+1)$  can be paved with squares of different sizes, all except for a repetition of the size  $1 \times 1$  at the very end of the spiralling process of cutting off squares that are the width of the given rectangle.

It is well-known that this process of cutting off squares can be continued to infinity if we start with a rectangle that is of the size  $\Phi \times 1$  where  $\Phi$  is the Golden Ratio

$$\Phi = (1 + \sqrt{5})/2).$$

This is no mystery. Such a process will work when the new rectangle is similar to the original one. That condition is embodied in the equation

$$W/(L-W) = L/W,$$

and taking W = 1, we find 1/(L - 1) = L, whence

$$L^2 - L - 1 = 0,$$

whose positive root is the Golden Ratio.

It is also well-known that  $\Phi$  is the limit of successive ratios of Fibonacci numbers with

 $1 < 3/2 < 8/5 < 21/13 < \dots < \Phi < \dots < 13/8 < 5/3 < 2.$ 

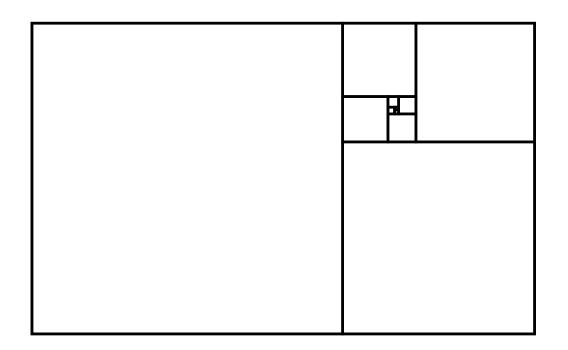


Figure 1 – The Fibonacci Rectangles

We ask: Is there any other proportion for a rectangle, other than the Golden Proportion, that will allow the process of cutting off successive squares to produce an infinite paving of the original rectangle by squares of different sizes? The answer is: No. The only proportion that allows this pattern is the Golden Ratio!

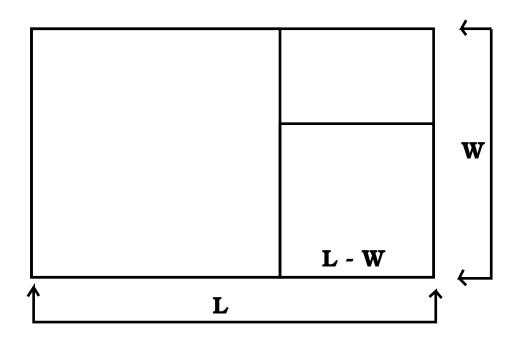


Figure 2 – Characterizing the Golden Ratio

View Figure 2. Suppose the original rectangle has width W and length L. In order for the process of cutting off the square to produce a new rectangle whose own square cut-off is smaller than the first square, we need the new rectangle to have width L - W and length W with L - W < W. With this inequality, the square cut off from the new rectangle will be smaller than the first square cut off from the original rectangle.

In order for this pattern of cutting to persist forever, we need an infinite sequence of inequalities, each derived from the previous one:

$$W < L$$

$$L - W < W$$

$$W - (L - W) < L - W$$

$$L - W - (W - (L - W)) < W - (L - W)$$

ad infinitum.

You can easily see the pattern:

$$W < L$$
  
 $L - W < W$   
 $2W - L < L - W$   
 $2L - 3W < 2W - L$   
 $5W - 3L < 2L - 3W$   
 $5L - 8W < 5W - 3L$   
 $13W - 8L < 5L - 8W$ 

ad infinitum. But now the Fibonacci pattern is apparent! Look at what each of these inequalities says:

$$W < L$$
  
 $L < 2W$   
 $3W < 2L$   
 $3L < 5W$   
 $8W < 5L$   
 $8L < 13W$   
 $21W < 13L$ 

ad infinitum. These in turn say:

$$L/W > 1$$
  
 $L/W < 2$   
 $L/W > 3/2$   
 $L/W < 5/3$   
 $L/W > 8/5$   
 $L/W < 13/8$   
 $L/W > 21/13$ 

ad infinitum.

Thus we see that the pattern is that L/W is sandwiched between ratios of Fibonacci numbers just as we know the Golden Ratio is sandwiched:

$$1 < 3/2 < 8/5 < 21/13 < \dots < L/W < \dots < 13/8 < 5/3 < 2,$$

and this implies that

$$L/W = \Phi = (1 + \sqrt{5})/2.$$

# 2 Matrices

Here is a matrix formulation of the results in the previous section. Let

$$M = \left(\begin{array}{cc} -1 & 1\\ 1 & 0 \end{array}\right).$$

Then

$$M\left(\begin{array}{c}W\\L\end{array}\right) = \left(\begin{array}{c}L-W\\W\end{array}\right) = \left(\begin{array}{c}W'\\L'\end{array}\right)$$

where W' and L' are the width and length for the rectangle obtained by cutting off a square of side W from the rectangle of size  $W \times L$ .

Letting

$$\left(\begin{array}{c}W^{(n)}\\L^{(n)}\end{array}\right) = M^n \left(\begin{array}{c}W\\L\end{array}\right),$$

our demand on the proportions of these rectangles is simply that  $0 < W^{(n)} < L^{(n)}$  for all  $n = 1, 2, 3, \cdots$ .

It is easy to see by induction that

$$M^{n} = (-1)^{n} \begin{pmatrix} f(n) & -f(n-1) \\ -f(n-1) & f(n-2) \end{pmatrix},$$

where f(n) denotes the Fibonacci series as defined in the first section. Thus

$$(-1)^n \begin{pmatrix} W^{(n)} \\ L^{(n)} \end{pmatrix} = \begin{pmatrix} f(n) & -f(n-1) \\ -f(n-1) & f(n-2) \end{pmatrix} \begin{pmatrix} W \\ L \end{pmatrix} = \begin{pmatrix} f(n)W - f(n-1)L \\ -f(n-1)W + f(n-2)L \end{pmatrix}.$$

Hence  $W^{(n)} < L^{(n)}$  if and only if

$$f(n)W - f(n-1)L < -f(n-1)W + f(n-2)L$$

for n even, and

$$f(n)W - f(n-1)L > -f(n-1)W + f(n-2)L$$

for n odd. This implies that

$$f(n+1)W < f(n)L$$

for n even, and

$$f(n+1)W > f(n)L$$

for n odd. Whence

$$L/W > f(n+1)/f(n)$$

for n even, and

$$L/W < f(n+1)/f(n)$$

for n odd. Thus this matrix formulation shows systematically that L/W is equal to the Golden Ratio.

# **3** Finitely Squared Rectangles and Other Diversions

It is a famous problem to pave a rectangle with a finite number of squares of different sizes. For a history of this problem and its solution using graph theory and the properties of electrical circuits, the reader should consult the work of W. T. Tutte and his co-authors [4, 5].

Here we have considered one specific problem in the paving of rectangles by an infinite number of distinct squares. Clearly there is more to be done in this field.

There are relationships with the theory of knots lurking near this paper. For one thing, if you take a strip of paper and tie it into a simple overhand knot, and pull it up tight and flat, you will produce a perfect regular pentagon [2]. See Figure 3. The pentagon is a close relative of the golden ratio, embodying that ratio in the proportion of its chords to its sides. Then again, there are electrical circuits in Tutte's work, and there are electrical circuits in back of the knots [1, 3].

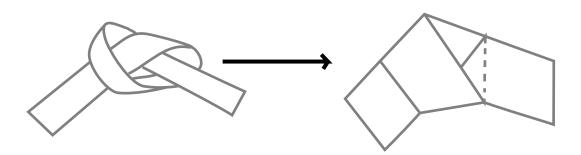


Figure 3 – Trefoil Implicates Pentagon

Acknowledgement. It gives the author great pleasure to thank Bob and Ellen Kaplan for their lecture (part of the Perimeter Institute Public Lecture Series) on April 7, 2004. The characterization of the Golden Ratio for infinite (successive square cut-off) pavings of rectangles with unequal squares was inspired by the open atmosphere of questioning and creating, fostered by the Kaplan lecture, and proved by the author during that lecture. This is better than falling asleep! The author would also like to thank Blanches Descartes for many helpful conversations, as it has been his privilege to share her office this year (2003 - 2004) while visiting the University of Waterloo and the Perimeter Institute in Waterloo, Canada.

#### References

 Louis H. Kauffman, "Knots and Physics", World Scientific, Singapore/New Jersey/London/Hong Kong, 1991, 1994, 2001.

- [2] Louis H. Kauffman, Minimal flat knotted ribbons, arXiv:math.GT/0403028 v2 3 Mar 2004.
- [3] J. Goldman and L. Kauffman, Knots tangles and electrical networks. Advances in Applied Mathematics 14, 267-306 (1993).
- [4] R. L. Brooks, C. A. B. Smith, A. H. Stone and W. T. Tutte, The dissection of rectangles into squares, *Duke Math. J.* Vol. 7 (1940), pp. 3112-340.
- [5] W. T. Tutte, Squaring the square, in "The 2ND Scientific American Book of Mathematical Puzzles and Diversions", (1961), pp. 186-209.