Measurement of the Polarized Structure Function $\sigma_{LT'}$ for $p(\vec{e}, e'\pi^+)n$ in the $\Delta(1232)$ Resonance Region

K. Joo, ¹ L.C. Smith, ² I.G. Aznauryan, ⁴³ V.D. Burkert, ³ R. Minehart, ² G. Adams, ³⁵ P. Ambrozewicz, ¹² E. Anciant, ⁵ M. Anghinolfi, ¹⁸ B. Asavapibhop, ²⁶ G. Asryan, ⁴³ G. Audit, ⁵ T. Auger, ⁵ H. Avakian, ³, ¹⁷ H. Bagdasaryan, ³¹ J.P. Ball, ⁴ S. Barrow, ¹³ V. Batourine, ²⁴ M. Battaglieri, ¹⁸ K. Beard, ²³ M. Bektasoglu, ^{30,31}, * N. Benmouna, ¹⁵ N. Bianchi, ¹⁷ A.S. Biselli, ⁷ S. Boiarinov, ^{3, 22} B.E. Bonner, ³⁶ S. Bouchigny, ²⁰ R. Bradford, ⁷ D. Branford, ¹¹ W.J. Briscoe, ¹⁵ W.K. Brooks, ³ S. Bültmann, ³¹ C. Butuceanu, ⁴² J.R. Calarco, ²⁸ D.S. Carman, ³⁰ B. Carnahan, ⁸ C. Cetina, ^{7,15} S. Chen, ¹³ L. Ciciani, ³¹ P.L. Cole, ^{19,3} D. Cords, ^{3,†} P. Corvisiero, ¹⁸ D. Crabb, ² H. Crannell,⁸ J.P. Cummings,³⁵ E. De Sanctis,¹⁷ R. DeVita,¹⁸ P.V. Degtyarenko,³ L. Dennis,¹³ A. Deur,³ K.V. Dharmawardane,³¹ K.S. Dhuga,¹⁵ C. Djalali,³⁸ G.E. Dodge,³¹ D. Doughty,^{9,3} P. Dragovitsch,¹³ M. Dugger,⁴ S. Dytman, ³³ O.P. Dzyubak, ³⁸ H. Egiyan, ³ K.S. Egiyan, ⁴³ L. Elouadrhiri, ^{3,9} A. Empl, ³⁵ P. Eugenio, ¹³ R. Fersch, ⁴² R.J. Feuerbach, T.A. Forest, H. Funsten, S.J. Gaff, M. Garçon, G. Gavalian, S. Gilad, S. Gilad, G.P. Gilfoyle, 37 K.L. Giovanetti, ²³ R.W. Gothe, ³⁸ K.A. Griffioen, ⁴² M. Guidal, ²⁰ M. Guillo, ³⁸ N. Guler, ³¹ L. Guo, ³ V. Gyurjyan, ³ C. Hadjidakis, ²⁰ R.S. Hakobyan, ⁸ J. Hardie, ⁹ D. Heddle, ^{9, 3} F.W. Hersman, ²⁸ K. Hicks, ³⁰ I. Hleiqawi, ³⁰ M. Holtrop, ²⁸ J. Hu, ³⁵ C.E. Hyde-Wright, ³¹ Y. Ilieva, ¹⁵ D. Ireland, ¹⁶ M.M. Ito, ³ D. Jenkins, ⁴¹ H.G. Juengst, ¹⁵ J.D. Kellie, ¹⁶ J.H. Kelley, ¹⁰ M. Khandaker, ²⁹ K.Y. Kim, ³³ K. Kim, ²⁴ W. Kim, ²⁴ A. Klein, ³¹ F.J. Klein, ^{8, 3} A.V. Klimenko, ³¹ M. Klusman, ³⁵ M. Kossov, ²² V. Koubarovski, ³⁵ L.H. Kramer, ^{12, 3} S.E. Kuhn, ³¹ J. Kuhn, ⁷ J. Lachniet, J.M. Laget, J. Langheinrich, B. Lawrence, T. Lee, K. Livingston, K. Lukashin, S. J.J. Manak, C. Marchand, S. McAleer, J.W.C. McNabb, B.A. Mecking, M.D. Mestayer, C.A. Meyer, M.D. Mestayer, C.A. Meyer, C.A. Mey K. Mikhailov,²² M. Mirazita,¹⁷ R. Miskimen,²⁶ V. Mokeev,²⁷ L. Morand,⁵ S.A. Morrow,^{5,20} V. Muccifora,¹⁷ J. Mueller, ³³ G.S. Mutchler, ³⁶ J. Napolitano, ³⁵ R. Nasseripour, ¹² S.O. Nelson, ¹⁰ S. Niccolai, ²⁰ G. Niculescu, ^{23,30} I. Niculescu, ^{23,15} B.B. Niczyporuk, ³ R.A. Niyazov, ^{3,31} M. Nozar, ³ G.V. O'Rielly, ¹⁵ M. Osipenko, ¹⁸ A.I. Ostrovidov, ¹³ K. Park, ²⁴ E. Pasyuk, ⁴ G. Peterson, ²⁶ S.A. Philips, ¹⁵ N. Pivnyuk, ²² D. Pocanic, ² O. Pogorelko, ²² E. Polli, ¹⁷ S. Pozdniakov, ²² B.M. Preedom, ³⁸ J.W. Price, ⁶ Y. Prok, ² D. Protopopescu, ¹⁶ L.M. Qin, ³¹ B.A. Raue, ¹² G. Riccardi, ¹³ G. Ricco, ¹⁸ M. Ripani, ¹⁸ B.G. Ritchie, ⁴ F. Ronchetti, ¹⁷ G. Rosner, ¹⁶ P. Rossi, ¹⁷ D. Rowntree, ²⁵ P.D. Rubin, ³⁷ F. Sabatié, ⁵ K. Sabourov, ¹⁰ C. Salgado, ²⁹ J.P. Santoro, ⁴¹ V. Sapunenko, ^{3, 18} R.A. Schumacher, ⁷ V.S. Serov, ²² Y.G. Sharabian, ^{3, 43} J. Shaw, ²⁶ S. Simionatto, ¹⁵ A.V. Skabelin, ²⁵ E.S. Smith, ³ D.I. Sober, ⁸ M. Spraker, ¹⁰ A. Stavinsky, ²² S. Stepanyan, ³ S.S. Stepanyan, ²⁴ B.E. Stokes, ¹³ P. Stoler, ³⁵ I.I. Strakovsky, ¹⁵ S. Strauch, ¹⁵ M. Taiuti, ¹⁸ S. Taylor, ³⁶ D.J. Tedeschi, ³⁸ U. Thoma, ¹⁴, ³ R. Thompson, ³³ A. Tkabladze, ³⁰ L. Todor, ³⁷ C. Tur, ³⁸ M. Ungaro, ¹ M.F. Vineyard, ⁴⁰ A.V. Vlassov, ²² K. Wang, ² L.B. Weinstein, ³¹ H. Weller, ¹⁰ D.P. Weygand, ³ M. Williams, ⁷ E. Wolin, ³ M.H. Wood, ³⁸ A. Yegneswaran, ³ J. Yun, ³¹ and L. Zana²⁸ (The CLAS Collaboration)

> ¹ University of Connecticut, Storrs, Connecticut 06269 ² University of Virginia, Charlottesville, Virginia 22901 ³ Thomas Jefferson National Accelerator Facility, Newport News, Virginia 23606 Arizona State University, Tempe, Arizona 85287-1504 ⁵ CEA-Saclay, Service de Physique Nucléaire, F91191 Gif-sur-Yvette, Cedex, France ⁶ University of California at Los Angeles, Los Angeles, California 90095-1547 ⁷ Carnegie Mellon University, Pittsburgh, Pennsylvania 15213 ⁸ Catholic University of America, Washington, D.C. 20064 ⁹ Christopher Newport University, Newport News, Virginia 23606 ¹⁰ Duke University, Durham, North Carolina 27708-0305 ¹¹ Edinburgh University, Edinburgh EH9 3JZ, United Kingdom ¹² Florida International University, Miami, Florida 33199 ¹³ Florida State University, Tallahassee, Florida 32306 ¹⁴ Physikalisches Institut der Universitaet Giessen, 35392 Giessen, Germany ¹⁵ The George Washington University, Washington, DC 20052 16 University of Glasgow, Glasgow G12 8QQ, United Kingdom ¹⁷ INFN, Laboratori Nazionali di Frascati, Frascati, Italy ¹⁸ INFN, Sezione di Genova, 16146 Genova, Italy ¹⁹ Idaho State University, Pocatello, Idaho 83209 ²⁰ Institut de Physique Nucleaire ORSAY, Orsay, France ²¹ Institute für Strahlen und Kernphysik, Universität Bonn, Germany ²² Institute of Theoretical and Experimental Physics, Moscow, 117259, Russia ²³ James Madison University, Harrisonburg, Virginia 22807 ²⁴ Kunqpook National University, Taegu 702-701, South Korea

²⁵ Massachusetts Institute of Technology, Cambridge, Massachusetts 02139-4307 ²⁶ University of Massachusetts, Amherst, Massachusetts 01003 ²⁷ Moscow State University, General Nuclear Physics Institute, 119899 Moscow, Russia ²⁸ University of New Hampshire, Durham, New Hampshire 03824-3568 ²⁹ Norfolk State University, Norfolk, Virginia 23504 Ohio University, Athens, Ohio 45701 31 Old Dominion University, Norfolk, Virginia 23529 ³² Penn State University, University Park, Pennsylvania 16802 ³³ University of Pittsburgh, Pittsburgh, Pennsylvania 15260 ³⁴ Universita' di ROMA III, 00146 Roma, Italy ³⁵ Rensselaer Polytechnic Institute, Troy, New York 12180-3590 ³⁶ Rice University, Houston, Texas 77005-1892 University of Richmond, Richmond, Virginia 23173
 University of South Carolina, Columbia, South Carolina 29208 ³⁹ University of Texas at El Paso, El Paso, Texas 79968 ⁴⁰ Union College, Schenectady, NY 12308 41 Virginia Polytechnic Institute and State University, Blacksburg, Virginia 24061-0435 ⁴² College of William and Mary, Williamsburg, Virginia 23187-8795 ⁴³ Yerevan Physics Institute, 375036 Yerevan, Armenia

The polarized longitudinal-transverse structure function $\sigma_{LT'}$ has been measured using the $p(\vec{e},e'\pi^+)n$ reaction in the $\Delta(1232)$ resonance region at $Q^2=0.40$ and $0.65~{\rm GeV}^2$. No previous $\sigma_{LT'}$ data exist for this reaction channel. The kinematically complete experiment was performed at Jefferson Lab with the CEBAF Large Acceptance Spectrometer (CLAS) using longitudinally polarized electrons at an energy of 1.515 GeV. A partial wave analysis of the data shows generally better agreement with recent phenomenological models of pion electroproduction compared to the previously measured $\pi^0 p$ channel. A fit to both $\pi^0 p$ and $\pi^+ n$ channels using a unitary isobar model suggests the unitarized Born terms provide a consistent description of the non-resonant background. The t-channel pion pole term is important in the $\pi^0 p$ channel through a rescattering correction, which could be model-dependent.

PACS numbers: PACS: 13.60.Le, 12.40.Nn, 13.40.Gp

The excitation of nucleon resonances using electromagnetic interactions is an essential tool for understanding quark confinement. However, the excited states of the nucleon decay rapidly through emission of mesons. Thus, the resonance formation mechanism can involve both hadronic structure and reaction dynamics, intermixing quark and meson degrees of freedom. To understand the role of the meson cloud in resonance photoexcitation, a variety of theoretical approaches have been developed, e.g. chiral-quark and soliton models, chiral perturbation theory, dispersion relations, effective Lagrangian and dynamical models, and most recently, lattice QCD.

A new generation of high-precision photo- and electroproduction experiments have made it possible to test theoretical predictions with unprecedented accuracy. The most precise measurements exist for excitation energies around the $\Delta(1232)$ resonance and four-momentum transfers $Q^2 < 1~{\rm GeV^2}$. Experiments using polarized real photons at LEGS and Mainz [1, 2] and unpolarized electrons at Bates, ELSA and Jefferson Lab [3, 4, 5, 6] have measured $\Delta^+ \to p\pi^0$ decay angular distributions with the goal of determining the magnitude and Q^2 evolution of the $N\Delta$ transition photocoupling amplitudes.

However, theoretical calculations predict a substantial modification of the $N\Delta$ form factors due to the presence of non-resonant Born diagrams (Fig. 1). Moreover, these predictions are subject to considerable model dependence from the treatment of πN rescattering in the final state.

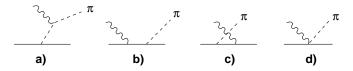


FIG. 1: Born terms which contribute to non-resonant background in π electroproduction: a) t-channel pion pole, b) s-channel nucleon pole, c) u-channel nucleon pole, and d) contact term.

To better study these non-resonant contributions, several recent $p(\vec{e},e'p)\pi^0$ experiments in the $\Delta(1232)$ region [7, 8, 9, 10, 11, 12] have utilized single-spin polarization observables to directly determine the imaginary part of interfering amplitudes. In this way, the non-resonant amplitudes, which are largely real, are greatly amplified by the imaginary part of the dominant $\Delta(1232)$ $M_{1+}^{3/2}$ resonant multipole. Until now, beam asymmetry measurements existed only for the $\pi^0 p$ channel, where pion rescattering corrections are large and model-dependent [13, 14]. Predictions for the $\pi^+ n$ channel show less model

^{*}Current address:Sakarya University, Sakarya, Turkey

[†]Deceased

dependence, and are dominated by the t-channel pion pole and contact Born terms, which are absent or weak in the $\pi^0 p$ channel. Measurement of both charge channels is therefore essential to test the consistency of the model descriptions.

We present the first measurements of the longitudinal-transverse polarized structure function $\sigma_{LT'}$ obtained in the $\Delta(1232)$ resonance region using the $p(\vec{e},e'\pi^+)n$ reaction. The data reported here span the invariant mass interval W=1.1-1.3 GeV at $Q^2=0.40$ and 0.65 GeV², and cover the full angular range in the π^+n center-of-mass (c.m.). These data were taken simultaneously with the $p(\vec{e},e'p)\pi^0$ channel for which results were reported previously [12].

The experiment was performed at the Thomas Jefferson National Accelerator Facility (Jefferson Lab) using a 1.515 GeV, 100% duty-cycle beam of longitudinally polarized electrons incident on a liquid-hydrogen target. The electron polarization was determined by Møller polarimeter measurements to be 0.690 \pm 0.009(stat.) ±0.013(syst.). Scattered electrons and pions were detected in the CLAS spectrometer [15]. Electron triggers were enabled through a hardware coincidence of the gas Cěrenkov counters and the lead-scintillator electromagnetic calorimeters. Particle identification was accomplished using momentum reconstruction in the tracking system and time of flight from the target to the scintillators. Software fiducial cuts were used to exclude regions of non-uniform detector response. Kinematic corrections were applied to compensate for drift chamber misalignments and uncertainties in the magnetic field. The $\pi^+ n$ final state was identified using a 2σ cut on the missing neutron mass. Target window backgrounds were suppressed with cuts on the reconstructed $e'\pi^+$ target

The single pion electroproduction cross section is given by:

$$\frac{d^4 \sigma^h}{dQ^2 dW d\Omega_{\pi}^*} = J \, \Gamma_v \, \frac{d^2 \sigma^h}{d\Omega_{\pi}^*},\tag{1}$$

where Γ_v is the virtual photon flux and the Jacobian $J=\partial(Q^2,W)/\partial(E',\cos\theta_e,\phi_e)$ relates the differential volume element dQ^2dW of the binned data to the measured electron kinematics $dE'd\cos\theta_e\,d\phi_e$. Here $d^2\sigma^h$ is the c.m. differential cross section for $\gamma^*p\to n\pi^+$ with electron beam helicity $(h=\pm 1)$. For an unpolarized target $d^2\sigma^h$ depends on the transverse ϵ and longitudinal ϵ_L polarization of the virtual photon through five structure functions: $\sigma_T, \sigma_L, \sigma_{TT}$ and the transverse-longitudinal interference terms σ_{LT} and $\sigma_{LT'}$:

$$\frac{d^2 \sigma^h}{d\Omega_{\pi}^*} = \frac{p_{\pi}^*}{k_{\gamma}^*} (\sigma_0 + h\sqrt{2\epsilon_L(1-\epsilon)} \sigma_{LT'} \sin \theta_{\pi}^* \sin \phi_{\pi}^*),$$

$$\sigma_0 = \sigma_T + \epsilon_L \sigma_L + \epsilon \sigma_{TT} \sin^2 \theta_{\pi}^* \cos 2\phi_{\pi}^*$$

$$+ \sqrt{2\epsilon_L(1+\epsilon)} \sigma_{LT} \sin \theta_{\pi}^* \cos \phi_{\pi}^*, \qquad (2)$$

where p_{π}^* and θ_{π}^* are the π^+ c.m. momentum and polar angle, ϕ_{π}^* is the azimuthal rotation of the hadronic

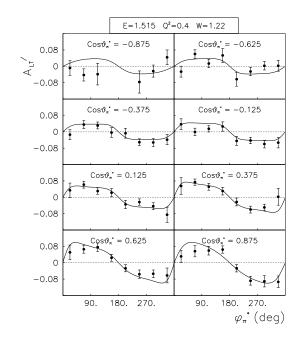


FIG. 2: CLAS measurement of the beam asymmetry $A_{LT'}$ versus ϕ_{π}^* for the $p(\vec{e},e'\pi^+)n$ reaction at Q^2 =0.40 GeV² and W=1.22 GeV. Bin sizes were $\Delta Q^2=0.2$ GeV² and $\Delta W=0.04$ GeV. The curves show predictions from the MAID2000 model described in the text.

plane with respect to the electron scattering plane, $\epsilon = (1+2|\vec{q}|^2\tan^2(\theta_e/2)/Q^2)^{-1}$, $\epsilon_L = (Q^2/|k^*|^2)\epsilon$, $|k^*|$ is the virtual photon c.m. momentum, and k_{γ}^* is the real photon equivalent energy.

Determination of $\sigma_{LT'}$ was made through the asymmetry $A_{LT'}$:

$$A_{LT'} = \frac{d^2\sigma^+ - d^2\sigma^-}{d^2\sigma^+ + d^2\sigma^-}$$
 (3)

$$= \frac{\sqrt{2\epsilon_L(1-\epsilon)}\,\sigma_{LT'}\,\sin\,\theta_\pi^*\,\sin\,\phi_\pi^*}{\sigma_0}.\tag{4}$$

The asymmetry $A_{LT'}$ was obtained for individual bins of $(Q^2, W, \cos \theta_{\pi}^*, \phi_{\pi}^*)$ by dividing the measured single-spin beam asymmetry A_m by the magnitude of the electron beam polarization P_e :

$$A_{LT'} = \frac{A_m}{P_e} \tag{5}$$

$$A_m = \frac{N_{\pi}^{+} - N_{\pi}^{-}}{N_{\pi}^{+} + N_{\pi}^{-}}, \tag{6}$$

where N_{π}^{\pm} is the number of detected $n\pi^{+}$ events for each electron beam helicity state, normalized to beam charge. Acceptance studies which varied the sizes of all kinematic bins showed no significant helicity dependence, leaving A_{m} largely free from systematic errors. Radiative corrections were applied for each bin using the program recently developed by Afanasev et~al. for exclusive pion electroproduction [16]. Corrections were also applied to

compensate for cross section variations over the width of each bin, using the cross section model MAID2000, described below. An example of the measured ϕ_{π}^* dependence of $A_{LT'}$ is shown in Fig. 2. Next the $A_{LT'}$ distributions were multiplied by the unpolarized $p(e,e'\pi^+)n$ cross section σ_0 , using a parameterization of measurements of σ_0 made during the same experiment [17]. The structure function $\sigma_{LT'}$ was then extracted using Eq. 4 by fitting the ϕ_{π}^* distributions. Systematic errors for $\sigma_{LT'}$ were dominated by uncertainties in determination of the electron beam polarization and the parameterization of σ_0 . The systematic error for A_m is negligible in comparison. Quadratic addition of the individual contributions yields a total relative systematic error of < 6% for all of our measured data points.

Figure 3 shows typical c.m. angular distributions for $\sigma_{LT'}$ at $Q^2 = 0.40 \text{ GeV}^2$ and W = 1.18 - 1.26 GeV. Our previous measurement for the $\pi^0 p$ [12] channel (top) and our new measurement for the $\pi^+ n$ channel (bottom) are shown compared to phenomenological models by Sato and Lee (SL) [18], the Dubna-Mainz-Taipei (DMT) group [19], and Drechsel (MAID)[20]. These models combine Breit-Wigner type resonant amplitudes with backgrounds arising from Born diagrams and tchannel vector-meson exchange, while different methods are used to satisfy unitarity. The SL and DMT models use a reaction theory to calculate the effect of off-shell πN rescattering. MAID uses a K-matrix approximation, by incorporating the πN scattering phase shifts [21] into the background amplitudes and treating the rescattered pion as on-shell. All well-established resonances are included in DMT and MAID2000, whereas SL treats only the $\Delta(1232)$.

The measured angular distributions of $\sigma_{LT'}$ for the π^+n channel show a strong forward peaking for W bins around the $\Delta(1232)$, in contrast to the π^0p channel, which shows backward peaking. The calculations qualitatively describe the peaking behavior of both the π^0 and π^+ channels, which arises largely from the pion pole term (Fig. 1 and SL curves on Fig. 3), as discussed shortly. The largest variation between the models occurs in their predictions for the overall magnitude of $\sigma_{LT'}$, although the variation is substantially smaller for the π^+n channel.

A more quantitative comparison was made through fitting the extracted $\sigma_{LT'}$ angular distributions using the Legendre expansion:

$$\sigma_{LT'} = D_0' + D_1' P_1(\cos \theta_{\pi}^*) + D_2' P_2(\cos \theta_{\pi}^*), \quad (7)$$

where $P_l(\cos \theta_{\pi}^*)$ is the l^{th} -order Legendre polynomial and D'_l is the corresponding Legendre moment. For single pion electroproduction, each moment can be written as an expansion in magnetic $(M_{l_{\pi}\pm})$, electric $(E_{l_{\pi}\pm})$, and

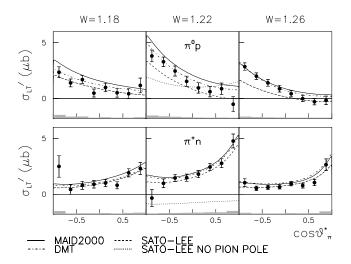


FIG. 3: CLAS measurements of $\sigma_{LT'}$ versus $\cos \theta_{\pi}^*$ for the $\pi^0 p$ channel [12] (top) and for the $\pi^+ n$ channel (bottom) extracted at Q^2 =0.40 GeV² and W=1.18-1.26 GeV. The curves show model predictions discussed in the text. The shaded bars show estimated systematic errors.

scalar $(S_{l_{\pi}\pm})$ πN multipoles [22]:

$$D'_{0} = -Im((M_{1-} - M_{1+} + 3E_{1+})^{*}S_{0+} + E^{*}_{0+}(S_{1-} - 2S_{1+}) + ...)$$
(8)

$$D_1' = -6Im((M_{1-} - M_{1+} + 3E_{1+})^* S_{1+} + E_{1+}^* (S_{1-} - 2S_{1+}) + ...)$$
(9)

$$D_2' = -12Im((M_{2-} - E_{2-})^* S_{1+} + 2E_{1+}^* S_{2-} + ...),$$
(10)

where the πN angular momentum l_{π} combines with the nucleon spin to give the total angular momentum $J=l_{\pi}\pm\frac{1}{2}$. The expansion is truncated at $l_{\pi}=2$, since interference terms involving the resonant multipoles M_{1+} , E_{1+} and S_{1+} dominate near the $\Delta(1232)$.

Fig. 4 shows the model predictions for the Q^2 dependence of the Legendre moments at W=1.22 GeV compared to our measurements at $Q^2=0.4$ and 0.65 GeV². In contrast to our previous result for $D'_0(\pi^0p)$ [12], which strongly disagreed with the MAID2000 and SL predictions, our result for $D'_0(\pi^+n)$ is much closer to those models. The model variation is less pronounced, although the SL curve is still lower than the rest, due to the much smaller S_{0+} multipole in this model. Good agreement occurs for $D'_1(\pi^+n)$, where there is almost no model dependence in the predictions. In contrast, $D'_1(\pi^0p)$ shows more model dependence, with our measurement favoring MAID2000. For D'_2 , our results are consistent with the model predictions in sign and overall magnitude, although with large statistical errors.

The published electroproduction database is undergoing analysis by several groups in order to better determine the Q^2 dependence of the resonant multipoles which contribute to Eqs. 8-10. The MAID2003 fit [23] includes recent π^0 electroproduction data from Mainz, Bates, Bonn and JLAB, while the more comprehensive

SAID analysis [24] includes all previously published π^0 and π^+ data. Finally the unitary isobar model (UIM) of Aznauryan [25] was fitted solely to the CLAS π^0 and π^+ electroproduction data (including the current polarization data) at $Q^2 = 0.4$ and 0.65 GeV^2 . Fig. 5 shows these fits compared to the W dependence of the measured Legendre moments, D_0' and D_1' .

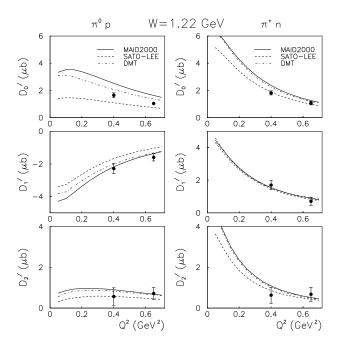


FIG. 4: The Q^2 -dependence of Legendre moments of $\sigma_{LT'}$ for the $\pi^0 p$ channel [12] (left) and $\pi^+ n$ channel (right). The curves show model predictions described in the text. The data points are CLAS measurements showing statistical errors only.

The UIM fits show the best overall agreement with the $\sigma_{LT'}$ data, especially in the $\pi^+ n$ channel, while MAID2003 still overpredicts $D_0'(\pi^0 p)$. This may be due to the lack of polarization data in the global MAID fit. However the UIM fit also overshoots $D_0'(\pi^0 p)$ slightly below the $\Delta(1232)$. The SAID XF18/SM01 solution [26] shows a somewhat different W dependence compared to the isobar models, which may reflect the different method of unitarization used in the SAID approach.

To explore the sensitivity of this polarization observable to backgrounds, we turned off various Born terms in the UIM calculation. For example, in Fig. 5 it is seen that the $\pi^+ n$ channel is strongly sensitive to the t-channel pion pole term, while $D_0'(\pi^0 p)$ is similarly affected by the s- and u-channel electric and magnetic Born diagrams. Therefore, small adjustments to the hadronic form factors or meson couplings for these diagrams can affect the fits. The t-channel pion pole diagram is surprisingly important for $D_1'(\pi^0 p)$, where it strongly affects the phases of the S_{1+} and E_{1+} multipoles [13] which are responsible for much of the predicted backward peaking in Fig. 3.

This was also verified by turning off the pole term in the SL model (dotted curve in Fig. 3). Note the pion pole can only influence the $\pi^0 p$ channel as a rescattering correction [14] via $\pi^+ n \to \pi^0 p$, which is introduced using the K-matrix method in UIM and MAID, or through an explicit meson-exchange potential in dynamical models.

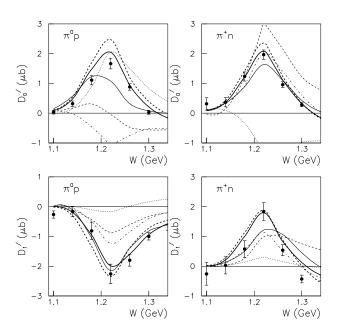


FIG. 5: The W-dependence of $\sigma_{LT'}$ Legendre moments D_0' and D_1' for $\pi^0 p$ [12] (left) and $\pi^+ n$ (right) at $Q^2 = 0.4~{\rm GeV}^2$. The bold curves show isobar model fits: UIM (solid), MAID2003 (dashed). The solid thin curve shows the SAID XF18/SM01 fit. The other curves show the UIM with the electric (dashed), magnetic (dot-dashed), and pion pole (dotted) Born terms turned off.

The generally good agreement of the UIM fits to both our π^+ and π^0 data suggests that the K-matrix method of unitarizing the Born terms provides a consistent description of the backgrounds in the $\Delta(1232)$ region. More polarization data is needed at lower Q^2 , which will allow further study of the $D_0'(\pi^0p)$ term in a region where model sensitivity to pion rescattering is greatest.

We acknowledge the efforts of the staff of the Accelerator and Physics Divisions at Jefferson Lab in their support of this experiment. This work was supported in part by the U.S. Department of Energy and National Science Foundation, the Emmy Noether Grant from the Deutsche Forschungsgemeinschaft, the French Commissariat a l'Energie Atomique, the Italian Istituto Nazionale di Fisica Nucleare, and the Korea Research Foundation. The Southeastern Universities Research Association (SURA) operates the Thomas Jefferson Accelerator Facility for the United States Department of Energy under contract DE-AC05-84ER40150.

- [1] R. Beck et al., Phys. Rev. Lett. 78, 606 (1997).
- [2] G. Blanpied et al., Phys. Rev. Lett. 79, 4337 (1997).
- [3] V. V. Frolov et al., Phys. Rev. Lett. 82, 45 (1999).
- [4] C. Mertz et al., Phys. Rev. Lett. 86, 2963 (2001).
- [5] K. Joo et al., Phys. Rev. Lett. 88, 122001 (2002).
- [6] N. Sparveris et al., Phys. Rev. C 67, 058201 (2003).
- [7] G. Warren et al., Phys. Rev. C 58, 3722 (1998).
- [8] T. Pospischil et al., Phys. Rev. Lett. 86, 2959 (2001).
- [9] P. Bartsch et al., Phys. Rev. Lett. 88, 142001 (2002).
- [10] C. Kunz et al., Phys. Lett. B564, 21 (2003).
- [11] A. Biselli et al., Phys. Rev. C 68, 035202 (2003).
- [12] K. Joo et al., Phys. Rev. C 68, 032201 (2003).
- [13] G.v.Gehlen, Nucl. Phys. B26, 141 (1970).
- [14] R. L. Crawford, Nucl. Phys. B28, 573 (1971).
- [15] B. Mecking et al., Nucl. Inst. Meth. **A503**, 513 (2003).
- [16] A. Afanasev, I. Akushevich, V. Burkert, and K. Joo, Phys. Rev. D 66, 074004 (2002).

- [17] H. Egiyan, Ph.D. thesis, William and Mary (2001).
- [18] T. Sato and T.-S. Lee, Phys. Rev. C 63, 055201 (2001).
- [19] S. S. Kamalov and S. N. Yang, Phys. Rev. Lett. 83, 4494 (1999).
- [20] D. Drechsel et al., Nucl. Phys. A645, 145 (1999), URL www.kph.uni-mainz.de/MAID/.
- [21] R. Arndt, W. Briscoe, I. Strakovsky, R. Workman, and M. Pavan, Phys. Rev. C 69, 035213 (2004).
- [22] A. S. Raskin and T. W. Donnelly, Ann. Phys. 191, 78 (1989).
- [23] L. Tiator et al., nucl-th/0310041, URL http://www.kph.uni-mainz.de/MAID/maid2003/maid2003.html.
- [24] R. Arndt, I. Strakovsky, and R. Workman, nucl-th/0110001, URL http://gwdac.phys.gwu.edu.
- [25] I. G. Aznauryan, Phys. Rev. C 67, 015209 (2003).
- [26] R. Arndt and I. Strakovsky, private communication.