


SPIN DEPENDENT STRUCTURE FUNCTIONS IN PHENIX

K. Oleg Eyser on behalf of the PHENIX collaboration
University of California, Riverside, CA 92521, USA



In the year 2005 run PHENIX has accumulated 3.8 pb^{-1} integrated luminosity in longitudinally polarized $p + p$ collisions at $\sqrt{s} = 200 \text{ GeV}$. Double helicity asymmetries of neutral pions lead to restrictions of the gluon polarization in the proton. Also, transverse single spin asymmetries of charged hadrons have been measured with comparable statistical accuracy of the 2002 run in considerably less time.

1 Introduction

The RHIC spin program at $\sqrt{s} = 200 \text{ GeV}$ is largely devoted to the measurement of the gluon polarization inside the proton. In the past, we have learned from deep inelastic scattering (DIS) experiments that the naïve picture of three quarks in the proton cannot explain the spin structure properly. In fact, the valence and sea quarks together carry less than 30% of the nucleon spin.¹ Other contributions have to arise from gluons and orbital angular momenta of gluons and quarks.

While gluons only interact strongly, a proton collider like RHIC opens unique ways to determine their spin dependent structure functions. Factorization allows us to separate the long range and short range parts in the scattering process. The short range, or hard scattering process, can be calculated in next-to-leading order perturbative QCD (NLO pQCD) and carries spin dependence in the partonic analyzing powers. Long range interactions divide into initial and final state parts. Fragmentation after the hard scattering process has been measured in DIS experiments and can be parameterized in models. The initial state part contains the nucleon structure functions and can be deduced from experimental asymmetries by including the hard scattering calculations and fragmentation functions.

Also, fragmentation functions and partonic analyzing powers point to promising probes for the measurement of the gluon polarization. Neutral pions at low and medium transverse momenta (p_T) are mainly produced via gluon fusion and quark gluon scattering. However well

this might lead to the absolute value of the gluon polarization $|\Delta g|$, gluon fusion inhibits a direct measurement of the sign of Δg . Direct photons, on the other hand, are dominated by quark gluon scattering and do not contain further fragmentation. This makes them an excellent, though extremely demanding, probe for Δg .

Transverse single spin asymmetries (SSA) are expected to vanish in perturbative QCD calculations. However, they have been observed in several experiments in the past 15 years.^{2,3} Possible mechanisms have been proposed in order to describe this behaviour. These include spin dependent fragmentation functions (Collins function),⁴ asymmetric intrinsic transverse momentum distributions (Sivers effect),⁵ and quark gluon field interference in higher twist calculations.⁶ The strength of these effects is still largely unknown, and their measurement leads to a deeper understanding of the transverse quark distribution δq and, hence, the relativistic nature of the nucleon.

2 Measurement

PHENIX is a multi purpose detector with dedicated systems for heavy ion and spin physics programs.⁷ The detector setup includes the central arm at mid-rapidity ($|\eta| < 0.35$), two muon arms at large rapidities ($1.2 < |\eta| < 2.4$), and additional global detectors.

The total azimuthal coverage of the central arm is $\Delta\varphi = \pi$ divided into two symmetric parts. An axial magnetic field bends charged particles traversing the central region before their tracks are detected in the drift chamber (DC). A ring imaging Cherenkov (RICH) system allows the identification of electrons and other charged particles. Additional layers of pad chambers (PC) can be used for track matching after the DC and the RICH. Outermost are the lead scintillator (PbSc) and lead glass (PbGl) electro-magnetic calorimeters which complement each other in terms of timing and energy resolution. Several layers of absorbers, muon tracking stations, and muon identification stations comprise the muon arms.

The global detectors are paired sets of beam-beam counters (BBC) and zero-degree calorimeters (ZDC). The BBC is used for the minimum bias trigger. Also, this scaler is used for other triggered data sets in combination with the ZDC for the determination of relative luminosity R of bunches with different polarization directions in the accelerator. The uncertainty in the determination of relative luminosities in 2005 was $\Delta R < 10^{-4}$. The ZDC is crucial for the local polarimetry in which a very forward neutron asymmetry is used to confirm the alignment of the polarization vector in the vertex region.⁸ This is especially important during longitudinal polarization measurements when the polarization is rotated in the PHENIX interaction region. The polarization vector has been found to be 98% or more longitudinally aligned with only small residual transverse components.

In 2005 RHIC has provided about three months of $p + p$ collisions at center-of-mass energies $\sqrt{s} = 200$ GeV leading to an integrated luminosity of 3.8 pb^{-1} with longitudinal polarization. Additionally, 0.15 pb^{-1} with transverse polarization were collected. The average polarization in both beams was $P = 47\%$ with a 20% relative error due to the not finally calibrated Carbon polarimeters.

3 Neutral Pion Double Helicity Asymmetries

Neutral pions in PHENIX are detected in the central arms with the electro-magnetic calorimeters with a high- p_T photon trigger. Particle identification uses a minimal photon energy and shower profile in the calorimeters, a charge veto, and an energy asymmetry in the combined photon pairs. The π^0 cross section in 2005 was found to be in good agreement with NLO pQCD calculations and previous results from 2003⁸ and 2004.

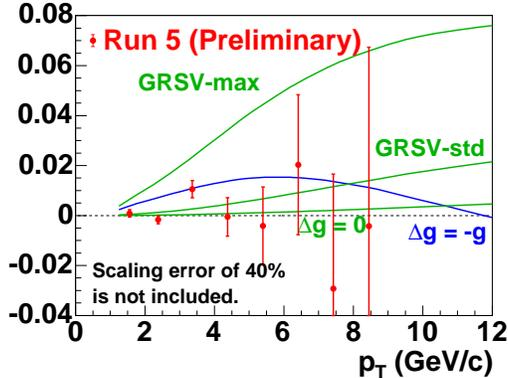


Figure 1: Double helicity asymmetry A_{LL} of neutral pions at mid-rapidity. The data are compared to four different assumptions of the gluon polarization (GRSV-max $\Delta g = g$, GRSV standard, $\Delta g = 0$, and $\Delta g = -g$).

Double helicity asymmetries are calculated from:

$$A_{LL} = \frac{\sigma_{++} - \sigma_{+-}}{\sigma_{++} + \sigma_{+-}}, \quad (1)$$

where σ is the cross section with respect to parallel ($++$) and/or antiparallel ($+-$) helicity states of the colliding protons. The measured quantities are yields N which are obtained from the cross sections by integrating over detector acceptances and luminosities L . In the ratio:

$$A_{LL} = \frac{1}{P_B \cdot P_Y} \cdot \frac{N_{++} - R \cdot N_{+-}}{N_{++} + R \cdot N_{+-}}, \quad (2)$$

everything but the relative luminosity $R = L_{++}/L_{+-}$ cancels. Also, we have to take the polarizations P_B and P_Y of both beams into account.

Figure 1 shows the PHENIX results of double helicity asymmetries for neutral pions from 2005. An additional scaling error of 40% arises from twice the uncertainty of the beam polarization. The data is compared to calculations for different assumptions of the gluon polarization.⁹ The data disagree with the maximal gluon polarization scenarios ($\Delta g = g$ and $\Delta g = -g$), but are still consistent with GRSV standard and $\Delta g = 0$.

4 Single Spin Asymmetries

Single spin asymmetries are obtained in double polarized collisions in RHIC by averaging or summing over different polarization states in one beam. This can be done in a single accelerator fill, which consists of several bunches of both polarization directions. The residual polarization after averaging is estimated from relative luminosities and is small compared to the original polarization in separate bunches.

Charged particles are tracked in the DC. In combination with the central magnetic field their scattering angles and momenta can be determined. The track quality is defined by certain cuts including signals in several layers of the detector. Major background sources for fake high- p_T tracks are conversion electrons and decay particles with short lifetimes. Those are removed by Cherenkov information and track matching in the outer detector layers (PC).

SSA show up as an azimuthal cosine modulation of yields, leading to a specific left-right signature. This can be understood by the projection of the polarization vector \vec{P} (as prepared in the accelerator frame) onto the direction perpendicular to the scattering frame. Respective asymmetries therefore are dependent on the position of the detector, which is included in calculable acceptance terms c_{left} and c_{right} for detectors on the left and right sides. In order to

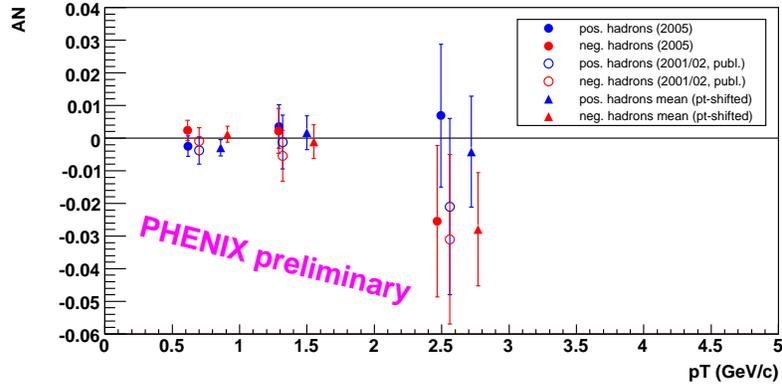


Figure 2: Single spin asymmetries for charged hadrons at mid-rapidity. Data from 2005 are compared to previously published data from 2002. Additional scaling errors of 20% (2005 data) and 30% (2002 data) have to be added.

remove differences in efficiencies and relative luminosities from the asymmetries, the ratio:

$$\frac{N_{left}^{\uparrow} \cdot N_{right}^{\downarrow}}{N_{left}^{\downarrow} \cdot N_{right}^{\uparrow}} = \frac{(1 + A_N \cdot c_{left}) \cdot (1 + A_N \cdot c_{right})}{(1 - A_N \cdot c_{left}) \cdot (1 - A_N \cdot c_{right})} \quad (3)$$

combines yields N of different polarization directions (\uparrow polarization up, \downarrow polarization down) and detector hemispheres (*left* and *right* with respect to the impinging beam). This ratio can be transformed into an extended square root formula for the analyzing power A_N .

Figure 2 shows the results from 2005 for inclusive charged hadron A_N and compares them to the published results of 2002.¹⁰ with roughly the same statistical accuracy. They agree well with each other, no evidence for a finite value of A_N can be found at $p_T < 5$ GeV/c.

5 Summary and Outlook

The neutral pion cross section shows that factorization can be utilized at RHIC energies and that the hard scattering process is well understood in NLO pQCD. Also, they have pointed to a small gluon polarization at small x . No finite SSA have been found in PHENIX at mid-rapidity.

Direct photons will lead not only to the absolute value of $|\Delta g|$ but also to its sign. The separation of direct photons from background is demanding and the yields are small. Asymmetries have so far not been obtained. Other interesting probes include J/Ψ to test gluon fusion dominance in heavy flavor, the spin transfer of weak decaying, and therefore self-analyzing, Λ baryons, and helicity correlated differences in jet intrinsic k_T .

References

1. M. Hirai, S. Kumano, and N. Saito: Phys. Rev. D **69**, 054021 (2004).
2. D.L. Adams et al.: Phys. Lett. **B264**, 462 (1991).
3. J. Adams et al.: Phys. Rev. Lett. **92**, 171801 (2004).
4. J. Collins: Nucl. Phys. **B396**, 161 (1993).
5. D. Sivers: Phys. Rev. D **43**, 261 (1991).
6. Y. Koike: hep-ph/0210396.
7. K. Adcox et al. (PHENIX collaboration): Nucl. Inst. Meth. A499, 469 (2003).
8. S.S. Adler et al. (PHENIX collaboration): Phys. Rev. Lett. **93**, 202002 (2004).
9. M. Glück et al.: Phys. Rev. D63, 094005 (2001).

10. S. Adler et al. (PHENIX collaboration): Phys. Rev. Lett. **95**, 202001 (2005).